Information Systems Frontiers https://doi.org/10.1007/s10796-019-09924-y

The Effect of Electronic Word of Mouth Communications on Intention to Buy: A Meta-Analysis



Elvira Ismagilova 1 · Emma L. Slade 2 · Nripendra P. Rana 3 · Yogesh K. Dwivedi 3

© The Author(s) 2019

Abstract

The aim of this research is to synthesise findings from previous studies by employing weight and meta-analysis to reconcile conflicting evidence and draw a "big picture" of eWOM factors influencing consumers' intention to buy. By using the findings from 69 studies, this research identified best (e.g. argument quality, valence, eWOM usefulness, trust in message), promising (e.g. eWOM credibility, emotional trust, attitude towards website) and least effective (e.g. volume, existing eWOM, source credibility) predictors of intention to buy in eWOM research. Additionally, the effect size of each predictor was calculated by performing meta-analysis. For academics, understanding what influences consumers' intention to buy will help set the agenda for future research directions; for practitioners, it will provide benefit in terms of practical guidance based on detailed analysis of specific factors influencing consumers' intention to buy, which could enhance their marketing activities.

Keywords Electronic word of mouth (eWOM) · Intention to buy · Meta-analysis · Weight analysis

1 Introduction

Electronic word of mouth (eWOM) is defined as the dynamic and ongoing information exchange process between potential, actual, or former consumers regarding a product, service, brand, or company, which is available to a multitude of individuals and institutions via the Internet (Ismagilova et al. 2017). eWOM is considered as an important source of information influencing human behaviour (Filieri et al. 2018;

> Elvira Ismagilova e.ismagilova@bradford.ac.uk

Emma L. Slade emma.slade@bristol.ac.uk

Yogesh K. Dwivedi ykdwivedi@gmail.com

Published online: 09 May 2019

- Faculty of Management, Law and Social Sciences, University of Bradford, Bradford, UK
- School of Economics, Finance and Management, University of Bristol, Bristol, UK
- ³ Emerging Markets Research Centre (EMaRC), School of Management, Swansea University, Swansea, UK

Filieri 2015; Floyd et al. 2014; Nam et al. 2018; Wang et al. 2015a; Yan et al. 2015), significantly affecting the way consumers make purchase decisions (Baber et al. 2016; Jeong and Koo 2015; Lee et al. 2017; Lin et al. 2018; Mauri and Minazzi 2013). In recent studies, 93% of consumers indicated that online reviews (a type of eWOM communication) significantly influence their purchase decision (Fullerton 2017; Ruiz-Mafe et al. 2018; Tata et al. 2019).

Several empirical studies have established the effect of eWOM on consumers' intention to buy products or services (e.g. Chen et al. 2014; Erkan and Evans 2016; Plotkina and Munzel 2016); for example, on purchase intention of cars (Jalilvand and Samiei 2012a), laptops (Aerts et al. 2017; Uribe et al. 2016) and smartphones (Chen et al. 2016), intention to choose tourist destinations (Jalilvand and Samiei 2012b), and intention to book hotels (Agag and El-Masry 2016; Ladhari and Michaud 2015; Sparks and Browning 2011; Teng et al. 2017), to state a few. However, some studies have contradictory results about different characteristics of eWOM influencing buying intention (e.g. Dou et al. 2012; Flanagin et al. 2014; He and Bond 2015; Reimer and Benkenstein 2016; Zainal et al. 2017). For example, He and Bond (2015) found that volume of eWOM communications affects intention to buy, while Flanagin et al. (2014) found this relationship to be non-significant. In terms of the impact of valence on intention to buy, some studies (e.g. Ladhari and Michaud 2015; Mauri and Minazzi 2013) found its effect to be



significant while others (e.g. Sandes and Urdan 2013; Teng et al. 2017) found it to be non-significant. The different contexts used in the mentioned studies could be one of the reasons for contradictory results.

Collectively, studies (e.g. Kizgin et al. 2018; Shareef et al. 2018) provide valuable insights into factors affecting intention to purchase within the boundaries of the contexts studied but it is difficult to generalise them. Meta-analysis addresses issues of generalisability across contexts by integrating the results of existing studies (Eden 2002; Ismagilova et al. 2019; Pan et al. 2012; Patil et al. 2018; Tamilmani et al. 2019). Meta-analysis is gaining attention from scholars in eWOM research, but most of the existing meta-analysis studies on eWOM communications focus on how eWOM communications affect sales (e.g. Babić Rosario et al. 2016; Floyd et al. 2014; You et al. 2015). For example, Floyd et al. (2014) undertook a metaanalysis of 26 empirical studies considering how eWOM influences sales. They investigated how volume and valence as well as types of reviewers and websites, product types and usage situation affect retailer sales elasticity. Another study by Babic et al. (2016) investigated how platform characteristics, product characteristics, and eWOM metrics influence sales. You et al. (2015) analysed 51 studies to investigate how volume and valence of eWOM affects sales depending on product characteristics, industry characteristics, and platform characteristics. In spite of significant insight provided by previous research on eWOM communications, a consensus regarding the factors affecting consumers' intention to buy is yet to emerge, indicating the need for a systematic integration of this body of work.

In this research, we aim to synthesise findings from previous studies by employing weight analysis and meta-analysis to reconcile conflicting evidence and draw a "big picture" of eWOM factors influencing consumers' intention to buy. For academics, understanding what influences consumers' intention to buy will help set the agenda for future research directions. Based on this study, scholars can deduce the type of variables to be selected for analysing consumers' intention to buy in eWOM research. The outcomes of both weight analysis and meta-analysis for factors affecting intention to buy can be considered as a guideline for future constructs and can be analysed to study their performance. For practitioners it will provide benefits in terms of practical guidance based on detailed analysis of specific factors influencing consumers' intention to buy, which could enhance their marketing activities. In the following section we offer a review of the literature and hypotheses development. Section 3 describes the research methodology employed. After that, Section 4 presents the findings from both types of analysis i.e. weight analysis and meta-analysis. Next, we present the discussion of our findings. The paper is then concluded with an overview of the theoretical and practical implications of this research, followed by limitations and directions for future research.



2 Literature Review and Hypotheses Development

In order to understand the antecedents and consequences of eWOM communications previous studies employed Elaboration Likelihood Model (ELM) and Theory of Planned Behaviour (TPB) (Jalilvand and Samiei 2012b; Park and Lee 2008; Teng et al. 2017a; Wang et al. 2015b). ELM separates central and peripheral routes (where individuals use preexisting ideas and superficial qualities to be persuaded by the message) (Petty and Cacioppo 1984). Individuals use central route when they are motivated and can think about the issues. Peripheral route is used when individuals' ability or motivation to process information is low (Baek et al. 2012; Petty and Cacioppo 1984). An example of central route factors can be argument quality and valence, whereas source credibility and information rating are considered as peripheral route factors. As a result, depending on the motivation to search for eWOM communications, individuals apply different routes of information processing (Filieri and McLeay 2014).

Theory of planed behaviour (TPB) describes how consumer behaviour is formed (Ajzen 1991). Based on TPB an individual's attitude toward behaviour together with subjective norms and perception of behavioural control factors serve to influence their intention to perform a certain behaviour. An example of TPB can be the impact of attitude towards a product on an individual's purchase intention.

2.1 Argument Quality

According to the accessibility-diagnosticity model, if input information is clear and relevant for consumers in helping them to categorise and interpret products, this input information is perceived as more diagnostic and thus has a higher likelihood to be used in the decision making process (Feldman and Lynch Jr 1988; Herr et al. 1991). Argument quality includes various components such as relevance, timeliness, accuracy, and comprehensiveness (Luo et al. 2014; Tsao and Hsieh 2015). Previous research found that high quality reviews are perceived more credible and helpful than low quality reviews (Cheung 2014; Guo et al. 2009; Park and Kim 2008; Robinson et al. 2012; Tsao & Hsieh). As a result, high quality reviews are considered more effective for consumer decision making. Several studies found that argument quality positively affects purchase intention (Furner et al. 2014; Liu and Zhou 2012; Tsao and Hsieh 2015; Zhang et al. 2014b). For example, Tsao and Hsieh (2015) found that argument quality positively affects purchase intention of smart phones and computer antivirus software by using surveys from 320 students from Taiwan. Thus, it is hypothesised that:

H1. Argument quality of eWOM positively affects purchase intention.

2.2 eWOM Credibility

Credibility of information determines how much the receiver of this information learns from and adopts the received information: if the received information is perceived as credible, the receiver will have more confidence to use it for the purchase decision (Sussman and Siegal 2003). Taking into consideration that online information exchanges occur between people who may have no prior relationship, it is essential to consider how perceived credibility of information influences consumer behaviour. Some studies have examined the relationship between eWOM credibility and purchase intention (Koo 2016; Teng et al. 2017; Wang et al. 2015b; Xie et al. 2011). For example, Koo (2016) surveyed 302 students from South Korea and found eWOM credibility to have a significant positive effect on purchase intention of airline tickets, meal at a family restaurant and a skin care service. Thus, it is hypothesised:

H2. eWOM credibility has a positive effect on intention to buy.

2.3 eWOM Usefulness

Information is perceived to be helpful when it is useful in making a purchase decision (Davis 1989). It has been found that eWOM has an influence on individuals' evaluation of products and services (Mayzlin 2006). When eWOM communications are useful they significantly affect an individual's purchase intention (Jeong and Koo 2015). Several studies have investigated the relationship between eWOM usefulness and purchase intention (Cheung 2014; Frasquet et al. 2015; Gunawan and Huarng 2015; Huang et al. 2013; Lee et al. 2011; Mafael et al. 2016; Park and Lee 2008, 2009). For example, Huang et al. (2013) used data from 549 respondents from China and found that eWOM usefulness positively affects hotel booking intention. As a result, the following hypothesis can be proposed:

H3. eWOM usefulness has a positive effect on intention to buy.

2.4 Existing eWOM

eWOM communications provide consumers with information about products/services. Consumers perceive eWOM communications more credible in comparison with traditional media (Ismagilova et al. 2017). Using eWOM communications during the purchase decision enables consumers to be more confident in understanding products/services, reduces risk of making bad purchase decisions, and helps gain social

approval (Hennig-Thurau and Walsh 2003). It is well established in the literature that eWOM communications significantly affect consumer behaviour. Several studies have investigated the relationship between existing eWOM and its impact on intention to buy (Bhandari and Rodgers 2017; Jalilvand and Samiei 2012b; Lee 2011; Netto et al. 2016; Saleem and Ellahi 2017; Torlak et al. 2014; Vermeulen and Seegers 2009). For example, Jalilvand et al. (2013) conducted surveys with 189 tourists and found that existing eWOM communications significantly affect individuals' intention to travel to Iran. Thus, based on the previous discussion the following is hypothesised:

H4. Existing eWOM positively affects intention to buy.

2.5 Trust in Message

Trust in message refers to an individual's perception that information in the message can be trusted (Ho and Chien 2010). Studies have found a link between trust in message and purchase intention (Ho and Chien 2010; Hsu et al. 2013; Huang et al. 2013; Ladhari and Michaud 2015; Saleem and Ellahi 2017; Xiaoping and Jiaqi 2012). For example, an empirical study conducted by Ho and Chien (2010) with 471 respondents from Taiwan identified that trust in message positively affects intention to buy. As a result, based on the above discussion the following hypothesis is proposed:

H5. Trust in message positively affects intention to buy.

2.6 Valence

eWOM communications vary in valence (positive vs. negative information). It is considered that positive evaluations are likely to include pleasant, vivid and romanticised descriptions of products or services, while negative eWOM communications usually include complaints and unpleasant descriptions (Sparks and Browning 2011). Previous studies investigated the link between valence of eWOM and purchase intention (Bigne et al. 2016; Hamby et al. 2015; Hu et al. 2012; Jones et al. 2009; Ladhari and Michaud 2015; Lee and Youn 2009; Mauri and Minazzi 2013). For example, Mauri and Minazzi (2013) conducted experiments with 570 students from Italy and found that positive online reviews about hotels increase intention to book. Thus, it is hypothesised:

H6. Valence has a positive effect on intention to buy.



2.7 Volume

When consumers search for eWOM, the number of eWOM messages makes information more observable (Cheung and Thadani 2010). The volume of eWOM indicates the popularity of the product or service. It was found by previous studies that the number of eWOM communications have a positive effect on purchase intention (Flanagin et al. 2014; He and Bond 2015; Hu et al. 2012; Liu and Zhou 2012). For example, by using an experimental survey with 192 respondents, He and Bond (2015) found that volume of eWOM positively influences purchase intention in the context of movies. Based on the above discussion the following hypothesis is proposed:

H7. Volume of eWOM communications has a positive effect on intention to buy.

2.8 Age

Age accounts for how old the receiver of eWOM communications is. Age affects people's attitude and behaviour (Beatty and Smith 1987). As people get older they become more cautious and seek greater certainty in their purchase decisions (Akhter 2003). Some studies investigated the effect of age on purchase behaviour (Frasquet et al. 2015; Tseng et al. 2013; Tseng et al. 2014; Wang et al. 2015b). For example, Frasquet et al. (2015) found that age has an effect on purchase intention. Thus, the following hypothesis is proposed:

H8. Age of the eWOM communications receiver affects intention to buy.

2.9 Attitude towards Online Shopping

The way in which consumers evaluate online shopping can influence their behaviour (Hsu et al. 2013). Researchers found that purchase intention can be influenced by attitude towards online shopping (Hsu et al. 2013; Lee et al. 2011). For instance, by conducting an empirical study with 327 blog readers from Taiwan, Hsu et al. (2013) found that consumers who have a positive attitude towards online shopping will have higher purchase intention. Thus, it is hypothesised that:

H9. Attitude towards online shopping positively affects intention to buy.



2.10 Attitude towards Product

Attitude is defined as "a psychological tendency that is expressed by evaluating a particular entity with some degree of favour or disfavour" (Eagly and Chaiken 2007, p. 582). Studies have found that eWOM communications can have a strong impact on attitude towards product/service (Chih et al. 2013; Ladhari and Michaud 2015), which in turn can influence intention to purchase (Baber et al. 2016; Chih et al. 2013; Liao et al. 2016; Teng et al. 2017; Xiaofen and Yiling 2009). For example, by using experiments with 193 undergraduate students from Taiwan, Liao et al. (2016) found that positive attitude towards a product positively affects purchase intention in the context of phones, digital cameras and tablet devices. Thus, the following is hypothesised:

H10. Attitude towards product has a positive effect on intention to buy.

2.11 Attitude towards Website

Another group of studies found that attitude towards website significantly affects individuals' purchase intention (Chih et al. 2013; Lee et al. 2011). For example, Lee et al. (2011) used surveys of 104 respondents living in Hong Kong and found that positive attitude toward online shopping website has a positive influence on purchase intention of products. Thus, based on the above discussion is it hypothesised that:

H11. Attitude towards website has a positive effect on purchase intention.

2.12 Emotional Trust

Emotional trust refers to "trustors' attitude and emotional feeling, such as feeling secure and conformable, about relying on trustees" (Zhang et al. 2014a, p. 90). Individuals' emotional trust can be developed based on consumers' cognitive perceptions towards online retailers (Sun 2010). Based on TPB (Ajzen and Fishbein 1975), several studies have proposed and tested a positive effect of emotional trust on purchase intention (Cheung et al. 2009; Zhang et al. 2014a). For example, using experiments with 100 participants from Hong Kong, Zhang et al. (2014a) found that emotional trust has a significant positive effect of intention to buy watches. Thus, the following is hypothesised:

H12. Emotional trust positively affects intention to buy.

2.13 Intention to Engage in eWOM

Intention to engage in eWOM communications refers to the willingness of an individual to provide eWOM communications (Ismagilova et al. 2017). Researchers have found that people who engage in eWOM communications have the following motivations: altruism (Tong et al. 2013; Zhang and Lee 2012), self-enhancement (Wang et al. 2014; Yap et al. 2013), venting feelings (Yen and Tang 2015), social benefits (Munzel et al. 2014), and economic incentives (Ahrens et al. 2013). Several studies have investigated the relationship between intention to engage in eWOM communications and intention to buy (Alhidari et al. 2015; Husnain and Toor 2017; Indiani et al. 2015). For example, Husnain and Toor (2017) conducted an empirical study with 243 existing users of social networking websites in Pakistan and found that consumer engagement in eWOM positively affects intention to buy. Thus, the following is hypothesised:

H13. Intention to engage in eWOM positively affects intention to buy.

2.14 Involvement

Involvement refers to the degree of psychological identification and strength of emotional ties the receiver of the information has with a product or service (Cheung and Thadani 2010). Individuals with low involvement have low information need, while individuals with high involvement look for information which provides added value to their purchase decision (Doh and Hwang 2009). Several studies investigated a link between involvement and purchase intention (Alhidari et al. 2015; Park et al. 2006; Saleem and Ellahi 2017; Xue and Zhou 2011; Yang et al. 2015). For example, Xue and Zhou (2011) conducted an experiment with 142 students and found that product involvement positively affects purchase intention in the context of fast food restaurants and laptops.

H14. Involvement has a positive effect on intention to buy.

2.15 Perceived Ease of Use of the Online Channel

Perceived ease of use of the online channel refers to the degree to which the consumer believes using the internet for shopping will require little effort. Some studies investigated the link between perceived ease of use of the online channel and purchase intention (Frasquet et al. 2015; Parry et al. 2012). For example, Frasquet et al. (2015) used information from 1533 retail shoppers in the UK and Spain and found that there is a

significant positive relationship between perceived ease of use of the online channel and purchase intention. Thus, based on the above discussion the following is hypothesised:

H15. Perceived ease of use of the online channel positively affects purchase intention.

2.16 Tie Strength

Tie strength refers to the depth of a relationship between the source of information and the information seeker (Cheng and Zhou 2010). It is believed that information from strong ties tends to be perceived as more credible, in comparison with information from weak ties (Brown et al. 2007), and affects consumer decision making. Several studies investigated the link between tie strength and intention to buy (Koo 2016; Ng 2013; Wu et al. 2014; Yang et al. 2015). For example, by collecting information from 284 Facebook users, Ng (2013) found that tie strength positively influences purchase intention in the context of online communities. Thus, it can be proposed that:

H16. Tie strength has a positive effect on intention to buy.

2.17 Source Credibility

Source credibility refers to consumers' overall perception regarding the credibility of an eWOM source rather than the content of the message. Source credibility is considered to be a basic factor, which helps individuals to judge eWOM communications (Akyuz 2013). The evaluation of a source is often made in terms of expertise, trustworthiness, credentials and attractiveness. Several studies have explored the relationship between source credibility and purchase intention (Akyuz 2013; Nekmat and Gower 2012; Yang et al. 2015; Zhang et al. 2014b). For example, by conducting surveys with 378 respondents from China, Yang et al. (2015) found that information coming from a source perceived as credible positively affects intention to buy. As a result, the following can be hypothesised:

H17. Source credibility has a positive effect on intention to buy.

2.18 Source Expertise

Source expertise is considered as a main mechanism in reducing uncertainty of using eWOM communications in the decision making process (Casalo et al. 2008). Expertise refers to "the extent to which a source is



perceived as being capable of providing correct information" (Bristor 1990, p. 73). The degree of expertise is connected to the experience or training of the information source (Racherla and Friske 2012). Source expertise can be assessed by the context of the review, the duration of a reviewer's membership of the platform, and the number of reviews posted (Racherla and Friske 2012; Weiss et al. 2008). Previous studies have investigated the influence of source expertise on intention to buy (Dou et al. 2012; Park and Kim 2008; Saleem and Ellahi 2017; Zainal et al. 2017). For example, using an online survey of 280 respondents from Malaysia, Zainal et al. (2017) found that source expertise significantly affects intention to book a hotel room. The expertness of an individual is an important factor for making eWOM communications more persuasive and it increases intention to buy. As a result, the following hypothesis can be proposed:

H18. Source expertise has a positive effect on intention to buy.

2.19 Source Trustworthiness

A receiver of information doubts its credibility if they perceive that the source of this information is untrustworthy (Sparkman Jr and Locander 1980). The source is considered trustworthy if the statement is considered as valid, honest and up to the point (Hovland and Weiss 1951). Source trustworthiness is considered an important predictor of the persuasiveness of eWOM communications (Cheung et al. 2009; Hu et al. 2008). Using theories of planed behaviour and reasoned action, Lis (2013) suggests that trust in the source leads to purchase intention (Saleem and Ellahi 2017). Cheung et al. (2009) found that source trustworthiness positively influences behavioural intention by conducting laboratory experiments with 40 participants. Another study by Saleem and Ellahi (2017) found that trustworthiness of the message provider affects the buying intention on social media websites in the context of fashion products. Therefore, the following hypothesis is proposed:

H19. Source trustworthiness has a positive effect on intention to buy.

Based on the above hypotheses, Fig. 1. Presents the proposed research model.

3 Research Method

As the aim of this research was to synthesise the findings from existing studies of the effects of eWOM on intention to buy, a combination of review and metaanalysis approaches was employed (Dwivedi et al. 2017; King and He 2006; Rana et al. 2015). In order to identify articles for this research, we started with a search for the articles related to eWOM research. The first step of this study was collecting peer-reviewed journal articles and conference papers on eWOM communications, which was achieved by performing keyword based searches, such as "Electronic word-ofmouth" OR "Electronic word of mouth" OR "eWOM" OR "Internet word-of-mouth" OR "Internet word of mouth" OR "iWOM" OR "Online word-of-mouth" OR "Online word of mouth" OR "Virtual word-of-mouth" OR "vWOM" OR "Virtual word of mouth", in numerous bibliographic databases such as Scopus, Web of Science and EBSCO to avoid exclusion of any relevant peer-reviewed article. The search resulted in more than 590 articles published between 2000 and 2017. The second step involved selecting articles directly relevant to this study from the aforementioned initial pool based on the following criteria: empirical nature of the study; focus on eWOM affecting intention to buy; and the presence of relevant statistical details (Pearson correlations, sample size, and significance of the relationships) to perform weight and meta-analysis of the relationships. As a result, 69 studies were identified, which were used for weight analysis and meta-analysis. One hundred and fifteen factors affecting intention to buy were identified but only 28 factors were examined three or more times. Of these 28 factors, required statistics were available for 19; hence, 19 factors were subject to analysis performed in this study. Some variables had various names in different studies, discovered through close examination of the measurement scales. For example, eWOM credibility was also labelled information credibility and credibility of the message. Table 1 offers the description of these variables by providing a definition, different names of the variables used across the studies in eWOM research, and examples of some studies including the construct. The variables are divided intro characteristics of eWOM message, receiver of eWOM, and source of eWOM.

Prior research shows that meta-analysis is a valuable tool for synthesising previous findings (Dwivedi et al. 2017; Floyd et al. 2014; Purnawirawan et al. 2015; Rana et al. 2015). Weight analysis enables scrutiny of predictive power of independent variables in studied relationships and the degree of effectiveness of the relationships (Jeyaraj et al. 2006; Rana et al. 2014, 2015). Weight analysis was undertaken through division of the number of significant relationships between two constructs by the total number of all relationships between these two constructs. Meta-analysis was



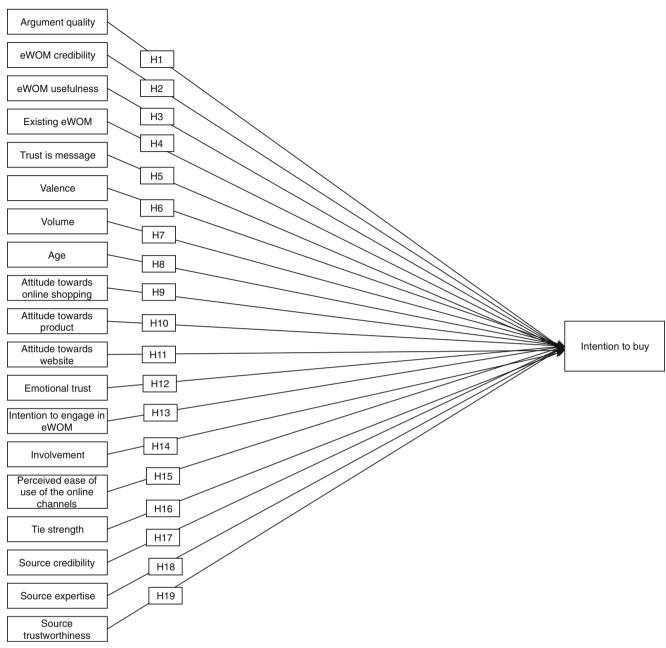


Fig. 1 Research model

performed using a trial version of the Comprehensive Meta-Analysis Software, which was previously successfully used by researchers (e.g. Rana et al. 2015). This software not only generates a cumulative correlation coefficient but also provides relevant statistics for the effect size (p value) and Z-value. Meta-analysis was performed by using the correlation coefficient between each pair of constructs and sample size. Following previous studies on meta-analysis and weight analysis (Dwivedi et al. 2017; Jeyaraj et al. 2006; Rana et al. 2015), constructs for this research were only chosen when the relationships between

independent and dependent variables had been examined three or more times by previous studies. This was done to enable sufficient correlation coefficients to be obtained.

4 Analysis and Findings

This section presents findings of weight analysis, reliability and meta-analysis of all factors affecting intention to buy across 69 studies on eWOM communications.



Table 1	Variables investigated	Variables investigated in weight analysis and meta-analysis	
	Construct	Definition	Representative studies
eWOM mes- sage	Argument quality eWOM credibility	Perceived relevance, timeliness, accuracy, and comprehensiveness of the information. Variables included: argument quality, quality, strength. The degree to which an individual perceives the recommendation from others	Perceived relevance, timeliness, accuracy, and comprehensiveness of the Furner et al. (2014), Liu and Zhou (2012), Teng et al. (2017), Tsao and Hsieh (2015), Zhang et al. (2014b) information. Variables included: argument quality, quality, strength. The degree to which an individual perceives the recommendation Koo (2016), Teng et al. (2017), Wang et al. (2015b), Xie et al. (2011)
	eWOM usefulness	as believable, true, or factual. Variables included: perceived eWOM credibility, information credibility, or credibility of eWOM message. The degree to which the information assists consumers in making their purchase decisions. Variables included: information usefulness, helpfulness, diagnosticity.	Cheung (2014), Frasquet et al. (2015), Gunawan and Huarng (2015), Huang et al. (2013), Lee et al. (2011), Mañal et al. (2016), Park and Lee (2008), Park and Lee (2009), Pary et al. (2012), Wang et al. (2015b)
	Existing eWOM	Previous eWOM communications available regarding the product/service. Variables included: existing eWOM, eWOM among tourists.	Bhandari and Rodgers (2017), Jalilyand and Samiei (2012a, b), Jalilyand et al. (2013), Lee (2011), Netto et al. (2016), Saleem and Ellahi (2017), Torlak et al. (2014), Vahdati and Mousavi Nejad (2016), Vermeulen and Seegers (2009)
	Trust in message	The perception that information in the message can be trusted. Variables included: trustworthiness, message trust, information-based trust.	Ho and Chien (2010), Hsu et al. (2013), Huang et al. (2013), Ladhari and Michaud (2015), Saleem and Ellahi (2017), Xiaoping and Jiaqi (2012)
	Valence	Whether message is positive or negative. Variables included: valence, tone.	Bigne et al. (2016), Hamby et al. (2015), Hu et al. (2012), Jones et al. (2009), Ladhari and Michaud (2015), Lee and Youn (2009), Lee et al. (2014), Mauri and Minazzi (2013), Park et al. (2007), Reimer and Benkenstein (2016), Sandes and Urdan (2013), Sparks and Browning (2011), Teng et al. (2017), Tso et al. (2015), Vermeulen and Seegers (2009), Wang et al. (2015b), Xue and Zhou (2011), Yang et al. (2015), Ziegele and Weber (2015).
	Volume	Total number of posted online reviews. Variables included: volume, number of reviews, and quantity of reviews.	Flanagin et al. (2014), He and Bond (2015), Hu et al. (2012), Liu and Zhou (2012), Park and Kim (2008), Park et al. (2006), Park et al. (2007), Teng et al. (2017), Tsao et al. (2015), Zhang et al. (2014b)
Receiver of	Age	The demographic variable stating how old the receiver of the eWOM communications is.	Frasquet et al. (2015), Tseng et al. (2013), (2014), Wang et al. (2015b)
eWOM	eWOM Attitude towards online shopping	Evaluation of the online shopping.	Hsu et al. (2013), Lee et al. (2011)
	Attitude towards product	Evaluation of the reviewed object. Variables included: attitude towards the product/service, product/service evaluation, review	Baber et al. (2016), Chih et al. (2013), Jalilvand and Samiei (2012b), Jalilvand et al. (2013), Koo (2015), Liao et al. (2016), Teng et al. (2017), Xiaofen and Yiling (2009)
	Attitude towards website	Impression, invoke evaluation. Evaluation of the website. Variables included: attitude towards website, attitude towards platform.	Chih et al. (2013), Lee et al. (2011)
	Emotional trust	Trustors' attitude and emotional feelings about relying on trustees, such as feeling secure or comfortable. Variables included: emotional trust, affective trust.	Cheung et al. (2009), Zhang et al. (2014a)
	Intention to engage in eWOM	Willingness of the individual to provide eWOM communications.	Alhidari et al. (2015), Husnain and Toor (2017), Indiani et al. (2015)
	Involvement	The degree of psychological identification and emotional ties the receiver has with the product/service. Variables included: involvement, involvement level.	Alhidari et al. (2015), Park et al. (2006), Saleem and Ellahi (2017), Xue and Zhou (2011), Yang et al. (2015)
	Perceived ease of use of the online channels	Degree to which the consumer believes using the Internet for shopping will require little effort.	Frasquet et al. (2015), Parry et al. (2012)
Source of	Tie strength f Source credibility	The depth of a relationship between source and information seeker. Consumers' overall perceptions regarding the credibility of the	Koo (2016), Ng (2013), Wu et al. (2014), Yang et al. (2015) Akyuz (2013), Nekmat and Gower (2012), Yang et al. (2015), Zhang et al. (2014b)
ewol	A Source expertise	message communicator. The degree to which the message communicator is able to brovide the correct information.	Dou et al. (2012), Park and Kim (2008), Saleem and Ellahi (2017), Zainal et al. (2017)
	Source trustworthiness	Source trustworthiness Recipient's degree of trust in the message communicator.	Dou et al. (2012), Reimer and Benkenstein (2016), Zainal et al. (2017)



4.1 Weight Analysis

In order to perform weight analysis, the number of significant relationships was divided by the total number of analysed relationships between independent variable and dependent variable (Jeyaraj et al. 2006; Rana et al. 2014, 2015). For example, the weight for the relationship between volume and intention to buy is calculated by dividing 7 (the number of significant results) by 11 (the total number of times the relationship has been tested), which equals 0.636. Table 2 presents description of the 19 most frequently utilised predictors of intention to buy in eWOM research. This table includes the number of significant results, number of non-significant results, total number of times the relationship between the dependent and independent variable has been tested, and the weight for each relationship. The coefficient of weight shows the strength of a predictor variable. Weight analysis provides results about predictive power of an independent variable in a given relationship between two variables (Jeyaraj et al. 2006; Rana et al. 2015), which facilitates comparison of the effectiveness of the relationships.

Predictors are classified in the following ways: 'well-utilised' predictors have been examined in five or more relationships, whereas those examined less

than five times are 'experimental'. In order to be a 'best predictor', a variable should have a weight equal or great than 0.8 and be well-utilised (Jeyaraj et al. 2006). Based on the weight analysis it was found that eight of 19 predictors were well-utilised. Of the wellutilised independent variables, attitude towards product (examined 14 times), eWOM usefulness (examined 16 times), and valence (examined 21 times) are the most utilised. Among well-utilised predictors, it was found that best predictors for intention to buy are attitude towards product (examined 14 times, significant 14 times), eWOM usefulness (examined 16 times, significant 13 times); trust in message (examined 6 times, significant 6 times); argument quality (examined 5 times, significant 4 times), and valence (examined 21 times, significant 18 times).

The analysis of variables used across the most frequently examined relationships indicate that the well-utilised predictors of intention to buy, such as attitude towards product (examined 14 times, significant 14 times) and trust in message (examined 6 times, significant 6 times), were found to be significant across all the investigations. Thus, their weight is equal to 1, according to the techniques used by Jeyaraj et al. (2006) and Rana et al. (2015), and as a result they hold significant place in eWOM research.

Table 2 Results of weight analysis

	Independent variable	Dependent variable	Number of significant results	Number of non-significant results	Total number of tests	Weight
eWOM	Argument quality	Intention to	4	1	5	0.800
message	eWOM credibility	buy	4	0	4	1.000
	eWOM usefulness		13	3	16	0.813
	Existing eWOM		8	3	11	0.705
	Trust in message		6	0	6	1.000
	Valence		18	3	21	0.857
	Volume		7	4	11	0.636
Receiver of	Age		1	3	4	0.250
eWOM	Attitude towards online shopping		3	0	3	1.000
	Attitude towards product		14	0	14	1.000
	Attitude towards website		3	0	3	1.000
	Emotional trust		3	0	3	1.000
	Intention to engage in eWOM		2	1	3	0.667
	Involvement		2	3	5	0.400
	Perceived ease of use of the online channels		1	2	3	0.333
	Tie strength		4	0	4	1.000
Source of	Source credibility		3	1	4	0.750
eWOM	Source expertise		3	1	4	0.750
	Source trustworthiness		2	2	4	0.500



Some experimental predictors, such as eWOM credibility (examined 4, significant 4), emotional trust (examined 3 times, significant 3 times), attitude towards website (examined 3, significant 3), attitude towards online shopping (examined 3 times, significant 3 times), and tie strength (examined 4 times, significant 4 times), have a weight of "1" and are considered as promising predictors of intention to buy. Even though these relationships were found to be significant each time they were examined, it is suggested by previous researchers that these experimental variables need more testing to be qualified as best predictors of intention to buy. Thus, researchers are encouraged to examine these predictors in their future studies.

Even though none of the relationships were found to have a weight of 0, which would make them non-significant, some of the well-utilised predictors are considered as least effective predictors, such as existing eWOM (examined 11 times, significant 8 times), involvement (examined 5 times, significant 2 times) and volume (examined 11 times, significant 7 times). According to Jeyaraj et al. (2006) it is suggested that research should find convincing reason to continue investigating these kinds of predictors. However, excluding these relationships in the context of eWOM research based on this alone may be irrational. First, eWOM research into the predictors of intention to buy is still developing. Out of the total 19 most frequently used relationships on intention to buy only 8 have been found to be investigated five or more times. This indicates that eWOM empirical research is still not well developed. Second, just using weight analysis is not a sufficient condition to exclude variables from further analysis. In this case it is wise to use metaanalysis.

4.2 Meta-Analysis

Some researchers consider meta-analysis as a good alternative to a qualitative and descriptive literature analysis (Rosenthal and DiMatteo 2001; Rosenthal 1991; Wolf 1986). Meta-analysis is defined as a method to statistically synthesise existing literature in order to visualize the research background by combining and investigating the quantitative results of different empirical studies (Glass 1976). Table 3 shows the results of meta-analysis of the 19 relationships. The table presents independent and dependent variables, number of times a particular relationship was studied, cumulative correlations (Avg (r)), effect sizes (p(ES)), standard normal deviations (Z-value), and 95% lower and upper confidence interval levels.

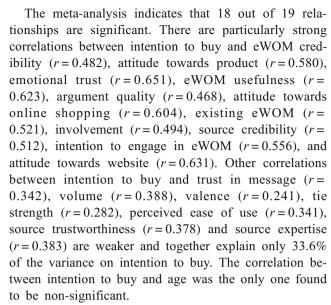


Figure 2 presents the corresponding relationships between investigated dependent and independent variables. The combined correlation of the constructs has been provided in the figure with respect to the individual values of the constructs.

4.3 Reliability of Factors Affecting Intention to Buy

Reliability is a measure of internal consistency that demonstrates the extent to which all measurement items on a scale measure the same concept or construct (Tavakol and Dennick 2011). Cronbach's alpha is the most widely used coefficient to measure the internal consistency of a scale (Fornell and Larcker 1981; Nunnally 1978). The value of Cronbach's alpha ranges from 0 to 1; an acceptable value of alpha is above 0.70 (Bland and Altman 1997). A low Cronbach's alpha can occur because of a low number of questions, poor interrelatedness between items, or heterogeneous constructs (Tavakol and Dennick 2011).

Table 4 depicts descriptive statistics of Cronbach's alpha values for different constructs across eWOM studies used for weight and meta-analysis. It should be noted that constructs with a single measurement item have a value of Cronbach's alpha equal to 1 and thus are excluded from the analysis. It is required to have at least two items to calculate Cronbach's alpha for a construct as internal consistency measures item-to-total correlation (King and He 2006). Table 4 shows that all studied constructs are reliable as their Cronbach's alpha values are above 0.7. Existing eWOM had the lowest average alpha of 0.8045 and eWOM credibility had the highest average Cronbach's alpha of 0.9084. Intention to engage in eWOM and source expertise had the lowest minimum value of



Table 3 Results of meta-analysis

	IV	DV	Total number of tests	Avg (r)	p(ES)	Z- Value	95% L(r)	95% H(r)
eWOM message	Argument quality	Intention to	8	0.468	0.000	6.161	0.333	0.585
	eWOM credibility	buy	3	0.482	0.001	3.352	0.215	0.682
	eWOM usefulness		14	0.623	0.000	8.346	0.507	0.717
	Existing eWOM		4	0.521	0.000	4.156	0.296	0.691
	Trust in message		5	0.342	0.001	3.413	0.15	0.508
	Valence		3	0.241	0.000	5.449	0.156	0.323
	Volume		3	0.388	0.008	2.66	0.107	0.612
Receiver of	Age		3	0.063	0.076	1.775	-0.007	0.132
eWOM	Attitude towards online shopping online shopping		3	0.604	0.000	6.132	0.443	0.727
	Attitude towards product		10	0.58	0.000	11.255	0.498	0.651
	Attitude towards website		3	0.631	0.000	15.744	0.573	0.684
	Emotional trust		3	0.651	0.000	13.269	0.58	0.713
	Intention to engage in eWOM		3	0.556	0.000	5.551	0.385	0.691
	Involvement		4	0.494	0.000	6.387	0.359	0.609
	Perceived ease of use		6	0.341	0.000	8.564	0.267	0.411
	Tie strength		3	0.282	0.021	2.308	0.044	0.491
Source of eWOM	Source credibility		7	0.512	0.000	23.094	0.476	0.547
	Source expertise		5	0.383	0.000	5.038	0.242	0.509
	Source trustworthiness		5	0.378	0.000	5.045	0.239	0.503

Avg Average, DV Dependent variable, ES Effect size, IV Independent variable, H(r), Higher correlation, L(r) Lower correlation

Cronbach's alpha of 0.73; involvement and eWOM credibility had the highest maximum Cronbach's alpha value of 0.95.

While some studies in eWOM research applied Cronbach's alpha to measure internal consistency, some studies used composite reliability. Composite reliability is similar to Cronbach's alpha as a measure of internal consistency, except that composite reliability presumes that each indicator of a construct contributes equally. Some researchers argue that Cronbach's alpha does not show the full picture and other techniques such as composite reliability should be used (Fornell and Larcker 1981). For reliability to be acceptable, composite reliability should be greater than 0.70 (Fornell and Larcker 1981; Nunnally 1978), which indicates good agreement among respondents in terms of the meaning of each set of indicators belonging to a particular variable.

Table 5 provides descriptive statistics of construct reliability of studied constructs. It can be seen that all constructs are reliable since their average construct reliability is above the recommended value of 0.70. Valence had the highest average reliability across all constructs with a value of 0.927 and perceived ease of use had the lowest average value of 0.8376. eWOM

usefulness and valence have the highest maximum reliability value of 0.99; involvement had the lowest minimum reliability value of 0.76.

5 Discussion

Taking into consideration the growing number of studies in eWOM research it becomes important to discuss and analyse their collective findings. There is a close relation between two types of analysis employed by this research, i.e. weight analysis and meta-analysis, for determining relationships between predictors and their corresponding dependent variables. The greater the weight of a predictor, the higher the likelihood that the relationships between two studied variables would be significant while performing meta-analysis (Rana et al. 2015). This correlation has occurred quite often for some specific relationships. For example, the best predictors, such as attitude towards product and trust in message, demonstrated the perfect weight of 1 while being analysed across eWOM research. Their effect sizes were found to be significant and combined these variables demonstrated a variance of 46.1% which is



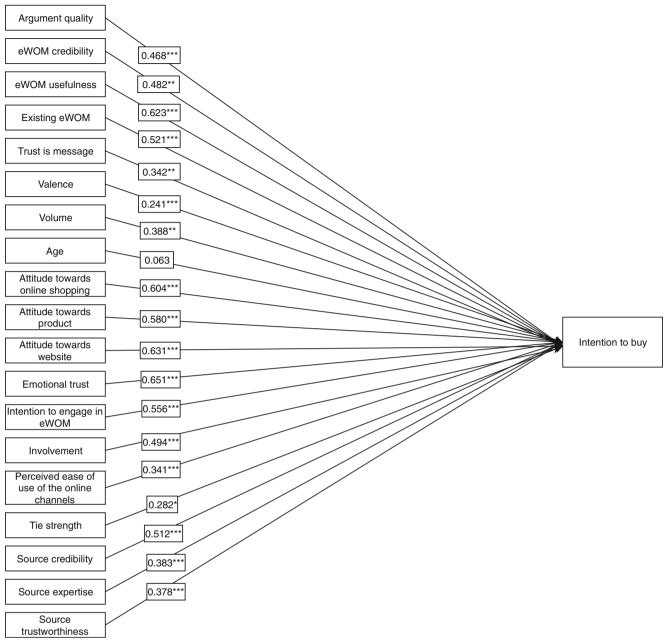


Fig. 2 Construct correlations. Note: $p^* < 0.05$; $P^{**} < 0.01$; $P^{***} < 0.001$

strong. More than that, the 95% confidence interval for attitude towards product on intention to buy was 0.498–0.651, which is concise enough to provide confidence for the cumulative variance, which was calculated for this predictor. However, the 95% confidence interval for trust in message on intention to buy was found to be extremely large ranging from 0.15 to 0.508. The reason for this could be due to large scale heterogeneity in the individual correlation coefficients of a considerable number of studies (Rana et al. 2015). The findings from the analysis on the rest of

the best predictors such as eWOM usefulness, argument quality, and valence on intention to buy demonstrated consistent results while performing both types of analyses (i.e. weight and meta-analysis). Thus, based on the results of the analysis H1, H3, H5, H6 and H10 are accepted. The findings are in line with some previous studies (Baber et al. 2016; Cheung 2014; Frasquet et al. 2015; Furner et al. 2014; Ho and Chien 2010; Hsu et al. 2013, Hu et al. 2012; Huang et al. 2013; Jalilvand and Samiei 2012b; Koo 2015; Ladhari and Michaud 2015; Liu and Zhou



 Table 4
 Summary of Cronbach's alpha

Construct	Average Cronbach's alpha	Minimum	Maximum	Variance
Attitude towards product	0.8475	0.83	0.87	0.001
eWOM credibility	0.9084	0.83	0.95	0.002
Existing eWOM	0.8045	0.80	0.81	0.000
Intention to buy	0.8323	0.75	0.91	0.002
Intention to engage in eWOM	0.8854	0.73	0.93	0.004
Involvement	0.8800	0.83	0.95	0.002
Source expertise	0.8388	0.73	0.92	0.004
Source trustworthiness	0.8493	0.80	0.90	0.003
Tie strength	0.8390	0.74	0.89	0.003
Trust in message	0.8480	0.77	0.93	0.004

2012; Mauri and Minazzi 2013; Park et al. 2007; Pöyry et al. 2012; Saleem and Ellahi 2017; Tsao and Hsieh 2015; Xiaoping and Jiaqi 2012).

While it was found that all best predictors were significant when performing meta-analysis, the investigation of least effective predictors, which are analysed five or more times with weight less than 0.8, produced some interesting results. It was found that two of the least effective predictors of intention to buy - volume (with weight 0.556) and existing eWOM (with weight 0.705) - demonstrate significant relationships in meta-analysis. Their cumulative variance was 45.45% which is quite high. Also, it was found that the effect of involvement (with weight 0.400) on intention to buy was also significant. The result of meta-analysis supports hypotheses H4, H7, and H14. The findings are in line with some previous studies (Bhandari and Rodgers 2017; He and Bond

2015; Liu and Zhou 2012; Park and Kim 2008; Park et al. 2006; Saleem and Ellahi 2017; Xue and Zhou 2011). As a result, it is advised to continue further exploration of these predictors through their validation by using primary data in order to assess their continued performance. Both types of analysis revealed that there were no variables classed as worst predictors and also had non-significant effects on the dependent variable, otherwise it would have been advised to discard these predictors from further analysis.

The analysis of less frequently used predictors has shown that no firm conclusion can be drawn with their outcomes being significant or non-significant. Promising predictors with significant meta-analysis outcomes are more likely to qualify as best predictors and can be considered for future analysis (Rana et al. 2015). Out of 11 experimental predictors, one was found to be non-significant. There are five promising

 Table 5
 Summary of composite reliability

Construct	Average reliability	Minimum	Maximum	Variance
Argument quality	0.9087	0.80	0.98	0.002
Attitude towards online shopping	0.9117	0.89	0.94	0.001
Attitude towards product	0.8565	0.80	0.95	0.003
Attitude towards website	0.8913	0.86	0.91	0.001
Emotional trust	0.8903	0.88	0.90	0.000
eWOM credibility	0.9063	0.82	0.96	0.003
eWOM usefulness	0.9115	0.87	0.99	0.001
Intention to buy	0.8975	0.79	0.96	0.003
Involvement	0.8758	0.76	0.93	0.004
Perceived ease of use	0.8376	0.78	0.90	0.003
Source trustworthiness	0.9165	0.91	0.94	0.000
Tie strength	0.9250	0.89	0.96	0.002
Trust in message	0.8930	0.84	0.93	0.001
Valence	0.9270	0.80	0.99	0.012




predictors - eWOM credibility, emotional trust, attitude towards website, attitude towards online shopping, and tie strength - which performed satisfactorily under meta-analysis. The results of meta-analysis support hypotheses H2, H9, H11, H12, H13, H15-H19. The findings are in line with some of the previous studies (Akyuz 2013; Chih et al. 2013; Frasquet et al. 2015; Hsu et al. 2013; Husnain and Toor 2017; Koo 2016; Lee et al. 2011; Ng 2013; Saleem and Ellahi 2017; Yang et al. 2015; Zainal et al. 2017; Zhang et al. 2014a, b) and can be explained by ELM and TPB. Some predictors which had low weights, such as source trustworthiness (with weight 0.500), source expertise (with weight 0.750), and intention to engage in eWOM (with weight 0.667), but all demonstrated significant cumulative correlation above 0.63. Age (with weight 0.250) performed unsatisfactorily for weight analysis and meta-analysis with nonsignificant correlation of 0.063. Thus, hypothesis H8 was rejected. The findings are in line with Wang et al. (2015b), Tseng et al. (2014), and Tseng et al. (2013). Also, other studies on consumer behaviour found that age did not influence consumer behaviour such as attitude and purchase intention (Brackett and Carr 2001; Haghirian and Madlberger 2005). The results can be explained by the fact that elderly consumers are becoming more familiar with the Internet and social media (Eastman and Iyer 2004), so their behaviour does not vary significantly from younger consumers. However, it is too early to label the discussed experimental predictors as worst or best, thus their further investigation is encouraged.

While analysing reliability of factors affecting intention to buy, it was found that average Cronbach's alpha values ranged between 0.8045 and 0.9084, and average composite reliability ranged between 0.8376 and 0.9165. All of the reliability values were above recommended thresholds of 0.70. However, researchers recommend the reliability values to be below 0.9. It is argued that constructs with too high reliability values should be used with caution as some of their measurements could be redundant so need testing with different wordings (Tavakol and Dennick 2011). Some of the values were slightly above 0.9 with an average composite reliability of 0.9165 and average Cronbach's alpha of 0.9084. As a result, researchers should apply them with caution.

6 Conclusion

This study aimed to perform weight and meta-analysis of existing empirical findings in eWOM research. To



6.1 Implications for Theory and Practice

The findings from this study provide several implications for research and practice. Based on this study, scholars can deduce the type of variables to be selected for analysing consumers' intention to buy in eWOM research. The outcomes of both weight analysis and meta-analysis for factors affecting intention to buy can be considered as a guideline for future constructs and can be analysed to study their performance. Findings from weight and meta-analysis also allow researchers to visualize the point of convergence and divergence, which will allow developing further questions for investigation in the general context. For instance, this research highlights issues of the worst predictors (e.g. volume, existing eWOM) which showed an overall significant impact on their corresponding dependent variables in meta-analysis.

Based on the results of meta-analysis, marketers can prioritise their focus on the best predictors of intention to buy in order to improve sales, such as eWOM usefulness, attitude towards product, trust in message, argument quality, and valence. The findings from this study showed that valence of eWOM influences consumers' intention to purchase. Managers



can be advised that their effort should be directed towards encouraging consumers to spread positive eWOM communications about product, service and brand (e.g. sending email reminders to write online reviews or offering economic incentives such as money off future purchases, web points or free delivery) and preventing them from spreading negative eWOM communications (Lee et al. 2009). Companies should provide various communication channels for consumers to share their negative experience directly with the company and respond and solve these complaints quickly (Chiou and Cheng 2003). Also, it is important for a company to reply to negative online reviews. A recent survey of 463 American shoppers shows that 53% of customers expect businesses to respond to negative reviews within a week; however, 63% say that a business has never responded to their review (ReviewTrackers 2018). This kind of web care can result in changing of consumers' attitudes towards products and services. Companies are advised to monitor consumers review websites such as Tripadviser, Trustpilot and community groups on social media to identify negative comments and respond to them. Additionally, companies can encourage someone who wrote a negative online review to update it after their problem has been resolved. The results of previous studies on eWOM demonstrated that this will have a positive impact on consumers' attitude towards products and purchase intention for those who have been exposed to negative eWOM communications (Van Noort and Willemsen 2011). However, it should be noted that retailers should encourage positive eWOM communications without engaging in deceptive and unethical practices (e.g. eWOM manipulations). It is documented that this kind of behaviour can result in reduction of consumers' trust and lead to a negative reaction in the marketplace (Floyd et al. 2014).

To improve argument quality and information usefulness, platform administrators can provide brief guidelines to users on how to write good product reviews (e.g. which product aspects to consider). For instance, for expensive product and search goods, consumers can be advised to provide more detailed information about their experience (Baek et al. 2012). Additionally, retailers can create and provide standardised review forms for consumers to complete in order to make reviews more helpful to readers. Thus, the person who writes the review will provide more relevant and critical information using the form as a guide. Additionally, online platform owners should provide consumers with opportunities to include visual information in their eWOM

communications for certain types of goods and services (Lin et al. 2012). Also, to increase trust in message platforms, administrators can provide information about review writers and a history of their contributions (Levy and Gvili 2015).

6.2 Limitations and Directions for Future Research

The current study was conducted in a similar manner to studies by Rana et al. (2015) and King and He (2006) to provide an overview of previous findings scattered across various empirical studies on eWOM research. However, this study has some limitations. Not all published studies on eWOM communications reported enough data to perform meta-analysis and weight analysis, so they could not be included in the analysis. Also, the meta-analysis method applied in this research to analyse performance of the variables may not be a complete solution, due to the fact that this analysis is based only on certain statistics (e.g. Pearson correlation) and does not include results of those empirical studies that are based on other statistical techniques (such as path coefficients, t-statistics etc.). Even though a combination of weight analysis and meta-analysis provides the most profound analysis of constructs in this research, some of the questions remain unanswered. For example, the predictor 'volume' is one of the largely encountered variables on intention to buy but appeared as a worst predictor. The future use of these types of predictors should be explored rationally.

Another limitation of this study is that the studies for this research were collected only from Web of Science, Scopus and EBSCO databases, which limited the number of studies available for weight and metaanalysis. Future research should utilise a wider range of databases. Additionally, this study was not able to conduct meta-analysis on moderating variables affecting intention to buy (e.g. platform type, type of product, gender) in the context of eWOM communications due to insufficient number of studies on moderating effects. Future research with a larger pool of studies should deal with this issue. Despite these limitations, this is the first comprehensive study on factors affecting intention to buy in the context of eWOM communications, providing directions for both academics and practitioners in terms of its application in different contexts. Finally, the proposed research model based on weight and meta-analysis still needs to be validated using the primary data (Rana et al. 2016, 2017). The future research can validate the proposed meta-analysis based model using the survey data gathered for each construct.



Appendix

 Table 6
 Summaries of studies used for weight and meta-analysis

No	Study	Factors investigated	Method(s) of analysis	Sample	Country	Context
1	Akyuz (2013)	Source credibility, experience of online review usage, customer susceptibility to interpersonal influence, intention to buy	Regression analysis, online survey	251 internet users	Turkey	Online reviews
2	Alhidari et al. (2015)	Intention to engage in eWOM, Involvement, belief in self-reliance, risk-taking	SEM, Online survey	247 college students	United States	SNS
3	Baber et al. (2016)	Attitude towards product, source trustworthiness, source expertise, eWOM use	SEM, Online survey	251 internet users	Pakistan	Electronic products
4	Bhandari and Rodgers (2017)	Existing eWOM, intention to purchase, brand trust	Regression analysis, experimental survey	447 undergraduate students	United States	Laptop, TV
5	Bigne et al. (2016)	Valence, eWOM usefulness, value consciousness, attitude towards label, experience, intention to purchase	Online surveys, experimental survey, fsQCA	303 respondents	NA	Tourism
6	Cheung (2014)	eWOM usefulness, trustworthiness, timeliness and comprehensiveness, quality, relevance, purchase intention	Online survey, SEM	100 online community members	Hong Kong	Online customer communities
7	Cheung et al. (2009)	Emotional trust, cognitive trust, purchase intention	Laboratory experiment, PLS	40 participants	NA	Watch
8	Chih et al. (2013)	Attitude towards product, attitude towards website, eWOM credibility, purchase intention, source credibility, website reputation, social orientation through information, obtaining buying-related information	Online survey, SEM	353 online discussion forum users	Taiwan	Fashion products, online discussion forum
9	Dou et al. (2012)	Source expertise, source trustworthiness, external attribution, internal attribution, attitude towards vide, attitude towards product, purchase intention	Experimental survey, ANOVA, regression analysis	249 undergraduate students	USA	Kindle 2- Amazon's e-book reader
10	Flanagin et al. (2014)	Volume, rating, product quality, purchase intention	Experimental surveys, ANOVA, MANCOVA, regression analysis	2139 participants	USA	Online reviews from amazon.com
11	Frasquet et al. (2015)	Brand trust, brand attachment, length of brand relationship, enjoyment, security, age, gender, country of residence, product category, WOM intention, eWOM intention usage, eWOM usefulness, perceived ease of use of the online channels	Online survey, Regression analysis	1533 multichannel retail shoppers	UK and Spain	Apparel and consumer electronics
12	Furner et al. (2014)	Argument quality, mobile self-efficacy, eWOM credibility, purchase intention	Simulation based experiments, regression analysis, t-test	NA	USA	Hotel
13	Gunawan and Huarng (2015)	eWOM usefulness, argument quality, source credibility, social integration, social influence, subjective norm, perceived risk, purchase intention	Online survey, SEM, fsQCA	118 SNS users	NA	NA
14		Valence, review format, product type	Online survey, SEM	216 undergraduate students	USA	Bars, deserts, office suppliers, automotive services
15	He and Bond (2015)	Volume, rating, purchase intention, dispersion of ratings, causal attribution	Experiment, ANOVA	192 users of mTurk	USA	Desk lamps, flash drive, painting, music album, movies, audio speakers,



 Table 6 (continued)

No	Study	Factors investigated	Method(s) of analysis	Sample	Country	Context
						car mechanics, night clubs
16	Ho and Chien (2010)	Trust in message, source expertise, source trustworthiness, source attractiveness, purchase intention	Survey, regression analysis	471 respondents	Taiwan	Food blog
17	Hsu et al. (2013)	Attitude towards online shopping, trust in message, purchase intention, eWOM usefulness	Online survey, SEM	327 blog readers	Taiwan	Online blogs
18	Hu et al. (2012)	Valence, volume, eWOM type, purchase intention	Experiment, t-test	436 university students	China	Catering services, microblogging
19	Huang et al. (2013)	eWOM usefulness, trust in message, openness, relationship strength, atmosphere characteristic, authority, interests, interaction, tone, recommendation intention, purchase intention	Survey, SEM	549 respondents	China	Hotel
20	Husnain and Toor (2017)	Intention to engage in eWOM, social network marketing, purchase intention	Online survey, SEM	243 existing users of social network marketing websites	Pakistan	NA
21		Intention to engage in eWOM, website quality, online visibility, purchase intention, perceived risk, actual purchase, trust	Survey, SEM	286 travellers	Indonesia	Hotels
22	Jalilvand and Samiei (2012a)	Existing eWOM, brand image, purchase intention	Survey, SEM	341 respondents	Iran	Cars
23	Jalilvand and Samiei (2012b)	Existing eWOM, Attitude towards product, subjective norms, perceived behavioural control, purchase intention	Survey, SEM, ANOVA	296 tourists	Iran	Tourism
24	Jalilvand et al. (2013)	Existing eWOM, Attitude towards product, purchase intention	Survey, SEM	189 tourists	Iran	Tourism
25	Jones et al. (2009)	Valence, attitude towards brand, ad cognitions, beliefs, purchase intention	Experiment, MANOVA	385 undergraduate students	USA	Tourism
26	Koo (2015)	Attitude towards product, valence, tie strength, service type, purchase intention	Experiment, MANCOVA	616 students	South Korea	CDs, books, airline ticketing, perfumes, wines, family restauran
27	Koo (2016)	eWOM credibility, tie strength, purchase intention	Experiment, MANCOVA	302 students	South Korea	Airline ticket, a meal at a family restaurant, or a skin care service
28	Ladhari and Michaud (2015)	Trust in message, valence, quality of website, purchase intention	Experimental survey, MANOVA	800 students	Canada	Hotels
29	Lee and Youn (2009)	Valence, eWOM platform, purchase intention, eWOM scepticism, causal attributions	Experimental survey, MANCOVA	247 undergraduate students	USA	Apartment
30	Lee (2011)	Existing eWOM, product attribute information, purchase intention	Survey, regression analysis	268 respondents with online shopping experience	NA	Tourism
31	Lee et al. (2011)	eWOM usefulness, existing eWOM, attitude towards online shopping, attitude towards website, perceived ease of use	Survey, SEM	104 respondents	Hong Kong	Online shopping website
32	Lee et al. (2014)	Valence, product knowledge, promotion price, purchase intention	Survey, t-test	209 who bought medical cosmetics	Taiwan	Medical cosmetics
33	Liao et al. (2016)	Attitude towards product, risk perception, purchase intention	Experiment, regression analysis, t-test	193 undergraduate students	Taiwan	Phone, digital camera, table
34	Liu and Zhou (2012)	Argument quality, volume, sequence of online reviews, purchase intention, product perception	Experiment, ANOVA	120 college students	China	Notebook computer
35	Mafael et al. (2016)	eWOM usefulness, attitude towards brand, purchase intention	Experiment, ANOVA,	Study $1 = 538$, Study $2 = 262$, Study $3a = 131$, Study $3b = 124$	NA	Abercrombie & Fitch, Apple, McDonald's,



 Table 6 (continued)

No	Study	Factors investigated	Method(s) of analysis	Sample	Country	Context
			regression analysis			Miracle Whip and Starbuck
36	Mauri and Minazzi (2013)	Valence, purchase intention, level of expectation	Experiment, correlation analysis	570 students	Italy	Hotels
37	Nekmat and Gower (2012)	Source credibility, level of disclosure, organization credibility, product attitude, purchase intention	Experiments, ANOVA	180 students	USA	Apartments
38	Netto et al. (2016)	Existing eWOM, perceived value, perceived risk, source reputation, purchase intention	Online survey, PLS-SEM	405 Facebook users	NA	Facebook
39	Ng (2013)	Tie strength, culture, trust in community, purchase intention	Online survey, SEM	284 Facebook users	Taiwan and Guatem- ala	Online communities
40	Park and Kim (2008)	Volume, source expertise, type of reviews, purchase intention	Experiments, MANOVA	222 students	USA	Portable multimedia player
41		eWOM usefulness, type of review, volume, product popularity, valence, purchase intention	Experiments, ANOVA	334 students	South Korea	Portable Multimedia Player
42	Park and Lee (2009),	eWOM usefulness, consumer susceptibility, internet shopping experience, usage frequency	Survey, SEM, ANOVA, multi group analysis	452 Korean consumers and 434 USA consumers	USA and South Korea	NA
43	Park et al. (2006)	Volume, Involvement, review type, purchase intention		334 college students	South Korea	Online reviews
44	Park et al. (2007)	Valence, volume, review quality, product information, perceived product popularity, purchase intention	Experiment, ANOVA, ANCOVA	342 college students	South Korea	Portable multimedia player
45	Parry et al. (2012)	eWOM usefulness, Perceived ease of use of the online channels, purchase intention, age	Surveys, SEM	600 respondents	Japan	Blu-ray DVD recorders and smart phones
46	Pöyry et al. (2012)	eWOM usefulness, hedonic information search, utilitarian information search, use of eWOM, purchase intention	Survey, t-test, correlation analysis	98 travel agency customers	Europe	Tourism
47	Reimer and Benkenst- ein (2016)	Valence, source trustworthiness, review argumentation, review scepticism, purchase intention	Experiment, ANOVA, regression analysis	Study 1 = 195 university students, Study 2 = 158 respondents	Germany	Restaurant and dental services
48	Saleem and Ellahi (2017)	Existing eWOM, trust in message, involvement, source expertise, homophily, Facebook usage intensity, purchase intention	Survey, regression analysis	503 respondents	Pakistan	Fashion products
49	Sandes and Urdan (2013)	Valence, brand image, purchase intention, company's response	Experiment, ANOVA	168 students	Brazil	Online stores, clothing, cosmetics
50	Sparks and Browning (2011)	Valence, framing, rating, purchase intention	Experiment, ANOVA	554 community members	Australia	Hotel
51	Teng et al. (2017)	Argument quality, eWOM credibility, Valence, Volume, Attitude towards product, involvement, purchase intention	Experiment, ANOVA	Study $1 = 146$ students, Study $2 = 150$ students	China	Studying abroad
52	Torlak et al. (2014)	Existing eWOM, brand image, purchase intention	Survey, SEM	248 students	Turkey	Mobile phone
53	Tsao and Hsieh (2015)	Argument quality, valence, platform, product type, purchase intention	Experiment, ANCOVA	320 students	Taiwan	Smart phone, computer antivirus software
54	Tsao et al. (2015)	Valence, volume, purchase intention	Experiment, ANOVA	142 respondents	Taiwan	Tourism
55	Tseng et al. (2013)	Age, gender, education, income, valence, involvement of ads, purchase intention	Survey, regression analysis	290 respondents	Taiwan	Virtual communities
56	Tseng et al. (2014)	Age, gender, valence, type of ads, purchase intention	•	141 respondents for transaction virtual communities and 149 for	Taiwan	Virtual communities



Table 6 (continued)

No	Study	Factors investigated	Method(s) of analysis	Sample	Country	Context
				non-transaction virtual communities		
57	Vahdati and Mousavi Nejad (2016)	Existing eWOM, brand personality, brand equity, purchase intention	Survey, SEM	394 bank customers	Iran	Banking services
58	Vermeulen and Seegers (2009)	Existing eWOM, valence, hotel familiarity, reviewer expertise, purchase intention, hotel attitude	Experiment, ANOVA	168 respondents	Netherlands	Hotels
59	Wang et al. (2015b)	eWOM credibility, eWOM usefulness, valence, age, need-information congruence, concentration of past information provision, peer rating indicator, status indicator	Experiment, MANOVA	400 students	Singapore	Hotels
60	Wu et al. (2014)	Tie strength, involvement, product type, purchase intention, attitude towards product, intention to click	Experiment, MANOVA, ANOVA	384 respondents	Taiwan	Tea, bus ticket
61	Xiaofen and Yiling (2009)	Attitude towards product, message impression, opinion leaders, purchase intention	Survey, SEM	540 respondents	China	Apparel
62	Xiaoping and Jiaqi (2012)	Trust in message, homophile, tie strength, source expertise, expertise of seekers, hedonic motivation, perceived search facility, eWOM actively sought, purchase intention	Survey, regression analysis	239 college students	China	Virtual communities
63	Xie et al. (2011)	eWOM credibility, personal identifying information, purchase intention	Experiment, ANOVA, regression analysis	274 undergraduate students	USA	Hotels
64	Xue and Zhou (2011)	Valence, involvement, purchase intention, online experience, eWOM credibility, brand interest, forward intention	Experiment, MANOVA	142 students	China	Fast food restaurants and laptops
65	Yang et al. (2015)	Valence, involvement, tie strength, source credibility, valence, purchase intention	Survey, regression analysis	378 respondents	China	Product
66	Zainal et al. (2017)	Source expertise, source trustworthiness, benevolence, attitude towards eWOM, purchase intention	Online survey, regression analysis	280 respondents	Malaysia	Tourism
67	Zhang et al. (2014a)	Emotional trust, cognitive trust, inconsistent reviews, gender, purchase intention	Experiment, PLS	100 participants	Hong Kong	Watch
68	Zhang et al. (2014b)	Argument quality, volume, source credibility, purchase intention	Online survey, PLS	191 review site users	China	Online review site dianping.
69	Ziegele and Weber (2015)	Valence, customer satisfaction, immediate evaluation, quality aspects, recommendation	Experiment, SEM	487 respondents	Germany	Online reviews

Open Access This article is distributed under the terms of the Creative Commons Attribution 4.0 International License (http://creativecommons.org/licenses/by/4.0/), which permits unrestricted use, distribution, and reproduction in any medium, provided you give appropriate credit to the original author(s) and the source, provide a link to the Creative Commons license, and indicate if changes were made.

References

Aerts, G., Smits, T., & Verlegh, P. W. (2017). How online consumer reviews are influenced by the language and valence of prior reviews: A construal level perspective. *Computers in Human Behavior*, 75, 855–864.

- Agag, G., & El-Masry, A. A. (2016). Understanding consumer intention to participate in online travel community and effects on consumer intention to purchase travel online and WOM: An integration of innovation diffusion theory and TAM with trust. Computers in Human Behavior, 60, 97–111.
- Ahrens, J., Coyle, J. R., & Strahilevitz, M. A. (2013). Electronic word of mouth: The effects of incentives on e-referrals by senders and receivers. *European Journal of Marketing*, 47(7), 1034–1051.
- Ajzen, I. (1991). The theory of planned behavior. *Organizational Behavior and Human Decision Processes*, 50(2), 179–211.
- Ajzen, I., & Fishbein, M. (1975). A Bayesian analysis of attribution processes. *Psychological Bulletin*, 82(2), 261–277.
- Akhter, S. H. (2003). Digital divide and purchase intention: Why demographic psychology matters. *Journal of Economic Psychology*, 24(3), 321–327.



- Akyuz, A. (2013). Determinant factors influencing eWOM. Mediterranean Journal of Social Sciences, 4(11), 159–166.
- Alhidari, A., Iyer, P., & Paswan, A. (2015). Personal level antecedents of eWOM and purchase intention, on social networking sites. *Journal* of Customer Behaviour, 14(2), 107–125.
- Baber, A., Thurasamy, R., Malik, M. I., Sadiq, B., Islam, S., & Sajjad, M. (2016). Online word-of-mouth antecedents, attitude and intention-to-purchase electronic products in Pakistan. *Telematics and Informatics*, 33(2), 388–400.
- Babić Rosario, A., Sotgiu, F., De Valck, K., & Bijmolt, T. H. (2016). The effect of electronic word of mouth on sales: A meta-analytic review of platform, product, and metric factors. *Journal of Marketing Research*, 53(3), 297–318 was included.
- Baek, H., Ahn, J., & Choi, Y. (2012). Helpfulness of online consumer reviews: Readers' objectives and review cues. *International Journal* of Electronic Commerce, 17(2), 99–126.
- Beatty, S. E., & Smith, S. M. (1987). External search effort: An investigation across several product categories. *Journal of Consumer Research*, 14(1), 83–95.
- Bhandari, M., & Rodgers, S. (2017). What does the brand say? Effects of brand feedback to negative eWOM on brand trust and purchase intentions. *International Journal of Advertising*, 37, 125–141.
- Bigne, E., Caplliure, E. M., & Miquel, M. J. (2016). eWOM on travel agency selection: Specialized versus private label. *Psychology & Marketing*, 33(12), 1046–1053.
- Bland, J. M., & Altman, D. G. (1997). Statistics notes: Cronbach's alpha. BMJ, 314(7080), 570–572.
- Brackett, L. K., & Carr, B. N. (2001). Cyberspace advertising vs. other media: Consumer vs. mature student attitudes. *Journal of Advertising Research*, 41(5), 23–32.
- Bristor, J. (1990). Exhanced explanations of word of mouth communications; the power of relations. *Research in Consumer Behavior*, 4, 51–83.
- Brown, J., Broderick, A. J., & Lee, N. (2007). Word of mouth communication within online communities: Conceptualizing the online social network. *Journal of Interactive Marketing*, 21(3), 2–20.
- Casalo, L., Flavián, C., & Guinalíu, M. (2008). The role of perceived usability, reputation, satisfaction and consumer familiarity on the website loyalty formation process. *Computers in Human Behavior*, 24(2), 325–345.
- Chen, C. W., Chen, W. C., & Chen, W. K. (2014). Understanding the effects of eWOM on cosmetic consumer behavioral intention. International Journal of Electronic Commerce Studies, 5(1), 97– 102
- Chen, J., Teng, L., Yu, Y., & Yu, X. (2016). The effect of online information sources on purchase intentions between consumers with high and low susceptibility to informational influence. *Journal of Business Research*, 69(2), 467–475.
- Cheng X & Zhou M (2010). Empirical study on credibility of electronic word of mouth. Paper presented at the 2010 international conference on management and service science, MASS 2010.
- Cheung, R. (2014). The influence of electronic word-of-mouth on information adoption in online customer communities. *Global Economic Review*, 43(1), 42–57.
- Cheung, C. M., & Thadani, D. R. (2010). The effectiveness of electronic word-of-mouth communication: A literature analysis. *Bled eConference*, 23, 329–345.
- Cheung, C. M. K., Lee, M. K. O., & Thadani, D. R. (2009). The impact of positive electronic word-of-mouth on consumer online purchasing decision. In *Second World Summit on the Knowledge Society:* Visioning and Engineering the Knowledge Society, 16–18 September. Crete: Greece.
- Chih, W.-H., Wang, K.-Y., Hsu, L.-C., & Huang, S.-C. (2013). Investigating electronic word-of-mouth effects on online discussion forums: The role of perceived positive electronic word-of-mouth review credibility. Cyber Psychology Behavior and Social Networking, 16(9), 658–668.

- Chiou, J. S., & Cheng, C. (2003). Should a company have message boards on its web sites? *Journal of Interactive Marketing*, 17(3), 50–61.
- Davis, F. D. (1989). Perceived usefulness, perceived ease of use, and user acceptance of information technology. MIS quarterly, 13(3), 319– 340
- Doh, S. J., & Hwang, J. S. (2009). How consumers evaluate eWOM (electronic word-of-mouth) messages. *Cyberpsychology & Behavior*, 12(2), 193–197.
- Dou, X., Walden, J. A., Lee, S., & Lee, J. Y. (2012). Does source matter? Examining source effects in online product reviews. *Computers in Human Behavior*, 28, 1555–1563.
- Dwivedi, Y. K., Rana, N. P., Jeyaraj, A., Clement, M., & Williams, M. D. (2017). Re-Examining the unified theory of acceptance and use of technology (UTAUT): towards a revised theoretical model. Information Systems Frontiers, 1–16. https://doi.org/10.1007/s10796-017-9774-y.
- Eagly, A. H., & Chaiken, S. (2007). The advantages of an inclusive definition of attitude. Social Cognition, 25(5), 582–602.
- Eastman, J. K., & Iyer, R. (2004). The elderly's uses and attitudes towards the internet. *Journal of Consumer Marketing*, 21(3), 208–220.
- Eden, D. (2002). From the editors: Replication, meta-analysis, scientific progress, and AMJ's publication policy. *Academy of Management Journal*, 45(5), 841–846.
- Erkan, I., & Evans, C. (2016). The influence of eWOM in social media on consumers' purchase intentions: An extended approach to information adoption. *Computers in Human Behavior*, 61, 47–55.
- Feldman, J. M., & Lynch, J. G., Jr. (1988). Self-generated validity and other effects of measurement on belief, attitude, intention and behavior. *Journal of Applied Psychology*, 3(3), 421–435.
- Filieri, R. (2015). What makes online reviews helpful? A diagnosticityadoption framework to explain informational and normative influences in e-WOM. *Journal of Business Research*, 68(6), 1261–1270.
- Filieri, R., & McLeay, F. (2014). E-WOM and accommodation: An analysis of the factors that influence travelers' adoption of information from online reviews. *Journal of Travel Research*, 53(1), 44–57.
- Filieri, R., Raguseo, E., & Vitari, C. (2018). When are extreme ratings more helpful? Empirical evidence on the moderating effects of review characteristics and product type. *Computers in Human Behavior*, 88, 134–142.
- Flanagin, A. J., Metzger, M. J., Pure, R., Markov, A., & Hartsell, E. (2014). Mitigating risk in ecommerce transactions: Perceptions of information credibility and the role of user-generated ratings in product quality and purchase intention. *Electronic Commerce Research*, 14(1), 1–23.
- Floyd, K., Freling, R., Alhoqail, S., Cho, H. Y., & Freling, T. (2014). How online product reviews affect retail sales: A meta-analysis. *Journal* of Retailing, 90(2), 217–232.
- Fornell, C., & Larcker, D. F. (1981). Structural equation models with unobservable variables and measurement error: Algebra and statistics. *Journal of Marketing Research*, 18, 382–388.
- Frasquet, M., Ruiz-Molina, M. E., & Molla-Descals, A. (2015). The role of the brand in driving online loyalty for multichannel retailers. The International Review of Retail, Distribution and Consumer Research, 25(5), 490–502.
- Fullerton, L. (2017). Online Reviews Impact Purchasing Decisions for over 93% of Consumers, Report Suggests. Accessed on 23 February 2018 from http://www.thedrum.com/news/2017/03/27/onlinereviews-impact-purchasing-decisions-over-93-consumers-reportsuggests.
- Furner, C. P., Zinko, R. A., Zhu, Z., McDowell, W., & Dalton, A. (2014). Online word-of-mouth and mobile product reviews: An experimental investigation of the mediating role of mobile self-efficacy. In Wuhan International Conference on e-Business, 31 May-1 June. Wuhan: China.



- Glass, G. V. (1976). Primary, secondary, and meta-analysis of research. Educational Researcher, 5(10), 3–8.
- Gunawan, D. D., & Huarng, K. H. (2015). Viral effects of social network and media on consumers' purchase intention. *Journal of Business Research*, 68(11), 2237–2241.
- Guo G, Chen K, He F (2009) An empirical study on the influence of perceived credibility of online consumer reviews. *Journal of China Marketing*, 3(1), 13–20.
- Haghirian, P., & Madlberger, M. (2005). Consumer attitude toward advertising via mobile devices-An empirical investigation among Austrian users. ECIS 2005 Proceedings, 44.
- Hamby, A., Daniloski, K., & Brinberg, D. (2015). How consumer reviews persuade through narratives. *Journal of Business Research*, 68(6), 1242–1250.
- He, S. X., & Bond, S. D. (2015). Why is the crowd divided? Attribution for dispersion in online word of mouth. *Journal of Consumer Research*, 41, 1509–1527.
- Hennig-Thurau, T., & Walsh, G. (2003). Electronic word-of-mouth: Motives for and consequences of reading customer articulations on the internet. *International Journal of Electronic Commerce*, 8(2), 51–74.
- Herr, P. M., Kardes, F. R., & Kim, J. (1991). Effects of word-of-mouth and product-attribute information of persuasion: An accessibilitydiagnosticity perspective. *Journal of Consumer Research*, 17(4), 454–462.
- Ho, H. Y., & Chien, P. H. C. (2010). Influence of message trust in online word-of-mouth on consumer behavior—by the example of food blog. In *International conference on electronics and information engi*neering, 1–3 Aug. Kyoto.
- Hovland, C. I., & Weiss, W. (1951). The influence of source credibility on communication effectiveness. *Public Opinion Quarterly*, 15(4), 635–650
- Hsu, C.-L., Lin, J. C.-C., & Chiang, H.-S. (2013). The effects of blogger recommendations on customers' online shopping intentions. *Internet Research*, 23(1), 69–88.
- Hu, N., Liu, L., & Zhang, J. J. (2008). Do online reviews affect product sales? The role of reviewer characteristics and temporal effects. *Information Technology and management*, 9(3), 201–214.
- Hu, T., Che, Y., & Wang, P. (2012). Empirical research on the effects of IWOM to consumer purchasing intention: Based on the microblogging marketing. Advances in Information Sciences and Service Sciences, 4(14), 312–319.
- Huang, L., Shao, J., & Wang, W. (2013). Research on the relationships between hotel internet word-of-mouth and customers' behavior intention based on trust. In Sixth International Conference on Information Management, Innovation Management and Industrial Engineering, 23–24 November. Xi'an: China.
- Husnain, M., & Toor, A. (2017). The impact of social network marketing on consumer purchase intention in Pakistan: Consumer engagement as a mediator. *Asian Journal of Business and Accounting*, 10(1), 167, 100
- Indiani, N. L. P., Rahyuda, I. K., Kerti Yasa, N. N., & Sukaatmadja, I. (2015). Perceived risk and trust as major determinants of actual purchase, transcending the influence of intention. *Asian Marketing Journal*, 7(1), 1–13.
- Ismagilova, E., Dwivedi, Y., Slade, E., & Williams, M. (2017). Electronic word-of-mouth in the marketing context: A state of the art analysis and future directions. Springer.
- Ismagilova, E., Slade, E., Rana, N. P., & Dwivedi, Y. K. (2019). The effect of characteristics of source credibility on consumer's behaviour: A meta-analysis. *Journal of Retailing and Consumer Services*. https://doi.org/10.1016/j.jretconser.2019.01.005.
- Jalilvand, M. R., & Samiei, N. (2012a). The effect of electronic word of mouth on brand image and purchase intention: An empirical study in the automobile industry in Iran. *Marketing Intelligence and Planning*, 30(4), 460–476.

- Jalilvand, M. R., & Samiei, N. (2012b). The impact of electronic word of mouth on a tourism destination choice: Testing the theory of planned behavior (TPB). *Internet Research*, 22(5), 591–612.
- Jalilvand, M. R., Ebrahimi, A., & Samiei, N. (2013). Electronic word of mouth effects on tourists' attitudes toward Islamic destinations and travel intention: An empirical study in Iran. *Procedia-Social and Behavioral Sciences*, 81, 484–489.
- Jeong, H. J., & Koo, D. M. (2015). Combined effects of valence and attributes of e-WOM on consumer judgment for message and product: The moderating effect of brand community type. *Internet Research*. 25(1), 2–29.
- Jeyaraj, A., Rottman, J. W., & Lacity, M. C. (2006). A review of the predictors, linkages, and biases in IT innovation adoption research. *Journal of Information Technology*, 21(1), 1–23.
- Jones, S. A., Aiken, K. D., & Boush, D. M. (2009). Integrating experience, advertising, and electronic word of mouth. *Journal of Internet Commerce*, 8(3–4), 246–267.
- King, W. R., & He, J. (2006). A meta-analysis of the technology acceptance model. *Information & Management*, 43(6), 740–755.
- Kizgin, H., Jamal, A., Dey, B., & Rana, N. P. (2018). The impact of social media on consumers' acculturation and purchase intentions. *Information Systems Frontiers*, 20(3), 503–514.
- Koo, D.-M. (2015). The strength of no tie relationship in an online recommendation focused on interactional effects of valence, tie strength, and type of service. *European Journal of Marketing*, 49(7–8), 1163–1183.
- Koo, D. M. (2016). Impact of tie strength and experience on the effectiveness of online service recommendations. *Electronic Commerce Research and Applications*, 15, 38–51.
- Ladhari, R., & Michaud, M. (2015). eWOM effects on hotel booking intentions, attitudes, trust, and website perceptions. *International Journal of Hospitality Management*, 46, 36–45.
- Lee, J. (2011). How eWOM reduces uncertainties in decision-making process: Using the concept of entropy in information theory. *The Journal of Society for e-Business Studies*, 16(4), 241–256.
- Lee, M., & Youn, S. (2009). Electronic word of mouth (eWOM): How eWOM platforms influence consumer product judgement. *International Journal of Advertising*, 28(3), 473–499.
- Lee, M., Rodgers, S., & Kim, M. (2009). Effects of valence and extremity of eWOM on attitude toward the brand and website. *Journal of Current Issues & Research in Advertising*, 31(2), 1–11.
- Lee, M. K. O., Shi, N., Cheung, C. M. K., Lim, K. H., & Sia, C. L. (2011). Consumer's decision to shop online: The moderating role of positive informational social influence. *Information & Management, 48*(6), 185–191.
- Lee, Y. C., Wu, W. L., Lin, Y. C., & Lee, C. K. (2014). The effect of word-of-mouth, knowledge, and promotions on purchase intention of medical cosmetics. *International Journal of Organizational Innovation (Online)*, 6(3), 96–105.
- Lee, Y. J., Keeling, K. B., & Urbaczewski, A. (2017). The economic value of online user reviews with ad spending on movie box-office sales. *Information Systems Frontiers*. https://doi.org/10.1007/ s10796-017-9778-7.
- Levy, S., & Gvili, Y. (2015). How credible is e-word of mouth across digital-marketing channels? The roles of social capital, information richness, and interactivity. *Journal of Advertising Research*, 55(1), 95–109.
- Liao, H. L., Huang, Z., & Liu, S. H. (2016). The effects of amount, quality and presentation order of eWOM on consumer perceptions and purchase intentions: Experiments on negative internet reviews. *American Society of Business and Behavioral Sciences Proceedings*, 23(1), 347–357.
- Lin, T. M., Lu, K. Y., & Wu, J. J. (2012). The effects of visual information in eWOM communication. *Journal of Research in Interactive Marketing*, 6(1), 7–26.



- Lin, X., Featherman, M., Brooks, S. L., & Hajli, N. (2018). Exploring gender differences in online consumer purchase decision making: an online product presentation perspective. *Information Systems Frontiers*, 1–15. https://doi.org/10.1007/s10796-018-9831-1.
- Lis, B. (2013). In eWOM we trust. A framework of factors that determine the eWOM impact. *Business & Information Systems Engineering*, 5(3), 129–140.
- Liu, M., & Zhou, M. (2012). Understanding the impacts of perceived consumer online reviews on consumer purchase intention. In Wuhan International Conference on e-Business, 26–27 may. Wuhan.
- Luo, C., Wu, J., Shi, Y., & Xu, Y. (2014). The effects of individualism-collectivism cultural orientation on eWOM information. *International Journal of Information Management*, 34(4), 446–456.
- Mafael, A., Gottschalk, S. A., & Kreis, H. (2016). Examining biased assimilation of brand-related online reviews. *Journal of Interactive Marketing*, 36, 91–106.
- Mauri, A. G., & Minazzi, R. (2013). Web reviews influence on expectations and purchasing intentions of hotel potential customers. *International Journal of Hospitality Management*, 34, 99–107.
- Mayzlin, D. (2006). Promotional chat on the internet. *Marketing Science*, 25(2), 155–163.
- Munzel, A., Kunz, H., & W. (2014). Creators, multipliers, and lurkers: Who contributes and who benefits at online review sites. *Journal of Service Management*, 25(1), 49–74.
- Nam, K., Baker, J., Ahmad, N., & Goo, J. (2018). Dissatisfaction, disconfirmation, and distrust: An empirical examination of value codestruction through negative electronic word-of-mouth (Ewom). Information Systems Frontiers, 1–18.
- Nekmat, E., & Gower, K. K. (2012). Effects of disclosure and message valence in online word-of-mouth (eWOM) communication: Implications for integrated marketing communication. *International Journal of Integrated Marketing Communications*, 4(1), 85–98.
- Netto, N. S. R., Carneiro, T. C. J., de Oliveira, M. P. V., & Monteiro, R. A. (2016). What must be considered when to perform consumption analytics with Facebook posts? *Brazilian Business Review*, 13(4), 1–23.
- Ng, C. S. P. (2013). Intention to purchase on social commerce websites across cultures: A cross-regional study. *Information & Management*, 50(8), 609–620.
- Nunnally, J. C. (1978). *Psychometric methods*. New York: McGraw-Hill Higher.
- Pan, Y., Sheng, S., & Xie, F. T. (2012). Antecedents of customer loyalty: An empirical synthesis and reexamination. *Journal of Retailing and Consumer Services*, 19(1), 150–158.
- Park, D.-H., & Kim, S. (2008). The effects of consumer knowledge on message processing of electronic word-of-mouth via online consumer reviews. *Electronic Commerce Research and Applications*, 7(4), 399–410.
- Park, D.-H., & Lee, J. (2008). eWOM overload and its effect on consumer behavioral intention depending on consumer involvement. *Electronic Commerce Research and Applications*, 7(4), 386–398.
- Park, C., & Lee, T. M. (2009). Antecedents of online reviews' usage and purchase influence: An empirical comparison of US and Korean consumers. *Journal of Interactive Marketing*, 23(4), 332–340.
- Park, D.-H., Lee, J., & Han, I. (2006). Information overload and its consequences in the context of online consumer reviews. In *Pacific Asia Conference on Information Systems*, 6–9 July. Kuala Lumpur.
- Park, D.-H., Lee, J., & Han, I. (2007). The effect of on-line consumer reviews on consumer purchasing intention: The moderating role of involvement. *International Journal of Electronic Commerce*, 11(4), 125–148.
- Parry, M. E., Kawakami, T., & Kishiya, K. (2012). The effect of personal and virtual word-of-mouth on technology acceptance. *Journal of Product Innovation Management*, 29(6), 952–966.

- Patil, P., Rana, N. P., & Dwivedi, Y. K. (2018). The role of trust and risk in Mobile payments adoption: A meta-analytic review. Yokohama: Pacific Asia Conference on Information Systems.
- Petty, R. E., & Cacioppo, J. T. (1984). The effects of involvement on responses to argument quantity and quality: Central and peripheral routes to persuasion. *Journal of Personality and Social Psychology*, 46(1), 69–81.
- Plotkina, D., & Munzel, A. (2016). Delight the experts, but never dissatisfy your customers! A multi-category study on the effects of online review source on intention to buy a new product. *Journal of Retailing and Consumer Services*, 29, 1–11.
- Pöyry, E., Parvinen, P., Salo, J., & Blakaj, H. (2012). Hedonic and utilitarian search for electronic word-of-mouth. In 45th Hawaii International Conference on System Sciences, 4–7 January. Maui.
- Purnawirawan, N., Eisend, M., De Pelsmacker, P., & Dens, N. (2015). A meta-analytic investigation of the role of valence in online reviews. *Journal of Interactive Marketing*, 31, 17–27.
- Racherla, P., & Friske, W. (2012). Perceived 'usefulness' of online consumer reviews: An exploratory investigation across three services categories. *Electronic Commerce Research and Applications*, 11(6), 548–559.
- Rana, N. P., Dwivedi, Y. K., & Williams, M. D. (2014). A review and weight analysis of the predictors and linkages in electronic government adoption research. *International Journal of Indian Culture and Business Management*, 8(2), 139–158.
- Rana, N. P., Dwivedi, Y. K., & Williams, M. D. (2015). A meta-analysis of existing research on citizen adoption of e-government. *Information Systems Frontiers*, 17(3), 547–563.
- Rana, N. P., Dwivedi, Y. K., Williams, M. D., & Weerakkody, V. (2016). Adoption of online public grievance redressal system in India: Toward developing a unified view. *Computers in Human Behavior*, 59, 265–282.
- Rana, N. P., Dwivedi, Y. K., Lal, B., Williams, M. D., & Clement, M. (2017). Citizens' adoption of an electronic government system: Toward a unified view. *Information Systems Frontiers*, 19(3), 549–568.
- Reimer, T., & Benkenstein, M. (2016). When good WOM hurts and bad WOM gains: The effect of untrustworthy online reviews. *Journal of Business Research*, 69(12), 5993–6001.
- ReviewTrackers (2018). Online reviews survey: statistics and trends.

 Available 23 February 2018 from https://www.reviewtrackers.com/online-reviews-survey. Accessed 1 March 2019.
- Robinson, R., Goh, T. T., & Zhang, R. (2012). Textual factors in online product reviews: a foundation for a more influential approach to opinion mining. *Electronic Commerce Research*, 12(3), 301–330.
- Rosenthal, R. (1991). *Meta-analytic procedures for social research* (revised ed.). Beverly Hills: Sage.
- Rosenthal, R., & DiMatteo, M. R. (2001). Meta-analysis: Recent developments in quantitative methods for literature reviews. *Annual Review of Psychology*, 52(1), 59–82.
- Ruiz-Mafe, C., Chatzipanagiotou, K., & Curras-Perez, R. (2018). The role of emotions and conflicting online reviews on consumers' purchase intentions. *Journal of Business Research*, 89, 336–344.
- Saleem, A., & Ellahi, A. (2017). Influence of electronic word of mouth on purchase intention of fashion products on social networking websites. *Pakistan Journal of Commerce & Social Sciences*, 11(2), 597–622.
- Sandes, F. S., & Urdan, A. T. (2013). Electronic word-of-mouth impacts on consumer behavior: Exploratory and experimental studies. *Journal of International Consumer Marketing*, 25(3), 181–197.
- Shareef, M. A., Dwivedi, Y. K., Kumar, V., Davies, G., Rana, N., & Baabdullah, A. (2018). Purchase intention in an electronic commerce environment: a trade-off between controlling measures and



- operational performance. *Information Technology & People*. https://doi.org/10.1108/ITP-05-2018-0241.
- Sparkman, R. M., Jr., & Locander, W. B. (1980). Attribution theory and advertising effectiveness. *Journal of Consumer Research*, 7(3), 219–224.
- Sparks, B. A., & Browning, V. (2011). The impact of online reviews on hotel booking intentions and perception of trust. *Tourism Management*, 32(6), 1310–1323.
- Sun, H. (2010). Sellers' trust and continued use of online marketplaces. *Journal of the Association for Information Systems*, 11(4), 2.
- Sussman, S. W., & Siegal, W. S. (2003). Informational influence in organizations: An integrated approach to knowledge adoption. Information Systems Research, 14(1), 47–65.
- Tamilmani, K., Rana, N. P., Prakasam, N., & Dwivedi, Y. K. (2019). The battle of brain vs. heart: A literature review and meta-analysis of "hedonic motivation" use in UTAUT2. *International Journal of Information Management*, 46, 222–235.
- Tata, S. V., Prashar, S., & Gupta, S. (2019). An examination of the role of review valence and review source in varying consumption contexts on purchase decision. *Journal of Retailing and Consumer Services*. https://doi.org/10.1016/j.jretconser.2019.01.003.
- Tavakol, M., & Dennick, R. (2011). Making sense of Cronbach's alpha. International Journal of Medical Education, 2, 53–55.
- Teng, S., Khong, K. W., Chong, A. Y. L., & Lin, B. (2017). Examining the impacts of electronic word-of-mouth message on consumers' attitude. *Journal of Computer Information Systems*, 57(3), 238–251.
- Tong, Y., Wang, X., Tan, C. H., & Teo, H. H. (2013). An empirical study of information contribution to online feedback systems: A motivation perspective. *Information & Management*, 50(7), 562–570.
- Torlak, O., Ozkara, B. Y., Tiltay, M. A., Cengiz, H., & Dulger, M. F. (2014). The effect of electronic word of mouth on brand image and purchase intention: An application concerning cell phone brands for youth consumers in Turkey. *Journal of Marketing Development* and Competitiveness, 8(2), 61.
- Tsao, W.-C., & Hsieh, M.-T. (2015). eWOM persuasiveness: Do eWOM platforms and product type matter? *Electronic Commerce Research*, 15(4), 509–541.
- Tsao, W.-C., Hsieh, M.-T., Shih, L.-W., & Lin, T. M. Y. (2015). Compliance with eWOM: The influence of hotel reviews on booking intention from the perspective of consumer conformity. *International Journal of Hospitality Management*, 46, 99–111.
- Tseng, C. H., Kuo, H. C., & Chen, J. M. (2013). The relationship among advertisement, electronic word of mouth, and purchase intention on virtual community members (pp. 129–148). April: Proceedings of the Northeast Decision Sciences Institute Annual Meeting.
- Tseng, C. H., Kuo, H. C., & Chen, J. M. (2014). Do types of virtual community matter for the effects of online advertisement and electronic words of mouth? *Marketing Review, 11*(1), 28–49.
- Uribe, R., Buzeta, C., & Velásquez, M. (2016). Sidedness, commercial intent and expertise in blog advertising. *Journal of Business Research*, 69(10), 4403–4410.
- Vahdati, H., & Mousavi Nejad, S. H. (2016). Brand personality toward customer purchase intention: The intermediate role of electronic word-of-mouth and brand equity. Asian Academy of Management Journal, 21(2), 1–26.
- Van Noort, G., & Willemsen, L. M. (2011). Online damage control: The effects of proactive versus reactive webcare interventions in consumer-generated and brand-generated platforms. *Journal of Interactive Marketing*, 26(3), 131–140.
- Vermeulen, I. E., & Seegers, D. (2009). Tried and tested: The impact of online hotel reviews on consumer consideration. *Tourism Management*, 30(1), 123–127.
- Wang, C. C., Yang, Y. Y. H., & Wang, P. (2014). Sharing word-of-mouths or not: The difference between independent and interdependent selfconstrual. In *Proceedings of the Pacific Asia Conference on Information Systems*, 24–28 July. Chengdu.

- Wang, S., Cunningham, N. R., & Eastin, M. S. (2015a). The impact of eWOM message characteristics on the perceived effectiveness of online consumer reviews. *Journal of Interactive Advertising*, 15(2), 151–159.
- Wang, X., Teo, H. H., & Wei, K. K. (2015b). Simultaneity and interactivity of the effects of communication elements on consumers' decision making in eWOM systems. *Journal of Electronic Commerce Research*, 16(3), 153–174.
- Weiss, A. M., Lurie, N. H., & MacInnis, D. J. (2008). Listening to strangers: Whose responses are valuable, how valuable are they, and why? *Journal of Marketing Research*, 45(4), 425–436.
- Wolf, F. M. (1986). *Meta-analysis: Quantitative methods for research synthesis.* Beverly Hills: Sage.
- Wu, L.-L., Wang, Y.-T., & Hsu, A.-C. (2014). eWOM effects on Facebook. In *Proceedings of the Pacific Asia Conference on Information Systems*, 24–28 July. Chengdu.
- Xiaofen, J., & Yiling, Z. (2009). The impacts of online word-of-mouth on consumer's buying intention on apparel: An empirical study. *International Symposium on Web Information Systems and Applications*, 22–24 may, Nanchanga.
- Xiaoping, F., & Jiaqi, S. (2012). Empirical study of the processes of internet word-of-mouth within an online community context. In *International Symposium on Management of Technology*, 8–9 November. Hangzhou.
- Xie, H. J., Miao, L., Kuo, P. J., & Lee, B. Y. (2011). Consumers' responses to ambivalent online hotel reviews: The role of perceived source credibility and pre-decisional disposition. *International Journal of Hospitality Management*, 30(1), 178–183.
- Xue, F., & Zhou, P. (2011). The effects of product involvement and prior experience on Chinese consumers' responses to online word of mouth. *Journal of International Consumer Marketing*, 23(1), 45–58.
- Yan, X., Wang, J., & Chau, M. (2015). Customer revisit intention to restaurants: Evidence from online reviews. *Information Systems Frontiers*, 17(3), 645–657.
- Yang, L., Cheng, Q., & Tong, S. (2015). Empirical study of eWOM's influence on consumers' purchase decisions. In H. Yang, S. Morgan, & Y. Wang (Eds.), *The Strategies of China's Firms: Resolving Dilemmas* (1st ed., pp. 123–135).
- Yap, K. B., Soetarto, B., & Sweeney, J. C. (2013). The relationship between electronic word-of-mouth motivations and message characteristics: The sender's perspective. *Australasian Marketing Journal*, 21(1), 66–74.
- Yen, C. L. A., & Tang, C. H. H. (2015). Hotel attribute performance, eWOM motivations, and media choice. *International Journal of Hospitality Management*, 46, 79–88.
- You, Y., Vadakkepatt, G. G., & Joshi, A. M. (2015). A meta-analysis of electronic word-of-mouth elasticity. *Journal of Marketing*, 79(2), 19–39.
- Zainal, N. T. A., Harun, A., & Lily, J. (2017). Examining the mediating effect of attitude towards electronic words-of mouth (eWOM) on the relation between the trust in eWOM source and intention to follow eWOM among Malaysian travellers. Asia Pacific Management Review, 22(1), 35–44.
- Zhang, J., & Lee, W. N. (2012). Exploring the influence of cultural value orientations on motivations of electronic word-of-mouth communication. *Journal of Internet Commerce*, 11(2), 117–138.
- Zhang, K. Z. K., Cheung, C. M. K., & Lee, M. K. O. (2014a). Examining the moderating effect of inconsistent reviews and its gender differences on consumers' online shopping decision. *International Journal of Information Management*, 34(2), 89–98.
- Zhang, K. Z. K., Zhao, S. J., Cheung, C. M. K., & Lee, M. K. O. (2014b). Examining the influence of online reviews on consumers' decision-making: A heuristic-systematic model. *Decision Support Systems*, 67, 78–89.



Ziegele, M., & Weber, M. (2015). Example, please! Comparing the effects of single customer reviews and aggregate review scores on online shoppers' product evaluations. *Journal of Consumer Behaviour*, 14(2), 103–114.

Publisher's Note Springer Nature remains neutral with regard to jurisdictional claims in published maps and institutional affiliations.

Elvira Ismagilova is a Lecturer in Marketing at the School of Management, University of Bradford, UK. She received her PhD in Business Management from Swansea University, UK (2017). She holds BSc in Applied Informatics in Economics from Udmurt State University, Russia and MSc in Economics, Accounting and Finance from Bristol University, UK. Elvira has published articles in several journals such as Industrial Marketing Management, Journal of Retailing and Consumer Services, and International Journal of Information Management. Elvira's research and teaching focus on social media, electronic word of mouth communications, and consumer behaviour.

Emma L. Slade is a Lecturer in Marketing at the School of Management, University of Bristol, UK. She has a PhD and MSc with distinction in Business Management. Emma's research and teaching interests revolve around digital technologies and consumer behaviour. Emma has published articles in several highly regarded journals such as Psychology & Marketing, Computers in Human Behavior, Information Systems Frontiers, and Public Management Review. Emma is an alumnus of CHERISH-DE's Digital Economy Crucible funded by the EPSRC, was selected to participate in a workshop on Fintech Research in Emerging Economies under the British Council's Researcher Links scheme offered within the Newton Fund, and in 2018 was awarded an ESRC IAA Early Career Researcher Industry Secondment with Vodafone. Emma was also Programme Co-Chair of the 15th IFIP I3E Conference on 'Social Media: The Good, the Bad, and the Ugly' and has co-edited several journal special issues.

Nripendra P Rana is Professor in Information Systems and the Director of Post Graduate Research (PGR) in the School of Management at Swansea University, UK. With an academic and professional background in Mathematics and Computer Science, his current research interests focus on the adoption of emerging and disruptive technologies, digital and social media marketing, Internet of Things (IoT) and smart cities, Open Data and the use of ICT for Learning and Teaching in Higher Education. Professor Rana is an experienced quantitative researcher and his work has been published in leading academic journals such as European Journal of Marketing, Journal of Business Research, Information Systems Frontiers, Government Information Quarterly, Computers in Human Behavior, Annals of Operations Research. Technological Forecasting and Social Change, International Journal of Production Research, International Journal of Production Economics, Information Technology & People, Public Management Review, Production Planning & Control, and International Journal of Information Management. Professor Rana is also an Associate Editor of International Journal of Information Management and has co-edited a number of books and journal special issues.

Yogesh K. Dwivedi is a Professor of Digital Marketing and Innovation, the University Dean of Academic Leadership (REF Research Environment), Founding Director of the Emerging Markets Research Centre (EMaRC) and Co-Director of Research at the School of Management, Swansea University, Wales, UK. Professor Dwivedi is also currently leading the International Journal of Information Management as its Editor-in-Chief. His research interests are at the interface of Information Systems (IS) and Marketing, focusing on issues related to consumer adoption and diffusion of emerging digital innovations, digital government, and digital marketing particularly in the context of emerging markets. Professor Dwivedi has published more than 300 articles in a range of leading academic journals and conferences that are widely cited (more than 10 thousand times as per Google Scholar). Professor Dwivedi is an Associate Editor of the European Journal of Marketing, Government Information Quarterly and International Journal of Electronic Government Research, and Senior Editor of the Journal of Electronic Commerce Research. More information about Professor Dwivedi can be found at: http://www.swansea.ac.uk/staff/som/academic-staff/y.k. dwivedi.

