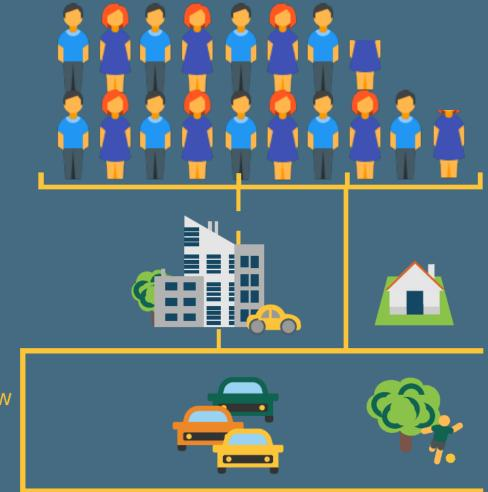


2018: 7,6 Bn

2050: 9,8 Bn

2018: 55% 2050: 68%

More kids grow up between cars













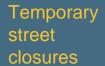




WP1. Management WP3. Innovative WP4. Implementation trials WP2. User involvement & concepts **Analysis** WP5. Capacity Building WP6. Monitoring, Evaluation & Quality Assurance WP7. Communication & Dissemination









Interventions in public space

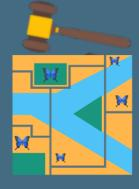


Educational and innovative tools

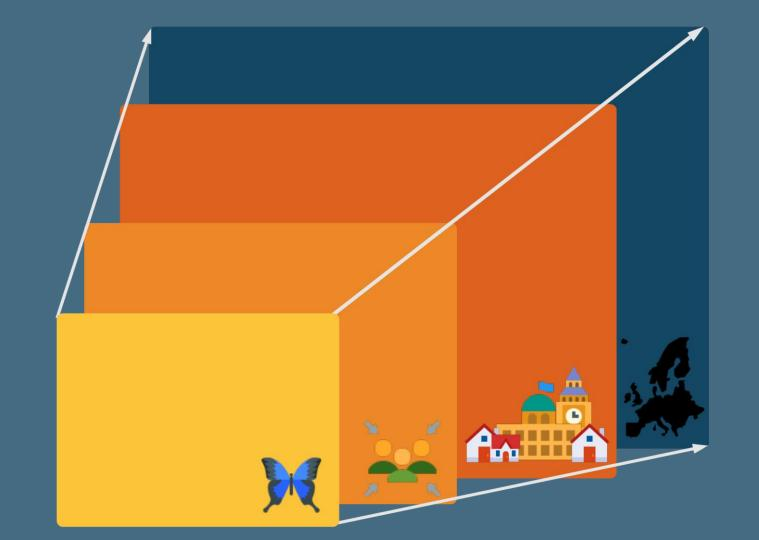




Crystalisation points



Planning procedures and integration in SUMP







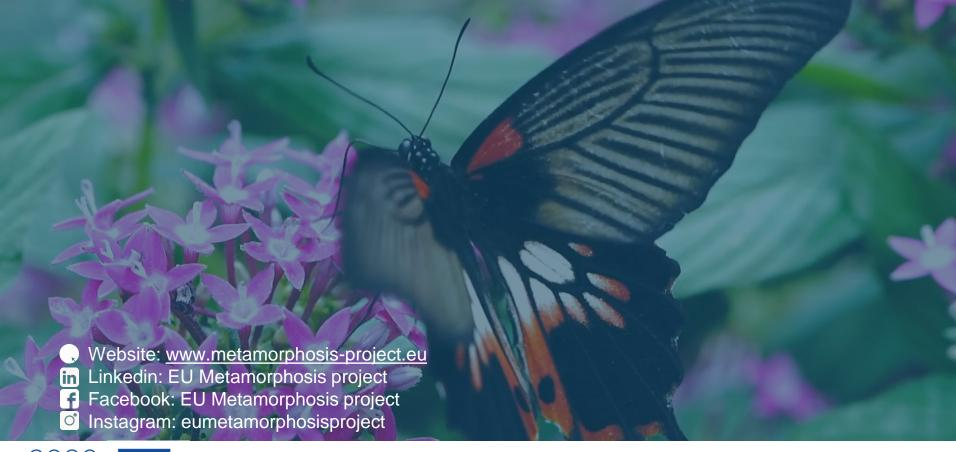




















Presentation contents: Nick van Apeldoorn (BUas, Breda University of Applied Sciences, NL) graphics used in this presentation (slide 2, 4,5,6,7,9,10,11,12) © N. van Apeldoorn (BUas, Breda University of Applied Sciences, NL), 2019. Graphics slide 21 are open source from Flaticon.

Pictures and video used in this presentation are copyright free from: Pexels and Unsplash (except slide 8,14, 15, 16,18, 20 © Metamorphosis)

All logo's used in this presentation are from European projects in which Metamorphosis participates

Questions/remarks: apeldoorn.n@buas.nl

"The project leading to this application has received funding from the European Union's Horizon 2020 research and innovation programme under grant agreement No 723375".













