THE EUROPEAN PHYSICAL JOURNAL C



Regular Article - Theoretical Physics

General classification of charged test particle circular orbits in Reissner–Nordström spacetime

D. Pugliese^{1,a}, H. Quevedo^{2,3,4,5}, R. Ruffini^{2,3}

- ¹ Institute of Physics, Faculty of Philosophy & Science, Silesian University in Opava, Bezručovo náměstí 13, 74601 Opava, Czech Republic
- ² Dipartimento di Fisica, ICRA, Università di Roma "La Sapienza", Piazzale Aldo Moro 5, 00185 Rome, Italy
- ³ Icranet-Pescara, Piazzale della Repubblica 10, 65122 Pescara, Italy
- ⁴ Instituto de Ciencias Nucleares, Universidad Nacional Autónoma de México, AP 70543, 04510 Mexico, DF, Mexico
- Department of Theoretical and Nuclear Physics, Kazakh National University, 050040 Almaty, Kazakhstan

Received: 22 December 2016 / Accepted: 20 March 2017 / Published online: 31 March 2017 © The Author(s) 2017. This article is an open access publication

Abstract We investigate charged particles' circular motion in the gravitational field of a charged mass distribution described by the Reissner-Nordström spacetime. We introduce a set of independent parameters completely characterizing the different spatial regions in which circular motion is allowed. We provide a most complete classification of circular orbits for different sets of particle and source chargeto-mass ratios. We study both black holes and naked singularities and show that the behavior of charged particles depend drastically on the type of source. Our analysis shows in an alternative manner that the behavior of circular orbits can in principle be used to distinguish between black holes and naked singularities. From this analysis, special limiting values for the dimensionless charge of black hole and naked singularity emerge, namely, Q/M = 1/2, $Q/M = \sqrt{13/5}$ and $Q/M = \sqrt{2/3}$ for the black hole case and Q/M = 1, Q/M = $5/(2\sqrt{6})$, $Q/M = 3\sqrt{6}/7$, and finally $Q/M = \sqrt{9/8}$ for the naked singularity case. Similarly and surprisingly, analogous limits emerge for the orbiting particles charge-to-mass ratio ϵ , for positive charges $\epsilon = 1$, $\epsilon = 2$ and $\epsilon = M/Q$. These limits play an important role in the study of the coupled electromagnetic and gravitational interactions, and the investigation of the role of the charge in the gravitational collapse of compact objects.

1 Introduction

The dynamics of massive or massless, charged or neutral test particles in the vicinity of compact objects is one of the most interesting problems of relativistic astrophysics. The motion of test particles depends explicitly on the properties of the source of gravity and, hence, the geometric and physical

properties of the trajectories can be used to derive information as regards the compact object. Moreover, the structure of spacetime in the surroundings of astrophysical compact objects can be explored in detail by using test particles [1–3].

The study of particle motion has been revealed to be an essential and useful method for the determination of the geometric and topological properties of the spacetime as described by the pseudo-Riemannian manifold of general relativity. Some examples of this application are given in [4,5,7–13].

The utility of this approach of analysis resides in the possibility of proposing several different methods for modeling the matter behavior even in those situations where the approximation of point-like objects (i.e. without structure) is no longer valid, in particular, in models of extended matter as described by accretion disks. Indeed, accretion disks are predominantly toroidal structures that may be subject to many different factors such as hydrostatic or radiative pressure, viscosity, resistance and magnetic field [14–16]. The basic study of test particles motion is, however, always essential to set up more sophisticated and rich studies of accretion disks configurations, especially to characterize the equilibrium, where the gravitational effects are so relevant to require a general relativistic treatment or during the interaction with the source as in the accretion, or in the jet emission [16].

In this work, we focus on the still intriguing and veiled challenge of coupling between gravitation in Einstein's general relativistic formulation and the electromagnetic field in Maxwell's theory. Our analysis can be classified within the class of electromagnetic effects in curved spacetimes; in particular, we study the circular motion of charged test (point-like) particles in a Reissner–Nordström (RN) black hole (BH) and naked singularity (NS) family of geometries.



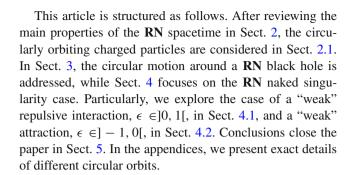
a e-mail: d.pugliese.physics@gmail.com

206 Page 2 of 18 Eur. Phys. J. C (2017) 77:206

It is well known that in the **RN** spacetime, the electromagnetic field contributes to the make up of the geometry [17–20]. On the other hand, some of the fundamental problems to be addressed is to correctly combine the curvature and electromagnetic effects in the description of extended bodies, for example, for the determination (definition and limits) of the charge-to-mass ratio. Here the charge-to-mass ratio determines the occurrence of a horizon or, on the contrary, the impossibility that it is formed. Here, in order to reduce other interaction effects such as the presence of spin for the particle and the attractor, which would imply a spin-spin coupling and a spin-orbit coupling [4], we consider a test particle with charge in a spacetime with spherical symmetry described by the (static) **RN** solution; we focus on the exterior regions outside the exterior horizon.

The motion of charged material around singularities has been investigated extensively, for instance, in [7,11–13,21– 26,28]. Essentially, the possibility has been analyzed that there could be a significant change in the behavior of matter under the effect of electromagnetic interaction in the presence or absence of an event horizon. This may affect the evolutionary processes involving the event horizon and its interaction with the environment; see, for example, [29]. It has been found, among other things, that under certain circumstances even an arbitrarily small charge may have an essential role in the destruction of the horizon, leading to very peculiar stability properties of charged particles around a NS. This could have a role in the events of horizon formation. A question which starts to be predominantly timely in facing the problematic of merging of black holes or even the merging of stars, leading to an one-horizon structure. This phenomenon, however, disappears for particles with chargeto-mass ratios (ϵ) sufficiently small, independently of the attractive or repulsive nature of the electromagnetic interaction. The peculiar structure of the stability is regulated by a set of special charges which we single out for the attractors (NS or BH). However, intriguingly, the dimensionless charge of the particle also may have a particular influence on the interaction and horizon evolution, depending on some special values we single out.

We deep the analysis performed in [21] in order to obtain the complete classification of circular motion around **RN** black holes and naked singularities. From a methodological view point, this is a new systematic study of circular motion which makes use of a double classification procedure introduced in the double contest of a **BH** and a **NS**. This allows us to reveal the motion's characteristics on the basis of a dimensionless parameter related to the attractor and the particle; this type of analysis has not been considered in previous related work. This kind of approach appears to be interesting also so as to be implemented in other contexts where the dynamics could be equally considered in the geometries of black holes or naked singularities.



2 Reissner–Nordström spacetime and circularly orbiting charged particles

The Reissner-Nordström (RN) line element

$$ds^{2} = -\frac{\Delta}{r^{2}}dt^{2} + \frac{r^{2}}{\Delta}dr^{2} + r^{2}(d\theta^{2} + \sin^{2}\theta d\phi^{2}), \tag{1}$$

in standard spherical coordinates, describes the background of a static gravitational source of mass M and charge Q, where

$$\Delta = (r - r_{+})(r - r_{-}), \quad r_{\pm} = M \pm \sqrt{M^{2} - Q^{2}}$$
 (2)

and r_{\pm} are the radii of the outer and inner horizon, respectively. We consider the motion of a test particle of charge q and mass μ moving in a **RN** background (1) as described by the specific charge of the test particle $\epsilon = q/\mu$ (see [30]). Due to the existence of spacetime symmetries, the following two conserved quantities exist:

$$p_t = -\left(\frac{\Delta}{r^2}\dot{t} + \frac{\epsilon Q}{r}\right) = -\frac{E}{\mu}, \quad p_\phi = r^2 \sin^2 \theta \dot{\phi} = \frac{L}{\mu},$$
(3)

where L and E are, respectively, the angular momentum and energy of the particle as measured by an observer at rest at infinity. A dot represents differentiation with respect to the proper time. On the equatorial plane $\theta = \pi/2$, the motion equations can be reduced to the form $\dot{r}^2 + V^2 = E^2/\mu^2$ which describes the motion of a test particle inside an effective potential V. Then it is convenient to define the potential

$$V_{\pm} = \frac{E_{\pm}}{\mu} = \frac{\epsilon Q}{r} \pm \sqrt{\left(1 + \frac{L^2}{\mu^2 r^2}\right) \left(1 - \frac{2M}{r} + \frac{Q^2}{r^2}\right)}, \quad (4)$$

which corresponds to the value of E/μ at which the (radial) kinetic energy of the particle vanishes [1,31–33], i.e. it is the value at which r is a "turning point" ($V=E/\mu$). The effective potential with positive (negative) sign corresponds to the solution with $\lim_{r\to\infty} E_{\pm} = \pm \mu$. Notice that in gen-



eral¹ $E_+ \ge E_-$ and $E_+(L, \epsilon, r) = -E_-(L, -\epsilon, r)$. In the limiting case of vanishing test charge, the effective potential reduces to

$$V = +\sqrt{\left(1 + \frac{L^2}{\mu^2 r^2}\right) \left(1 - \frac{2M}{r} + \frac{Q^2}{r^2}\right)}.$$
 (5)

This case was analyzed previously in [34] and [35], where we found that the stability properties of neutral test particles strongly depend on the nature of the central source. Indeed, in the case of a **RN** black hole there exists a minimum radius at which the orbit is stable, and outside this radius all the orbits are stable so that there exists only one region of stability. In the case of a naked singularity, the situation is completely different; the region of stability splits into two non-connected regions so that a zone appears inside which no stable circular orbit can exist. This means that the stability properties of circular orbits could, in principle, be used to differentiate between a black hole and a naked singularity.

In the following section we face the study of the circular motion for charged particles. We will find the conditions for the existence of circular orbits, and we will analyze their properties in different **BH** and **NS** spacetimes. We perform a classification in accordance with the value of the specific charge ϵ . Different ranges of the ϵ parameter evidently serve to investigate the joint action and balance of the attractor bending effects and the electromagnetic attraction or repulsion, when any backreaction effects on the spacetime are negligible. We then investigate the range $\epsilon \in [-1, 1]$, representing a "small" charge-to-mass ratio and the (more realistic) cases with $\epsilon < -1$ and, particularly, $\epsilon > 1$ for the repulsive case. We will use an alternative approach in which the orbit properties are parametrized according to the values of Q/Mand ϵ . Depending on the orbital properties and the electromagnetic interaction we analyze, different sets of parameters are used. This alternative treatment, adapted to the individual cases under investigation, will allow us to derive limiting values for the dimensionless charges of the attractor and noticeably also of the particles, a fact that has not been revealed in former studies. Therefore, the numerical values of the reference parameters Q/M and ϵ will be accompanied by the reference orbital radii associated to the limiting photon orbit or zero angular momentum orbit.

2.1 Circular motion

The effective potential (4) regulates the circular motion of charged test particles. We will see that due to the presence of a test charge, many different possibilities appear which require a detailed investigation. We therefore limit ourselves here to the special case of the positive solution V_+ . Also, in this case it is possible to compare our results with those obtained in the case of neutral test particles in [34,35].

The extrema of the function V_+ , defined by the relations

$$\frac{dV_{+}}{dr} = 0, \quad V_{+} = \frac{E_{+}}{\mu},$$
 (6)

determine the radius of circular orbits and the corresponding values of the energy E and the angular momentum L. In the following analysis, we drop the subindex +. Usually, the properties of the circular motion are investigated by analyzing the behavior of the effective potential V in terms of the parameters of the test particle. In this work, we follow a different approach, in which the physical behavior of the parameters is derived from the circular motion conditions. Indeed, solving (6) with respect to L, we find

$$\frac{(L_{\pm})^2}{\mu^2} = \frac{r^2}{2\Sigma^2} \left[2(Mr - Q^2)\Sigma + \epsilon^2 Q^2 \Delta \pm Q \Delta \sqrt{\epsilon^2 (4\Sigma + \epsilon^2 Q^2)} \right], \tag{7}$$

where

$$\Sigma \equiv r^2 - 3Mr + 2Q^2,\tag{8}$$

which represents the specific angular momentum of the test particle on a circular orbit of radius r. The corresponding energy reads

$$\frac{E_{\pm}}{\mu} = \frac{\epsilon Q}{r} + \frac{\Delta \sqrt{2\Sigma + \epsilon^2 Q^2 \pm Q\sqrt{\epsilon^2 (4\Sigma + \epsilon^2 Q^2)}}}{\sqrt{2}r|\Sigma|} \ . \tag{9}$$

We see that in the general case of charged test particles, the presence of the additional term $\frac{\epsilon Q}{r}$ changes completely the physical properties of test particles moving along circular orbits, and leads to several possibilities which must be analyzed separately for black holes and naked singularities. Section 3 focuses on the case of a **RN** black hole while the case of a **RN** naked singularity is addressed in Sect. 4.

3 Circular motion around a RN black hole

We are interested in investigating all the regions outside the outer horizon r_+ in which circular motion is allowed. In this section, we present a classification of the circular orbits



 $^{^1}$ A thorough discussion of the meaning of the double solutions V_\pm has been provided in [27] for the case of the Kerr–Newman solution. The positive root states are associated to the positive particle energy, as measured by local observers with future-oriented time component of the four-velocity. Moreover, V_- determines the negative-root states with negative locally measured energy and past-oriented time component of the four-velocity. In the Kerr–Newman geometries, for the case of non-extreme black holes, both solutions V_\pm determine the particle motion. In the case of extreme black holes and naked singularities, the negative-energy particles (with $V < V_-$) have been interpreted in terms of Dirac negative-energy sea and holes.

206 Page 4 of 18 Eur. Phys. J. C (2017) 77:206

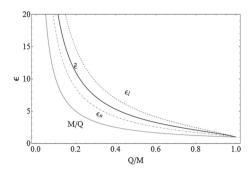


Fig. 1 The charge parameters ϵ_l (dashed curve)—defined in Eq. (19)—, $\tilde{\epsilon}$ (black solid curve), ϵ_n (dotdashed curve), and M/Q (gray curve) as functions of the charge-to-mass ratio of the **RN** black hole

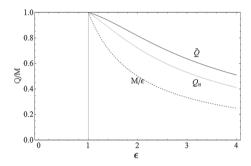


Fig. 2 The charge parameters Q_n (gray curve), \widetilde{Q} (black solid curve), and M/ϵ (dashed curve) as functions of the charge-to-mass ratio ϵ of the test particle

around a **RN** black hole ($Q \le M$) by using certain values of the parameters L and ϵ which follow from the conditions of circular motion. It can be considered as an alternative study to that presented in [21], in which the value of the ratio Q/M plays a central role. An analysis of the conditions for circular motion shows that it is convenient to introduce the parameters

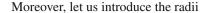
$$\tilde{\epsilon} \equiv \frac{1}{\sqrt{2}Q} \sqrt{5M^2 - 4Q^2 + \sqrt{25M^2 - 24Q^2}},$$
 (10)

$$\epsilon_n \equiv \sqrt{\frac{3M^2}{2Q^2} - 1 + \frac{\sqrt{(9M^2 - 8Q^2)M^2}}{2Q^2}},\tag{11}$$

$$\widetilde{Q} \equiv M \frac{\sqrt{4+5\epsilon^2}}{2+\epsilon^2}, \quad Q_n \equiv M \frac{\sqrt{1+3\epsilon^2}}{1+\epsilon^2},$$
 (12)

which represent upper and minimum boundaries for the particle charge-to-mass ratio with respect to the **BH** charge-tomass ratio.²

The behavior of these parameters is depicted in Figs. 1 and 2.



$$r_{\gamma}^{\pm} \equiv \frac{3M}{2} \pm \frac{1}{2} \sqrt{9M^2 - 8Q^2},$$
 (13)

which represent the limiting radii at which neutral particles (photons) can be in circular motion around a **RN** black hole [34],

$$r_l^{\pm} \equiv \frac{3M}{2} \pm \frac{1}{2} \sqrt{9M^2 - 8Q^2 - Q^2 \epsilon^2},$$
 (14)

where³ $\lim_{\epsilon \to 0} r_l^{\pm} = r_{\gamma}^{\pm}$, and

$$r_s^{\pm} \equiv \frac{(\epsilon^2 - 1)Q^2M}{\epsilon^2 Q^2 - M^2} \pm \sqrt{\frac{\epsilon^2 Q^4 (\epsilon^2 - 1)(M^2 - Q^2)}{(\epsilon^2 Q^2 - M^2)^2}}, \quad (15)$$

which corresponds to a zero angular momentum circular orbit (\mathbf{ZAMPs})

$$L = 0, \quad \frac{\mathrm{d}V}{\mathrm{d}r} = 0,\tag{16}$$

as seen by an observer at infinity. This special radius generalizes the concept of the classical radius $r_* = Q^2/M$, which is the limiting value for neutral test particles.

Furthermore, the parameter

$$L_n^2 = \frac{9M^7}{2\epsilon^2 Q^2} \left(3M + \sqrt{9M^2 - 8Q^2} \right) + \frac{2Q^2 M^2}{\epsilon^2} (1 + \epsilon^2)$$
$$-\frac{M^3}{2\epsilon^2} \left[27M + 5\sqrt{9M^2 - 8Q^2} + 3\left(3M + \sqrt{9M^2 - 8Q^2} \right) \epsilon^2 \right]$$
(17)

represents the value of the angular momentum, which satisfies the relationship $(dV/dr)(L_n, r_v^+) = 0$.

A careful analysis of the circular orbits properties shows that it is convenient to split the classification problem into two different groups. The first group contains all the negative test charges and positive test charges with $\epsilon \leq 1$. The second group contains only positive test charges with $\epsilon > 1$. For both groups we investigate the values of the allowed orbit's radius and the corresponding angular momentum. The results are summarized for $\epsilon \leq 1$ in Table 1, and for $\epsilon > 1$ in Tables 3 and 4. Moreover, the characteristic parameters for all the different cases are listed in Table 2.



² The charges $\widetilde{\epsilon}$ and ϵ_n introduced in Eqs. (10) and (11), respectively, have been found by parameterizing the particle motion with charge $\epsilon > 1$ for the dimensionless charge $Q/M \in [0,1]$ of the central black hole attractor. Consequently, we define the ranges of **BH** charges in Table 3. The parametrization according to the particle charge-to-mass ratio $\epsilon > 1$, as given in Table 4, leads to the values \widetilde{Q} and Q_n given in Eq. (12).

The radii r_l^\pm , introduced in Eq. (14), are found by considering the particle motion to be parameterized by both the particle charge-to-mass ratio ϵ and the dimensionless charge of the central attractor Q/M. Investigating the particle angular momentum in the different orbital regions, the radii r_l^\pm appear as orbital boundaries. We note also the photon orbits r_γ^\pm , which depend on the background parameters (Q,M) only, are the limiting values of r_l^\pm , respectively. Then, in the case of black holes, the radius r_l^- defines only the properties of the charged particle, while in the case of naked singularities both solutions r_l^- , and r_l^+ define the limiting orbital ranges.

Table 1 Characteristics of the circular orbits for charged test particles with charge-to-mass ratio $\epsilon < 1$ in a **RN** black hole

$\epsilon \in]0,1]$		$\epsilon < 0$	
Region	Momentum	Region	Momentum
$r = r_l^+$	$L = \pm L_{-}$	$r > r_{\gamma}^{+}$	$L = \pm L_+$
$r_l^+ < r < r_{\gamma}^+$	$L = \pm L_{\pm}$		
$r = r_{\gamma}^{+}$	$L = \pm L_n$		
$r > r_{\gamma}^+$	$L = \pm L$		

We can summarize the results as follows. For $\epsilon \leq 1$, Table 1, the infimum circular orbital radius is located at r_{γ}^+ (r_l^+) for $\epsilon < 0$ ($0 < \epsilon \leq 1$). For negative values of ϵ , circular motion can occur for any radius greater than the infimum

value r_{γ}^+ . The situation is much more complicated for positive values of ϵ within the interval $0<\epsilon\leq 1$. In this case, the electromagnetic interaction is repulsive, but it is balanced by the attractive gravitational component. The region in which circular orbits are allowed is split by the radius r_{γ}^+ and r_l^+ , and in each sub-region different values of the angular momentum from the set $\{\pm L_{\pm}, \pm L_n\}$ are possible.

The case $\epsilon>1$ should be considered apart. This corresponds to the real case of charged elementary particles, like electrons, protons and ions, orbiting around a charged source and hence several possibilities for realistic motion exist. In the case $\epsilon Q>0$, with $\epsilon>1$, the circular motion dynamics is determined by the classification given in Table 3, for a fixed source charge-to-mass ratio, or in Table 4, for a fixed particle charge-to-mass ratio.

Table 2 Values of the angular momentum L which are possible in different regions of the radial coordinate r

Class I		Class II		Class III	
Region	Momentum	Region	Momentum	Region	Momentum
$r = r_l^+$	$L = \pm L$	$r = r_l^+$	$L = \pm L_{-}$	$r = r_l^+$	$L = \pm L_{-}$
(r_l^+, r_γ^+)	$L = \pm L_{\pm}$	(r_l^+, r_{γ}^+)	$L = \pm L_{\pm}$	(r_l^+, r_γ^+)	$L = \pm L_{\pm}$
$r = r_{\gamma}^{+}$	$L = \pm L_n$	$r = r_{\gamma}^+$	$L = \pm L_n$	$r = r_{\gamma}^{+}$	L = 0
(r_{γ}^+,∞)	$L=\pm L$	(r_{γ}^+, r_s^+)	$L = \pm L_{-}$		
Class IV		Class V		Class VI	
Region	Momentum	Region	Momentum	Region	Momentum
$r = r_l^+$	$L = \pm L_{-}$	$r = r_l^+(r_s^+)$	L = 0	$r = r_l^+$	$L = \pm L_{-}$
(r_l^+, r_s^+)	$L = \pm L_{\pm}$	$(r_l^+, r_{\gamma}^+)((r_s^+, r_{\gamma}^+))$	$L = \pm L_+$	(r_l^+, r_{γ}^+)	$L = \pm L_{\pm}$
$r = r_s^+$	$L = \pm L_+; \ L = 0$			$r = r_{\gamma}^{+}$	$L = \pm L_n$
(r_s^+, r_γ^+)	$L = \pm L_+$			(r_{γ}^+, r_s^+)	$L = \pm L$
				$r = r_s^+$	L = 0
Class VII		Class VIII		Class IX	
Region	Momentum	Region	Momentum	Region	Momentum
$r = r_l^+(r_s^+)$	$\pm L_{-}$	$r = r_l^+$	L = 0	$r = r_s^+$	L = 0
(r_l^+, r_s^+)	$L=\pm L_{\pm}$	(r_l^+, r_{γ}^+)	$L = \pm L_+$	(r_s^+, r_γ^+)	$L = \pm L_+$
$r = r_s^+$	L = 0	$r = r_{\gamma}^{+}$	$L=\pm L_n$	•	

Table 3 Classification of the circular orbits of a charged test particle with charge-to-mass ratio $\epsilon > 1$ in terms of the value of the ratio Q/M of a RN black hole

$Q/M \in (0, 1/2]$		$Q/M \in [1/2, \sqrt{13}/5)$		$Q/M \in [\sqrt{13}/5, \sqrt{2/3})$		$Q/M \in [\sqrt{2/3}, 1)$	
Region	Class	Region	Class	Region	Class	Region	Class
$\epsilon \in]1,2]$	I	$\epsilon \in]1, M/Q]$	I	$\epsilon \in]1, M/Q]$	I	$\epsilon \in]1, M/Q]$	I
$\epsilon \in]2, M/Q]$	I	$\epsilon \in]M/Q,2]$	II	$\epsilon \in]M/Q, \epsilon_n]$	II	$\epsilon \in]M/Q, \epsilon_n]$	II
$\epsilon \in]M/Q, \epsilon_n]$	VI	$\epsilon \in]2, \epsilon_n[$	VI	$\epsilon = \epsilon_n$	III	$\epsilon=\epsilon_n$	III
$\epsilon = \epsilon_n$	VII	$\epsilon = \epsilon_n$	VII	$\epsilon \in]\epsilon_n, 2]$	IV	$\epsilon \in]\epsilon_n, \widetilde{\epsilon}[$	IV
$\epsilon \in]\epsilon_n, \widetilde{\epsilon}[$	IV	$\epsilon \in]\epsilon_n, \widetilde{\epsilon}[$	IV	$\epsilon \in]2, \widetilde{\epsilon}[$	IV	$\epsilon \in]\widetilde{\epsilon}, 2]$	\mathbf{V}
$\epsilon = \widetilde{\epsilon}$	VIII	$\epsilon = \widetilde{\epsilon}$	VIII	$\epsilon = \widetilde{\epsilon}$	VIII	$\epsilon > 2$	IX
$\epsilon > \widetilde{\epsilon}$	IX	$\epsilon > \widetilde{\epsilon}$	IX	$\epsilon > \widetilde{\epsilon}$	IX		



206 Page 6 of 18 Eur. Phys. J. C (2017) 77:206

Table 4 Classification in terms of the charge-to-mass ratio $\epsilon > 1$ of
the circular orbits of a charged test particle moving in the field of a RN
black hole with mass M and charge Q

$\epsilon \in]1,2]$		$\epsilon > 2$		
Region	Class	Region	Class	
$Q \in]0, M/\epsilon]$	I	$Q \in]0, M/\epsilon]$	I	
$Q \in]M/\epsilon, Q_n[$	II	$Q \in]M/\epsilon, Q_n[$	VI	
$Q = Q_n$	III	$Q = Q_n$	VII	
$Q\in]Q_n,\widetilde{Q}[$	IV	$Q\in]Q_n,\widetilde{Q}[$	IV	
$Q \in [\widetilde{Q}, M[$	V	$Q = \widetilde{Q}$	VIII	
		$Q\in]\widetilde{Q},M[$	IX	

First, we can recognize nine different situations listed in Table 2. There are orbits with angular momentum $L = \pm L_{\pm}$, $L = \pm L_n$ or even L = 0. As mentioned above, this last case occurs when the particle is located at rest with respect to an observer at infinity. Clearly, these particular "orbits" are the consequence of the full balance between the attraction and repulsion among test particles and sources. The infimum circular orbital radius can be $r = r_{\nu}^{+}$, $r = r_{l}^{+}$ or also $r = r_s^+$. Comparing with the case $\epsilon < 1$, we can clearly see that the main difference between the two cases consists in the presence of a supremum circular orbital radius at $r = r_{\nu}^{+}$ or at $r = r_{s}^{+}$. This means that the repulsive electromagnetic effect, predominant at larger distances, does not allow circular orbits around the source. The classifications of Tables 3 and 4 are alternative and equivalent. In the first one, if we fix the charge-to-mass ratio of the black hole, and we move toward increasing values of the particle charge-to-mass ratio, we propose to divide all the possible scenarios into four classes of objects characterized by

$$\mathbf{I}: Q/M \in (0, 1/2], \quad \mathbf{II}: Q/M \in (1/2, \sqrt{13}/5],$$

$$\mathbf{III}: Q/M \in (\sqrt{13}/5, \sqrt{2/3}), \quad \mathbf{IV}: Q/M \in]\sqrt{2/3}, 1),$$
(18)

respectively. Thus, for a fixed charge of the spacetime, and following Tables 3 and 2, we can trace a picture of the dynamical properties of that spacetime. An example is provided in Figs. 3 and 4, where the case of a spacetime of charge-to-mass ratio Q/M=0.1 is illustrated.

On the other hand, in Table 4, if we fix the charge-to-mass ratio of the test particle and move toward increasing values of the charge-to-mass ratio of the source, we find only two different cases: $\epsilon \leq 2$ and $\epsilon > 2$. In conclusion, using this classification, we can determine the orbital radius followed by the selected particle in the fixed spacetime.

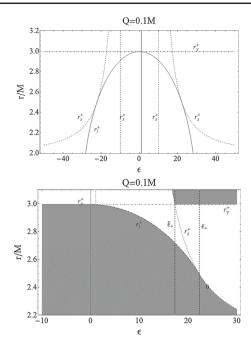


Fig. 3 Black hole case with Q = 0.1M. T the radii r_s^+ , r_l^+ and r_γ^+ are plotted as functions of the test particle charge-to-mass ratio ϵ . *Shaded regions* are forbidden

4 Circular motion around a RN naked singularity

Equations (6) govern the circular motion around a **RN** naked singularity ($Q \ge M$) as well. Because (7) and (9) define the angular momentum L_{\pm} and the energy E_{\pm} in terms of r/M, Q/M, and ϵ , it is necessary to investigate several intervals of values where circular motion is allowed. To this end, it is useful to introduce the following notation:

$$\epsilon_l \equiv \frac{\sqrt{9M^2 - 8Q^2}}{Q},\tag{19}$$

$$\widetilde{\epsilon}_{\pm} \equiv \frac{1}{\sqrt{2}Q} \sqrt{5M^2 \pm 4Q^2 + \sqrt{25M^2 - 24Q^2}},$$
 (20)

$$\widetilde{\widetilde{\epsilon}}_{\pm} \equiv \frac{1}{\sqrt{2}Q} \sqrt{3M^2 - 2Q^2 \pm M\sqrt{9M^2 - 8Q^2}},$$
 (21)

where $\tilde{\epsilon}_{-} = \tilde{\epsilon}$ and $\tilde{\tilde{\epsilon}}_{+} = \epsilon_{n}$ as defined in Eqs. (10) and (11), respectively.⁴ These limiting values for the particle charge



⁴ The charge parameters ϵ_l , $\widetilde{\epsilon}_\pm$ and $\widetilde{\epsilon}_\pm$ in Eqs. (19, 20, 21) have been found by parameterizing the motion of charged particles in naked singularity geometries for the dimensionless charge Q/M of the central singularity. In this way, we define the classes of naked singularities presented in Tables 5, 6, 7, 8, 9 and 10. Hence the particle motion is analyzed according to the appropriate restrictions on the charge-to-mass ratio of the particle. The study of the particle angular momenta has led to the identifications of the charge limits (19), (20) and (21). An alternative analysis based on a different parametrization can be found in [21].

Eur. Phys. J. C (2017) 77:206 Page 7 of 18 206

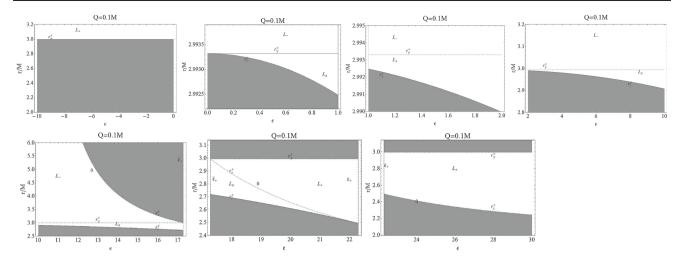


Fig. 4 Black hole case with Q=0.1M. Shaded regions are forbidden. The radii r_s^+ , r_l^+ and r_γ^+ are plotted as functions of the test particle charge-to-mass ratio ϵ in the region [-10,30]

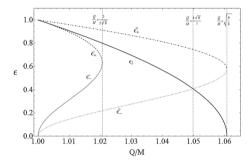


Fig. 5 The charge parameters ϵ_l , $\widetilde{\epsilon}_{\pm}$, and $\widetilde{\epsilon}_{\pm}$ as functions of the charge-to-mass ratio of the **RN** naked singularity. The special lines $Q/M=5/\left(2\sqrt{6}\right)\approx 1.02,\ Q/M=3\sqrt{6}/7\approx 1.05$, and $Q/M=\sqrt{9/8}\approx 1.06$ are also plotted

must be real and positive, therefore, the ranges of definitions for the charges $(\epsilon_l, \widetilde{\epsilon}_{\pm}, \widetilde{\widetilde{\epsilon}}_{\pm})$ are chosen in accordance with the positive roots of the Eqs. (19), (20) and 21 in terms of the charge-to-mass ratio Q/M of the naked singularity. For completeness, and following [21], we reproduce here in Fig. 5 the behavior of these parameters in terms of the ratio Q/M > 1, where the definition domains for the charges $(\epsilon_l, \widetilde{\epsilon}_{\pm}, \widetilde{\widetilde{\epsilon}}_{\pm})$ are also shown

The special points where $\widetilde{\epsilon}_+ = \widetilde{\epsilon}_-$, $\epsilon_l = \widetilde{\widetilde{\epsilon}}_-$ and $\widetilde{\widetilde{\epsilon}}_+ = \widetilde{\widetilde{\epsilon}}_-$ correspond to three special values of the ratio Q/M, which define four different intervals as follows:

$$I: Q/M \in (1, 5/(2\sqrt{6})],$$

II:
$$Q/M \in (5/(2\sqrt{6}), (3\sqrt{6})/7]$$
,

III:
$$Q/M \in ((3\sqrt{6})/7, \sqrt{9/8}]$$
,

$$IV: Q/M \in [\sqrt{9/8}, \infty). \tag{22}$$

Furthermore, it turns out that the properties of circular orbits drastically depends on the sign of the test charge. Moreover, particles with charges within the interval $-1 < \epsilon < 1$ present

a very rich structure of possible circular orbits. We therefore analyze separately positive and negative test charges in two different intervals.

4.1 Positive test charges

For $\epsilon > 0$, in general, circular orbits exist in the region $r > r_* \equiv Q^2/M$. This means that, in the repulsive case, even a small electric charge generates a drastic change in the structure of circular orbits in a NS spacetime, making this an extremely sensitive case. We therefore introduce a classification of naked singularities which includes four classes ($\mathbf{I}_<^+$, $\mathbf{II}_<^+$, $\mathbf{II}_<^+$, $\mathbf{V}_<^+$) in the interval of small charges, $0 < \epsilon < 1$, and two classes ($\mathbf{I} > ^+$, $\mathbf{II} > ^+$) for large charges, $\epsilon > 1$.

In the case of small test charges, it is necessary to consider separately all the possible values of the charge parameters ϵ_l , $\widetilde{\epsilon}_\pm$ and $\widetilde{\widetilde{\epsilon}}_\pm$ in all the regions determined by the four classes of naked singularities given in (22). The angular momentum of the test particles depends on the value of the charge-to-mass ratio ϵ and the distance r from the origin of coordinates. The results are schematically represented in the Tables 5, 6, 7 and 8. A detailed analysis of the behavior of the energy and angular momentum of positive test charges is presented in the figures of given in "Appendix A".

We see that in the interval of small test charges several subclasses appear which are delimited by the value of the charge parameters ϵ_l , $\widetilde{\epsilon}_\pm$ and $\widetilde{\epsilon}_\pm$. In general we can summarize the situation as follows. There is always a minimum radius r_{\min} at which circular motion is allowed. At the radius r_{γ}^- the energy of the test particle diverges, indicating that the hypersurface $r=r_{\gamma}^-$ is lightlike. In the simplest case, there is a minimum radius r_{\min} so that circular orbits are allowed in the infinite interval $]r_{\min}$, ∞). Other-



206 Page 8 of 18 Eur. Phys. J. C (2017) 77:206

Table 5 Class I⁺: $M < Q \le 5/(2\sqrt{6})M$ for a test particle charge-to-mass ratio $\epsilon \in]0, 1[$

(a): $0 < \epsilon \le \stackrel{\approx}{\epsilon}_{-}$ (Fig. 6)		(b): $\widetilde{\widetilde{\epsilon}}_{-} < \epsilon < \widetilde{\epsilon}$	f_ (Fig. 7)	$(c):\widetilde{\epsilon}_{-} \leq \epsilon \leq \widetilde{\epsilon}_{-}$	$\leq \widetilde{\epsilon}_+$ (Fig. 10)	
Region	Momentum	Region	Momentum	Region	Momentum	
$r = r_s^+$	L = 0	(r_{γ}^-, r_s^+)	$L = \pm L_+$	(r_{γ}^-, r_s^+)	$L = \pm L_+$	
(r_s^+, r_γ^-)	$L = \pm L_{-}$	$[r_s^+, r_l^-)$	$L = \pm L_{\pm}$	$r = r_s^+$	L = 0	
$(r_{\gamma}^-, r_l^-]$	$L = \pm L_{\pm}$	$[r_l^+, r_\gamma^+)$	$L = \pm L_{\pm}$	$[r_l^+, r_{\gamma}^+)$	$L = \pm L_{\pm}$	
$[r_l^+, r_{\gamma}^+)$	$L = \pm L_{\pm}$	$r \ge r_{\gamma}^+$	$L = \pm L_{-}$	$r \ge r_{\gamma}^+ L = \pm I$		
$r \ge r_{\gamma}^+$	$L=\pm L$					
(d): $\widetilde{\epsilon}_+ < \epsilon \le \epsilon_l$ (Fig. 9)		(e): $\epsilon_l < \epsilon < \hat{\tilde{\epsilon}}$	(e): $\epsilon_l < \epsilon < \overset{\approx}{\epsilon}_+$ (Fig. 8)		M/Q (Fig. 11)	
Region	Momentum	Region	Momentum	Region	Momentum	
(r_{γ}^-, r_s^+)	$L = \pm L_+$	(r_{γ}^-, r_s^+)	$L = \pm L_+$	$(r_{\gamma}^-, r_{\gamma}^+)$	$L = \pm L_+$	
$[r_s^+, r_l^-)$	$L = \pm L_{\pm}$	$[r_s^+, r_\gamma^+)$	$L = \pm L_{\pm}$	$r > r_s^+$	$L = \pm L_{-}$	
$[r_l^+, r_{\gamma}^+)$	$L=\pm L_{\pm}$	$r \ge r_{\gamma}^+$	$L = \pm L_{-}$			
$r \geq r_{\gamma}^{+}$	$L = \pm L_{-}$					
$(\mathbf{g}) M/Q \le \epsilon$	< 1 (Fig. 12)					
Region		Momentum				
$(r_{\gamma}^-, r_{\gamma}^+)$		$\pm L_{+}$				

Table 6 Class II $^+$: $5/(2\sqrt{6})M < Q < (3\sqrt{6}/7)M$, for a test particle charge-to-mass ratio $\epsilon \in]0, 1[$

(a): $0 < \epsilon < \widetilde{\epsilon}_{-}$ (Fig. 13)			(b): $\tilde{\epsilon}_{-} < \epsilon < \epsilon_{l}$ (F	$<\epsilon<\epsilon_l$ (Fig. 14)		(c): $\epsilon_l \le \epsilon \le \tilde{\epsilon}_+$ (Fig. 15)	
Region	Momentum		Region	Momentum	Region		Momentum
$r = r_s^+$	L = 0		(r_{γ}^+, r_s^+)	$L = \pm L_+$	(r_{γ}^+, r_s^+)		$L = \pm L_+$
$(r_s^+, r_{\gamma}^-]$	$L = \pm L_{-}$		$r = r_s^+$	L = 0	$[r_s^+, r_\gamma^+)$		$L = \pm L_{\pm}$
$(r_{\gamma}^-, r_l^-]$	$L = \pm L_{\pm}$		(r_s^+, r_l^-)	$L = \pm L_{\pm}$	$r \ge r_{\gamma}^+$		$L = \pm L_{-}$
$[r_l^+, r_{\gamma}^+)$	$L = \pm L_{\pm}$		$[r_l^+, r_{\gamma}^+)$	$L = \pm L_{\pm}$			
$r \ge r_{\gamma}^+$	$L=\pm L$		$r \geq r_{\gamma}^{+}$	$L=\pm L$			
$\overline{(\mathbf{d}): \widetilde{\widetilde{\epsilon}}_+ \leq \epsilon < 1}$	M/Q (Fig. 16)		(e): <i>M/Q</i> ≤	$\epsilon < 1 \text{ (Fig. 17)}$			
Region		Momentum	Region		Momentum	Region	Momentum
$(r_{\gamma}^-, r_{\gamma}^+)$		$L = \pm L_+$	$(r_{\gamma}^-, r_{\gamma}^+)$		$L = \pm L_+$		_
$r > r_s^+$		$L = \pm L$					
$r = r_s^+$		L = 0					

wise, this region is split by a lightlike hypersurface situated at $r_{\gamma}^{+} > r_{\min}$.

Another possible structure is that of a spatial configuration formed by two separated regions in which circular motion is allowed in a finite region filled with charged particles within the spatial interval $(r_{\min} = r_{\gamma}^{-}, r_{\max} = r_{\gamma}^{+})$. This region is usually surrounded by an empty finite region in which no motion is allowed. Outside the empty region, we find a zone of allowed circular motion in which either only neutral particles or neutral and charged particles can exist in circular motion.

The situation in the case of large charges $(\epsilon > 1)$ is simpler. There is only one region in class $\mathbf{I}_{>}^{+}$ in which circular motion can exist. Naked singularities within the Class $\mathbf{II}_{>}^{+}$ do not allow any circular orbits. In fact, since for $\epsilon Q > 0$ the Coulomb interaction is repulsive, the configuration characterized by the values $Q \geq \sqrt{9/8}M$ and $\epsilon > 1$ corresponds to a repulsive electromagnetic effect that cannot be balanced by an attractive gravitational interaction.

The energy and angular momentum of circular orbits diverge as r approaches the limiting orbits at r_{γ}^{\pm} ; the bound-



Eur. Phys. J. C (2017) 77:206 Page 9 of 18 **206**

Table 7 Class III⁺: $(3\sqrt{6}/7)M \le Q \le \sqrt{9/8}M$, for a test particle charge-to-mass ratio $\epsilon \in]0, 1[$

(a): $0 < \epsilon \le \epsilon_l$ ((Fig. 18)		(b): $\epsilon_l < \epsilon \le$	$\widetilde{\widetilde{\epsilon}}_{-}$ (Fig. 19)	$(c): \stackrel{\approx}{\epsilon}_{-} < \epsilon$	$< \widetilde{\widetilde{\epsilon}}_+$ (Fig. 20))
Region	Momentum		Region	Momentum	Region	Mo	omentum
$[r_{\gamma}^-, r_l^-]$	$L = \pm L_{-}$		$r = r_s^+$	L = 0	(r_{γ}^-, r_s^+)	L :	$=\pm L_{+}$
$r = r_s^+$	L = 0		(r_s^+, r_γ^-)	$L=\pm L$	$[r_s^+, r_\gamma^+)$	L :	$=\pm L_{\pm}$
(r_s^+, r_l^-)	$L = \pm L_{\pm}$		$[r_{\gamma}^-, r_{\gamma}^+)$	$L=\pm L_{\pm}$	$r \ge r_{\gamma}^+$	L :	$=\pm L_{-}$
$[r_l^+, r_{\gamma}^+)$	$L = \pm L_{\pm}$		$r \ge r_{\gamma}^+$	$L = \pm L_{-}$			
$r \geq r_{\gamma}^{+}$	$L = \pm L$						
$(d): \widetilde{\widetilde{\epsilon}}_+ \le \epsilon < N$	M/Q (Fig. 21)			(e): $M/Q \le \epsilon < 1$ (Fig. 22)			
Region		Momentum		Region	Momentum	Region	Momentum
$(r_{\gamma}^-, r_{\gamma}^+)$		$L = \pm L_+$		$(r_{\gamma}^-, r_{\gamma}^+)$	$L = \pm L_+$		
$r = r_s^+$		L = 0					
$r > r_s^+$		$L=\pm L_+;\ L$	$L = \pm L$				
Class IV $^+$ $Q > 0 < \epsilon < M/Q$	$\sqrt{9/8}M$ (Fig. 23)						
Region			Momentum	1			
$r = r_s^+$			L = 0	_			-
$r > r_s^+$			$L = \pm L$				

Table 8 Classes for large test charges $(\epsilon > 1)$

Class $I_{>}^+$: $M < Q < \sqrt{9/8}M$		Class II $^+_>$: $\sqrt{9/8}M < Q$	
Region	Momentum	Region	Momentum
$(r_{\gamma}^-, r_{\gamma}^+)$	$L = L_+$	Forbidden	

ary $r = r_{\gamma}^{+}$ in this case corresponds to a lightlike hypersurface. Finally, the energy of the states is always positive.

4.2 Negative test charges

In the case of test particles with negative charge, the dependence of circular orbits on the charge-to-mass ratio of the naked singularity is simpler than in the case of positive charges. Indeed, we need to consider only two intervals defined as follows:

$$\mathbf{I}^-: M < Q < \sqrt{9/8}M \quad \mathbf{II}^-: Q/M > \sqrt{9/8}.$$
 (23)

Large negative particle charge-to-mass ratio: For $\epsilon < -1$, the contribution of the electromagnetic interaction is always attractive. Hence, the repulsive force necessary to balance the attractive effects of the Coulomb interactions can be generated only by a **RN** naked singularity. In particular, for $\epsilon < -1$ and for $Q > \sqrt{9/8}M$ (Class II⁻) circular orbits with $L = L_+$ always exist for r > 0. For $M < Q \le \sqrt{9/8}M$ (Class I⁻), circular orbits exist with $L = L_+$ in $0 < r < r_{\gamma}^-$ and $r > r_{\gamma}^+$. Charged test particles with $\epsilon < -1$ can move

along circular orbits also in the region $(0, r_*]$. The value of the energy on circular orbits increases as r approaches r=0, and the angular momentum, as seen by an observer located at infinity, decreases as the radius of the orbit decreases. In the region $M < Q \le \sqrt{9/8}M$, two limiting orbits appear at r_{ν}^{\pm} (similar to the neutral particle case [34]).

Small negative particle charge-to-mass ratio: In the case of small charges $(-1 < \epsilon < 0)$, it is necessary to split the analysis into three different intervals. The results are summarized in Tables 9 and 10. We classify naked singularities into two classes, according to the interval of Q/M to which they belong. In general, two different configurations are allowed. For $Q > \sqrt{9/8}M$ (Class II⁻) a continuous region appears from a minimum radius $r_{\min} \in \{r_s^{\pm}, Q^2/(2M)\}$ to infinity in which circular orbits are allowed. For $M < Q \le \sqrt{9/8}M$ (Class I⁻) there is a non-connected region (r_{\min}, ∞) inside which there is a forbidden region $(r_{\gamma}^-, r_{\gamma}^+)$. The configuration is therefore composed of two disconnected regions.

In "Appendix B", we include several figures that depict the behavior of the angular momentum and energy of negative test charges.



206 Page 10 of 18 Eur. Phys. J. C (2017) 77:206

Table 9	Class I	M <	0 < 1	$\sqrt{9/8}M$
---------	---------	-----	-------	---------------

	≈ = 🔻 /					
(a): $\epsilon < -1$		(b): $-1 < \epsilon < -$	$<-M/Q$ (Fig. 24) (c): $\epsilon = -M/Q$		(Fig. 25)	
Region	Momentum	Region	Momentum	Region	Momentum	
$(0, r_{\gamma}^{-})$	$L = \pm L_+$	$r = r_s^+$	L = 0	$r = Q^2/2M$	L = 0	
$r > r_{\gamma}^{+}$	$L = \pm L_+$	(r_s^+, r_γ^-)	$L = \pm L_+$	$(Q^2/2M, r_{\gamma}^-)$	$L = \pm L_+$	
		$r > r_{\gamma}^+$	$L = \pm L_+$	$r > r_{\gamma}^+$	$L = \pm L_+$	
(d): -M/Q <	$< \epsilon < 0 (\text{Fig. 26})$					
Region		Momentum				
$r = r_s^-$		L = 0				
(r_s^-, r_γ^-)		$L = \pm L_+$				
$r > r_{\gamma}^+$		$L=\pm L_+$				

Table 10 Class II⁻ $Q > \sqrt{9/8}M$

(a): $\epsilon < -1$		(b): $-1 < \epsilon < -M/Q$ (Fig. 27)		(c): $\epsilon = -M/Q$ (Fig. 28)	
Region	Momentum	Region	Momentum	Region	Momentum
r > 0	$L = \pm L_+$	$r = r_s^+$	L = 0	$r = Q^2/2M$	L = 0
		$r > r_s^+$	$L = \pm L_+$	$r > Q^2/2M$	$L = \pm L_+$
$\overline{\text{(d):} -M/Q} <$	$<\epsilon<0$ (Fig. 29)				
Region		Momentu	ım		
$r = r_s^-$		L = 0			
$r > r_s^-$		$L = \pm L$	+		

5 Discussion and future perspectives

In this work, we explored the motion of charged test particles along circular orbits in the spacetime described by the Reissner–Nordström metric. A detailed discussion of the dynamics for the black hole and naked singularity cases has been performed. Circular orbits have been classified in detail for a complete set of cases.

We adopt the effective potential approach to study test particle orbits in the Reissner–Nordström spacetime, focusing on the equatorial orbits. We explore the morphology of the orbital regions. This analysis leads to a clear differentiation between naked singularities and black holes. A remarkable implication of this description is that the circular orbit configuration in the black hole case is not allowed in the naked singularity regime. Instead, the study of the circular orbits traces out a possible way to distinguish the two physical situations.

In previous work [21,34,35], we analyzed the dynamics of the **RN** spacetime, and studied the motion of neutral and charged test particles, by using the effective potential approach. We showed that in the case of charged test parti-

cles the term $\epsilon Q/r$ drastically changes the behavior of the effective potential. The study shows the existence of stability regions whose geometric structure clearly distinguishes naked singularities from black holes (see also [36–39]). In [21], in particular, we studied the spatial regions of the RN spacetime where circular motion is allowed around either black holes or naked singularities. We showed that the geometric structure of stable accretion disks allows us to clearly distinguish between black holes and naked singularities. In this work, we presented the complete classification of circular motion around a RN black hole, and around a RN naked singularity with $0 < \epsilon < 1$ and $-1 < \epsilon < 0$.

Clearly, this analysis could be used to construct an accretion disk with disconnected rings made of test particles. A precise characterization of matter configurations surrounding a charged compact astrophysical object can account for significant astrophysical processes observed in the electromagnetic band, like the jet emissions. Therefore understanding the dynamics around compact objects is important for the understanding of the accretion disk phenomena and the classification of their general properties.



In the naked singularity case, gravity can assume a repulsive nature that produces a complicated picture of dynamics around the source. We distinguish four regions of charge-to-mass ratio values of the source that characterized these configurations. In each region, different cases can occur: an infinite, continuum, region or otherwise a disconnected region. In the black hole case the circular orbits' configuration strongly varies if $\epsilon \leq 1$ or $\epsilon > 1$. An infimum radius always appears, and in the case $\epsilon > 1$ a supremum circular orbits radius can appear.

The existence of special schemes for circular orbits in **RN** geometries as outlined in Tables 1, 2, 3, 4, 5, 6, 7, 8, 9 and 10 show a complicated scenario able to distinguish classes of attractors and particles in motion identified through their charge-to-mass ratios. More importantly, this investigation has enlighten particular limiting values for the BH and NS metric parameters and, remarkably, notable values for the charge-to mass ratio of the orbiting particle. The importance of these studies lies also in the fact that for a long time the existence and interpretation have been discussed of the limits of the charge-to-mass ratio and of the dimensionless spin emerging from the general relativistic formulation of non-quantum self-gravitating objects with electric charge or intrinsic spin. These descriptions have been performed by using the relativistic exact solutions of Kerr, Reissner-Nordström and Kerr-Newman. In the case of black holes, considered in Tables 1, 2, 3 and 4, the situation is very clear. For negatively charged elementary particles, $\epsilon < 0$ (with attractive force $Q\epsilon < 0$) the region of circular motion is bounded from below by the photon's circular orbit. The situation is definitely complicated for particles with small positive charges, $\epsilon \in]0, 1[$, where an articulated structure, determined by the new limiting radius r_l , appears. The role of the radius $r_* = Q^2/M$ for zero angular momentum particles (ZAMPs) in BH geometries and $r_{\star} \equiv Q^2/2M$ for **ZAMPs** in **NS** spacetimes are thoroughly considered, leading to a generalization with radius $r_s^+(Q)$. It is interesting to note that r_* corresponds to the value of the classical radius of an electric charge.⁵ However, this proves that high negative charges (attractive interaction) have some similarities with small charges $\epsilon \in]0, 1[$ with repulsive force ($\epsilon Q/M < 1$). The repulsive case, however, $Q\epsilon > 0$, shows a richer classification of possible cases as ϵ increases (see Tables 2 and 3). From the rich struc-

ture of the cases shown in Table 3, we point out the presence of particular limiting values for black holes, namely $Q/M|_{\text{lim}} \in (1/2, \sqrt{13}/5, \sqrt{2/3})$, and for charged particles, namely $\epsilon|_{\lim} \in (1, 2, M/Q, \epsilon_n(Q), \tilde{\epsilon}(Q))$. However, Table 4 clearly shows that $\epsilon = 1$ and $\epsilon = 2$ are particularly important limiting particle charges. Naked singularities, on the other hand, must be classified as weak $(Q/M < \sqrt{9/8})$ or strong $(Q/M > \sqrt{9/8})$ compact objects. We recognize four classes for the charge parameters with limiting values $Q/M|_{\text{lim}} \in (1, 5/(2\sqrt{6}), 3\sqrt{6}/7, \sqrt{9/8}),$ and different values for the particle charge, for instance, $\epsilon_{lim} = M/Q.6$ These results are important in the characterization of interactions between self-gravitating charged objects and charged particles, particularly for parameters close to the limiting values pointed out here. Further limits have been studied, for example, in [5]. In [6], some limiting values have been found in the context of Keplerian accretion in braneworld Kerr-Newman spacetimes. In particular, in the limit of RN-solutions, the parameter values $Q/M = \sqrt{5/4}$ and $Q/M = \sqrt{9/8}$ have already been identified.

More generally, these studies can also be applied in the investigation of the coupling between gravitational and electromagnetic waves, which is a well-known feature of this geometry, and of the role of the electric charge in the gravitational collapse. Indeed, the Reissner-Nordström metric is a static electrovacuum, spherically symmetric exact solution of Einstein-Maxwell equations with a radial electric field. This metric can also be interpreted as describing the exterior gravitational and electromagnetic fields of a static, expanding or collapsing, or oscillating spherically symmetric, electrically charged body. Stability and instability of Reissner-Nordström black holes and, particularly, the extreme case are investigated, for example, in [43–46] and in [47,50,51]. Quasinormal modes of nearly extreme Reissner-Nordström black holes are studied in [48]. The investigation of this solution still leaves open the problem of finding a precise astrophysical situation in which the metric is of considerable relevance. Indeed, it is usually assumed that, if formed, a highly charged object, such as a black hole with $(Q/M \in]0, 1[)$, would in short time be neutralized by some matter-field environments (see, for instance, [49]). Despite this, the interest in the Reissner-Nordström solution is still huge. For instance, several applications have been found also as an

⁶ A similar limit, present also in the analysis of the **BH** regimes, has been found with respect to the angular momentum and rotational frequency for an orbiting particle in different regions of the Kerr geometry. In this case, the correspondence is between the charge and the spin of the central source, namely, a limiting value of $\approx M/a$ [4,40–42].



⁵ We note that $r_s = 2GM/c^2$ is the Schwarzschild radius $r_Q^2 = Q^2G/4\pi\epsilon_0c^4$ is the scale radius corresponding to the central mass M with an electric charge Q, where G the gravitational constant and $(4\pi\epsilon_0)^{-1}$ is the Coulomb constant (ϵ_0 is here the electric permittivity).

206 Page 12 of 18 Eur. Phys. J. C (2017) 77:206

extension in super-symmetric analysis and super-string theories [50-52], where it is considered even as a general relativistic (non-quantum) model of charged elementary particles ($\epsilon \geq \pm 1$). The **RN** metric has also been considered for a number of stellar objects as a limiting electrovacuum solution determined by matching an interior solution with an exterior naked singularity. The interior solution can be a boson star [19], a solution with cosmological constant [54] or the class of astrophysical Tolman-Bayin solutions [53]. An interesting comparison of the results found here could be carried out by considering similarities with braneworld scenarios. Indeed, assuming a spherically symmetric metric induced on the 3-brane, the constrained effective gravitational field equations on the brane can be solved, giving NS and BH solutions with a braneworld parameter playing the role of a tidal charge (see [59,60]). Further applications may be found by considering the regular spacetimes related to non-linear electrodynamics solutions discussed in [9,61]. Furthermore, the role of the electric charge during the collapse of compact stars remains still to be fully understood [18,55,56]. In general, the study of collapsing stars permits to investigate the relationship between the gravitational and electromagnetic fields in a geometrized approach to unification where, for example, the electromagnetic wave gives rise to gravitational waves, constituting therefore one of the most intriguing aspects of the possible conversion of electromagnetic energy into gravitational energy and vice versa. This is a very remarkably feature of the coupling between the electromagnetic and gravitational perturbations [30, 31, 57, 58].

We expect that future analysis in these directions can place more precisely in this context the parameter limits for the central source and the charged particles; these additional analysis could give a clear explanation of the existence and role of these limits.

Acknowledgements One of us (DP) acknowledges support from a Junior GACR Grant of the Czech Science Foundation No. 16-03564Y. DP also gratefully acknowledges financial support from the Blanceflor Boncompagni-Ludovisi née Bildt Foundation in the first part of this work. This work has been supported by the UNAM-DGAPA-PAPIIT, Grant No. IN111617.

Open Access This article is distributed under the terms of the Creative Commons Attribution 4.0 International License (http://creativecommons.org/licenses/by/4.0/), which permits unrestricted use, distribution, and reproduction in any medium, provided you give appropriate credit to the original author(s) and the source, provide a link to the Creative Commons license, and indicate if changes were made. Funded by SCOAP³.

Appendix A: Behavior of the angular momentum and energy of positive test charges

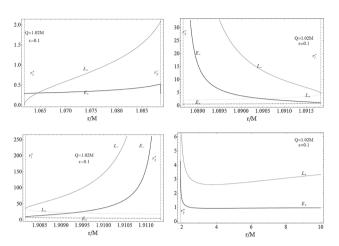


Fig. 6 Class: $M < Q \le 5/(2\sqrt{6})M$ and $0 < \epsilon \le \widetilde{\epsilon}_-$. Parameter choice is as follows: Q = 1.02M and $\epsilon = 0.1$. Then $\widetilde{\epsilon}_- = 0.215376$, $r_s^+ = 1.06185M$, $r_\gamma^- = 1.08866M$, $r_\gamma^+ = 1.91134M$, $r_l^- = 1.09183M$, and $r_l^+ = 1.90817M$. Circular orbits exist with angular momentum $L = L^-$ (gray curve) and energy $E = E^-$ (black curve) in $r_s^+ < r < r_\gamma^-$; L = 0 at $r = r_s^+$ (upper left plot); $L = L_\pm$ in $r_\gamma^- < r \le r_l^-$ (upper right plot) and in $r_l^+ \le r < r_\gamma^+$ (bottom left plot); $L = L^+$ is represented by a gray dotted curve and the energy E_+ by a black dashed curve

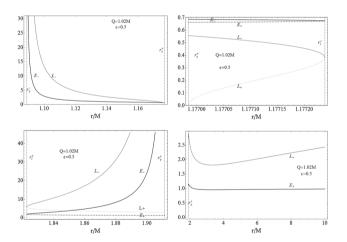


Fig. 7 Class: $M < Q \le 5/(2\sqrt{6})M$ and $\widetilde{\epsilon}_- < \epsilon < \widetilde{\epsilon}_-$. Parameter choice is as follows: Q = 1.02M and $\epsilon = 0.5$. Then $\widetilde{\epsilon}_- = 0.215376$, $\widetilde{\epsilon}_- = 0.564915$, $r_s^+ = 1.17698M$, $r_\gamma^- = 1.08866M$, $r_\gamma^+ = 1.91134M$, $r_l^- = 1.17724M$, and $r_l^+ = 1.82276M$. Circular orbits exist with angular momentum $L = L_+$ (gray curve) and energy $E = E_+$ (black curve) in $r_\gamma^- < r < r_s^+$ (upper left plot); $L = L_\pm$ in $r_s^+ \le r < r_l^-$ (upper right plot) and $r_l^+ \le r < r_\gamma^+$ (bottom left plot); $L = L^-$ in $r \ge r_\gamma^+$ (bottom right plot). The angular momentum L^- (gray dotted curve) and the energy E^- (black dashed curve) are also plotted



Eur. Phys. J. C (2017) 77:206 Page 13 of 18 206

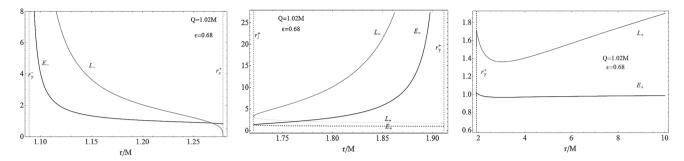


Fig. 8 Class: $M < Q \le 5/(2\sqrt{6})M$ and $\widetilde{\epsilon}_{-} \le \epsilon \le \widetilde{\epsilon}_{+}$. Parameter choice is as follows: Q = 1.02M and $\epsilon = 0.68$. Then $\widetilde{\epsilon}_{-} = 0.564915$, $\widetilde{\epsilon}_{+} = 0.697649 \, r_{s}^{+} = 1.27878M$, $r_{\gamma}^{-} = 1.08866M$, $r_{\gamma}^{+} = 1.91134M$, $r_{l}^{-} = 1.2788M$ and $r_{l}^{+} = 1.7212M$. Circular orbits exist with angular

momentum $L=L_+$ (gray curve) and energy $E=E_+$ (black curve) in $r_\gamma^- < r < r_s^+$ (left plot); L=0 at $r=r_s^+$; $L=L_\pm$ in $r_l^+ \le r < r_\gamma^+$ (center plot); $L=L^-$ in $r \ge r_\gamma^+$ (right plot)

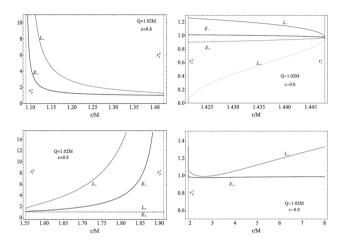


Fig. 9 Class: $M < Q \le 5/(2\sqrt{6})M$ and $\widetilde{\epsilon}_+ < \epsilon \le \epsilon_l$. Parameter choice is as follows: Q = 1.02M and $\epsilon = 0.8$. Then $\epsilon_l = 0.806548$, $\widetilde{\epsilon}_+ = 0.697649$, $r_s^+ = 1.42131M$, $r_\gamma^- = 1.08866M$, $r_\gamma^+ = 1.91134M$, $r_l^- = 1.44769M$, and $r_l^+ = 1.55231M$. Circular orbits exist with angular momentum $L = L_+$ (gray curves) and energy $E = E_+$ (black curves) in $r_\gamma^- < r < r_s^+$ (upper left plot); $L = L_\pm$ in $r_s^+ \le r < r_l^-$ (upper right plot) and $r_l^+ \le r < r_\gamma^+$ (bottom left plot); $L = L^-$ in $r \ge r_\gamma^+$ (bottom right plot)

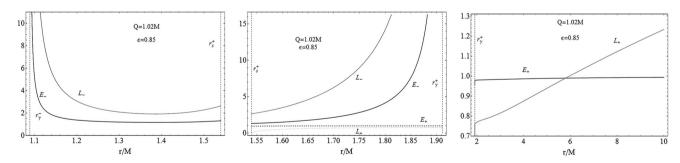


Fig. 10 Class: $M < Q \le 5/(2\sqrt{6})M$ and $\epsilon_l < \epsilon < \widetilde{\epsilon}_+$. Parameter choice is as follows: Q = 1.02M and $\epsilon = 0.85$. Then $\epsilon_l = 0.806548$, $\widetilde{\epsilon}_+ = 0.914942$, $r_s^+ = 1.53979M$, $r_\gamma^- = 1.08866M$, and $r_\gamma^+ = 1.91134M$. Circular orbits exist with angular momentum $L = L_+$

(gray curves) and energy $E = E_+$ (black curves) in $r_\gamma^- < r < r_s^+$ (left plot); $L = L_\pm$ in $r_s^+ \le r < r_\gamma^+$ (center plot); and $L = L^-$ in $r \ge r_\gamma^+$ (right plot)



206 Page 14 of 18 Eur. Phys. J. C (2017) 77:206

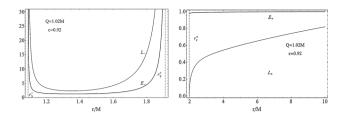


Fig. 11 Class: $M < Q \le 5/(2\sqrt{6})M$ and $\widetilde{\epsilon}_+ \le \epsilon < M/Q$. Parameter choice is as follows: Q = 1.02M and $\epsilon = 0.92$. Then $\widetilde{\epsilon}_+ = 0.914942$, M/Q = 0.980392, $r_s^+ = 1.96981M$, $r_\gamma^- = 1.08866M$, and $r_\gamma^+ = 1.91134M$. Circular orbits exist with angular momentum $L = L_+$ (gray curves) and energy $E = E_+$ (black curves) in $r_\gamma^- < r < r_\gamma^+$ (left plot) and $L = L^-$ in $r > r_s^+$ (right plot)

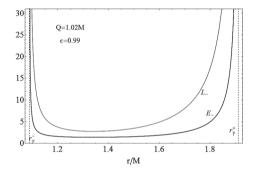


Fig. 12 Class: $M < Q \le 5/(2\sqrt{6})M$ and $M/Q \le \epsilon < 1$. Parameter choice is as follows: Q = 1.02M and $\epsilon = 0.99$. Then $\widetilde{\epsilon}_+ = 0.914942$, $r_s^+ = 0.431596M$, $r_\gamma^- = 1.08866M$, and $r_\gamma^+ = 1.91134M$. Circular orbits exist with angular momentum $L = L_+$ (gray curve) and energy $E = E_+$ (black curve) in $r_\gamma^- < r < r_\gamma^+$

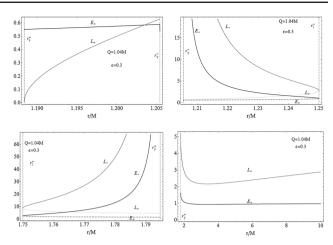


Fig. 13 Class: $5/(2\sqrt{6})M < Q < (3\sqrt{6}/7)M$ and $0 < \epsilon < \frac{\epsilon}{\epsilon}$. Parameter choice is as follows: Q = 1.04M and $\epsilon = 0.3$. Then $\frac{\epsilon}{\epsilon} = 0.338294$, $r_s^+ = 1.18836M$, $r_\gamma^- = 1.20538M$, $r_\gamma^+ = 1.79462M$, $r_l^- = 1.25007M$, and $r_l^+ = 1.74993M$. Circular orbits exist with angular momentum $L = L^-$ (gray curves) and energy $E = E^-$ (black curves) in $r_s^+ < r \le r_\gamma^-$ (upper left plot); L = 0 at $r = r_s^+$; $L = L_\pm$ in $r_\gamma^- < r \le r_l^-$ (upper right plot) and $r_l^+ \le r < r_\gamma^+$ (bottom left plot); $L = L^-$ in $r \ge r_\gamma^+$ (bottom right plot)

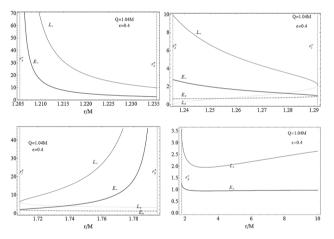


Fig. 14 Class: $5/(2\sqrt{6})M < Q < (3\sqrt{6}/7)M$ and $\widetilde{\epsilon}_- < \epsilon < \epsilon_l$. Parameter choice is as follows: Q = 1.04M and $\epsilon = 0.4$. Then $\widetilde{\epsilon}_- = 0.338294$, $\epsilon_l = 0.566574$, $r_s^+ = 1.23565M$, $r_\gamma^- = 1.20538M$, $r_\gamma^+ = 1.79462M$, $r_l^- = 1.29135M$, and $r_l^+ = 1.70865M$. Circular orbits exist with angular momentum $L = L_+$ (gray curve) and energy $E = E_+$ (black curve) in $r_\gamma^- < r < r_s^+$ (upper left plot); L = 0 at $r = r_s^+$; $L = L_\pm$ in $r_s^+ < r < r_l^-$ (upper right plot) and $r_l^+ \le r < r_\gamma^+$ (bottom left plot); $L = L^-$ in $r \ge r_\gamma^+$ (bottom right plot)



Eur. Phys. J. C (2017) 77:206 Page 15 of 18 206

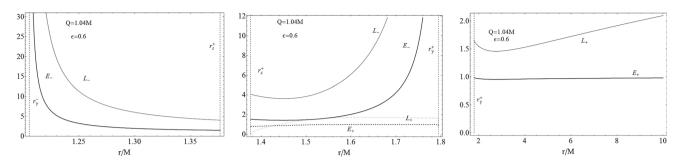


Fig. 15 Class: $5/(2\sqrt{6})M < Q < (3\sqrt{6}/7)M$ and $\epsilon_l \le \epsilon \le \frac{\approx}{\epsilon_+}$. Parameter choice is as follows: Q = 1.04M and $\epsilon = 0.6$. Then $\tilde{\epsilon}_+ = 0.811927$ and $\epsilon_l = 0.566574$, $r_s^+ = 1.37651M$, $r_\gamma^- = 1.20538M$, and $r_\gamma^+ = 1.79462M$. Circular orbits exist with angular momentum $L = L_+$

(gray curve) and energy $E = E_+$ (black curve) in $r_{\gamma}^- < r < r_s^+$ (left plot); $l = L_{\pm}$ in $r_s^+ \le r < r_{\gamma}^+$ (center plot); and $L = L^-$ in $r \ge r_{\gamma}^+$ (right plot)

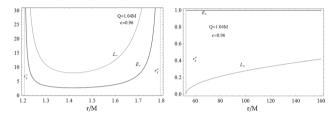


Fig. 16 Class: $5/(2\sqrt{6})M < Q < (3\sqrt{6}/7)M$ and $\widetilde{\epsilon}_+ \le \epsilon < M/Q$. Parameter choice is as follows: Q = 1.04M and $\epsilon = 0.96$. Then $\widetilde{\epsilon}_+ = 0.811927$, M/Q = 0.961538 $r_s^+ = 52.4944M$, $r_\gamma^- = 1.20538M$, and $r_\gamma^+ = 1.79462M$. Circular orbits exist with angular momentum $L = L_+$ (gray curve) and energy $E = E_+$ (black curve) in $r_\gamma^- < r < r_\gamma^+$ (left plot) and $L = L^-$ in $r > r_s^+$; L = 0 at $r = r_s^+$ (right plot)

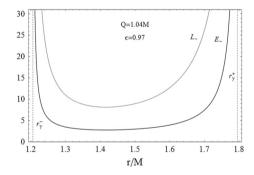


Fig. 17 Class: $5/(2\sqrt{6})M < Q < (3\sqrt{6}/7)M$ and $M/Q \le \epsilon < 1$. Parameter choice is as follows: Q = 1.04M and $\epsilon = 0.97$, Then $\widetilde{\epsilon}_+ = 0.866828$, M/Q = 0.961538, $r_\gamma^- = 1.20538M$, and $r_\gamma^+ = 1.79462M$. Circular orbits exist with $L = L_+$ (gray curve) and $E = E_+$ (black curve) in $r_\gamma^- < r < r_\gamma^+$

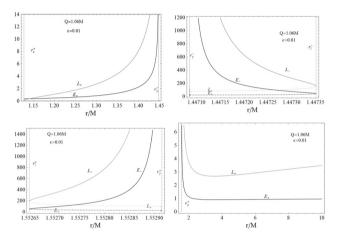


Fig. 18 Class: $(3\sqrt{6}/7)M \le Q \le \sqrt{9/8}M$ and $0 < \epsilon \le \epsilon_l$ Parameter choice is as follows: Q = 1.06M and $\epsilon = 0.01$. Then $\epsilon_l = 0.0998397$, $r_s^+ = 1.12756M$, $r_\gamma^- = 1.44708M$, $r_\gamma^+ = 1.55292M$ $r_l^- = 1.44735M$, and $r_l^+ = 1.55265M$. Circular orbits exist with angular momentum $L = L^-$ (gray curve) and energy $E = E^-$ (black curve) in $r_\gamma^- \le r \le r_l^-$; L = 0 at $r = r_s^+$ (upper left plot); $L = L_\pm$ in $r_s^+ < r < r_l^-$ (upper right plot) and $r_l^+ \le r < r_\gamma^+$ (bottom left plot); $L = L^-$ in $r \ge r_\gamma^+$ (bottom right plot)



206 Page 16 of 18 Eur. Phys. J. C (2017) 77:206

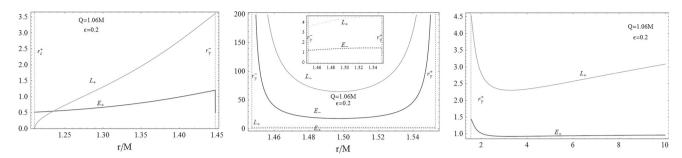


Fig. 19 Class: $(3\sqrt{6}/7)M \leq Q \leq \sqrt{9/8}M$ and $\epsilon_l < \epsilon \leq \frac{\epsilon}{\epsilon}$. Parameter choice is as follows: Q = 1.06M and $\epsilon = 0.2$. Then $\epsilon_l = 0.0998397, \frac{\epsilon}{\epsilon} = 0.536564, r_s^+ = 1.21047M, r_\gamma^- = 1.44708M$, and $r_\gamma^+ = 1.55292M$. Circular orbits exist with angular momen-

tum $L=L^-$ (gray curve) and energy $E=E^-$ (black curve) in $r_s^+ < r < r_\gamma^-$; L=0 at $r=r_s^+$ (left plot); $L=L_\pm$ in $r_\gamma^- \le r < r_\gamma^+$ (center plot); and $L=L^-$ in $r \ge r_\gamma^+$ (right plot)

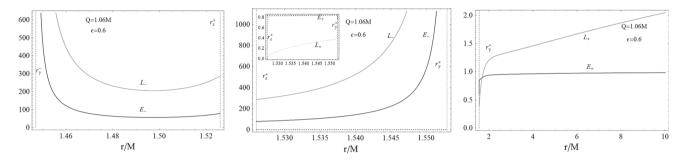


Fig. 20 Class: $(3\sqrt{6}/7)M \le Q \le \sqrt{9/8}M$ and $\widetilde{\epsilon}_- < \epsilon < \widetilde{\epsilon}_+$. Parameter choice is as follows: Q = 1.06M and $\epsilon = 0.6$. Then $\widetilde{\epsilon}_+ = 0.618133$, $\widetilde{\epsilon}_- = 0.536564$, $r_s^+ = 1.52596M$, $r_r^- = 1.44708M$, and $r_r^+ = 1.55292M$. Circular orbits exist with angular momen-

tum $L = L_+$ (gray curve) and energy $E = E_+$ (black curve) in $r_\gamma^- < r < r_s^+$ (left plot); $L = L_\pm$ in $r_s^+ \le r < r_\gamma^+$ (center plot); and $L = L^-$ in $r \ge r_\gamma^+$ (right plot)

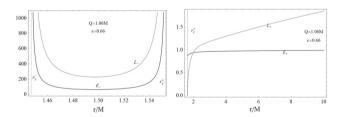


Fig. 21 Class: $(3\sqrt{6}/7)M \leq Q \leq \sqrt{9/8}M$ and $\widetilde{\epsilon}_+ \leq \epsilon < M/Q$. choice is as follows: Q=1.06M and $\epsilon=0.66$. Then $\widetilde{\epsilon}_+=0.618133$, M/Q=0.943396 $r_s^+=1.62572M$, $r_\gamma^-=1.44708$, M, and $r_\gamma^+=1.55292M$. Circular orbits exist with angular momentum $L=L_+$ (gray curve) and energy $E=E_+$ (black curve) in $r_\gamma^- < r < r_\gamma^+$ (left plot) and $L=L^-$ in $r>r_s^+$; L=0 at $r=r_s^+$ (right plot)

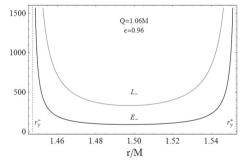


Fig. 22 Class: $(3\sqrt{6}/7)M \le Q \le \sqrt{9/8}M$ and $M/Q \le \epsilon < 1$. Parameter choice is as follows: Q = 1.06M and $\epsilon = 0.96$. Then M/Q = 0.943396, $r_{\gamma}^- = 1.44708$, M and $r_{\gamma}^+ = 1.55292M$. Circular orbits exist with angular momentum $L = L_+$ (gray curve) and energy $E = E_+$ (black curve) in $r_{\gamma}^- < r < r_{\gamma}^+$



Eur. Phys. J. C (2017) 77:206 Page 17 of 18 206

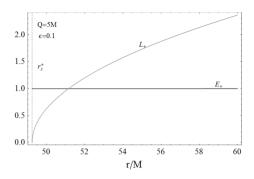


Fig. 23 Class: $0 < \epsilon < M/Q$ and $Q > \sqrt{9/8}M$. Parameter choice is as follows: Q = 5M and $\epsilon = 0.1$. Then M/Q = 0.2 and $r_s^+ = 49.2481M$. Circular orbits exist with angular momentum $L = L^-$ (gray curve) and energy $E = E^-$ (black curve) in $r > r_s^+$ and L = 0 at $r = r_s^+$

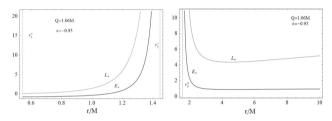


Fig. 24 Class: $M < Q \le \sqrt{9/8}M$ and $-1 < \epsilon < -M/Q$. Parameter choice is as follows: Q = 1.06M and $\epsilon = -0.95$. Then $r_s^+ = 0.542901M$, $r_\gamma^- = 1.44708M$, and $r_\gamma^+ = 1.55292M$. Circular orbits exist with angular momentum $L = L_+$ (gray curve) and energy $E = E_+$ (black curve) in $r_s^+ < r < r_\gamma^-$ (left plot) and in $r > r_\gamma^+$ for (right plot). For $r = r_s^+$, L = 0

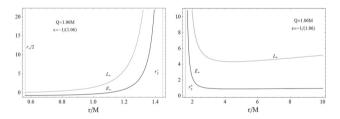


Fig. 25 Class: $M < Q \le \sqrt{9/8}M$ and $\epsilon = -M/Q$. Parameter choice is as follows: Q = 1.06M. Then $Q^2/(2M) = 0.5618M$, $r_\gamma^- = 1.44708M$ and $r_\gamma^+ = 1.55292M$. Circular orbits exist with angular momentum $L = L_+$ (gray curve) and energy $E = E_+$ (black curve) in $Q^2/(2M) < r < r_\gamma^-$ (left plot) and in $r > r_\gamma^+$ (right plot). For $r = Q^2/(2M)$, L = 0

Appendix B: Behavior of the angular momentum and energy of negative test charges

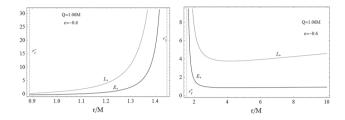


Fig. 26 Class: $M < Q \le \sqrt{9/8}M$ and $-M/Q < \epsilon < 0$. Parameter choice is as follows: Q = 1.06M and $\epsilon = -0.6$. Then M/Q = 0.943396, $r_{\gamma}^- = 1.44708M$, $r_{\gamma}^+ = 1.55292M$, and $r_{s}^- = 0.889152M$. Circular orbits exist with angular momentum $L = L_{+}$ (gray curve) and energy $E = E_{+}$ (black curve) in $r_{s}^- < r < r_{\gamma}^-$ (left plot) and in $r > r_{\gamma}^+$ (right plot). For $r = r_{s}^-$, L = 0

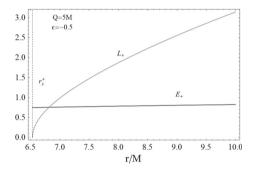


Fig. 27 Class: $Q > \sqrt{9/8}M$ and $-1 < \epsilon < -M/Q$. Parameter choice is as follows: Q = 5M and $\epsilon = -0.5$. Then M/Q = 0.2, $r_s^+ = 6.5301M$. Circular orbits exist with angular momentum $L = L_+$ (gray curve) and energy $E = E_+$ (black curve) in $r > r_s^+$. For $r = r_s^+$, L = 0

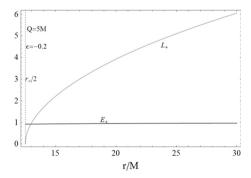


Fig. 28 Class: $Q > \sqrt{9/8}M$ and $\epsilon = -M/Q$. Parameter choice is as follows: Q = 5M and $\epsilon = -0.2$. Then $r_s^+ = 16M$. Circular orbits exist with angular momentum $L = L_+$ (gray curve) and energy $E = E_+$ (black curve) in the region $r > Q^2/(2M)$. For $r = Q^2/(2M)$, L = 0



206 Page 18 of 18 Eur. Phys. J. C (2017) 77:206

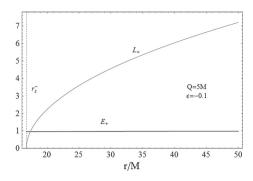


Fig. 29 Class: $Q > \sqrt{9/8}M$ and $-M/Q < \epsilon < 0$. Parameter choice is as follows: Q = 5M and $\epsilon = -0.1$. Then $r_s^- = 16.7519M$. Circular orbits exist with angular momentum $L = L_+$ (gray curve) and energy $E = E_+$ (black curve) in $r > r_s^-$. For $r = r_s^-$, L = 0

References

- 1. R. Ruffini, On the Energetics of Black Holes, Le Astres Occlus (Les Houches) (1972)
- 2. N.A. Sharp, Gen. Relativ. Grav. 10, 659 (1979)
- 3. V.P. Frolov, I.D. Novikov, *Black hole physics, basic concepts and new developments* (Springer, Berlin, 1998)
- D. Pugliese, H. Quevedo, R. Ruffini, Phys. Rev. D 88(2), 024042 (2013)
- 5. A. F. Zakharov, Phys. Rev. D 90(6), 062007 (2014)
- 6. M. Blaschke, Z. Stuchlík, Phys. Rev. D 94(8), 086006 (2016)
- J. Kovar, P. Slany, C. Cremaschini, Z. Stuchlik, V. Karas, A. Trova, Phys. Rev. D 90(4), 044029 (2014)
- B. Toshmatov, A. Abdujabbarov, B. Ahmedov, Z. Stuchlík, Astrophys. Space Sci. 357(1), 41 (2015)
- 9. Z. Stuchlik, J. Schee, Int. J. Mod. Phys. D 24(02), 1550020 (2014)
- 10. S. Beheshti, E. Gasperin, Phys. Rev. D **94**(2), 024015 (2016)
- 11. Z. Stuchlik, M. Kolos, Eur. Phys. J. C 76(1), 32 (2016)
- A. Tursunov, Z. Stuchlik, M. Kolos, Phys. Rev. D 93(8), 084012 (2016)
- J. Kovar, P. Slany, C. Cremaschini, Z. Stuchlik, V. Karas, A. Trova, Phys. Rev. D 93(12), 124055 (2016)
- D. Pugliese, G. Montani, M.G. Bernardini, Mon. Not. R. Astron. Soc. 428(2), 952 (2013)
- 15. D. Pugliese, Z. Stuchlík, Astrophys. J. Suppl. 221, 25 (2015)
- 16. M.A. Abramowicz, P.C. Fragile, Living Rev. Relativ. 16, 1 (2013)
- 17. D. Pugliese, J.A.V. Kroon, Gen. Rel. Grav. 44, 2785 (2012)
- 18. D. Pugliese, J.A. Valiente Kroon, Gen. Rel. Grav. **48**(6), 74 (2016)
- 19. D. Pugliese, H. Quevedo, J.A. Rueda, R. Ruffini, Phys. Rev. D **88**, 024053 (2013)
- R. Belvedere, D. Pugliese, J.A. Rueda, R. Ruffini, S.S. Xue, Nucl. Phys. A 883, 1 (2012)
- D. Pugliese, H. Quevedo, R. Ruffini, Phys. Rev. D 83, 104052 (2011)
- 22. P. Pradhan, P. Majumdar, Phys. Lett. A 375, 474 (2011)
- V.D. Gladush, M.V. Galadgyi, Gen. Rel. Grav. 43, 1347–1363 (2011)

- 24. P. S. Joshi *Gravitational Collapse and Spacetime Singularities* (Cambridge University Press, Cambridge) (2007)
- M. Patil, P.S. Joshi, M. Kimura, K. Nakao, Phys. Rev. D 86, 084023 (2012)
- V. Balek, J. Bicak, Z. Stuchlik, Bull. Astron. Inst. Czechosl. (Publishing House of the Czechoslovak Academy of Sciences) 40, 133–165 (1989)
- J. Bicak, V. Balek, Z. Stuchlik, Bull. Astron. Inst. Czechosl. (Publishing House of the Czechoslovak Academy of Sciences) 40(2), 65–92 (1989)
- 28. Z. Stuchlik, G. Bao, Gen. Rel. Grav. 24(9), 945-957 (1992)
- B. Giacomazzo, L. Rezzolla, N. Stergioulas, Phys. Rev. D 84, 024022 (2011)
- 30. J. Bicak, Lect. Notes Phys. **540**, 1 (2000)
- S. Chandrasekhar, The Mathematical Theory of Black Holes (Clarendon Press, Oxford/Oxford University Press, New York, 1983)
- 32. J. Levin, G. Perez-Giz, Phys. Rev. D. 77, 103005 (2008)
- 33. N. Bilic, PoS **P2GC**, 004 (2006)
- 34. D. Pugliese, H. Quevedo, R. Ruffini, Phys. Rev. D 83, 2 (2011)
- D. Pugliese, H. Quevedo, R. Ruffini, Circular motion in Reissner– Nordstróm spacetime (preprint). arXiv:1003.2687 [gr-qc] (2010)
- 36. K.S. Virbhadra, G.F.R. Ellis, Phys. Rev. D 65, 103004 (2002)
- 37. K.S. Virbhadra, C.R. Keeton, Phys. Rev. D 77, 124014 (2008)
- 38. M.P. Dabrowski, J. Osarczuk, Astrophys. Space Sci. 229, 139 (1995)
- 39. M.P. Dabrowski, I. Prochnicka, Phys. Rev. D 66, 043508 (2002)
- 40. D. Pugliese, H. Quevedo, Eur. Phys. J. C 75(5), 234 (2015)
- 41. D. Pugliese, H. Quevedo, Observers in Kerr spacetimes: the ergoregion on the equatorial plane, to be submitted
- D. Pugliese, H. Quevedo, R. Ruffini, Phys. Rev. D 84, 044030 (2011)
- 43. S. Aretakis, Ann. Henri Poincare 12, 1491 (2011)
- J. Lucietti, K. Murata, H.S. Reall, N. Tanahashi, JHEP 1303, 035 (2013)
- 45. S. Aretakis, Commun. Math. Phys. 307, 17 (2011)
- 46. S. Aretakis, arXiv:1006.0283 [math.AP]
- 47. S. Dain, G. Dotti, Class. Quant. Grav. 30, 055011 (2013)
- 48. N. Andersson, H. Onozawa, Phys. Rev. D 54, 7470 (1996)
- 49. V.E. Hubeny, Phys. Rev. D 59, 064013 (1999)
- 50. J. Bicak, Phys. Lett. A **64**, 279 (1977)
- 51. P. Hajicek, Nucl. Phys. B 185, 254 (1981)
- 52. P.C. Aichelburg, R. Guven, Phys. Rev. D 27, 456 (1983)
- 53. S. Ray, B. Das, Mon. Not. R. Astron. Soc. 349, 1331–1334 (2004)
- 54. Z. Stuchlik, S. Hledik, Acta Phys. Slovaca 52(5), 363-407 (2002)
- 55. D.G. Boulware, Phys. Rev. D 8, 2363 (1973)
- Ya.B. Zeldovich, I.D. Novikov, Relativistic Astrophysics 1: Stars and Relativity (The University of Chicago Press, Chicago, 1971)
- 57. J. Bicak, L. Dvorak, Phys. Rev. D 22, 2933 (1980)
- V. Cardoso, C.F.B. Macedo, P. Pani, V. Ferrari, JCAP 1605(05), 054 (2016)
- 59. J. Schee, Z. Stuchlik, Int. J. Mod. Phys. D 18, 983 (2009)
- 60. Z. Stuchlik, A. Kotrlova, Gen. Rel. Grav. 41, 1305 (2009)
- 61. J. Schee, Z. Stuchlik, JCAP 1506, 048 (2015)

