# Effects of power conservation, wireless coverage and cooperation on data dissemination among mobile devices

Maria Papadopouli Henning Schulzrinne Department of Computer Science Columbia University New York, NY10027

{maria,hgs}@cs.columbia.edu

#### ABSTRACT

This paper presents 7DS, a novel peer-to-peer data sharing system. 7DS is an architecture, a set of protocols and an implementation enabling the exchange of data among peers that are not necessarily connected to the Internet. Peers can be either mobile or stationary. It anticipates the information needs of users and fulfills them by searching for information among peers. We evaluate via extensive simulations the effectiveness of our system for data dissemination among mobile devices with a large number of user mobility scenarios. We model several general data dissemination approaches and investigate the effect of the wireless coverage range, 7DS host density, query interval and cooperation strategy among the mobile hosts. Using theory from random walks, random environments and diffusion of controlled processes, we model one of these data dissemination schemes and show that the analysis confirms the simulation results for this scheme.

#### 1. INTRODUCTION

As people access more information on-line, especially local and general news, traffic or weather reports, sports, maps, guide books, music and video files, games and handheld devices become more user friendly, access to information will become as important as voice communications for wireless roaming through metropolitan areas. We classify mobile information access methods into three main categories. The first approach provides "continuous" wireless Internet access; examples include CDPD, 3G wireless, 802.11 and twoway pagers. Currently, this access either have sparse coverage, low cost and high speed (802.11) or have major-citiesonly coverage and high cost (Metricom [20]) or have wider coverage, but extremely low rates and high costs (CDPD, RIM). The second approach provides information access via fixed (stationary) information servers or *infostations*. The

infostations are "information kiosks", for example, located at traffic lights, building entrances and airport lounges. Typically, an *infostation* is a server attached to a data repository and a wireless LAN. When a wireless device is in close proximity to an infostation, it can query the server and access the information. Both of these approaches need an infrastructure. If the wired infrastructure is low-bandwidth, they can be combined by having caches at the base stations. In that case, when the wireless device is within the wireless range of the servers, it can use the cache or the information server to access the data or directly the Internet via the base station. Given the exceedingly expensive license fees attained in recent government auctions of spectrum, the bandwidth expansion route is bound to be expensive. Similarly, the cost of tessellating a coverage area with a sufficient number of base stations or infostations coupled to the associated high speed wired infrastructure cost is prohibitive. Also, wireless devices are bound to become smaller and more pervasive and not only be carried by humans, but integrated into physical objects (such as cars, electrical appliances). It is unlikely that the density of base stations and infostations will keep pace, due to regulatory, environmental and cost barriers in deploying them. Thus, we focus on a third approach that does not need the support of any infrastructure (i.e., ad hoc), based on peer-to-peer data sharing among mobile, wireless devices. The devices are autonomous and not necessarily connected to the Internet. For the next few years, continuous connectivity to the Internet will not be available at low cost for mobile users roaming a metropolitan area.

In this paper we focus on the challenge of increasing the data availability to users roaming a metropolitan area that experience intermittent connectivity to the Internet. Two characteristics of the environment motivate our approach, namely the high spatial locality of information and the coexistence of a heterogeneous set of information providers and access methods. In an urban environment, such as part of Manhattan during rush hours, a platform of a train or an airport, a commercial center or a campus, we anticipate that the mobile user's access patterns will include high spatial locality of information (such as local and general news, sports, schedules) and also popular information (such as music files, video games). The high spatial locality of information is a result of the type of services we expect a mobile user will run, namely location-dependent and news services as well as collaborative applications. More important, we anticipate that there will be multiple wireless information access

<sup>\*</sup>This work was supported by the NSF CAREER award ANI-99-85325.

providers with servers not necessarily cooperating with each other or part of the same infrastructure. A system that is capable of transparently accessing different information providers based on the data and connection availability can increase the information availability of the users. We propose  $7DS^1$  as a system that complements the three mobile information access approaches we describe in the previous paragraph. It is an architecture and set of protocols enabling the exchange of data among peers that are not necessarily connected to the Internet. 7DS runs as an application and operates in two modes, namely prefetch and on-demand. In prefetch mode, it anticipates information needs of users. In on-demand mode, it searches for information among peers when the device failed to access the data via the Internet (e.g., the user tried to access a web site unsuccessfully). 7DS uses transparently different mobile access methods depending on the network availability. It runs on heterogeneous devices (with different capabilities) that are mobile or stationary. For example, a 7DS-enabled server can either be dual-homed device connected to the Internet or to a wired infrastructure of other servers or an autonomous server attached to a cache with an access to a wireless LAN. When 7DS runs on handheld devices (e.g., PDAs), it will use power conservation and collaboration methods different from the server's ones. We distinguish two principal interaction types, namely peer-to-peer (P-P) and server-to-client (S-C). In P-P, 7DS hosts are cooperative with each other. S-C schemes operate in a more asymmetric fashion: there are some cooperative hosts (e.g., 7DS servers) that respond to queries and non-cooperative, resource constrained clients (e.g., PDAs). 7DS nodes can collaborate by data sharing, forwarding messages (i.e., "rebroadcasting" queries and responses) or by caching popular data objects. For example, an autonomous 7DS server may monitor for frequently requested data, request them from other peers and cache the data locally to serve future queries. The information is typically web pages or any data elements of modest size.

In this new framework, we address some general questions related to the effect of wireless coverage range, density of devices, cooperation among the hosts and their power conservation strategy on data dissemination. For example, how fast does information spread in such setting if all nodes are cooperative with each other? How does it change when only a few nodes are cooperative (e.g., the 7DS-enabled servers)? What is the percentage of the nodes that acquire a data item over time? What is the average delay that a node experiences till it receives the data? How does the server-to-client compare to a peer-to-peer approach? How does the wireless coverage range, power conservation, density of devices and servers affect the data dissemination? The investigation of these issues can also give insight for the design of an wireless information infrastructure in a metropolitan area. It appears to be not amenable to an analytical solution except for simplified settings with respect to the node layout, mobility pattern and user interaction pattern. In addition, it

is difficult to perform actual experiments using the current testbed (primarily lack of a large number of mobile devices with wireless interfaces, and difficulty of "approximating" the user's social behaviour). To investigate these issues and also assess the efficiency of information dissemination via 7DS, we perform a simulation-based study. In addition to the simulations, we also present our initial analytical results using diffusion controlled processes theory. The simulations and analysis are not tied to 7DS, and provide more general results on data dissemination.

We would like to emphasize the differences of our approach and the setting we consider from that in related works. Ad hoc and sensor networks typically assume a relative high density of devices that results in a connected network (a host can access other hosts via multi-hop routing) [5, 27, 29, 9]. In particular, sensor networks are typically modeled as an infrastructure of high density short-range wireless devices, stationary and connected with each other and/or with a base station/controller. On the other hand, a 7DS network is rarely connected and the time taken for one 7DSnode to come in close proximity to another can be of the order of minutes. More important, ad hoc and sensor networks assume cooperative nodes with similar capabilities, part of the same infrastructure, that relay packets on behalf of other nodes. As we mentioned, in our setting, peers have different capabilities and cooperation strategy and they are not necessarily all cooperating with each other. Both in ad hoc and sensor networks the emphasis has been on routing protocols. In this study, we concentrate on single-hop multicast. 7DSacquires the data from other peers within its wireless coverage. Due to the highly dynamic environment and the type of information, 7DS does not try to establish more permanent caching or service discovery mechanisms. Instead we explore the transient aspect of information dissemination. Note that this setting is orthogonal to the service discovery in the wide area network. In the latter, typically, there is an infrastructure of cooperative servers that create indices to locate data based on the queries and the content of the underlying data sources of their local domain [6]. Finally, an extensive amount of work has been done in the context of infostations. They use a single server/multiple clients model in which the server broadcasts data items based on received queries. They mostly address issues related to efficient scheduling algorithms for the server broadcast that minimize the response delay and power consumption of mobile devices, and utilize efficiently the bandwidth of the broadcasting channel [15, 7, 3]. Section 5 discusses related work in greater detail.

In our simulations, we consider variations of the P-P and S-C schemes. We consider a simple power conservation mechanism that periodically enables the network interface. During the *on* interval 7DS hosts communicate with their peers. We also vary the wireless range of the network interfaces from 55 m to 230 m. We evaluate these approaches by measuring the percentage of hosts that acquire the data item until the end of the simulation. At the beginning of each experiment, only one 7DS host has the data item of interest and the remaining hosts are interested in this data item. We found that both the cooperation as well as the mobility of the cooperative nodes have great impact on data dissemination. For a region with the same density of hosts, P-P outperforms S-C with no cooperation among the mobile devices.

<sup>&</sup>lt;sup>1</sup> "7DS" stands for "Seven Degrees of Separation", a variation on the "Six Degrees of Separation" hypothesis, which states that any human knows any other by six acquaintances or relatives. There is an analogy with our system, particularly, with respect to data recipients and the device with the "original" copy. We have not explored if a similar hypothesis is true here.

For example, in P-P, in a setting of 15 hosts per km<sup>2</sup> with wireless range of 230 m, after 25 minutes, 99% of the users will acquire the data compared to just 42% of the users in the FIS (S-C mode with fixed server and no cooperation among the mobile devices). Even for a setting with only five hosts per km<sup>2</sup>, for the same average delay of 6 minutes, 85% of users will acquire the data using P-P (compared to 42% using FIS). For lower transmission power, P-P outperforms FIS by 20% to 70%. In the case of only five hosts, the two approaches differ by 3% to 43%, depending on the transmission power.

The contributions of this paper are

- 1. An overview of the design and implementation of 7DS, a novel system that enables information dissemination and sharing among mobile hosts in a peer-to-peer fashion.
- 2. An evaluation via extensive simulations of 7DS and the effects of the wireless coverage range, 7DS host density, query interval and cooperation strategy among the mobile hosts.
- 3. An analytical model for FIS using theory from random walks and environments and the kinetics of diffusioncontrolled processes. The analytical results on data dissemination are consistent with the simulation results for FIS.

The remainder of this paper is organized as follows. Section 2 gives an overview of the main components of 7DS. Section 3.1 describes in more detail the P-P and S-C models. Section 3.2 presents simulation results and Section 4 the modeling and analysis of FIS using kinetics of diffusion controlled processes. Finally, in Section 6, we summarize our conclusions and discuss directions for future work.

#### 2. SYSTEM ARCHITECTURE OVERVIEW

We assume that the mobile host has a network connection to access the Internet, e.g., via a wireless modem or a base station, and is also capable of communicating with other hosts via a wireless LAN (e.g., IEEE 802.11). 7DS runs as an application on mobile hosts and communicates with other 7DS participants via a wireless LAN. We focus on information access from the Internet that takes place by retrieving data objects identified by URLs. When such access fails (for example due to the loss of the Internet connection), 7DS tries to acquire the data from other 7DS peers. Figure 1 (a) illustrates how 7DS operates. Mobile host A tries to access a data object (e.g., web page). The local 7DS detects that the host has no connection to the Internet and tries to access the page from the peers in close proximity via the wireless LAN. Mobile host D has walked way and cannot listen the query. Both host B and C receive the query. Host C has a copy of the data in its cache and responds to A's query.

7DS uses three types of messages to communicate with other peers: queries, reports and advertisements. A query consists of a set of attributes with their values, such as the URL of the data object and the MAC address of the host that generated it. These two attributes, the URL of the

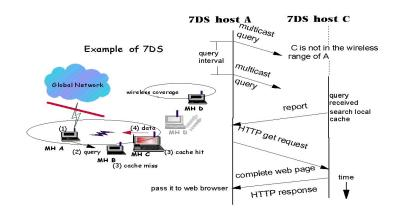


Figure 1: The arrows show the message exchange for the 7DS communication. The ellipse denotes the wireless coverage of each host, the shaded signal the wireless LAN and the non-shaded one the (lost) connectivity to the Internet.

data object and the MAC address, are also used as the query identifier. 7DS forms queries based on the URL of the data object it tries to acquire. 7DS maintains a query list, in which it also includes the URLs the system predicts the user will visit in the next few hours. 7DS multicasts these queries periodically via the wireless LAN to a predefined multicast group. 7DS uses different multicast groups for different queries/data items. It determines the appropriate group either by hashing the URL of the requested data item or using some application specific criteria. In order to conserve more power, a host may listen to a subset of these groups depending on the data objects it is willing to share. Both in the prototype and simulations, we consider singlehop multicast, using the "ad-hoc mode" of 802.11. When receiving a query, each 7DS peer searches the cache. If a host finds a match, it forms and broadcasts a report. The report is describing the relevant data. After a defined interval, 7DS selects from the received reports, the most relevant ones based on application-specific criteria and then it initiates an HTTP GET request.

The advertisements are application-specific messages that announce the presence of 7DS-enabled server. Power constrained devices use a "passive" mode for participating in the system. In particular, they participate only when the expectation for data availability is high, for example, when they receive an advertisement. A 7DS-enabled server broadcasts periodically such advertisements with a description of the information or application it supports. A 7DS with passive mode enabled host sends the query directly to the server, when it receives an advertisement. We call this *passive querying*, as opposed to *active querying* that takes place periodically until 7DS receives the data.

We use XML as the 7DS message format. 7DS extracts the metadata from the queries received from other peers and performs an attribute-matching search in its local cache. A report includes an identifier that matches the identifier of its corresponding query, and a data description field that contains the relevant information in the local cache of the

peer that responds. The report message also consists of some optional attributes with their values, such as the original URL, the time the object (of the data description field) was cached locally, time the original copy was created, its HTML title, size and format, the quality of the wireless transmission (using the signal-to-noise ratio value), the author, language, size and content type of the object. Some of this information is inherently provided by web objects, while others require adding additional (application-specific) meta information. 7DS either passes the received reports for display or issues an HTTP GET request automatically (via the web client) using the local URL of the selected report to receive the complete object. A miniature web server is running as a part of 7DS which services the HTTP GET requests. The primary information propagation is through the use of caching rather than reliable state maintenance. It is not a goal of the current prototype to resolve inconsistency among copies of a data object. 7DS peers may have several objects matching a single query.

7DS organizes and indexes the cache. Through a GUI, it provides the capability to the user to view, browse and manage the cache. In the current prototype, the content of the cache is displayed in a tree-like structure. We are extending it to support grouping of the cache content to predefined categories and searching tools using the meta-data attributes of the stored objects. The user can set the access permissions for files and directories in the cache and specify the objects to share with other peers. To protect the user privacy, the system only transmits reports or pages that corresponds to public available objects. 7DS can encrypt a private object before its transmission. Both the source and the destination are required to have PGP in order to encrypt (using the public key) and then decrypt (using the private key) the message, respectively. Alternatively, if the sender and receiver share a private key, they can use that, too.

The user can also explicitly add or remove files from the cache and pending queries. Periodically, 7DS removes expired objects, updates the index with these changes and also includes newly cached objects. Instead of deleting the expired objects, the system may try to prefetch them again transparently. Through the GUI, the user marks which pages need to be prefetched when they expire. When 7DS searches the cache to remove the expired objects, for each marked page, it forms a request and adds it in the query list.

7DS trades power for data only when the battery level is above a threshold. Via a battery monitor and a power management protocol, 7DS aims to adapt communication to reduce energy consumption during idle periods, when there is low expectation for data or collaboration and when the battery life is below a threshold. Generally, the prediction for data is a hard problem. In order to decide for the data availability, we currently use advertisements from the servers and the traffic in the network. 7DS periodically checks the battery level and adapts its collaboration accordingly. In particular, the system adapts its communication with other 7DS peers by tuning several "thresholds" in the battery level. For example, it may set three values of the battery: when the battery level is above the highest value, the system can fully collaborate. Within the highest and second highest value, the system only applies a partial participation in the system. Below the third value, the system stops participating in the 7DS network. Generally, the degree

of participation depends on the querying (active or passive, frequency interval) and type of collaboration (data sharing and forwarding support). 7DS is engaged entirely in the participation when it both actively and passively queries, and supports data sharing and forwarding. In a partial participation, it disables forwarding and switches from active to passive querying. The default setting is as follows: for battery level above 75%, 7DS uses data sharing and active querying, when it is within 50% to 75%, it switches to passive querying, and when the battery level falls bellow 50%, it stops participating in the system. The user can change this setting via a GUI.

In addition, when power conservation is enabled, the mobile host periodically turns off its wireless LAN interface. During the interval that the network interface is on, 7DS communicates with the other hosts by sending queries, forwarding or receiving reports or data. The mobile host broadcasts a query at each on interval till it receives the data. It is clear that the smaller the on interval, the more the power savings. However, with smaller intervals, the degradation of data dissemination is larger. To prevent this degradation of data dissemination and still conserve power, we support the synchronous mode. When synchronous mode is enabled. 7DS have synchronized the intervals their network interface is on. If there is a GPS receiver, it would get clocks synchronized to sub-microsecond level. Otherwise, the devices need to periodically synchronize their clocks, for example, querying other 7DS clients with GPS. Even in settings with high density of 7DS hosts there is sufficient bandwidth for the broadcast of the queries and reports. For example, even with very dense 7DS settings and small on interval, the total traffic due to the 7DS messages (i.e., queries, reports, advertisements) is relative low compare to the available bandwidth. Of course, the low traffic load does not necessarily mean low packet losses in the wireless environment. For example, typically the packet loss using the WaveLan is below 1%, except when a combination of attenuation and local scatter produced packet loss rates in the vicinity of 10% with a peak around 15% and packet corruption as high as 40%[26]. Notice that, in a setting as the one we consider (in terms of user speed, wireless coverage and query interval), the average time two hosts are in close proximity is high enough for 7DS to retransmit the query a number of times, so even with a high packet loss (e.g., 15%), the probability that the query will not be finally received from a host is low. However, retransmissions result in further power spendings. On the other hand, in very dense environments, we expect higher density of servers, so 7DS host may switch to passive querying and reduce the on interval further to utilize its battery more efficiently. In Section 3 we investigate the performance of a simple power conservation mode that periodically enables the network interface with equal on and off intervals (not necessarily synchronized among hosts). It is a part of future work to investigate the synchronous mode and provide a mechanism that would indicate the appropriate querying (e.g., active or passive) and collaboration based on data availability and cooperative users or servers in close proximity.

In summary, 7DS uses IP multicast for querying peers, HTTP for receiving the complete data and existing software for searching and indexing caches. An important feature of our

architecture is its easy deployment. The system displays both the reports as well as the complete data information using any browser. It is transparent to wired and wireless networks as well as to different information providers that participate in the system. Also, 7DS is flexible to support different applications and able to form queries and application-specific criteria for the selection of the appropriate cached copies as long these applications access the data by data object retrieval using URLs. Users only need to install the software and 7DS configures itself with minimal manual intervention; the system does not require any registration for data distribution. The system is resilient to failures and inconsistencies that occur in this dynamic environment. 7DS is resource aware and tries to utilize the constrained resources efficiently.

The prototype is written in Java and uses the Glimpse search engine [11]. We are in the process of implementing it on Windows CE. Details on the implementation can be found at [2].

# 3. PERFORMANCE EVALUATION

#### 3.1 System models and operation modes

7DS can operate in different modes that depend on the cooperation strategy among peers (data sharing, forwarding), power conservation and query mechanism (active, passive querving). To investigate its performance and in particular the effect of transmission power and the different modes of operation on data distribution, we evaluate P-P and S-C along with their variants. For simplicity, we refer to the 7DShosts in these schemes as nodes or peers and the 7DS host that has the data originally in the S-C schemes as server. In the P-P schemes, all nodes are mobile with active querying enabled. We simulate three variations on P-P, namely P, FW and NP. In P, peers share their data and have the power conservation enabled. In FW, in addition to data sharing and power conservation, peers have forwarding enabled. Upon the receipt of a query or data, 7DS peers rebroadcast it, if they have not rebroadcasted another message during the last 10 s. The last condition is a simple mechanism for preventing flooding in the network. In NP, peers perform data sharing but with no power conservation. We separate the S-C schemes into the "straight" S-C without any cooperation among clients (namely, FIS and MIS) and some hybrid ones with cooperative clients (namely FIS-NP, FIS-P and FIS-NDS). In FIS (MIS) mode, there is a fixed (mobile) host with the data that acts as a server. The remaining nodes (clients) are mobile, non cooperative with active querying enabled and without any power conservation mechanism. They receive data only from the server. FIS-P, FIS-NP and FIS-NDS are with passive querying enabled and fixed server. As we mentioned in Section 2, in passive querying mode, the server sends an advertisement every 10 sec. Hosts send queries upon the receipt of an advertisement. In FIS-P and FIS-NP, nodes have data sharing and forwarding enabled. FIS-P (FIS-NP) scheme has power conservation enabled (disabled). In FIS-NDS, peers do not share data (their cache), but only rebroadcast the 7DS messages they receive and have power conservation disabled.

Let us describe the main motivations for the comparisons we make in the remaining section. The P-P vs. straight S-C comparison is to understand the effect of the cooperation

Querying	Cooperation Strategy			
	No-	Forwarding	Sharing	Sharing +
	cooperation	only	only	forwarding
Active	MIS, FIS		P, NP	FW
Passive		FIS-NDS		FIS-P,
				FIS-NP

Table 1: Summary of the schemes with their querying mechanism.

Power conservation	P-P schemes	$S-C \ schemes$
Disabled	NP	FIS, MIS,
		FIS-NP, FIS-NDS
Enabled	P, FW	FIS-P

Table 2: Summary of the schemes with their power conservation mode.

among mobile peers. The P-P and MIS vs. FIS shows how mobility affects data dissemination. In particular, the MIS vs. FIS comparison focus exactly on the effect of server mobility on data dissemination. The comparisons between P and NP and P and FW illustrate the effect of the power conservation and forwarding, respectively, whereas the FIS-NDS vs. FIS-NP the contribution of the data sharing among peers at the presence of a server.

#### 3.2 Model assumptions

Nodes move in a 1000 m x 1000 m area according to the random waypoint mobility model [5]. This random walk-based model is frequently used for individual (pedestrian) movement [5, 27, 29]. The random waypoint breaks the movement of a mobile host into alternating motion and rest periods. Each mobile host starts from a different position and moves to a new randomly chosen destination. For each node, the initial and end point for each segment are distributed randomly across the area. Each node is moving to its destination with a constant speed uniformly selected from (0 m/s, 1.5 m/s). When a mobile host reaches its destination, it pauses for a fixed amount of time, then chooses a new destination and speed (as in the previous step) and continues moving.

The query interval consists of an *on* and *off* interval. The broadcast is scheduled at a random time selected from the on interval. In all scenarios with power conservation enabled and the on and off intervals are equal to half the query interval (not necessarily synchronized among hosts). In schemes with no power conservation, the off interval is equal to 0 and the on and query interval are the same. Table 2 summarize the schemes with their power conservation modes. The exchange of queries, reports and advertisements takes place during the on interval. Generally, the transmission of the complete data object (for example, web page) is scheduled separately. For example, the dataholder may select a time ("rendezvous point" in which the HTTP transmission takes place) and include it in the report message. At that time, both the querier and dataholder set their network interface on and the querier initiates the HTTP get request (as described in Section 2). In the simulations, we concentrate only on the exchange of 7DS queries, reports and advertisements. A cooperative dataholder responds to a query by sending the data item in the report. In this simulation

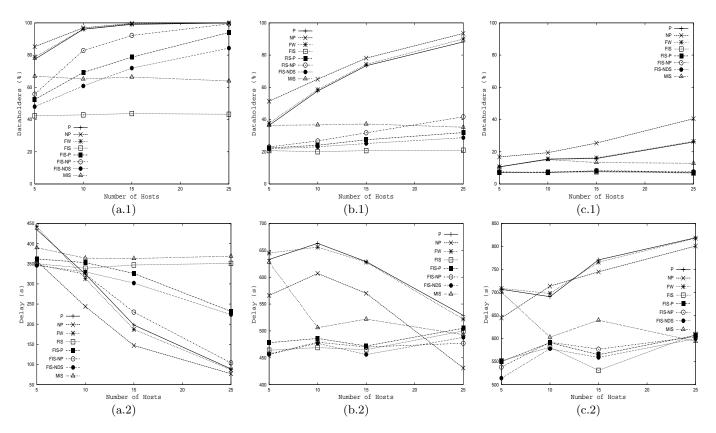


Figure 2: Percentage of dataholders and average delay after 25 minutes. Figures (a), (b) and (c) correspond to a high, medium and low transmission power, respectively. The query interval is 15 sec and hosts move in an area of 1km by 1km.

study, we assume one data object, and all hosts in the area are interested in this data item. When a host receives a report for this data item, it becomes dataholder. This simplification is reasonable in order to investigate the dominant parameters on data dissemination.

A scenario (file) "defines" the topology and movement of each host that participates in an experiment. We consider different number of hosts in the area. We would like to emphasize that this host density does not necessarily represent the total number of hosts in that area, but just indicates the popularity of the defined data object. By varying the density of hosts, we study how data items of different popularity disseminate in such environment. We speculate that in an urban environment such as Lower Manhattan, near the platform of the train or subway stop in a rush hour, there will be from four to 25 users that could be interested to get the local and general news using PDAs or other wireless devices. A density of 25 hosts per km<sup>2</sup> corresponds to very popular data whereas a density of five hosts per km<sup>2</sup> corresponds to a more typical data object [2]. We generate 300 different scenarios for different density values. In each of these scenarios, the mobility pattern of each host is created using the mobility pattern we described, except in the FIS-based schemes, that the server is stationary. We run simulations using these scenarios, for the different schemes of Table 1. The wireless LAN is modeled as an 802.11 network interface. We use the ns-2 simulator [10] with the mobility and wireless extensions [1]. We consider transmission powers of 281.8 mW (high),  $\frac{281.8}{2^4}\,\mathrm{mW}$  (medium) and  $\frac{281.8}{2^8}\,\mathrm{mW}$ 

Parameter	Value
Pause time	$50 \sec$
Mobile user speed	(0,1.5)  m/sec
server advertisement interval	$10 \sec$
Forward message interval	$10 \sec$
Total simulation time	25 minutes

(low). Assuming the two-ray ground reflection model these transmission powers correspond to ranges of approximately 230 m, 115 m and 57.5 m, respectively. Considering the simulation results on these ranges, we can speculate for the performance of 7DS with lower transmission power. We do not deal with very low power transmissions (such as of Bluetooth devices) that correspond to less than ten meters. In these simulation sets, we concentrate on pedestrian users in an open campus, platform, or metropolitan area. After all, data sharing among low power devices is more likely to occur in a different setting, such as an office environment, where the mobility pattern appear to be deterministic and all wireless devices tend to cluster together.

We evaluate the effectiveness of our approaches, by computing the percentage of nodes that acquire the information after a period of time. In the percentage we do not include the node that has the data at the beginning of the simulation. We also compute the average delay until a mobile host receives the information from the time it sends the first query. We run the 300 generated scenarios for each test and

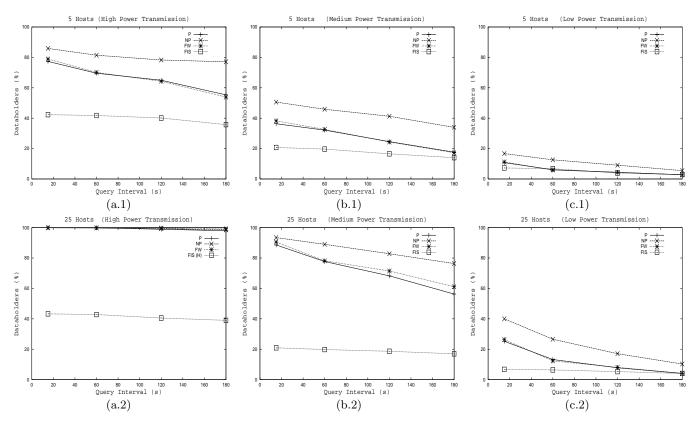


Figure 3: Percentage of data holders as a function of the query interval. The first and second row correspond to scenarios with 5 hosts per  $\text{km}^2$  and 25 hosts per  $\text{km}^2$ , respectively and Figures (a), (b) and (c) correspond to a high, medium and low transmission power, respectively.

computed the average of the percentage of hosts that become data holders by the end of each test. The simulation time is 25 minutes. The 95% confidence interval for the average percentage of data holders is within 0-11% of the computed average, with the variance tending to be higher for low host density.

Figures 2(a.1), (b.1), and (c.1) show the percentage of dataholders as a function of the number of hosts for P-P and S-C schemes. In this set of simulations, the query interval is 15 sec. For high transmission power, as in Figure 2(a.1), 7DS proves to be an effective data dissemination tool. Even when the network is sparse, 77% of the users will acquire the data during the 25 minutes of the experiment. For networks with ten or more hosts, more than 96% of the users will acquire the data during the 25 minutes. For host densities of 25 hosts per  $\mathrm{km}^2$ , the probability of acquiring the data is very close to 100%. For a setting with only five hosts per km<sup>2</sup>, for the same average delay of 6 minutes (Figure 2 (a.2)), 85% of users will acquire the data using NP (compared to 42% using FIS). The P-P vs. FIS comparison illustrates the effect of data sharing among mobile peers. In Figure 2(a.1), in a setting of 25 hosts, NP, P and FW outperform FIS by 55%. In particular, in P-P, 99.9% of hosts will acquire the data after 25 minutes, compare to 42% of the users in the FIS. For lower transmission powers, P-P outperforms FIS by 20% to 70% (Figures 2(b.1),(c.1)). As it appears in Figures 2(a.1), (b.1), and (c.1), the transmission power has a dominant effect on peer-to-peer data sharing. The difference of P, NP, and FW from FIS-P and FIS-NP is relative small in the cases of dense networks with high transmission power or sparse networks and low transmission power. Whereas, in the other cases, it becomes more prominent. For sparse networks with high transmission power P-P outperforms FIS by 33%. This difference is reduced to 27% and 9%, for medium and low transmission power, respectively. For dense networks, their difference reaches 55% and 33% for medium and low transmission power, respectively.

Comparing P and FW, in Figures 2(a.1), (b.1), and (c.1), notice that forwarding (in addition to data sharing) does not result in any further performance improvements. This is due to the low probability that a case as the following occurs: There is a querier A and a dataholder C that cannot listen to each other, and a third host B that can communicate with both and forward data. Moreover, A will not acquire the data directly from a dataholder till the end of the test. We would like to emphasize that this is true also for smaller simulation times, starting from 150 sec (just a few seconds after the hosts start querying). Comparing FIS-NP and FIS-NDS, for networks of ten or more hosts, data sharing results in an improvement of 15-22%, 2-13% for high and medium transmission power, respectively and has no effect for low transmission power. So, there are no substantial gains with forwarding, when data sharing is provided. However, notice that forwarding without data sharing results in a performance improvement. For example, in Figures 2, FIS-NDS outperforms FIS by 4%-40% depending on transmission power.

As we expect for both FIS and MIS, their performance remains constant as the number of hosts increases, since a data exchange takes place only when a querier is in proximity to the server. In addition, notice that in all Figures 2 (a.1), (b.1), and (c.1) MIS outperforms FIS by approximately 22%, 16%, 6%, respectively. An intuitive explanation is based on the fact that, when the information server is moving (with a random walk in the constrained area of the area), it will meet more queriers than if it was stationary. On the other hand, as we expect, the density of hosts affects the schemes that are based on peer-to-peer cooperation. As the number of hosts increases from five to 25 hosts, in P, NP, FW with medium transmission power, the performance improves substantially. In P and FW, the percentage of dataholders increases 52% and in NP 40%.

We investigate the performance of the system as a function of the query interval when the power conservation is enabled. Figures 3 illustrate the percentage of the hosts that acquire the data after 25 minutes as a function of the query interval and the wireless coverage. Figures 3 illustrate the percentage of the hosts that acquire the data after 25 minutes as a function of the query interval and the wireless coverage. Figures 3(a.1)(b.1) and (c.1) correspond to a relative sparse network of five hosts, whereas Figures 3(a.2), (b.2) and (c.2)to a more dense network of 25 hosts. The degradation in the FIS performance is relative small compared to the P. NP and FW cases as the query interval increases. This is due to the high probability that a mobile host that gets in close proximity to a server acquires the data (i.e., there is sufficient time to broadcast a query and receive the data). In P, NP and FW schemes, the increase of the query interval results in a lower degradation in settings with very high or low probability for data sharing among peers. This occurs in the case of sparse networks with small wireless coverage (L) and in the dense networks with large wireless coverage (H). On the other hand, for medium transmission power, in P with 25 hosts, when the query interval increases from 15 sec to 3 minutes the degradation is approximately 30%and for five hosts with NP, it reaches 50%. We need to investigate further what is the optimal on interval and query mechanism to more efficiently utilize its energy taking also into consideration the average time that two hosts are in close proximity and the traffic in the wireless LAN.

Finally, for each test, we compute the average delay of the nodes that acquired the data by the end of simulation. Then, we take the average over all 300 sets, excluding the ones without new dataholders. Notice that for high transmission power, the density of hosts has a greater effect on data dissemination. In NP, for high transmission power, the average delay is as high as 6 minutes for sparse networks and reaches 77 sec for dense networks (Figure 2 (a.2)). In the case of low transmission power, it reaches 13 minutes. Using FIS, the average delay is constant (over the number of hosts in the area) and for high transmission power is 6 minutes, whereas for low transmission power it reaches 9 minutes.

To summarize the simulation results,

- Both the cooperation and the mobility of the cooperative nodes have great impact on data dissemination.
- P-P outperforms S-C with no cooperation among the mobile devices. For example, in P-P, in a setting of 15

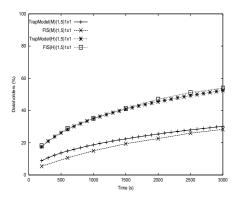


Figure 4: Simulation FIS and analytical TrapModel results, for high (H) and medium (M) transmission power with one stationary server (trap) and four mobile nodes in a  $1 \text{km}^2$  area.

hosts per km<sup>2</sup> with high transmission power after 25 minutes, 99% of the users will acquire the data compared to just 42% of the users in the FIS. Even for a setting with only five hosts per km<sup>2</sup>, for the same average delay of 6 minutes, 85% of users will acquire the data using NP (compared to 42% using FIS). Their difference becomes more prominent in cases of lower transmission power (medium and low) with more than ten hosts.

- Forwarding in addition to data sharing does not result in any performance improvements.
- 7DS host density and query interval have negligible effect on S-C schemes.

## 4. DATA DISSEMINATION AS A DIFFUSION-CONTROLLED PROCESS

This section discusses our initial efforts to model data dissemination as a diffusion controlled process using theory from random walks and environment [14] and the kinetics of diffusion-controlled chemical processes [22]. In particular, we use the diffusion in a medium with randomly distributed static traps to model the FIS approach of data dissemination. Let us first define the static trapping model. Particles of type C perform diffusive motion in *d*-dimension space. Particles of type S ("sinks" or traps) are static and randomly distributed in space. Particles C are absorbed on particles S when they step onto them. The basic trapping model assumes traps of infinite capacity. For Rosenstock's trapping model in d dimensions (with a genuinely d-dimensional, unbiased walk of finite mean-square displacement per step), it is showed that the large-n behaviour of the survival probability

$$\log(\phi_n) \approx -\alpha [\log(\frac{1}{1-q})]^{2/(d+2)} n^{d/(d+2)}$$
 (1)

In Eq. 1  $\alpha$  is a lattice-dependent constant and q denotes the concentration of the independently distributed, irreversibe traps. For the modeling, we also assume that when a 7DS querier comes in close proximity to the server, it always acquires the data. That is, its duration within the server's coverage is more than the query interval. As we mentioned in Section 3.1, in FIS the information sharing takes place

among the server and the querier. We model the stationary information servers as traps and the mobile peers as particles C. When a host acquires the data, it stops participating in the system, and with respect to the model is considered "trapped". Figure 4 illustrates the the analytical and simulation results on data dissemination as a function of time. The analytical results on TrapModel are derived from Eq. 1 (i.e., Rosenstock's trapping model) for high (H) and medium (M) wireless coverage.

We define  $q \approx \pi R^2 N_{servers}/A$  and use an R equal to 230 m and 115 m for high and medium wireless coverage, respectively. For both FIS and TrapModel in Figure 4, we consider five hosts from which one is a stationary server and the others are moving in a 1km<sup>2</sup> area. The FIS simulations are the same with the ones described in Section 3. Note that, using Eq. 1 the  $1 - \phi_n$  expresses the fraction of hosts that acquire the data at time n. As Figure 4 illustrates, our simulations are consistent with Eq. 1 for  $\alpha$  equal to 0.021. That is, using the Eq. 1, the  $(1 - \phi_n) * 100\%$  match our simulation results for the percentage of dataholders at time n for the FIS scheme we described.

We need to emphasize that this is an initial investigation for the analytical problem and the analysis assumes a finite mean-square displacement per step, a mobility pattern that differs from the randway model we use in our simulations and consider more realistic.

## 5. RELATED WORK

In earlier work [24], we investigated a different facet of cooperation, namely network connection sharing. Using network connection sharing, mobile devices with multiple wireless interfaces can serve as temporary gateways to wide-area wireless networks.

Napster [21] and Gnutella [12] are two systems that explore the cooperation among hosts and enable data sharing among users in a fixed wired network. The first is focus in sharing music files, whereas the latter for any type of files. In contrast to Gnutella, 7DS does not need to discover its neighbors or maintain connections with them, but only multicast its queries to a well known group. Unlike Napster 7DS operates in a distributed fashion without the need of any central indexing server. Moreover, Napster requires user intervention and effort for uploading files, whereas 7DS does this automatically.

Infostations have first been mentioned by Imielinski in the DataMan project [7]. Badrinath was among the first to propose an infrastructure for supplying information services, such as e-mail, fax and web access by placing infostations at traffic lights and airport entrances. Imielinski *et al* [15] investigate methods for accessing broadcast data in such a way that running time (which affects battery life) and access time (waiting time for data) are minimized. They demonstrate that providing index or hashing based access to the data transmitted over the wireless can result in significant improvement in battery utilization. Barbara *et al* [4] propose and study a taxonomy of difference cache invalidation strategies and study the impact of client's disconnection times on their performance.

Caching and prefetching have been successfully employed to alleviate user perceived latencies and there has been extensive research. In the context of mobile users, hoarding is a similar technique to prefetching to improve the data availability (for users that experience intermittent connectivity) [16, 19]. In a similar context to ours, prefetching targeted for mobile users in a wide-area wireless network has been used in [30]. Tao Ye, et al [30] assume an infostation deployment. Their prefetching algorithm uses location, route and speed information to predict future data access. Their emphasis is on devising and evaluating techniques for building networkaware applications. They describe an intelligent prefetching algorithm for a map-on-the-move application that delivers maps, at the appropriate level of detail, on demand for instantaneous route planning. When a mobile user enters an infostation coverage it prefetches a fixed amount of k bytes that corresponds to a map with a certain level of detail, where k depends on user speed. They investigate the effectiveness of infostations as compared to a traditional widearea wireless network. There are two main differences of their setting with our FIS based schemes. First, in their environment, mobile clients are constantly connected to a wireless network. Devices are using a high bandwidth link when they are within infostation coverage. Outside these regions, their requests are passed to the server via a conventional cellular base-station. In our case, the mobile hosts have no wide-area network access. Second, they investigate the effectiveness of (fixed) infostations as compared to a traditional wide-area wireless network. For that, they vary the infostation density and its coverage. In our case, we consider a fixed infostation (i.e., FIS) in the region of 1 km x 1 km (that corresponds to low infostation density). As we explained in the Section 1, the focus of this paper is to investigate a different data access method, namely, peer-to-peer data sharing among mobile users. For its evaluation, we compare it to the access via an infostation. Also, we vary several parameters (like various mobility patterns, power conservation methods and querying schemes) that have not been investigated in [30].

Kravets, et al [17] present an innovative transport level protocol that achieves power savings by selectively choosing short periods of time to suspend communication and shut down the communication device. It queues data for future delivery during periods of communication suspension, and decides predicting when to restart communication. This work motivated us to consider schemes for predicting high data availability in our setting to power on the communication device and start 7DS. In Section 2, we discuss this in more detail.

There is substantial peer-to-peer work in the file system and OS literature that is relevant, including the Ficus [23], Jet-File [13], Bayou [28] projects. All of them are replicated storage systems based on the peer-to-peer architecture. Ficus is a distributed file system aiming to a wide-scale, Internetbased use. It supports replication using a single-copy availability, optimistic update policy. Its main focus is on the consistency among the different copies and reconciliation algorithms to reliably detect concurrent updates and automatically restore consistency. Like Ficus, Bayou provides support for application-dependent resolution of conflicts, but unlike Ficus, it does not attempt to provide transparent conflict detection. JetFile requires file managers to join a multicast group for each file they actively use or serve. Our system is targeted in a different environment and addresses different research issues. The primary concern of our work is the effect of the wireless coverage, collaboration strategy and power conservation method in the data dissemination across mobile hosts, rather than consistent replication.

Flooding and gossiping (a variant on flooding, that sends messages only to some neighboring nodes instead of all) protocols have been also studied extensively. For example, [18] presents a protocol for information dissemination in sensor networks. In their setting, the sensors are fixed and the network fully connected. They measure both the amount of data these protocols disseminate over time and the amount of energy the dissipate. It features meta-data negotiation prior to data exchange to ensure that the latter is necessary and desired, eliminating duplicate data transmissions, and with power resource awareness. They compare their work with more conventional gossiping and flooding approaches. A more theoretical work [25] assumes a system where the nodes are placed on a line. They present an optimal algorithm for broadcasting and compute the expected number of time steps required for it to complete. More theoretical studies on information dissemination have used percolation theory [8] or epidemic models.

#### 6. CONCLUSIONS AND FUTURE WORK

In this paper, we presented 7DS, a new peer-to-peer data sharing system. 7DS is an architecture enabling the exchange of data among peers that are not necessarily connected to the Internet. It anticipates the information needs of users and fulfills them by searching for information among peers. To assess the efficiency of information dissemination via 7DS, and also investigate the effect of the wireless coverage range, network size, query mechanism, cooperation strategy among the mobile hosts and power conservation, we performed an extensive simulation-based study. This study involves two main data dissemination approaches, namely P-P and S-C. We measured the percentage of data holders and also the average delay until a querier gets the data item since it sent the first query. We found that the density of cooperative hosts and their mobility are dominant parameters for data dissemination.

We are in the process of investigating the performance of P-P and S-C as a function of time. In addition, we are exploring the effect of density of the cooperative hosts as well as their wireless coverage on data dissemination. An attractive feature for 7DS is a mechanism that would indicate the appropriate interaction (P-P, S-C with active or passive querying) based on several parameters, such as data availability prediction, cooperative users in close proximity and battery level. Advertisement messages from servers or other cooperative hosts and traffic measurement tools can provide hints. It is part of future work to investigate how they can be used to improve the power utilization and provide cost effective solutions. Also, it would be interesting to investigate the percentage dataholders that actually read/use the data. For that, a better understanding of the environment and the applications (average delay requirement, accuracy of prefetching prediction, notification mechanism for newly arrived data) is required. Our current research direction includes the integration of 7DS with a tour guide and an academic news notification system, and cache servers and its deployment on the Columbia University campus. Design

issues related to the security and user privacy is a part of the on-going effort and the reader can find a relevant discussion in [2]. We also plan to continue the theoretical study for modeling the data dissemination for both the P-P and S-C schemes.

#### 7. REFERENCES

- [1] Wireless and mobility extensions to ns-2. http://www.monarch.cs.cmu.edu/cmu-ns.html.
- [2] 7DS. http://www.cs.columbia.edu/~maria/7ds.
- [3] D. Barbara and T. Imielinski. Sleepers and workaholics: Caching strategies in mobile environments, 1994.
- [4] D. Barbara and T. Imielinski. Sleepers and workaholics: Caching strategies in mobile environments, 1994.
- [5] J. Broch, D. Maltz, D. Johnson, Y.-C. Hu, and J. Jetcheva. A performance comparison of multi-hop wireless ad hoc network routing protocols. In *ACM/IEEE International Conference on Mobile Computing and Networking (MobiCom)*, Dallas, Texas, Oct. 1998.
- [6] P. Castro, B. Greenstein, R. Muntz, and M. Papadopouli. Locating application data across service discovery domain. In ACM/IEEE International Conference on Mobile Computing and Networking (MobiCom), Rome, Italy, Aug. 2001.
- [7] DATAMAN. http://www.cs.rutgers.edu/dataman/.
- [8] R. Durrett. Lecture notes on particle systems and percolation. Pacific Grove, CA, 1988.
- [9] D. Estrin, R. Govindan, J. Heidemann, and S. Kumar. Next century challenges: Scalable coordination in sensor networks. In ACM, editor, ACM/IEEE International Conference on Mobile Computing and Networking (MobiCom), pages 263–270, Seattle, Washington, Aug. 1999.
- [10] K. Fall and K. Varadhan. ns: Notes and documentation. Technical report, Berkeley University, 1998. Technical Report.
- [11] Glimpse. http://www.webglimpse.org.
- [12] Gnutella. http://gnutella.wego.com.
- [13] B. Gronvall, A. Westerlund, and S. Pink. The design of a multicast-based distributed file system. In *Operating Systems Design and Implementation*, pages 251–264, 1999.
- [14] B. D. Hughes. Random Walks and Random Environments. Oxford Science Publications, 1995.
- [15] T. Imielinski, S. Viswanathan, and B. R. Badrinath. Energy efficient indexing on air. In *International* conference on Management of Data, ACM SIGMOD, Minneapolis, 1994.

- [16] J. J. Kistler and M. Satyanarayanan. Disconnected operation in the coda file system. *Thirteenth ACM Symposium on Operating Systems Principles*, 25(5):213–225, 1991.
- [17] R. Kravets and P. Krishnan. Power management techniques for mobile communication. In ACM/IEEE International Conference on Mobile Computing and Networking (MobiCom), pages 157–168, Dallas, Texas, Oct. 1998.
- [18] J. Kulik, W. Rabiner, and H. Balakrishnan. Adaptive protocols for information dissemination in wireless sensor networks. In ACM, editor, ACM/IEEE International Conference on Mobile Computing and Networking (MobiCom), pages 24–35, Seattle, Washington, Aug. 1999.
- [19] H. Lei and D. Duchamp. An analytical approach to file prefetching. In USENIX Annual Technical Conference, Anaheim, CA, Jan. 1997.
- [20] Metricom. The Ricochet wireless network overview, 1999.
- [21] Napster. http://www.napster.com.
- [22] A. Ovchinnikov, S. Timashev, and A. Belyy. *Kinetics of Diffusion controlled chemical processes*. Nova Science Publishers, 1989.
- [23] T. W. Page, R. G. Guy, J. S. Heidemann, D. Ratner, P. Reiher, A. Goel, G. H. Kuenning, and G. J. Popek. Perspectives on optimistically replicated peer-to-peer filing. *Software—Practice and Experience*, 28(2):155–180, February 1998.
- [24] M. Papadopouli and H. Schulzrinne. Connection sharing in an ad hoc wireless network among collaborating hosts. In Proc. International Workshop on Network and Operating System Support for Digital Audio and Video (NOSSDAV), pages 169–185, Basking Ridge, New Jersey, June 1999.
- [25] K. Ravishankar and S. Singh. Broadcasting on [0,L], 1994.
- [26] N. Reynolds and D. Duchamp. Measured performance of a wireless LAN. In 17th IEEE Conf. on Local Computer Networks, pages 494–499, Minneapolis, 1992.
- [27] E. M. Royer and C. E. Perkins. Multicast operation of the ad-hoc on-demand distance vector routing protocol. In ACM, editor, ACM/IEEE International Conference on Mobile Computing and Networking (MobiCom), pages 207–218, Seattle, Washington, Aug. 1999.
- [28] M. Spreitzer, M. Theimer, K. Petersen, A. Demers, and D. Terry. Dealing with server corruption in weakly consistent, replicated data systems. In ACM/IEEE International Conference on Mobile Computing and Networking (MobiCom), pages 234–240, Budapest, Hungary, Sept. 1997.

- [29] Y. Xu, J. Heidemann, and D. Estrin. Geography-informed energy conservation for ad-hoc routing. In ACM/IEEE International Conference on Mobile Computing and Networking (MobiCom), Rome, Italy, Aug. 2001.
- [30] T. Ye, H.-A. Jacobsen, and R. Katz. Mobile awareness in a wide area wireless network of info-stations. In ACM/IEEE International Conference on Mobile Computing and Networking (MobiCom), Dallas, Texas, Oct. 1998.