

Research Article Low Temperature Expansion in the Lifshitz Formula

M. Bordag

Institute for Theoretical Physics, Universität Leipzig, Postfach 100 920, 04009 Leipzig, Germany

Correspondence should be addressed to M. Bordag; michael@bordag.com

Received 28 April 2014; Accepted 11 July 2014; Published 9 September 2014

Academic Editor: Klaus Kirsten

Copyright © 2014 M. Bordag. This is an open access article distributed under the Creative Commons Attribution License, which permits unrestricted use, distribution, and reproduction in any medium, provided the original work is properly cited.

The low temperature expansion of the free energy in a Casimir effect setup is considered in detail. The starting point is the Lifshitz formula in Matsubara representation and the basic method is its reformulation using the Abel-Plana formula making full use of the analytic properties. This provides a unified description of specific models. We rederive the known results and, in a number of cases, we are able to go beyond. We also discuss the cases with dissipation. It is an aim of the paper to give a coherent exposition of the asymptotic expansions for $T \rightarrow 0$. The paper includes the derivations and should provide a self-contained representation.

1. Introduction

The Lifshitz formula is the basic tool for the calculation of van der Waals and Casimir forces between two material half spaces. It emerged in 1956 for the description of the electromagnetic dispersion forces. Together with Casimir's approach of zero-point or vacuum fluctuations these are two sides of one coin. In the language of quantum field theory these are one-loop corrections to a classical background which may be given by boundary conditions or by classical fields as well.

For the configuration of two parallel interfaces with a gap of widths *a* between them (see Figure 1), the Lifshitz formula

$$\mathscr{F} = k_{\rm B} T \sum_{l=0}^{\infty} \int \frac{d\mathbf{k}}{(2\pi)^2} \sum_{\rm TE,TM} \ln\left(1 - r_1 r_2 e^{-2a\eta}\right) \tag{1}$$

provides the separation dependent part of the free energy of the electromagnetic field at temperature *T* in terms of the reflection coefficients r_i (i = 1, 2) of the two interfaces. In (1), the prime on the sum indicates that the (l = 0)-contribution must be taken with a factor 1/2. Initially this formula was written for dielectric half spaces with permittivity ε behind the interfaces with the well known reflection coefficients

$$r_{\rm TE} = \frac{\eta - \varkappa}{\eta + \varkappa}, \qquad r_{\rm TM} = \frac{\varepsilon \eta - \varkappa}{\varepsilon \eta + \varkappa},$$
 (2)

which must be inserted for r_i according to the polarization. In (1), the integration is over the wave numbers $\mathbf{k} = \{k_1, k_2\}$ in

the directions in parallel with the interfaces; the summation is over the Matsubara frequencies

$$\xi_l = 2\pi k_{\rm B} T l \quad (l \text{ integer}) \tag{3}$$

and the notations

$$\eta = \sqrt{\frac{\xi_l^2}{c^2} + k^2}, \qquad \varkappa = \sqrt{\frac{\varepsilon \xi_l^2}{c^2} + k^2}, \tag{4}$$

 $(k = |\mathbf{k}|)$ are used. Here and in (1) the permittivity is allowed to be frequency dependent, $\varepsilon = \varepsilon(\omega)$, and must be taken at imaginary frequency, $\omega = i\xi_l$.

The Lifshitz formula (1) is basic for the calculation of the force F acting between the interfaces (actually the pressure since (1) is the free energy per unit surface),

$$F = -\frac{d}{da}\mathcal{F}.$$
 (5)

At present, this force can be compared with results from force measurements on a high level of precision; see [1] or the recent review [2]. Also, the Lifshitz formula was generalized to arbitrary, nonflat geometry of the interfaces in terms of the scattering approach; see, for example, Chapter 10 in [1].

Along with the great success, it must be mentioned that a decade ago a problem with the Lifshitz formula appeared when including dissipation. For instance, when inserting the permittivity of the Drude model,

$$\varepsilon^{\mathrm{Dr}}(\omega) = 1 - \frac{\omega_p^2}{\omega(\omega + i\gamma)},\tag{6}$$

with a temperature dependent dissipation parameter $\gamma(T)$, decreasing for $T \rightarrow 0$ sufficiently fast (see (172)), the free energy (5) violates the third law of thermodynamics (Nernst's heat theorem) [3]. This means that the separation dependent part of the entropy,

$$S = -\frac{\partial}{\partial T}\mathcal{F},\tag{7}$$

has a nonvanishing limit for $T \rightarrow 0$. The physical interpretation of this problem is still under discussion. Another closely related problem appears when decreasing the dissipation parameter γ at fixed temperature. The naive expectation would be to reobtain in the limit the free energy of the plasma model. While the permittivity (6) turns into that of the plasma model, the free energy has an additional contribution for $\gamma \rightarrow 0$; that is, it is not perturbative in γ . This is counterintuitive from the physical point of view since a small dissipation should have a small effect on the dispersion force. Also, there is growing evidence for a disagreement between the predictions following from the Lifshitz formula with dissipation and measurements [2, 4–7].

At finite temperature, the vacuum fluctuations appear together with the thermal fluctuations of the electromagnetic field. For the latter, one defines a characteristic temperature,

$$T_{\rm eff} = \frac{\hbar c}{2ak_{\rm B}},\tag{8}$$

which, at room temperature, corresponds to a separation $a \sim 4 \,\mu\text{m}$. The free energy depends typically on a dimensionless combination,

$$\frac{2ak_{\rm B}T}{\hbar c} = \frac{T}{T_{\rm eff}}.$$
(9)

It is, for most measurements, a small parameter making the low temperature regime relevant.

At low temperature, the Matsubara sum in (5) becomes inefficient since high l give significant contributions. Instead, one uses the Abel-Plana formula. For a sequence f_l (l integer) of numbers, the representation

$$\sum_{l=0}^{\infty} f_l = \int_0^{\infty} dl f(l) + \int_0^{\infty} \frac{dl}{e^{2\pi l} - 1} i \left(f(il) - f(-il) \right) \quad (10)$$

holds, where f(l) is the analytic continuation to the complex l-plane with $f(l) = f_l$ for l integer. Thereby it is assumed that the initial sum converges and that f(l) does not have poles or branch points for $\Re l > 0$. In case the derivatives exist, the right hand side of (10) has an expansion,

$$\sum_{l=0}^{\infty} f_l = \int_0^{\infty} dl f(l) + f'(0) + f'''(0) + \cdots, \qquad (11)$$

which, if applied to (5), gives the expansion for $T \rightarrow 0$. Regrettably, in a number of cases, especially those related to the Drude model, these derivatives do not exist and a more elaborate treatment is needed. A detailed discussion is given in the beginning of Section 3. It should be mentioned that (11) was used in the early calculations of the Casimir force, for instance in [8], to perform the limit of vanishing regularization parameter.

Using the Abel-Plana formula (10), the free energy (5) can be rewritten in the form

$$\mathcal{F} = E_0 + \Delta_T \mathcal{F},\tag{12}$$

where

$$E_0 = \frac{\hbar c}{4\pi^2} \sum_{\text{TE,TM}} \int_0^\infty d\xi \,\varphi\left(\xi\right),\tag{13}$$

resulting from the first integral in the right hand side of (10), is the vacuum energy, that is, the zero temperature contribution, and the second integral

$$\Delta_T \mathscr{F} = \frac{\hbar c}{4\pi^2} \int_0^\infty d\omega \ \frac{1}{e^{\hbar \omega/k_B T} - 1} \ \sum_{\text{TE,TM}} \Phi(\omega) \qquad (14)$$

with

$$\Phi(\omega) = i \left(\varphi(i\omega) - \varphi(-i\omega) \right) \tag{15}$$

is the thermal contribution. We introduced the notation

$$\varphi\left(\xi\right) = \int_{0}^{\infty} dkk \ln\left(1 - r_{1}r_{2}e^{-2a\eta}\right),\tag{16}$$

which will be used throughout this paper. In (13) the integration is over imaginary frequencies whereas in (14) it is over real frequencies and the integrand involves the Boltzmann factor $1/(e^{\hbar\omega/k_{\rm B}T} - 1)$.

Using representation (10) or (11), the low temperature expansion was calculated in nearly all cases of interest at least in the leading order. In the present paper we give a detailed representation of this expansion in all cases of interest based on (14). We make full use of the analytic properties of the function $\varphi(\xi)$, (16), and are able to improve a number of known expansions. Using this method we also reconsider the derivation of the contributions violating the third law of thermodynamics as well as the nonperturbative contribution appearing for vanishing relaxation parameter.

It is the aim of the present paper to review the low temperature expansion to the free energy for the basic models and represent them unified in the framework of (14). Thereby we consider the *asymptotic* expansion of the free energy as given by the Lifshitz formula, (1), for $T \rightarrow 0$. This means that we do not consider any corrections which are exponentially small and we also do not discuss the applicability of the expansion to the one or the other situation. On the other side, we try to cover all relevant models and try to give a self-contained representation which includes all derivations. It should enable the reader to follow all calculations nearly without consulting other sources. Therefore, the experienced

reader may find some places too much going into detail for which the author asks for indulgences. A part of the calculations is made machinized, using a standard tool. We tried to explain all steps in such detail that the reader should be able to repeat the calculations easily.

As for the models considered, these cover the most frequently used for the Casimir effect between real material bodies. We do not discuss their ranges of applicability. In this sense, the asymptotic expansions for low T considered in this paper must be understood primarily as properties of these models. Also, we do not consider all models. The model describing a metal by impedance boundary conditions and the model describing graphene by the Dirac model are not considered here.

In the next section we collect the basic formulas for the free energy and, in a number of subsections, the specific models we are going to consider. These are, after shortly recapitulating of the ideal conductor case, a dielectric with fixed permittivity ε as the simplest example for a medium. Next is the plasma model as the simplest model describing a metal beyond the ideal conductor. Then we add dissipation by considering a Drude model permittivity. The next subsection is devoted to an insulator, followed by a subsection for dielectric with dc conductivity as another example for dissipation. Finally we consider the hydrodynamic model for graphene. In Section 3 we derive the low temperature expansion and the specific representation we are using. In Section 4 we derive the low frequency expansions for the specific models. In Section 5 we collect the low temperature expansions for all models. Conclusions are given in the last section. Some calculations are presented in the appendices.

Following the theoretical approach of this paper we use units with $\hbar = c = k_{\rm B} = 1$. Throughout the paper $\zeta_{\rm R}(s)$ denotes the Riemann zeta function and $\gamma_{\rm E}$ is Euler's constant.

2. Basic Formulas and Models

In this paper, the basic formula is the Lifshitz formula, mentioned already in the introduction. We consider two plane parallel interfaces perpendicular to the *z*-axis, with an empty gap of widths *a* between them. On the interfaces, boundary or matching conditions are assumed to be given or the space behind the interfaces is assumed to be filled with a homogeneous medium or to be empty in case of graphene. Also we assume homogeneity and isotropy in any plane parallel to the interfaces. We denote the Lifshitz formula in the form

$$\mathscr{F} = \frac{T}{4\pi^2} \sum_{\text{TE,TM}} \sum_{l=0}^{\infty} '\varphi(\xi_l)$$
(17)

with

$$\varphi\left(\xi_{l}\right) = \int_{0}^{\infty} dk \, k \, \ln\left(1 - r_{1}r_{2}e^{-\eta}\right). \tag{18}$$

We allow for different reflection coefficients r_1 and r_2 on the two interfaces. One has to insert according to the model considered and to perform the summation over the polarizations in case of the electromagnetic field. In general,

(17) is valid for any field when inserting the corresponding reflection coefficients in (18). This formula represents the free energy \mathscr{F} per unit area of an interface. The summation is over the Matsubara frequencies (3) and for frequency dependent reflection coefficients r_i (ω) one has to use their analytic continuation to $r_i(i\xi_l)$.

The Lifshitz formula was originally derived from the fluctuations of the electromagnetic field in the gap introducing a random field into the Maxwell equations. At once it was mentioned that this field is associated with the "zero point vibrations" [9]. Indeed, writing the vacuum energy (13) in the form

$$E_0 = \frac{1}{4\pi^2} \int_0^\infty d\xi \,\varphi\left(\xi\right),\tag{19}$$

it is seen that this is just the half sum of the excitation of the electromagnetic field in the sense introduced by Casimir in [8] after Wick rotation. After that, the step from (19) to (17) follows simply by applying the Matsubara formalism.

In (18), as compared with (16), we dropped a factor 2*a*,

$$e^{-2a\eta} \longrightarrow e^{-\eta}.$$
 (20)

This is equivalent to putting a = 1/2 in all formulas. In fact, this is no restriction since this exponential is the only place where the separation *a* enters the Lifshitz formula. Formally, this can be achieved by the substitution $k \rightarrow k/(2a)$. The dependence on *a* can be restored at any time by dimensional consideration. Since the free energy is a density per unit area, its dependence is restored by

$$\mathscr{F} \longrightarrow \frac{1}{(2a)^3} \mathscr{F}$$
 (21)

and all dimensional quantities entering \mathcal{F} must be made dimensionless by the factor 2*a*. For instance, one has to substitute the temperature by

$$T \longrightarrow 2aT$$
 (22)

and any frequency, like the plasma frequency, or dissipation parameter, γ or σ , by

$$\omega_p \longrightarrow 2a\omega_p.$$
 (23)

In fact, there are no other parameter to be restored in this paper. At this place we also mention how to restore the fundamental constants. For the free energy, in place of (21), one has to substitute

$$\mathcal{F} \longrightarrow \frac{\hbar c}{\left(2a\right)^3} \mathcal{F}$$
 (24)

(this is an energy divided by an area) and

$$T \longrightarrow \frac{2ak_{\rm B}T}{\hbar c}, \qquad \omega_p \longrightarrow \frac{2a\omega_p}{c}$$
 (25)

with *T* to be measured in Kelvin and ω_p in 1/s.

In the configuration of two parallel interfaces, considered in this paper, the polarizations of the electromagnetic field always separate and are commonly chosen as transverse electric (TE) and transverse magnetic (TM) modes. The corresponding scalar amplitudes, $\Phi(t, \mathbf{x})$, satisfy the Maxwell equations and, on the interfaces, boundary or matching conditions. These amplitudes can be chosen as linear combinations of plane waves,

$$\Phi\left(t,\mathbf{x}\right) \sim e^{-i\omega t + i\mathbf{k}\mathbf{x}} \Phi\left(x_{3}\right),\tag{26}$$

with a dependence on the coordinate in perpendicular to the interfaces,

$$\Phi(x_3) = \begin{cases} e^{ik_3x_3} & (x_3 < 0 \text{ or } a < x_3), \\ e^{iqx_3} & (0 < x_3 < a). \end{cases}$$
(27)

Here, ω is the frequency, $\mathbf{k} = \{k_1, k_2\}$ are the wave vectors, respectively, momenta (since we have $\hbar = 1$), in directions parallel to the interfaces, and k_3 , respectively, q, are the wave vectors in perpendicular direction outside, respectively, inside, the gap. The dispersion relations,

$$\varepsilon \omega^2 = k^2 + k_3^2$$
 (outside the gap),
 $\omega^2 = k^2 + q^2$ (inside the gap), (28)

follow from inserting (26) into the Maxwell equations. Here, the permittivity is allowed to depend on the frequency $\varepsilon = \varepsilon(\omega)$ and we use the notation $k = |\mathbf{k}|$. For nontransparent boundary conditions like Dirichlet or ideal conductor conditions, the waves outside the gap do not contribute to the free energy (17). For transparent boundary conditions like in the hydrodynamic model one has to put $\varepsilon = 1$ outside the gap and the corresponding momenta are equal, $k_3 = q$.

After Wick rotation,

$$\omega = i\xi,\tag{29}$$

one has always an imaginary wave vector

$$q = i\eta \tag{30}$$

inside the gap. The wave vector k_3 outside the gap may remain real or it may become imaginary,

$$k_3 = i\varkappa. \tag{31}$$

The dispersion relations turn into

$$\varepsilon (i\xi) \xi^{2} = -k^{2} + \varkappa^{2} \quad (\text{outside the gap}),$$

$$\xi^{2} = -k^{2} + \eta^{2} \quad (\text{inside the gap}).$$
(32)

We will use notations (30)–(32) throughout the paper.

In the Lifshitz formula, different choices of the integration variables are possible. In (17), these are k and ξ . In this case, one needs to express all other in terms of these,

$$\kappa = \sqrt{\varepsilon (i\xi) \xi^2 + k^2},$$

$$\eta = \sqrt{\xi^2 + k^2}.$$
(33)

Below, the integration over *k* in (18) will be changed for η ,

$$\varphi\left(\xi_l\right) = \int_{\xi}^{\infty} d\eta \,\eta \,\ln\left(1 - r_1 r_2 e^{-\eta}\right). \tag{34}$$

In that case one has to express

$$\kappa = \sqrt{\left(\varepsilon\left(i\xi\right) - 1\right)\xi^2 + \eta^2},$$

$$k = \sqrt{\eta^2 - \xi^2}$$
(35)

with the range $\eta \in [\xi, \infty)$.

As mentioned above, the properties of the interacting bodies enter the Lifshitz formula only through the reflection coefficients. For the interface at $x_3 = a$, that is, for the right one if looking on Figure 1, the corresponding mode function is

$$\Phi(x_3) = \begin{cases} e^{iq(x_3-a)} + re^{-iq(x_3-a)} & (x_3 < a), \\ te^{ik_3(x_3-a)} & (x_3 > a), \end{cases}$$
(36)

where *r* and *t* are the reflection and transmission coefficients. These are to be determined from the boundary or matching conditions in $x_3 = a$. The reflection coefficient *r*, determined this way, must be inserted for r_2 in (18). The reflection coefficient r_1 follows, accordingly, from the scattering from the right on the interface in $x_3 = 0$ with the choice

$$\Phi(x_3) = \begin{cases} te^{-ik_3x_3} & (x_3 < 0), \\ e^{-iqx_3} + re^{iqx_3} & (0 < x_3) \end{cases}$$
(37)

for the mode function. We mention that the reflection coefficients r_1 and r_2 are independent of one another. The Lifshitz formula stays correct for any combinations. In case of nonphysical choices, like one from the TE and the other from the TM polarization, there would be, however, no physical realization for.

As defined by (36) and (37) together with (26) mode, the reflection coefficients are functions of real ω , whereas k_3 and q may be real or imaginary. For real k_3 , the function $\Phi(x_3)$ describes scattering states and for imaginary both, k_3 and q, these are surface modes (for more details see [10]).

In the remaining part of this section we specify the models which we will consider.

2.1. Ideal Conductor. For ideal conducting surfaces, the boundary conditions are Dirichlet for the TE polarization and Neumann for the TM polarization. The reflection coefficients are

$$r_{\rm TE} = -1, \qquad r_{\rm TM} = 1,$$
 (38)

resulting in equal contributions from the two polarizations to the free energy. In this case, the mode functions $\Phi(x_3)$ terminate on the interfaces. Equivalently, one may put t = 0 in (36) and (37).

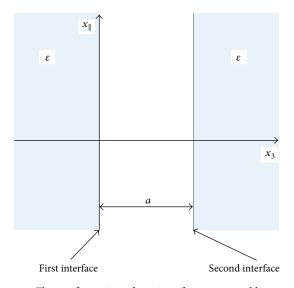


FIGURE 1: The configuration of two interfaces separated by a gap of width *a*.

2.2. Fixed Permittivity. For two dielectric half spaces with fixed permittivity ε , the reflection coefficients are

$$r_{\rm TE} = \frac{q - k_3}{q + k_3}, \qquad r_{\rm TM} = \frac{\varepsilon q - k_3}{\varepsilon q + k_3}$$
(39)

in terms of the real wave numbers related to (28) with the frequency ω . In terms of the imaginary wave numbers we note

$$r_{\rm TE} = \frac{\eta - \varkappa}{\eta + \varkappa}, \qquad r_{\rm TM} = \frac{\varepsilon \eta - \varkappa}{\varepsilon \eta + \varkappa},$$
 (40)

and the relation (32) applies, including

$$\varkappa = \sqrt{(\varepsilon - 1)\,\xi^2 + \eta^2}.\tag{41}$$

In this form, the reflection coefficients enter the Lifshitz formula (17) through formula (34).

The reflection coefficients (38) of ideal conducting interfaces follow from the above with (39) or (40) in the limit $\varepsilon \rightarrow \infty$. However, this does not imply that the free energy behaves the same way. This can be seen already in representation (17). Consider l = 0, that is, the lowest contribution to the Matsubara sum. From (3) we have $\xi_0 = 0$ and with (41) we note $\varkappa = \eta$ in this case and the reflection coefficients become

$$r_{\rm TE} = 0, \quad r_{\rm TM} = \frac{\varepsilon - 1}{\varepsilon + 1} \quad (l = 0).$$
 (42)

Hence, in the limit $\varepsilon \to \infty$, the (l = 0)-contribution of the TE polarization does not deliver any contribution to the free energy while all other contributions deliver the corresponding ideal conductor contributions. This behavior was first observed in [11] and motivated "Schwinger's prescription" to take the limit $\varepsilon \to 0$ before putting l = 0. Also, the question on whether this single mode can influence the result much can be answered quite easily. In the high temperature limit, the (l = 0)-contribution delivers the leading order

2.3. The Plasma Model. The plasma model appears if one considers the whole space, or a half space behind an interface, being filled with a charged fluid (e.g., electrons) coupled to the electromagnetic field while the half space before the interface is empty. Eliminating the dynamical variables of the fluid from the equations of motion (or, in a functional integral approach, integrating them out), one comes to the same reflections coefficients (39) or (40) as above where one has to insert the frequency dependent permittivity of the plasma model,

keeping its properties at all, including highest frequencies,

which, of course, does not happen in physics.

$$\varepsilon^{\rm pl}\left(\omega\right) = 1 - \frac{\omega_p^2}{\omega^2}.\tag{43}$$

The causality of this permittivity was shown in [12]. Here ω_p is the so-called *plasma frequency* and from (35) or (41) we note

$$\varkappa = \sqrt{\omega_p^2 + \eta^2}.$$
 (44)

The spectrum, that is, the mode content, of this model is well known. A recent discussion in the context of vacuum energy was given in [10] and here we mention only that it is the same as for fixed permittivity with, in addition, a surface mode in the TM polarization. This is a mode with real frequency ω , propagating on the interface and decaying exponentially on the vacuum side of the interface.

The plasma model describes some basic properties of the electrons in a metal. Typical values of the plasma frequency are approximately equal 8-9 eV. Its inverse is the skin depths

$$\delta = \frac{1}{\omega_p}.\tag{45}$$

The reflection coefficients for ideal conducting boundary conditions can be obtained from (43) in the limit $\omega_p \rightarrow \infty$. Also the free energy of ideal conductors is recovered in this limit due to the sufficiently fast decrease of the permittivity for large frequencies.

2.4. The Drude Model. This model is an extension of the plasma model allowing for dissipation. Physical reasons may be Ohmic losses or scattering of the electrons on the lattice or on impurities. These are accounted for by a phenomenological dissipation parameter $\gamma > 0$, entering the permittivity,

$$\varepsilon^{\rm Dr}\left(\omega\right) = 1 - \frac{\omega_p^2}{\omega\left(\omega + i\gamma\right)},\tag{46}$$

of the model. In the formal limit $\gamma \rightarrow 0$ one recovers the permittivity $\varepsilon^{\text{pl}}(\omega)$, (43), of the plasma model. The corresponding free energy does not follow in this limit; see (176). At the moment it is not clear whether the use of the Drude permittivity in the Lifshitz formula gives correct results or not [1, 2]. Since we do not enter this discussion in the present paper, we take this model as is and make only a few comments.

The permittivity (46) is complex. Being inserted into the Maxwell equations (28), a nonvanishing imaginary part of the frequency results. For $\gamma > 0$, which one needs to assume, this describes dissipation of energy. This is in accordance with the intention of the model describing losses, finally resulting in heat. The model is in accordance with causality and the permittivity; $\varepsilon^{Dr}(\omega)$, (46), obeys the Kramers-Kronig relation. This model, taken alone, has no unitarity and a mode expansion of the free energy in terms of real frequencies is not possible [13]. In line with this, it must be mentioned that after Wick rotation, which is possible for $\gamma > 0$, the permittivity

$$\varepsilon^{\mathrm{Dr}}\left(i\xi\right) = 1 + \frac{\omega_p^2}{\xi\left(\xi + \gamma\right)} \tag{47}$$

is real delivering with (17) a real free energy. In this way one obtains an easy-to-use formula. Derivations of this procedure were given in [14] and recently discussed, for example, in [15].

2.5. *Insulator Described by Oscillator Model*. The response of insulators to the electromagnetic excitations is, beyond a fixed permittivity, frequently described by the permittivity

$$\varepsilon^{\text{insul.}}(\omega) = 1 + \sum_{j=1}^{N} \frac{g_j}{\omega_j^2 - \omega^2 - i\omega\gamma_j}$$
(48)

of an *N*-oscillator model, where ω_j are the oscillator frequencies, g_j their strengths, and $\gamma_j > 0$ their damping parameters. Here one excludes the case $\omega_j = 0$ since that would rather be described by a plasma or Drude model. In the low frequency limit, $\omega \rightarrow 0$, one comes to a constant permittivity,

$$\varepsilon(0) = 1 + \sum_{j=1}^{N} \frac{\mathcal{G}_j}{\omega_j^2} \equiv \varepsilon_0, \tag{49}$$

as considered in Section 2.2.

It must be mentioned that (48) includes also dissipation processes like the Drude model. However, the free energy calculated from (17) is real and for all nonvanishing oscillator frequencies, $\omega_j \neq 0$, this model is not known to have problems [1].

2.6. The Case of dc Conductivity. At nonzero temperature, dielectrics possess, as a rule, some conductivity due to dissipation processes like in the Drude model. These are, in the simplest case, accounted for by an additional contribution to the permittivity $\varepsilon^{\text{insul.}}(\omega)$, (48),

$$\varepsilon^{\rm dc}(\omega) = \varepsilon^{\rm insul.}(\omega) + i\frac{4\pi\sigma}{\omega},$$
 (50)

where σ is the static conductivity resulting in a dc current. Being inserted into the Lifshitz formula, (17), this model results in a real free energy. This conductivity is typically a function of temperature, $\sigma(T)$, vanishing at $T \rightarrow 0$. This model has problems similar to that in the Drude model mentioned in Section 2.4 [1]. Below we consider for completeness also the case of a fixed σ , although it may be physically less interesting.

2.7. Hydrodynamic Model for Graphene. In the hydrodynamic model one assumes a charged fluid, like in the plasma model, but confined to a plane, that is, being two-dimensional. Again, eliminating the dynamical variables of the fluid, the Maxwell equations appear and the field strengths obey matching conditions on the pane. These result in reflection coefficients

$$r_{\rm TE} = \frac{-1}{1 - (iq/\omega_p)}, \qquad r_{\rm TM} = \frac{1}{1 + (\omega^2/iq\omega_p)}.$$
 (51)

In the mode expansions (36) and (37) one has to put $k_3 = q$ since from both sides of an interface we have empty space. Accordingly, from the Maxwell equations (28), only the second applies.

The matching condition for the TE mode is equivalent to a scalar field with a repulsive delta function potential on the interface obeying the wave equation

$$\left(-\frac{d^2}{dx_3^2} + 2\omega_p\delta\left(x_3\right)\right)\Phi\left(x_3\right) = q^2\Phi\left(x_3\right).$$
 (52)

For the TM mode, the corresponding scalar problem can be formulated in terms of a δ' -potential.

The mode content of this model is quite similar to that of the plasma model considered in Section 2.3. For instance, there is, for each interface, a surface mode. In the limit of infinite plasma frequency, $\omega_p \rightarrow \infty$, the reflection coefficients turn into that of an ideal conductor, (38), and the free energy of this model turns into that of ideal conductors.

This model was first considered in [16]. In [17] and subsequent papers it was used to describe the π -electrons of graphene and C_{60} . It provides a quite good description of their properties in interaction with electromagnetic fields at large frequencies. For small frequencies the Dirac model [18–20] provides a better description.

3. Low Temperature Expansion for the Free Energy

We take the Lifshitz formula in Matsubara representation, (17), as starting point for the low temperature expansion. The convergence of the sum in (17) and of the integration over k in (18) comes from the exponential factor

$$e^{-2a\sqrt{\xi_l^2+k^2}} \tag{53}$$

(we restored, for a moment, the dependence on the gap's width *a*) making especially the sum over *l* fast convergent. This picture changes with decreasing temperature *T* since *l* enters through the Matsubara frequency $\xi_l = 2\pi T l$, (3). Obviously, for ξ_l becoming large, numbers l > 1/T must be

accounted for. Thus, for decreasing *T*, the convergence slows down and (17) becomes, in the limit, unusable.

A way out can be found if an analytic continuation of $\varphi(\xi_l)$ to noninteger, in general complex, ξ can be found. This gives the possibility of defining $\varphi(\xi)$, (18), as a function in the complex ξ -plane and, using the Cauchy theorem, of representing the Matsubara sum in (17) as an integral,

$$T\sum_{l=0}^{\infty} '\varphi\left(\xi_{l}\right) = \frac{T}{2} \,\varphi\left(0\right) + T \int_{\Gamma} dl \,\frac{1}{1 - e^{-i2\pi l}} \,\varphi\left(2\pi T l\right). \tag{54}$$

Here the path Γ encircles the nonnegative integers, l = 1, 2, ..., and crosses the real axis in $l = \delta$ with $0 < \delta < 1$. The next step is a deformation of the integration path towards the imaginary axis. For $\Im l > 0$, that is, on the upper half of the path, one substitutes

$$l = \frac{i\omega}{2\pi T} \tag{55}$$

with $\omega \in [0, \infty)$ and the exponential in the denominator becomes large for $\omega \to \infty$. For $\Im l < 0$, that is, on the lower half of the path, one substitutes

$$l = \frac{-i\omega}{2\pi T}.$$
(56)

Since, in this case, the exponential does not grow for large ω , one needs to rewrite it,

$$\frac{1}{1 - e^{-i2\pi l}} = 1 - \frac{1}{1 - e^{i2\pi l}}.$$
(57)

In the contribution from the first term on the right hand side it is meaningful to change the integration variable according to $l = \xi/2\pi T$ and to write down this contribution separately. The integration can go along the real axis since there are no poles in this contribution. The second term can be joined with the contribution from the upper half of the path. In both cases ω runs from zero till infinity. One comes to the representation

$$T\sum_{l=0}^{\infty} \varphi\left(\xi_{l}\right) = \frac{1}{2\pi} \int_{0}^{\infty} d\xi \,\varphi\left(\xi\right) + \frac{1}{2\pi} \int_{0}^{\infty} d\omega \frac{1}{e^{\omega/T} - 1} i\left(\varphi\left(i\omega\right) - \varphi\left(-i\omega\right)\right).$$
(58)

This is the well-known Abel-Plana formula.

In moving the integration path Γ towards the imaginary axis and performing the limit $\delta \rightarrow 0$, from the origin, that is, from l = 0, a contribution appeared which just cancels the first term in the right hand side of (54). We mention that in (58) there is no pole for $\omega = 0$ due to the compensation in the parentheses. Further we mention that in (58) it is assumed that the function $\varphi(\xi)$ is continuous in $\xi = 0$. If this is not the case, one cannot move the path completely to the imaginary axis. However, such situation does not appear in the examples considered in this paper.

A further assumption in deriving (58) concerns the function $\varphi(\xi)$. It is assumed that it does not have poles or branch points in the half plane $\Re \xi > 0$. Otherwise, from moving the path there would be additional contributions. This property is always guaranteed if the modes of the electromagnetic field are subject to an elliptic scattering problem. It holds also for the model with dissipation where the corresponding poles are all located in the half plane $\Re \xi < 0$. For vanishing dissipation parameter, these poles move towards the imaginary axis from the left and the path must pass them on the right side, for instance, by adding an infinitesimal amount,

$$\varphi(\pm i\omega) \longrightarrow \varphi(\pm i\omega + 0), \qquad (59)$$

which is necessary for all models anyway.

In application to the free energy (17), (58) defines a split,

$$\mathscr{F} = E_0 + \Delta_T \mathscr{F},\tag{60}$$

into the vacuum energy E_0 (19),

$$E_{0} = \frac{1}{4\pi^{2}} \int_{0}^{\infty} d\xi \,\varphi\left(\xi\right), \tag{61}$$

resulting from the first term in the right hand side of (58), and, from the second term, the temperature dependent part,

$$\Delta_T \mathscr{F} = \frac{1}{4\pi^2} \int_0^\infty d\omega \frac{1}{e^{\omega/T} - 1} \Phi(\omega), \qquad (62)$$

involving the Boltzmann factor $1/(e^{\omega/T} - 1)$ and

$$\Phi(\omega) = i \left(\varphi(i\omega) - \varphi(-i\omega)\right). \tag{63}$$

The integration variable ω has the meaning of a frequency like that entering (28) provided a mode expansion makes sense. As already mentioned, this is not the case for models with dissipation (see the remark at the end of this section). However, independently on the interpretation, representation (60) with (62) and the property (63) are valid for these too.

At this place, an important remark on the direction of the contour rotations is in order. The rotation (56) is the inverse of the usual Wick rotation (29), whereas (55) is the inverse of an Anti-Wick rotation. Since it is customary to write the Abel-Plana formula just with the order of terms as in the parentheses in (58) with $\varphi(i\omega)$ first, in application to the free energy (63), the term corresponding to the inverse Anti-Wick rotation goes first. Of course, this does not change anything except for notations.

Below we will find it convenient, in a number of occasions, especially after some variable substitutions, to use the reflection property,

$$\varphi\left(-i\omega\right) = \varphi(i\omega)^*,\tag{64}$$

this function with reflection coefficients following from a scattering problem has to represent the difference in (63) in the form

$$i\left(\varphi\left(i\omega\right)-\varphi\left(-i\omega\right)\right)=-\left(\varphi\left(i\omega\right)-\text{c.c.}\right),\tag{65}$$

where c.c. denotes the complex conjugate of what is in front to be inserted. In doing so one has only to pay attention to signs in some places, especially in the permittivity, which changes under Wick rotation $\varepsilon(\omega) \rightarrow \varepsilon(i\xi)$, but which enters $\varphi(i\omega)$ after Anti-Wick rotation,

$$\varepsilon(i\xi) \longrightarrow \varepsilon(-\omega)$$
. (66)

This sign shows up in models with dissipation only.

In some simple cases it is possible to use the Abel-Plana formula, formally not entering the complex plane. Assume the function $\varphi(\xi)$ has a Taylor series expansion,

$$\varphi(\xi) = \sum_{n \ge 0} \frac{\xi^n}{n!} \,\varphi^{(n)}(0)\,, \tag{67}$$

one gets for $\Phi(\omega)$, (63), an expansion directly in terms of real quantities. This can be inserted into (62). Interchanging the orders of integration and summation, the integration can be carried out. One obtains

$$\Delta_T \mathscr{F} = \frac{1}{4\pi^2} \sum_{k\geq 0} (-1)^{k+1} 2\zeta_R \left(2k+2\right) \varphi^{(2k+1)} \left(0\right) T^{2k+2}, \quad (68)$$

which is known as Euler-Maclaurin summation formula, with the Riemann zeta function in even integers,

$$\zeta_{\rm R} \left(2k+2 \right) = \left(-1 \right)^{k+1} \frac{\left(2\pi \right)^{2k+2} B_{2k+2}}{2 \left(2k+2 \right)!},\tag{69}$$

in terms of the Bernoulli numbers B_n . Obviously, this is an expansion for $T \rightarrow 0$. For most systems, however, the function $\varphi(\xi)$ does not have a Taylor expansion. Typically, in the examples considered in this paper, $\varphi(0)$ exists, but not the derivatives. Nevertheless, even in the case there is no Taylor expansion, the derivatives, as far as they exist, give with (68) the lowest contributions to the asymptotic expansion for $T \rightarrow 0$.

We add a remark on the convergence of the vacuum and the free energies. In general, the vacuum energy and with it also the free energy have ultraviolet divergences resulting from slow convergence for large frequencies or momenta. In the situation of a Casimir effect setup, considered here, these divergences do not depend on the width of the gap and the Casimir force is always finite. The split (60) is, of course, valid beyond the Casimir effect setup. In that case the divergences in the free and in the vacuum energies are the same and the thermal part $\Delta_T \mathcal{F}$, (62), does not have any divergences. Its convergence follows, obviously, from the Boltzmann factor, whereas before the contour rotation, that is, in (54), this factor is bounded. It is just the contour rotation, which, without changing the integral, redistributes for small T the main contribution to the integral towards small ω . As a result, for $T \rightarrow 0$, the integral over ω is fast convergent and the contributions from $\omega \geq 0$ determine the asymptotic expansion for low T. This is opposite to the situation in the initial Matsubara representation where large imaginary frequencies ξ_l were needed for.

At this place we mention the Poisson resummation formula which is yet another way to redistribute the convergence. In order to use that formula either one has an explicit representation, typically a Gaussian exponential, or one needs to make an analytic continuation from integer l to, at least, real ones. One obtains, in place of the Matsubara sum, another sum, which is fast converging for small T. We do not use this approach in the present paper.

Due to the convergence properties just discussed, (62) allows, in a simple way, for the low temperature expansion of $\Delta_T \mathcal{F}$. For this, it is sufficient to assume the function $\Phi(\omega)$, (63), has an asymptotic expansion for $\omega \to 0$,

$$\Phi(\omega) = \left(\Phi_1 + \widetilde{\Phi}_1 \ln \omega\right) \omega + \Phi_{3/2} \omega^{3/2} + \Phi_2 \omega^2 + \Phi_{5/2} \omega^{5/2} + \Phi_3 \omega^3 + \cdots$$
(70)

Here we allowed for a logarithmic contribution in the first order and for half-integer orders since these will appear below in the Drude model (Section 4.4) and for the insulator (Section 4.5). If the low frequency expansion (70) is found, the asymptotic expansion, for $T \rightarrow 0$, of the free energy can be easily written down by inserting (70) into (62) and using

$$\int_0^\infty d\omega \frac{\omega^s}{e^{\omega/T} - 1} = \Gamma(s+1) \zeta_{\rm R}(s+1) T^{s+1}$$
(71)

for the integration over ω . For logarithmic contributions one may take the derivative of this formula with respect to *s*. In this way one comes to

$$\Delta_{T} \mathscr{F} = \frac{1}{4\pi^{2}} \left[\left(\Phi_{1} + \left(\zeta_{R}' \left(-1 \right) + \ln \left(2\pi T \right) \right) \widetilde{\Phi}_{1} \right) \right. \\ \left. \times \zeta_{R} \left(2 \right) T^{2} + \frac{3\sqrt{\pi} \zeta_{R} \left(5/2 \right)}{4} \Phi_{3/2} T^{5/2} \right. \\ \left. + 2\zeta_{R} \left(3 \right) \Phi_{2} T^{3} + \frac{15\sqrt{\pi} \zeta_{R} \left(7/2 \right)}{8} \Phi_{5/2} T^{7/2} \right. \\ \left. + 6\zeta_{R} \left(4 \right) \Phi_{3} T^{4} + \cdots \right].$$

$$(72)$$

By using the explicit values (69) and multiplying out the square bracket, this formula can be rewritten as

$$\Delta_T \mathscr{F} = \frac{1}{24} \left(\Phi_1 + \left(\zeta_R' \left(-1 \right) + \ln \left(2\pi T \right) \right) \widetilde{\Phi}_1 \right) T^2 + \frac{9 \zeta_R \left(5/2 \right)}{16 \pi^{3/2}} \Phi_{3/2} T^{5/2} + \frac{\zeta_R \left(3 \right)}{2\pi^2} \Phi_2 T^3 + \frac{15 \zeta_R \left(7/2 \right)}{32 \pi^{3/2}} \Phi_{5/2} T^{7/2} + \frac{\pi^2}{60} \Phi_3 T^4 + \cdots .$$
(73)

It should be mentioned that expansion (72) can be derived for any model if $\Phi(\omega)$ does not depend on *T*. It starts always at least from T^2 . For this reason, it cannot come in contradiction with thermodynamics. However, in case of the Drude model with a dissipation parameter $\gamma(T)$ vanishing for $T \rightarrow 0$, the expansion (72) is incomplete as discussed in detail in Section 4.4.2. It should be mentioned that expansion (68) is a special case of (72) since it has only odd powers of *T* and no logarithmic contributions.




FIGURE 2: The complex plane of the wave number η , integration pathes shown. Γ_1 is the original path in (74). It is equivalent to Γ_1 (region (a)) and Γ_2 (region (b)) in (76).

With representation (72), respectively, (73) at hand, the "remaining task" is the calculation of the coefficients Φ_i . For this we return to (18),

$$\varphi(\xi) = \int_0^\infty dk \, k \, \ln\left(1 - r_1 r_2 e^{-\eta}\right),\tag{74}$$

assuming the analytic continuation to the complex ξ -plane is done. Following from (28) and (32), the variables ω , k, and η are related to

$$\eta = \sqrt{k^2 - \omega^2}.\tag{75}$$

It is possible to change the integration in (74) from k to η , which runs from $\eta = i\omega$ till infinity parallel to the real axis. In Figure 2 this integration path is denoted by Γ_1 . In deriving the expansion for the various models in the next section, it turns out to be convenient to change the integration path for the sum of two, one running from $\eta = i\omega$ to $\eta = 0$ and the other from $\eta = 0$ along the real axis till infinity. These two are shown in Figure 2 as Γ_2 and Γ_3 . Of course, the integral does not change. In representation (74) with integration over k, this corresponds to a subdivision of the integration region into two regions,

region (a):
$$0 \le k \le \omega$$
, with $q = \sqrt{\omega^2 - k^2}$,
(scattering states),
region (b): $\omega \le k$, with $\eta = \sqrt{k^2 - \omega^2}$,
(surface modes),

where, at once, wave numbers are shown which are real in the given region, as it follows from (28) and (32). As a convention, we will mark all quantities calculated in these regions correspondingly by subscripts (a) or (b).

According to (76), the integral in (74) splits into two,

$$\varphi(i\omega) = \varphi_{(a)}(i\omega) + \varphi_{(b)}(i\omega), \qquad (77)$$

which will be treated separately. With (63), this induces a corresponding split

$$\Phi(\omega) = \Phi_{(a)}(\omega) + \Phi_{(b)}(\omega), \qquad (78)$$

and the relations

$$\Phi_{(a)}(\omega) = i \left(\varphi_{(a)}(i\omega) - \varphi_{(a)}(-i\omega)\right),$$

$$\Phi_{(b)}(\omega) = i \left(\varphi_{(b)}(i\omega) - \varphi_{(b)}(-i\omega)\right).$$
(79)

In region (a) we have

$$\varphi_{(a)}(i\omega) = \int_0^\omega dk \, k \, \ln\left(1 - r_1 r_2 e^{-iq}\right) \tag{80}$$

with *q* shown in (76). The reflection coefficients must be expressed in terms of ω and *k*. For instance, for the wave number k_3 we note

$$k_3 = \sqrt{\varepsilon \omega^2 - k^2},\tag{81}$$

which may be both imaginary or real in dependence on the model. Changing for the integration variable q, (80) can be written in the form

$$\varphi_{(a)}(i\omega) = \int_0^\omega dq \, q \, \ln\left(1 - r_1 r_2 e^{-iq}\right),\tag{82}$$

where one needs to express everything in terms of q and ω ; for instance $k = \sqrt{\omega^2 - q^2}$ and $k_3 = \sqrt{(\varepsilon - 1)\omega^2 + q^2}$. In this formula, the r_i are the reflection coefficients for scattering states.

In region (b) we have

$$\varphi_{(b)}(i\omega) = \int_{\omega}^{\infty} dk \, k \, \ln\left(1 - r_1 r_2 e^{-\eta}\right)$$

$$= \int_{0}^{\infty} d\eta \, \eta \, \ln\left(1 - r_1 r_2 e^{-\eta}\right).$$
(83)

In the second line we changed the integration variable for η using (76). This integration corresponds to the path Γ_3 in Figure 2. The reflection coefficients entering the second line must be expressed in terms of ω and η . For instance, from (32) we note

$$\varkappa = \sqrt{-(\varepsilon - 1)\,\omega^2 + \eta^2}.\tag{84}$$

In (82), the r_i are the reflection coefficients analytically continued into region (b). We remind that we keep the relations $\varkappa = ik_3$ and $\eta = iq$ in all calculation.

4. The Low Frequency Expansion for Specific Models

In this section we obtain the low frequency expansions (70) of the function $\Phi(\omega)$ for various models. This section comprises the main technical part of the paper. Some calculations are banned to the appendices. As mentioned in the Introduction, we use the simplest form of notations; we especially drop the factor 2*a* everywhere as announced.

4.1. Ideal Conductor. This is the simplest model and is well known. We consider it for completeness. At once we illustrate the technique used, especially the division of the integration in $\varphi(i\omega)$ into two regions. Also it allows for an easy checking of the overall factors.

The reflection coefficients for ideal conductors are given by (38) and their product, entering $\varphi(i\omega)$, is $r_1r_2 = 1$ for both polarizations. The contribution from region (a) can be written in the form

$$\varphi_{(a)}(i\omega) = \int_0^\omega dq \, q \, \ln\left(1 - e^{-iq}\right),\tag{85}$$

where we changed the integration variable for q using (76). The logarithm can be written in the form

$$\ln\left(1 - e^{-iq}\right) = -\frac{iq}{2} + i\frac{\pi}{2} + \ln\left(2\sin\frac{q}{2}\right).$$
 (86)

Now, as long as $\omega < \pi$, the sine does not change sign and the and the logarithm in the right side stays real. Now we calculate according to (79) the imaginary part,

$$\Phi_{(a)}(\omega) = i \left(\varphi_{(a)}(i\omega) - \text{c.c.}\right),$$

$$= \int_{0}^{\infty} dq \, q \left(q - \pi\right).$$
(87)

The remaining integration is trivial,

$$\Phi_{(a)}(\omega) = -\frac{\pi}{2}\omega^2 + \frac{1}{3}\omega^3.$$
 (88)

In region (b) we note

$$\varphi_{(b)}(i\omega) = \int_0^\infty d\eta \,\eta \,\ln\left(1 - e^{-\eta}\right). \tag{89}$$

This expression is completely real. Hence it does not contribute, $\Phi_{(b)}(\omega) = 0$, and we get from (78) and (88)

$$\Phi(\omega) = -\frac{\pi}{2}\omega^2 + \frac{1}{3}\omega^3.$$
(90)

We mention that this formula not only provides the asymptotic expansion for $\omega \rightarrow 0$ but also is exact for $\omega < \pi$.

From (90), in the context of (70), we have nonvanishing coefficients

$$\Phi_2 = -\frac{\pi}{2}, \qquad \Phi_3 = \frac{1}{3}.$$
(91)

Inserted into (73), these deliver the expansion for ideally conducting interfaces,

$$\Delta_T \mathscr{F}^{id} = -\frac{\zeta_R(3)}{2\pi} T^3 + \frac{\pi^2}{90} T^4 + \cdots .$$
 (92)

Here we included a factor of 2 to account for the two polarizations of the electromagnetic field. The dots represent exponentially decreasing contributions that we do not care about in the present paper.

It should be mentioned that the method used in this paper is the only one out of quite a number of equivalent ones applicable for this simple model. More details can be found, for example, in [1, chap. 7.4].

Case First interface Second interface Polarization $\frac{r_1}{r_2}$

TABLE 1: Notations for the four cases considered.

	r_1	r_2	
1	-1	$r_{ m TE}$	TE
2	$r_{ m TE}$	$r_{ m TE}$	TE
3	1	$r_{ m TM}$	ТМ
4	$r_{ m TM}$	$r_{ m TM}$	ТМ

4.2. Fixed Permittivity. Dielectrics with fixed permittivity ε represent the simplest model for an insulator. While the ideal conductor considered in the preceding subsection is in the aim of Casimir's original idea, an insulator is rather in the spirit of Lifshitz's approach. Here both are treated within the same formalism. Also, the model with a fixed ε may serve as a good approximation for more complicated permittivities at low frequency.

The reflection coefficients are given by (39), or by (40), which will be used in regions 1 and 2, accordingly. As already mentioned, the limit $\varepsilon \rightarrow \infty$ does not turn the free energy into that of ideal conducting interfaces. Hence, a situation with one interface ideal conducting, the other with finite permittivity ε behind, is different from a situation with both interfaces having finite permittivities ε_1 and ε_2 behind and cannot be obtained by any limiting process. For this reason we consider 4 cases as shown in Table 1 and denote the case as an index in parentheses, $\Phi_{(k)}(\omega)$ (k = 1, ..., 4).

As discussed in Section 3 we will perform the calculations separately in regions (a) and (b). We add this information to the index such that

$$\Phi_{(k,n)}(\omega)$$
 $(k = 1, ..., 4, n = a, b)$ (93)

denotes the contribution from region *n* to case *k*. We use his notation also for the functions $\varphi(i\omega)$ and in the relations

$$\Phi_{(k,n)}(\omega) = i \left(\varphi_{(k,n)}(i\omega) - \text{c.c.} \right).$$
(94)

For a given case, the contributions from both regions must be added,

$$\Phi_{(k)}(\omega) = \Phi_{(k,a)}(\omega) + \Phi_{(k,b)}(\omega).$$
(95)

In the final result for the electromagnetic field, cases 1 and 3 or cases 2 and 4 must be added.

4.2.1. Region (a). Here we use the reflection coefficients as given by (39). In (80) we change, for convenience, the integration variable for $q = \sqrt{\omega^2 - k^2}$. In this case, in (39), one has to use $k_3 = \sqrt{(\varepsilon - 1)\omega^2 + q^2}$ and we get

$$\varphi_{(k,a)}(i\omega) = \int_0^{\omega} dq \, q \, \ln\left(1 - r_1 r_2 e^{-iq}\right),\tag{96}$$

where for r_1 and r_2 one has to insert according to Table 1.

In this expression, a direct expansion of the integrand in powers of ω with subsequent integration over q delivers the expansion of $\varphi_{(k,a)}(i\omega)$ and, by means of (94), that of $\Phi_{(k,a)}(\omega)$.

In the latter only odd powers of ω remain. Defining expansion coefficients $\Phi_{(k,a),i}(\omega)$ in parallel with (70), these can be calculated easily by machine. The nonvanishing coefficients are shown up to the order i = 6, which corresponds to an order T^7 in the expansion (73),

$$\begin{split} \Phi_{(1,a),3} &= \frac{1}{3} \left(-\varepsilon^{3/2} + (\varepsilon - 1)^{3/2} + 1 \right), \\ \Phi_{(1,a),5} &= \frac{\varepsilon - 1}{36} \left(\varepsilon^{3/2} - (\varepsilon - 1)^{3/2} \right), \\ \Phi_{(2,a),3} &= \frac{\sqrt{\varepsilon} - 1}{6} \left(\left(\sqrt{\varepsilon} + 1 \right) \left(\sqrt{\varepsilon} - \sqrt{\varepsilon - 1} \right) - 2 \right), \\ \Phi_{(2,a),5} &= \frac{(\varepsilon - 1)^2}{96\sqrt{\varepsilon}} \left(3\sqrt{\varepsilon} \left(\sqrt{\varepsilon} - \sqrt{\varepsilon - 1} \right) - 1 \right), \end{split}$$

 $\Phi_{(3,a),3}$

$$\begin{split} &= \frac{\sqrt{\varepsilon} - 1}{3} \\ &\times \left(\left(1 - 2\left(\sqrt{\varepsilon} - \sqrt{\varepsilon - 1}\right)\sqrt{\varepsilon - 1}\right)\left(\sqrt{\varepsilon} + 1\right)\sqrt{\varepsilon} - 1 \right), \end{split}$$

$$\Phi_{(3,a),5} = \frac{(\varepsilon - 1)\varepsilon}{180} \times \left(\sqrt{\varepsilon} \left(48\varepsilon^3 - 72\varepsilon^2 + 10\varepsilon + 15\right) -8(\varepsilon - 1)^{3/2} \left(6\varepsilon^2 - 1\right)\right),$$

$$\Phi_{(4,a),3} = \frac{(\sqrt{\varepsilon} - 1)^{3/2}}{6\varepsilon} \times \left(\varepsilon\sqrt{\sqrt{\varepsilon} - 1} \left(2\varepsilon^{3/2} + 4\varepsilon + 3\sqrt{\varepsilon} + 2\right) -(\sqrt{\varepsilon} + 1)^{3/2} \left(2\varepsilon^2 - 1\right)\varepsilon\right),$$

$$\Phi_{(4,a),5} = \frac{(\varepsilon - 1)^2}{1440\varepsilon^3} \times \left(\varepsilon^{5/2} \left(2\varepsilon - 1\right) \left(24\varepsilon^3 - 7\varepsilon - 3\right) +\sqrt{\varepsilon - 1} \left(-48\varepsilon^6 + 8\varepsilon^4 - 2\varepsilon^2 - 3\right)\right).$$
(97)

4.2.2. Region (b). In this region we use (83) and insert the reflection coefficients as given by (40) with $\varkappa = \sqrt{\eta^2 - (\varepsilon - 1)\omega^2}$, which follows from (35). Next we observe that in

$$\varphi_{(k,b)}(i\omega) = \int_0^\infty d\eta \,\eta \,\ln\left(1 - r_1 r_2 e^{-\eta}\right) \tag{98}$$

the part of the integration with $\eta > \sqrt{\varepsilon - 1} \omega$ delivers a real contribution and does not contribute in (94). Thus we restrict the integration region,

$$\Phi_{(k,b)}(\omega) = \int_0^{\sqrt{\varepsilon - 1}\omega} d\eta \,\eta \,i \left(\ln \left(1 - r_1 r_2 e^{-\eta} \right) - \text{c.c.} \right).$$
(99)

In this expression \varkappa is imaginary, $\varkappa = ik_3$ with $k_3 = \sqrt{(\varepsilon - 1)\omega^2 - \eta^2}$. Now we make the substitution $\eta \rightarrow \sqrt{\varepsilon - 1}\omega\eta$ and get

$$\Phi_{(k,b)}(\omega) = (\varepsilon - 1)\,\omega^2 \Psi\left(\frac{\sqrt{\varepsilon - 1}\omega}{2}\right) \tag{100}$$

with

$$\Psi(\mu) = \int_0^1 d\eta \,\eta i \left(\ln \left(1 - r_1 r_2 e^{-2\mu\eta} \right) - \text{c.c.} \right) \tag{101}$$

and for the reflection coefficients, in dependence on the polarization, one has here to insert

$$r_{\rm TE} = \frac{\eta - i\sqrt{1 - \eta^2}}{\eta + i\sqrt{1 - \eta^2}}, \qquad r_{\rm TM} = \frac{\epsilon\eta - i\sqrt{1 - \eta^2}}{\epsilon\eta + i\sqrt{1 - \eta^2}}.$$
 (102)

For the expansion of the function $\Phi_{(k,2)}(\omega)$, (112), for $\omega \to 0$, we need to know the expansion of the function $\Psi(\mu)$ for $\mu \to 0$.

It is not possible to expand the integrand in (101) since a subsequent integration would not converge for $\eta \rightarrow 1$ since for the reflection coefficients (102) the relations

$$\lim_{\eta \to 1} r_{\rm TE} = 1, \qquad \lim_{\eta \to 1} r_{\rm TM} = 1$$
(103)

hold, which result in singular terms in an expansion of the logarithm in (101). We proceed by factorizing the logarithm in (101) and representing $\Psi(\mu)$ as a sum,

$$\Psi\left(\mu\right) = \Psi_A\left(r_1r_2,\mu\right) + \Psi_B\left(r_1r_2,\mu\right) \tag{104}$$

of two functions,

$$\begin{split} \Psi_{A}(r,\mu) &= \int_{0}^{1} d\eta \,\eta \,i \left(\ln \left(1 + r e^{-\mu \eta} \right) - \text{c.c.} \right), \\ \Psi_{B}(r,\mu) &= \int_{0}^{1} d\eta \,\eta \,i \left(\ln \left(1 - r e^{-\mu \eta} \right) - \text{c.c.} \right). \end{split}$$
(105)

The functions $\Phi_{(k,b)}(\omega)$, defined in (93), can be reobtained from these as follows:

case 1:
$$\Phi_{(1,b)}(\omega) = (\varepsilon - 1) \omega^2 \Psi_A \left(1, \sqrt{\varepsilon - 1}\omega\right),$$

case 2: $\Phi_{(2,b)}(\omega) = (\varepsilon - 1) \omega^2 \left(\Psi_A \left(1, \frac{1}{2}\sqrt{\varepsilon - 1}\omega\right) + \Psi_B \left(1, \frac{1}{2}\sqrt{\varepsilon - 1}\omega\right)\right),$
case 3: $\Phi_{(3,b)}(\omega) = (\varepsilon - 1) \omega^2 \Psi_B \left(\varepsilon, \sqrt{\varepsilon - 1}\omega\right),$
case 4: $\Phi_{(4,b)}(\omega) = (\varepsilon - 1) \omega^2 \left(\Psi_A \left(\varepsilon, \frac{1}{2}\sqrt{\varepsilon - 1}\omega\right) + \Psi_B \left(\varepsilon, \frac{1}{2}\sqrt{\varepsilon - 1}\omega\right)\right),$
(106)

where we used $r_{\text{TM}|\epsilon=1} = r_{\text{TE}}$, which holds for the coefficients (102).

For the function $\Psi_A(\mu)$, the expansion can be obtained easily by expanding the integrand with subsequent integration. The singularities resulting from the expansion of the logarithm appear for $\eta = 0$ and are compensated by factors from the expansion of the exponential. We denote this expansion in the form

$$\Psi_A(\mu) = \sum_{i\geq 0} w_{A,i}(\varepsilon) \,\mu^i. \tag{107}$$

The coefficients up to order 4 are shown in Table 2.

For the function $\Psi_B(\mu)$, which carries the above mentioned singularities when expanding the integrand, we define an auxiliary function

$$\Psi_{\rm aux}\left(\mu\right) = \int_0^1 d\eta \,\eta \,i \left(\ln\left(1 - \frac{\varepsilon - i\sqrt{1 - \eta^2}}{\varepsilon + i\sqrt{1 - \eta^2}}e^{-\mu}\right) - {\rm c.c.}\right). \tag{108}$$

In this function, the integration can be carried out explicitly with subsequent expansion in powers of μ . We use this function to represent $\Psi_B(\mu)$ in the form

$$\Psi_B(\mu) = \Psi_{\text{sub}}(\mu) + \Psi_{\text{aux}}(\mu)$$
(109)

with

$$\Psi_{\rm sub}(\mu) = \int_0^1 d\eta \,\eta \,i \left(\ln\left(1 - re^{-\mu\eta}\right) - \ln\left(1 - \frac{\varepsilon - i\sqrt{1 - \eta^2}}{\varepsilon + i\sqrt{1 - \eta^2}}e^{-\mu}\right) - {\rm c.c.} \right).$$
(110)

TABLE 2: The coefficients $w_{A,i}(\varepsilon)$ and $w_{B,i}(\varepsilon)$ appearing in (107) and (111).

i	0	1	2	3	4
$w_{A,i}(arepsilon)$	$\frac{\pi}{2(\varepsilon+1)}$	$-\frac{1}{3\varepsilon}$	0	$\frac{2\varepsilon^2+3}{180\varepsilon^3}$	0
$w_{B,i}(\varepsilon)$	$-\frac{\pi\varepsilon}{2(\varepsilon+1)}$	$\frac{2\varepsilon}{3}$	$-\frac{\pi\varepsilon^2}{8}$	$\frac{2\varepsilon(6\varepsilon^2-1)}{45}$	$\frac{\pi \varepsilon^2}{48}$

In this function, the integrand can be expanded up to the order of μ^4 with convergent subsequent integration over η . In this way we obtain the expansion

$$\Psi_B(\mu) = \sum_{i=0}^4 w_{B,i}(\varepsilon) \,\mu^i + \cdots \,. \tag{111}$$

All these operations can be carried out by machine. The coefficients up to order 4 are shown in Table 2.

Now, using the expansions (107) and (111), we can calculate from (106) the expansion

$$\Phi_{(k,b)}(\omega) = \sum_{i=0}^{6} \Phi_{(k,b),i} \,\omega^{i} + O\left(\omega^{6}\right), \tag{112}$$

where

$$\Phi_{(k,b),i} = w_{A,i}\left(\varepsilon\right) + w_{B,i}\left(\varepsilon\right). \tag{113}$$

For the four cases defined in Table 1, these expansions read

$$\begin{split} \Phi_{(1,b)} &= \frac{\pi}{4} \left(\varepsilon - 1 \right) \omega^2 - \frac{1}{3} (\varepsilon - 1)^{3/2} \omega^3 \\ &+ \frac{1}{36} (\varepsilon - 1)^{5/2} \omega^5 + O \left(\omega^7 \right), \\ \Phi_{(2,b)} &= \frac{1}{6} (\varepsilon - 1)^{3/2} \omega^3 - \frac{\pi}{32} (\varepsilon - 1)^2 \omega^4 \\ &+ \frac{1}{32} (\varepsilon - 1)^{5/2} \omega^5 + \frac{\pi}{768} (\varepsilon - 1)^3 \omega^6 + O \left(\omega^7 \right), \\ \Phi_{(3,b)} &= -\frac{\pi}{2} \frac{(\varepsilon - 1) \varepsilon}{(\varepsilon + 1)} \omega^2 \\ &+ \frac{2}{3} (\varepsilon - 1)^{3/2} \varepsilon \omega^3 - \frac{\pi}{8} (\varepsilon - 1)^2 \varepsilon^2 \omega^4 \\ &+ \frac{2}{45} (\varepsilon - 1)^{5/2} \varepsilon \left(6\varepsilon^2 - 1 \right) \omega^5 + \frac{\pi}{48} (\varepsilon - 1)^3 \varepsilon^2 \omega^6 \\ &+ O \left(\omega^7 \right), \\ \Phi_{(4,b)} &= -\frac{\pi}{2} \frac{(\varepsilon - 1)^2}{(\varepsilon + 1)} \omega^2 + \frac{(\varepsilon - 1)^{3/2} \left(2\varepsilon^2 - 1 \right)}{6\varepsilon} \omega^3 \\ &- \frac{\pi}{32} (\varepsilon - 1)^2 \varepsilon^2 \omega^4 \\ &+ \frac{(\varepsilon - 1)^{5/2} \left(48\varepsilon^6 - 8\varepsilon^4 + 2\varepsilon^2 + 3 \right)}{1440\varepsilon^3} \omega^5 \\ &+ \frac{\pi}{768} (\varepsilon - 1)^3 \varepsilon^2 \omega^6 + O \left(\omega^7 \right). \end{split}$$

In this way, the calculation of the contributions from region 2 to the low temperature expansion is finished.

4.2.3. The Low Frequency Expansion. Here we collect the contributions from the two regions calculated above. According to (95) one has to add them. It is seen that from region (a), (97), only odd powers of ω come, whereas from region (b), (114), even powers come in too. Together, the expansions coefficients for the four cases in Table 1 are

$$\begin{split} \Phi_{(1)} &= \frac{\pi}{4} \left(\varepsilon - 1 \right) \omega^2 - \frac{1}{3} \left(\varepsilon^{3/2} - 1 \right) \omega^3 + \frac{1}{36} \left(\varepsilon - 1 \right) \varepsilon^{3/2} \omega^5 \\ &+ O \left(\omega^7 \right), \\ \Phi_{(2)} &= \frac{1}{6} \left(\varepsilon^{3/2} - 3 \sqrt{\varepsilon} + 2 \right) \omega^3 - \frac{\pi}{32} (\varepsilon - 1)^2 \omega^4 \\ &+ \frac{(\varepsilon - 1)^2 \left(3\varepsilon - 1 \right)}{96 \sqrt{\varepsilon}} \omega^5 + \frac{\pi}{768} (\varepsilon - 1)^3 \omega^6 + O \left(\omega^7 \right), \\ \Phi_{(3)} &= -\frac{\pi \left(\varepsilon - 1 \right) \varepsilon}{2 \left(\varepsilon + 1 \right)} \omega^2 + \frac{1}{3} \left(2\varepsilon^{5/2} - 3\varepsilon^{3/2} + 1 \right) \omega^3 \\ &- \frac{\pi}{8} (\varepsilon - 1)^2 \varepsilon^2 \omega^4 \\ &+ \frac{(\varepsilon - 1) \varepsilon^{3/2}}{180} \left(2\varepsilon \left(12\varepsilon \left(2\varepsilon - 3 \right) + 5 \right) + 15 \right) \omega^5 \\ &+ \frac{\pi}{48} (\varepsilon - 1)^3 \varepsilon^2 \omega^6 + O \left(\omega^7 \right), \\ \Phi_{(4)} &= -\frac{\pi (\varepsilon - 1)^2}{2 \left(\varepsilon + 1 \right)} \omega^2 + \frac{1}{6} \left(\sqrt{\varepsilon} \left(\varepsilon \left(2\varepsilon - 3 \right) - 1 \right) + 2 \right) \omega^3 \\ &- \frac{\pi}{32} (\varepsilon - 1)^2 \varepsilon^2 \omega^4 \\ &+ \frac{(\varepsilon - 1)^2 \left(2\varepsilon - 1 \right) \left(24\varepsilon^3 - 7\varepsilon - 3 \right)}{1440 \sqrt{\varepsilon}} \omega^5 \\ &+ \frac{\pi}{768} (\varepsilon - 1)^3 \varepsilon^2 \omega^6 + O \left(\omega^7 \right). \end{split}$$

For the electromagnetic case we have to add the polarizations. In case of two dielectric half spaces we have to add cases 2 and 4 from (115),

$$\begin{split} \Phi_{\varepsilon,\varepsilon}\left(\omega\right) &\equiv \Phi_{2}\left(\omega\right) + \Phi_{4}\left(\omega\right), \\ &= -\frac{\pi(\varepsilon-1)^{2}}{2\left(\varepsilon+1\right)}\omega^{2} + \frac{1}{3}\left(\sqrt{\varepsilon}-1\right)\left(\varepsilon^{2}+\varepsilon^{3/2}-2\right)\omega^{3} \\ &-\frac{\pi}{32}(\varepsilon-1)^{2}\left(\varepsilon^{2}+1\right)\omega^{4} \\ &+ \frac{\left(\varepsilon-1\right)^{2}\left(\varepsilon+1\right)\left(\varepsilon\left(12\varepsilon\left(2\varepsilon-3\right)+29\right)-6\right)}{720\sqrt{\varepsilon}}\omega^{5} \\ &+ \frac{\pi}{768}(\varepsilon-1)^{3}\left(\varepsilon^{2}+1\right)\omega^{6}+O\left(\omega^{7}\right). \end{split}$$
(116)

For one interface ideal conducting in front of a dielectric half space we have to add cases 1 and 3,

$$\begin{split} \Phi_{\mathrm{id.cond.},\varepsilon} \left(\omega \right) \\ &\equiv \Phi_{(1)} \left(\omega \right) + \Phi_{(3)} \left(\omega \right), \\ &= -\frac{\pi (\varepsilon - 1)^2}{4 \left(\varepsilon + 1 \right)} \omega^2 + \frac{2}{3} \left(\varepsilon^{5/2} - 2\varepsilon^{3/2} + 1 \right) \omega^3 \\ &- \frac{\pi}{8} (\varepsilon - 1)^2 \varepsilon^2 \omega^4 + \frac{(\varepsilon - 1) \varepsilon^{3/2}}{90} \\ &\times \left(\varepsilon \left(12\varepsilon \left(2\varepsilon - 3 \right) + 5 \right) + 10 \right) \omega^5 \\ &+ \frac{\pi}{48} (\varepsilon - 1)^3 \varepsilon^2 \omega^6 + O \left(\omega^7 \right). \end{split}$$
(117)

Inserted into (73) these coefficients give the expansion of the free energy up to T^7 ; see Section 5. As already mentioned, the limit $\varepsilon \to \infty$ does not turn these coefficients into that of the ideal conductor. Also, the two cases (117) and (116) are independent from one another.

4.3. *The Plasma Model.* The plasma model is described by the reflection coefficients (39) or, equivalently, (40) and by the permittivity (43),

$$\varepsilon^{\rm pl}\left(\omega\right) = 1 - \frac{\omega_p^2}{\omega^2}.\tag{118}$$

Since in the limit of infinite plasma frequency, $\omega_p \rightarrow \infty$, the free energy turns into that of the ideal conducting interfaces, there is no need here to introduce the cases used in the preceding subsection. Instead, we use on each interface its own plasma frequency, denoted by ω_{p1} and ω_{p2} . The case of one ideal conducting interface can be restored afterwards by sending one of these frequencies to infinity.

For the calculations, we divide the contributions according to regions (a) and (b), defined in Section 3, (76).

4.3.1. *Region (a).* In this region we have a real *q* and we use representation (82),

$$\varphi_{(a)}(i\omega) = \int_0^\omega dq \, q \ln\left(1 - r_1 r_2 e^{-iq}\right), \tag{119}$$

where we have from (28) with the permittivity (43) an imaginary $k_3 = i\varkappa$ with a real $\varkappa = \sqrt{\omega_p^2 - q^2}$. The reflection coefficients are given by (39), where one has to insert for the corresponding interface, which we indicate by an additional index *i* (*i* = 1, 2),

$$r_{\text{TE}i} = \frac{q - i\varkappa_i}{q + i\varkappa_i}, \qquad r_{\text{TM}i} = \frac{\left(1 - \omega^2 / \omega_{pi}^2\right) q - i\varkappa_i}{\left(1 - \omega^2 / \omega_{pi}^2\right) q + i\varkappa_i}, \quad (120)$$

with $\varkappa_i = \sqrt{\omega_{pi}^2 - q^2}$. For sufficiently small ω , $\omega < \omega_{pi}$, these reflection coefficients are pure phase factors; that is, their

modula are equal to unity. Thus we can rewrite them in the form

$$r_{\text{TE}i} = e^{-i(\pi + 2\alpha_{\text{E}i})}, \qquad r_{\text{TM}i} = e^{-i2\alpha_{\text{E}i}}, \qquad (121)$$

with

$$\alpha_{\rm Ei} = \arctan \frac{q}{\sqrt{\omega_{pi}^2 - q^2}}, \qquad \alpha_{\rm Mi} = \arctan \frac{\omega^2 \sqrt{\omega_{pi}^2 - q^2}}{\left(\omega_{pi}^2 - \omega^2\right) q^2}.$$
(122)

This allows to cast (119) in the form

$$\varphi_{(a)}(i\omega) = \int_0^\omega dq \, q \ln\left(1 - e^{-i\psi}\right),\tag{123}$$

where one has to insert

$$\begin{split} \psi_{\rm E} &= 2\alpha_{\rm E1} + 2\alpha_{\rm E2} + q \quad ({\rm TE \ polarization}), \\ \psi_{\rm M} &= 2\alpha_{\rm M1} + 2\alpha_{\rm M2} + q \quad ({\rm TM \ polarization}). \end{split}$$
(124)

Like in the case of ideal conducting interfaces, (86), this simple structure allows rewriting the logarithm as

$$\ln\left(1 - e^{-i\psi}\right) = -i\frac{\psi}{2} + i\frac{\pi}{2} + \ln\left(2\sin\frac{\psi}{2}\right).$$
 (125)

As before, the remaining log does not contribute since its argument does not change sign for sufficiently small ω and we get with (63)

$$\Phi_{(a),TE}(\omega) = \int_{0}^{\omega} dq \, q\left(\psi_{E} - \pi\right),$$

$$\Phi_{(a),TM}(\omega) = \int_{0}^{\omega} dq \, q\left(\psi_{M} - \pi\right).$$
(126)

In these expressions, the integrations can be carried out explicitly and we come to

$$\Phi_{(a),TE}(\omega) = -\frac{\pi}{2}\omega^{2} + \frac{1}{3}\omega^{3} + 2\omega_{p1}^{2}h_{E}\left(\frac{\omega}{\omega_{p1}}\right) + 2\omega_{p2}^{2}h_{E}\left(\frac{\omega}{\omega_{p2}}\right),$$
(127)
$$\Phi_{(a),TM}(\omega) = -\frac{\pi}{2}\omega^{2} + \frac{1}{3}\omega^{3} + 2\omega_{p1}^{2}h_{M}\left(\frac{\omega}{\omega_{p1}}\right) + 2\omega_{p2}^{2}h_{M}\left(\frac{\omega}{\omega_{p2}}\right),$$

where

$$h_{\rm E}(z) = \int_0^z dq \, q \arctan \frac{q}{\sqrt{z^2 - q^2}}$$

= $\frac{z\sqrt{1 - z^2}}{4} + \frac{2z^2 - 1}{4} \arctan z$,
$$h_{\rm M}(z) = \int_0^z dq \, q \arctan \frac{z^2\sqrt{z^2 - q^2}}{q(1 - z^2)}$$

= $\frac{\pi}{4} \frac{z^4}{1 - 2z^2} + \frac{z^2(z^2 - 1)}{1 - 2z^2} \arcsin z$ (128)

result from the integrations in (126).

The expansion of these functions,

_

$$h_{\rm E}(z) = \sum_{i\geq 3} h_{\rm E,3} z^{i} = \frac{1}{3} z^{3} + \frac{1}{30} z^{5} + \frac{3}{280} z^{7} + O(z^{9}),$$

$$h_{\rm M}(z) = \sum_{i\geq 3} h_{\rm M,3} z^{i} = z^{3} - \frac{\pi}{4} z^{4} + \frac{7}{6} z^{5} \qquad (129)$$

$$- \frac{\pi}{2} z^{6} + \frac{269}{120} z^{7} + O(z^{8}),$$

_

can be used in (127) to obtain the expansions

$$\Phi_{(a),X}(\omega) = -\pi\omega^{2} + \left(\frac{1}{3} + \frac{1}{2}\left(\frac{1}{\omega_{p1}} + \frac{1}{\omega_{p2}}\right)h_{X,3}\right)\omega^{3} + \sum_{i\geq 4}\left(\frac{1}{\omega_{p1}^{i-2}} + \frac{1}{\omega_{p2}^{i-2}}\right)h_{X,i}\omega^{i},$$
(130)

where we used the notation X for TE and TM not to write down nearly the same formula twice. From this representation it is seen that the ideal conductor result (90) can be reobtained in the limit of both plasma frequencies becoming large.

4.3.2. Region (b). In this region we have a real η and, from (41) with (118) inserted, a real $\kappa = \sqrt{\omega_p^2 + \eta^2}$. The reflection coefficients (40) are, explicitly written,

$$r_{\rm TE} = \frac{\eta - \sqrt{\omega_p^2 + \eta^2}}{\eta + \sqrt{\omega_p^2 + \eta^2}},$$

$$r_{\rm TM} = \frac{\left(1 - \omega_p^2 / \omega^2\right)\eta - \sqrt{\omega_p^2 + \eta^2}}{\left(1 - \omega_p^2 / \omega^2\right)\eta + \sqrt{\omega_p^2 + \eta^2}}.$$
(131)

In the case, the two interfaces have different plasma frequencies; we have to insert ω_{p1} and ω_{p2} into the corresponding reflection coefficients r_i (i = 1, 2) (40) and in

$$\varkappa_i = \sqrt{\omega_{pi}^2 + \eta^2} \quad (i = 1, 2).$$
(132)

These coefficients are real. Thus the function (83),

$$\varphi_{\rm (b)}(i\omega) = \int_0^\infty d\eta \,\eta \,\ln\left(1 - r_1 r_2 e^{-\eta}\right),\tag{133}$$

seems to be real too. If this would be the case, it would not contribute to

$$\Phi_{(b)}(\omega) = i \left(\varphi_{(b)}(i\omega) - c.c.\right). \tag{134}$$

However, it happens that the argument of the logarithm in (134) changes sign not only for a finite ω as in the case of an ideal conductor, but also for arbitrarily small ω .

Physically this can be understood from the spectrum. We consider real ω with imaginary both momenta, $q = i\eta$ inside and $k_3 = i\varkappa$ outside the gap. The plasma model is known to have, for the TM polarization, such excitations, the surface modes (or surface plasmons). Further, the argument of the logarithm in (133) is proportional to the transmission coefficient of the system of two interfaces; thus it has zeros at the wave numbers corresponding to these excitations at a given frequency ω . Moreover, the argument of the logarithm has poles corresponding to the surface plasmons on the interfaces taken individually, where their reflection coefficients r_i (i = 1, 2) become infinite.

Since there are no surface plasmons for the TE polarization, we can be sure that the corresponding logarithm in (133) stays real and that this polarization does not contribute to (134). For the TM polarization we rewrite (133) using (40),

$$\varphi_{(b)}(i\omega) = \int_{0}^{\infty} d\eta \,\eta \left[-\ln\left(\varepsilon_{1}\eta + \varkappa_{1}\right) - \ln\left(\varepsilon_{2}\eta + \varkappa_{2}\right) \right. \\ \left. + \ln\left(\left(\varepsilon_{1}\eta + \varkappa_{1}\right)\left(\varepsilon_{2}\eta + \varkappa_{2}\right) - \left(\varepsilon_{1}\eta - \varkappa_{1}\right)\left(\varepsilon_{2}\eta - \varkappa_{2}\right)e^{-\eta}\right) \right].$$
(135)

Here, the arguments of the logarithms have no poles but only zeros. We denote the wave number η for the single plasmons by $\eta_{\text{single},i}$ (*i* = 1, 2). These follow from the poles of r_i ; that is, these are solutions of

$$\varepsilon_i \eta + \varkappa_i = 0$$
 (*i* = 1, 2). (136)

Using (118) and (132), these equations can be solved for η resulting in

$$\eta_{\text{single},i} = \frac{\omega^2}{\sqrt{\omega_{p\,i}^2 - 2\omega^2}} \quad (i = 1, 2).$$
 (137)

We denote the wave numbers of the plasmons in the system of two interfaces by $\eta_{\text{symm.}}$ and $\eta_{\text{antisymm.}}$. These notations account for the properties of the corresponding wave functions to have a symmetry in case of equal plasma frequencies. These wave numbers are solutions of the equation

$$1 - r_1 r_2 e^{-\eta} = 0, (138)$$

or, equivalently, of equating the argument of the third logarithm in (135) to zero.

15

It is known (see, e.g., Figure 2 in [10]) that $\eta_{\text{antisymm.}}$ is not real for small ω . Therefore it does not contribute in region (b). The solution $\eta_{\text{symm.}}$ of (138) exists for arbitrarily small ω and it has an expansion

$$\eta_{\text{symm.}} = \sum_{j \ge 0} a_j \omega^j, \tag{139}$$

whose coefficients can be easily calculated by inserting (139) into (138) and expanding in powers of ω . One obtains

$$\eta_{\text{symm.}} = \sqrt{2} \left(\frac{1}{\omega_{p1}} + \frac{1}{\omega_{p2}} \right) \omega + \frac{1}{6\sqrt{2}} \\ \times \left(\frac{6}{\omega_{p1}^4} + \frac{6}{\omega_{p1}^3 \omega_{p2}} + \frac{6}{\omega_{p1}^3} + \frac{1}{\omega_{p1}^2} + \frac{6}{\omega_{p1} \omega_{p2}^3} \right) \\ - \frac{1}{\omega_{p1} \omega_{p2}} + \frac{6}{\omega_{p2}^4} + \frac{6}{\omega_{p2}^3} + \frac{1}{\omega_{p2}^2} \right) \\ \times \sqrt{\frac{\omega_{p1} \omega_{p2}}{\omega_{p1} + \omega_{p2}}} \omega^3 + O(\omega^5).$$
(140)

In case of equal frequencies, this expression simplifies

$$\eta_{\text{symm.}}|_{\omega_{p1}=\omega_{p2}=\omega_{p}} = 2\frac{\omega}{\sqrt{\omega_{p}}} + \left(\frac{2}{\omega_{p}^{2}} + \frac{1}{\omega_{p}} + \frac{1}{12}\right) \left(\frac{\omega}{\sqrt{\omega_{p}}}\right)^{3} + \left(\frac{1}{\omega_{p}^{4}} + \frac{3}{\omega_{p}^{3}} + \frac{7}{6\omega_{p}^{2}} + \frac{1}{8\omega_{p}} + \frac{11}{2880}\right) \times \left(\frac{\omega}{\sqrt{\omega_{p}}}\right)^{5} + O\left(\omega^{7}\right).$$

$$(141)$$

The analytic continuation in $\varphi_{(b)}(i\omega)$, (133), is to be taken starting from large η where the expression is real because of the exponential $\exp(-\eta)$. When the argument of a logarithm, for decreasing η , passes zero, the logarithm acquires, from each passing, an addendum of $i\pi$. Thus we have in (134)

$$\Phi_{(b)}(\omega) = -2\pi \left[-\int_{0}^{\eta_{\text{single},1}} d\eta \,\eta - \int_{0}^{\eta_{\text{single},2}} d\eta \,\eta + \int_{0}^{\eta_{\text{symm.}}} d\eta \,\eta \right],$$
(142)
$$= -\pi \left(\eta_{\text{symm.}}^{2} - \eta_{\text{single},1}^{2} - \eta_{\text{single},1}^{2} \right).$$

Inserting (137) and (140), after reexpansion, we get

$$\Phi_{(b)}(\omega) = -2\pi \left(\frac{1}{\omega_{p1}} + \frac{1}{\omega_{p2}}\right)\omega^2 + \frac{\pi}{3} \left(2\left(\frac{1}{\omega_{p1}^2} + \frac{1}{\omega_{p2}^2}\right) + \frac{1}{\omega_{p1}\omega_{p2}}\right)$$

$$-6\left(\frac{1}{\omega_{p1}^{4}} + \frac{1}{\omega_{p1}^{3}\omega_{p2}} + \frac{1}{\omega_{p1}^{3}} + \frac{1}{\omega_{p2}^{3}} + \frac{1}{\omega_{p2}^{4}} + \frac{1}{\omega_{p2}^{3}}\right)\right)\omega^{4} + O\left(\omega^{6}\right),$$
(143)

which is, for equal plasma frequencies,

$$\Phi_{(b)}(\omega)_{\omega_{p1}}\Big|_{\omega_{p1}=\omega_{p2}=\omega_{p}}$$

= $-4\pi \frac{\omega^{2}}{\omega_{p}} + \frac{5\pi}{3} \left(1 - \frac{12}{5}\frac{1}{\omega_{p}} - \frac{24}{5}\frac{1}{\omega_{p}^{2}}\right) \frac{\omega^{4}}{\omega_{p}^{2}} + O\left(\omega^{6}\right).$ (144)

It is seen that, in the limit of large plasma frequencies, there is no contribution from region (b).

4.3.3. The Low Frequency Expansion. Adding the contributions from both regions we get the low temperature expansion for the plasma model. For the TE polarization, only region (a) contributes to $\Phi(\omega)$ and we have only to rewrite (130) adding the index "TE,"

$$\Phi_{\rm TE}(\omega) = -\frac{\pi}{2}\omega^2 + \left(\frac{1}{3} + \frac{2}{3}\left(\frac{1}{\omega_{p1}} + \frac{1}{\omega_{p2}}\right)\right)\omega^3 + \frac{1}{15}\left(\frac{1}{\omega_{p1}^3} + \frac{1}{\omega_{p2}^3}\right)\omega^5 + O(\omega^7).$$
(145)

For the TM polarization we have to add (130) and (144),

$$\Phi_{\rm TM}(\omega) = -\left(\frac{\pi}{2} + 2\left(\frac{1}{\omega_{p1}} + \frac{1}{\omega_{p2}}\right)\right)\omega^{2} \\ + \left(\frac{1}{3} + 2\left(\frac{1}{\omega_{p1}} + \frac{1}{\omega_{p2}}\right)\right)\omega^{3} \\ + \frac{\pi}{3}\left(1 - \frac{6\omega_{p2}}{\omega_{p1}^{2}} - \frac{6\omega_{p2}}{\omega_{p1}^{2}} - \frac{6}{\omega_{p1}^{2}} \\ - \frac{6\omega_{p1}}{\omega_{p2}^{3}} - \frac{6\omega_{p1}}{\omega_{p2}^{2}} + \frac{\omega_{p1}}{2\omega_{p2}} \\ + \frac{\omega_{p2}}{2\omega_{p1}} - \frac{6}{\omega_{p2}^{2}}\right)\frac{\omega^{4}}{\omega_{p1}\omega_{p2}} \\ + \frac{7}{3}\left(\frac{1}{\omega_{p1}^{3}} + \frac{1}{\omega_{p2}^{3}}\right)\omega^{5} + O(\omega^{7}),$$
(146)

which also simplifies

$$\Phi_{\rm TM}(\omega)_{\omega_{p1}=\omega_{p2}=\omega_{p}} = -\frac{\pi}{2} \left(1 + \frac{8}{\omega_{p}} \right) \omega^{2} + \frac{1}{3} \left(1 + \frac{12}{\omega_{p}} \right) \omega^{3} + \frac{2\pi}{3} \left(1 - \frac{6}{\omega_{p}} - \frac{12}{\omega_{p}^{2}} \right) \frac{\omega^{4}}{\omega_{p}^{2}} + \frac{14}{3} \frac{\omega^{5}}{\omega_{p}^{3}} + O\left(\omega^{6}\right),$$
(147)

in case of equal plasma frequencies.

Finally, for the complete electromagnetic case, we have to add the polarizations, (145) and (146), and get

$$\begin{split} \Phi_{\rm ED}(\omega) &= -\pi \left(1 + 2 \left(\frac{1}{\omega_{p1}} + \frac{1}{\omega_{p2}} \right) \right) \omega^2 \\ &+ \left(\frac{2}{3} + \frac{8}{3} \left(\frac{1}{\omega_{p1}} + \frac{1}{\omega_{p2}} \right) \right) \omega^3 \\ &+ \frac{\pi}{3} \left(1 - \frac{6\omega_{p2}}{\omega_{p1}^3} - \frac{6\omega_{p2}}{\omega_{p1}^2} - \frac{6}{\omega_{p1}^2} - \frac{6\omega_{p1}}{\omega_{p2}^3} \right) \\ &- \frac{6\omega_{p1}}{\omega_{p2}^2} + \frac{\omega_{p1}}{2\omega_{p2}} + \frac{\omega_{p2}}{2\omega_{p1}} - \frac{6}{\omega_{p2}^2} \right) \\ &\times \frac{\omega^4}{\omega_{p1}\omega_{p2}} + \frac{12}{5} \left(\frac{1}{\omega_{p1}^3} + \frac{1}{\omega_{p2}^3} \right) \omega^5 \\ &+ O\left(\omega^6 \right). \end{split}$$

The coefficients of this expansion, identified according to (70) and being inserted into (73), give the low temperature expansion for the plasma model.

As special case we note the corresponding formula,

$$\begin{split} \Phi_{\rm ED}(\omega)_{\omega_{p1}=\omega_{p2}=\omega_{p}} &= -\pi \left(1 + \frac{4}{\omega_{p}}\right) \omega^{2} + \frac{2}{3} \left(1 + \frac{8}{\omega_{p}}\right) \omega^{3} \\ &+ \frac{2\pi}{3} \left(1 - \frac{6}{\omega_{p}} - \frac{12}{\omega_{p}^{2}}\right) \frac{\omega^{4}}{\omega_{p}^{2}} + \frac{24}{5} \frac{\omega^{5}}{\omega_{p}^{3}} \\ &+ O\left(\omega^{6}\right), \end{split}$$
(149)

for equal plasma frequencies and

$$\Phi_{\rm ED}(\omega)_{\omega_{p1}=\infty,\omega_{p2}=\omega_{p}} = -\pi \left(1 + \frac{2}{\omega_{p}}\right)\omega^{2} + \frac{2}{3}\left(1 + \frac{4}{\omega_{p}}\right)\omega^{3} + \frac{\pi}{6}\left(1 - \frac{12}{\omega_{p}} - \frac{12}{\omega_{p}^{2}}\right)\frac{\omega^{4}}{\omega_{p}^{2}} + \frac{12}{5}\frac{\omega^{5}}{\omega_{p}^{3}} + O\left(\omega^{6}\right),$$
(150)

for one interface ideally conducting.

4.4. The Drude Model. The reflection coefficients for the Drude model are given by (39) or by (40) with the permittivity given by (46). As already mentioned in the Introduction, the limit $\gamma \rightarrow 0$ of vanishing dissipation parameter does not reproduce the free energy of the plasma model and there is a problem with thermodynamics. In the following subsections we consider first the case $T \rightarrow 0$ for fixed γ and, afterwards, the case of vanishing γ .

4.4.1. Fixed Dissipation Parameter. In this subsection we consider a fixed dissipation parameter γ . In that case the low temperature expansion of the free energy is given by (73) with coefficients following from the expansion (70).

As already mentioned, the limit $\gamma \rightarrow 0$ does not reproduce the free energy of the plasma model. Thus, even for fixed dissipation parameter, the low temperature expansion of the free energy in the Drude model is quite different from that of the plasma model and the ideal conductor results, on one or on both interfaces, and it cannot be obtained as some limiting case. For this reason, we consider the four cases introduced in Section 4.2 in Table 1. Also we restrict ourselves to the order ω , that is, to the order T^2 , which is the leading order for this model. On one side, higher orders are technically elaborate and on the other side, these are hardly of any use.

For the calculations we use the scheme of two regions introduced in Section 3, (76). In region (a) we use representation (82) with q as integration variable,

$$\varphi_{(a)}(i\omega) = \int_0^\omega dq \, q \, \ln\left(1 - r_1 r_2 e^{-iq}\right). \tag{151}$$

For the reflection coefficients one has to insert from (39) according to the case from Table 1 with $k_3 = \sqrt{(\varepsilon^{\text{Dr}}(-\omega) - 1)\omega^2 + q^2}$ and the permittivity

$$\varepsilon^{\rm Dr}\left(-\omega\right) = 1 - \frac{\omega_{\rm p}^2}{\omega\left(\omega - i\gamma\right)} \tag{152}$$

in place of (46) accounting for (66).

Now we make in (151) the substitution $q \rightarrow \omega q$. We get a factor ω^2 in front. The remaining integration remains finite in the limit $\omega \rightarrow 0$. Thus, the contribution from region (a) starts from ω^2 and is beyond what we are interested in.

In region (b) we have a real η and from (41) and (152)

$$\varkappa = \sqrt{\omega_p^2 \frac{\omega}{\omega - i\gamma} + \eta^2},\tag{153}$$

which is complex for all η . Thus, we have in (83)

$$\varphi_{\rm (b)}(i\omega) = \int_0^\infty d\eta \,\eta \,\ln\left(1 - r_1 r_2 e^{-\eta}\right), \qquad (154)$$

where we used the convention introduced with (93). Here, in distinction from the previous cases, the whole integration region contributes. It turns out that it is not possible to obtain an expansion, for $\omega \rightarrow 0$, by simple substitution and expansion of the integrand.

First we consider case 1 as defined in Table 1 and in (93). The function (154) takes the specific form

$$\varphi_{(1,b)}(i\omega) = \int_0^\infty d\eta \,\eta \,\ln\left(1 + r_{\rm TE}e^{-\eta}\right) \tag{155}$$

with

$$r_{\rm TE} = \frac{\eta - \sqrt{\omega_p^2 \left(\omega / \left(\omega - i\gamma\right)\right) + \eta^2}}{\eta + \sqrt{\omega_p^2 \left(\omega / \left(\omega - i\gamma\right)\right) + \eta^2}}.$$
(156)

For the expansion we use Appendix A. The integral in (155) is the same as in (A.1) with the substitutions

$$r_0 \longrightarrow -1, \qquad \Omega^2 \longrightarrow \omega_p^2 \frac{\omega}{\omega - i\gamma}.$$
 (157)

Its expansion for small Ω is given by (A.3) with the coefficients (A.18). From the leading order term of the expansion (A.3) we get for (155) in leading order in ω

$$\varphi_{(1,b)}(i\omega) = \frac{\omega_p^2}{4i\gamma} \left(\gamma_{\rm E} - 1 + \frac{1}{2} \ln \frac{4\omega_p^2 \omega}{i\gamma} \right) \omega + \frac{\omega_p^3 \omega^{3/2}}{3(-i\gamma)^{3/2}} + O\left(\omega^2\right).$$
(158)

After inserting into (63) we get finally

$$\Phi_{(1,b)}(\omega) = \frac{\omega_p^2}{2\gamma} \left(\gamma_{\rm E} - 1 + \frac{1}{2} \ln \frac{4\omega_p^2 \omega}{\gamma} \right) \omega$$

$$- \frac{\omega_p^3 \omega^{3/2}}{3\sqrt{2}\gamma^{3/2}} + O(\omega^2).$$
(159)

Since there is no contribution from region (a) to this order, the above is the complete result in leading order. This is just the case involving a logarithmic contribution shown in the expansions (70) and (73). Comparing these with (159), we can identify the coefficients,

$$\Phi_{(1),1} = \left(\gamma_{\rm E} - 1 + \frac{1}{2}\ln\frac{4\omega_p^2}{\gamma}\right)\frac{\omega_p^2}{4\gamma},$$

$$\widetilde{\Phi}_{(1),1} = \frac{\omega_p^2}{4\gamma}, \qquad \Phi_{(1),(3/2)} = -\frac{\omega_p^3}{3\sqrt{2}\gamma^{3/2}},$$
(160)

which, after insertion into (73), give the leading order terms in the low temperature expansion proportional to T^2 , $T^2 \ln T$, and $T^{3/2}$.

Next we consider case 2 from Table 1. Here we have

$$\varphi_{(2,b)}(i\omega) = \int_0^\infty d\eta \,\eta \,\ln\left(1 - r_{\rm TE}^2 e^{-\eta}\right),\tag{161}$$

with r_{TE} given by (156). In this case, for the leading order, it is possible to make the substitution $\eta \rightarrow \omega_p \sqrt{(\omega/(\omega + i\gamma))} \eta$ in the integral. After that the integrand can be expanded,

$$\varphi_{(2,b)}(i\omega) = \frac{\omega_p^2 \omega}{\omega + i\gamma} \int_0^\infty d\eta \,\eta \,\ln \frac{4\eta \sqrt{\eta^2 + i}}{\left(\eta + \sqrt{\eta^2 + i}\right)^2} + O\left(\omega^{3/2}\right).$$
(162)

The remaining integration is simple and after inserting into (63) the result is

$$\Phi_{(2)}(\omega) = \frac{2\ln 2 - 1}{2} \frac{\omega_p^2}{\gamma} \omega + O(\omega^{3/2}), \qquad (163)$$

remembering that there is no contribution from region (a).

The corresponding contribution to the free energy (the first term in (167) below) was obtained in [21]. In [22] (see also [23, 24]) also the next order, which is proportional to $\omega^{3/2}$, was calculated. This coefficient can be obtained exactly using the same method as above for the case 1. For this we rewrite (161) in the form

$$\varphi_{(2,b)}(i\omega) = \int_{0}^{\infty} d\eta \,\eta \,\ln\left(1 - r_{\rm TE}e^{-\eta/2}\right) + \int_{0}^{\infty} d\eta \,\eta \,\ln\left(1 + r_{\rm TE}e^{-\eta/2}\right),$$
(164)

reducing the problem, in this way, to the previous case. In both integrals we make the substitution $\eta \rightarrow 2\eta$. We get a factor of 4 in front of the integral and have to substitute $\Omega \rightarrow \Omega/2$ when applying (A.1). Now we use the expansion (A.3) from the Appendix A for the two integrals with $r_0 = +1$ for the first and $r_0 = -1$ for the second, together with the substitution of Ω according to (157). We restrict ourselves to the next-to-leading order (for higher orders one would need to calculate the corresponding contributions from region (a) too) and obtain from a_2 and a_3 in (A.18) and (A.20)

$$\varphi_{(2,b)}(i\omega) = \frac{1 - 2\ln 2}{4} \frac{\omega_p^2 \omega}{-i\gamma} + \frac{\omega_p^3}{12(-i\gamma)^{3/2}} \omega^{3/2} + O(\omega^2),$$
(165)

resulting with (79) in

$$\Phi_{(2)}(\omega) = \frac{2\ln 2 - 1}{2} \frac{\omega_p^2}{\gamma} \omega - \frac{1}{6\sqrt{2}} \frac{\omega_p^3}{\gamma^{3/2}} \omega^{3/2} + O(\omega^2).$$
(166)

In both contributions we observe a minus sign appearing from (63). The leading order coincides, of course, with the result from the integration in (162). Using (71), the corresponding contribution to the free energy, resulting from the TE polarization, reads

$$\Delta_{T} \mathscr{F}^{\text{TE}} = \frac{2\ln 2 - 1}{48} \frac{\omega_{p}^{2}}{\gamma} T^{2} - \frac{\zeta_{\text{R}} (5/2)}{16\sqrt{2}\pi^{3/2}} \frac{\omega_{p}^{3}}{\gamma^{3/2}} a T^{5/2} + O(T^{3}), \qquad (167)$$

where we restored the dependence on *a* using (21)–(25). The numerical coefficient $\zeta_{\rm R}(5/2)/(16\sqrt{2}\pi^{3/2}) = -\sqrt{2\pi}\zeta_{\rm R}(-3/2)/6 \sim 0.00191$ coincides with the one in [22] up to the sign. We mention that, using the formulas from Appendix A, higher orders can be written down too. These formulas can be used also to obtain the higher orders in case 1,

$$\Phi_{(1)}(\omega) = \frac{\omega_p^2}{2\gamma} \left(\gamma_{\rm E} - 1 + \frac{1}{2}\ln\frac{4\omega_p^2\omega}{\gamma}\right)\omega - \frac{1}{3\sqrt{2}}\frac{\omega_p^3}{\gamma^{3/2}}\omega^{3/2}.$$
$$+ O(\omega^2)$$
(168)

The remaining two cases from Table 1, which belong to the TM polarization, are easier if restricting to the leading order. Here we have to insert $r_{\rm TM}$, (40), with the permittivity (152) into (83). The direct expansion of the integrand for $\omega \rightarrow 0$ is possible. Using, for $\omega \rightarrow 0$,

$$\ln\left(1-r_{\rm TM}e^{-\eta}\right) = \frac{2i\gamma}{\left(e^{\eta}-1\right)\omega_p^2}\omega + \cdots, \qquad (169)$$

the integration over η can be carried out and one comes to

$$\Phi_{(3)}(\omega) = -\frac{2\pi^2 \gamma}{3\omega_p^2} \omega + \cdots .$$
 (170)

The last, case 4, can be treated in complete analogy and we get

$$\Phi_{(4)}(\omega) = -\frac{4\pi^2 \gamma}{3\omega_p^2} \omega + \cdots, \qquad (171)$$

which completes the calculation of the low temperature expansion (73) for the Drude model with fixed dissipation parameter.

4.4.2. Vanishing Dissipation Parameter. As already mentioned in the Introduction, there is a problem with the Drude model for vanishing dissipation parameter γ . The problem has two aspects. First, consider the entropy S, related to the usual relation (7) with the free energy (17), for $T \rightarrow 0$. In case, the relaxation parameter depends on temperature, $\gamma(T)$, and it decreases, for $T \rightarrow 0$, not slower than the first power of T,

$$\gamma(T) \underset{T \to 0}{\sim} T^{\alpha} \quad (\alpha > 1), \qquad (172)$$

there is a linear term in the expansion for $T \rightarrow 0$,

$$\mathscr{F} = E_0 + \mathscr{F}_1 T + \cdots, \qquad (173)$$

of the free energy \mathscr{F}^{Dr} of the Drude model which causes a nonvanishing contribution to the entropy for $T \to 0$,

$$\lim_{\gamma \to 0} S = -\mathcal{F}_1. \tag{174}$$

Such nonzero \mathcal{F}_1 constitutes a violation of the third law of thermodynamics (Nernst' heat theorem). It must be

mentioned that the above discussion applies to a dissipation parameter obeying (172). The importance of this case for the Casimir effect was discussed in [1, Chapt. 14.3.2].

The other aspect appears when considering the free energy of the Drude model for vanishing relaxation parameter, $\gamma \rightarrow 0$, at fixed temperature *T*. While the permittivity (43) turned into that of the plasma model,

$$\varepsilon^{\mathrm{Dr}} \underset{\gamma \to \infty}{\sim} \varepsilon^{\mathrm{pl}},$$
 (175)

and so do the reflection coefficients (39), the free energy does not turn into the free energy \mathcal{F}^{pl} of the plasma model,

$$\mathscr{F}^{\mathrm{Dr}} \underset{T \to \infty}{\sim} \mathscr{F}^{\mathrm{pl}} + \mathscr{F}_1 T, \qquad (176)$$

keeping, in the limit $\gamma \rightarrow 0$, an additional contribution, where \mathcal{F}_1 is just the same as in (174). This contribution is, from a physical point of view, unsatisfactory since a small, or even vanishing, dissipation should have a correspondingly small effect on measurable quantities like the force (\mathcal{F}_1 depends on the separation *a*).

It is interesting to mention that the experimental verification of the Casimir force, in a number of experiments, favors the plasma model and rules out the Drude model [2], while other experiments support the Drude model [25] (but have been questioned in [26]). In the experiments the dissipation parameter is small, a typical value is $\gamma = 0.035$ eV while $\omega_p = 9$ eV for gold. Now, if assuming that the correct formula, describing the Casimir force in case of dissipation, is perturbative in γ , it would be clear that the dissipation gives only a small addendum which does not show up in the experiments to date.

There are two ways to derive \mathcal{F}_1 . The *first way* uses the representation (17) in terms of Matsubara frequencies. It is a property of the reflection coefficients (40),

$$r_{\rm TE}^{\rm Dr} = \frac{\eta - \varkappa_l}{\eta + \varkappa_l}, \qquad r_{\rm TM}^{\rm Dr} = \frac{\varepsilon^{\rm Dr}\left(i\xi_l\right)\eta - \varkappa_l}{\varepsilon^{\rm Dr}\left(i\xi_l\right)\eta + \varkappa_l}, \qquad (177)$$

with, from (47),

$$\varepsilon^{\mathrm{Dr}}\left(i\xi_{l}\right) = 1 + \frac{\omega_{p}^{2}}{\xi_{l}\left(\xi_{l}+\gamma\right)},\tag{178}$$

$$\varkappa_l = \sqrt{\omega_p^2 \frac{\xi_l}{\xi_l + \gamma} + \eta^2},\tag{179}$$

to have a sufficiently different behavior for $l \neq 0$ and l = 0. For l = 0 we have $\varkappa_0 = \eta$ and $\varepsilon^{\text{Dr}}(0) = \infty$. Hence, for the reflection coefficients

$$r_{\rm TE}^{\rm Dr} = 0, \quad r_{\rm TM}^{\rm Dr} = 1 \quad (l = 0)$$
 (180)

holds, while in the plasma model, where we have still $\varepsilon^{pl}(0) = \infty$, but from (44),

$$\varkappa_l = \sqrt{\omega_p^2 + \eta^2},\tag{181}$$

a $\varkappa_0 \neq \eta$, the relations

$$r_{\rm TE}^{\rm pl} = \frac{\eta - \sqrt{\omega_p^2 + \eta^2}}{\eta + \sqrt{\omega_p^2 + \eta^2}}, \qquad r_{\rm TM}^{\rm pl} = 1 \qquad (l = 0)$$
(182)

hold. In this way, the contribution from l = 0 to the Matsubara sum is different for both models. It must be mentioned that in the Matsubara representation the (l = 0)-contribution to the TE polarization is the only place where this difference shows up. All other contributions to the free energy in the Drude model turn into their counterparts in the plasma model. Thus, for $\gamma \rightarrow 0$, the difference in the free energies between both models,

$$\lim_{\gamma \to 0} \left(\mathscr{F}^{\mathrm{Dr}} - \mathscr{F}^{\mathrm{pl}} \right) = \mathscr{F}_1 T, \tag{183}$$

results just from the (l = 0)-contribution in the TE polarization to the free energy of the plasma model; see [3]. The contribution from the Drude model vanishes along with the reflection coefficient $r_{\text{TE}}^{\text{Dr}}$, (180). This difference can be calculated easily from (17),

$$\mathscr{F}_1 = -\frac{1}{4\pi^2}\varphi\left(0\right) \tag{184}$$

with, from (18),

$$\varphi(0) = \int_0^\infty dk \, k \, \ln\left(1 - r_1(\omega_p, k)^2 e^{-k}\right).$$
(185)

Here we used, for l = 0, (179) and $\eta = k$ which follows from (33) and (40). Equations (184) and (185) were first obtained in [3]. For the reflection coefficient in (185) we introduced, with

$$r_1(\omega_p, k) = \frac{k - \sqrt{\omega_p^2 + k^2}}{k + \sqrt{\omega_p^2 + k^2}},$$
(186)

a separate notation, which will be used several more times below. It results from the TE polarization, (131),

$$r_1\left(\omega_p,\eta\right) = r_{\rm TE}^{\rm pl}.\tag{187}$$

The function \mathscr{F}_1 depends on one variable ω_p only. We make this fact explicit by writing

$$\mathscr{F}_{1} \equiv \mathscr{F}_{1}\left(\omega_{p}\right) = -\frac{1}{4\pi^{2}} \int_{0}^{\infty} dk \, k \, \ln\left(1 - r_{1}\left(\omega_{p}, k\right)^{2} e^{-k}\right).$$
(188)

This function can be easily calculated numerically since the integral is rapidly converging. A plot is shown in Figure 3. The asymptotic of this function for large argument, which by means of (45) corresponds to small skin depths, can be

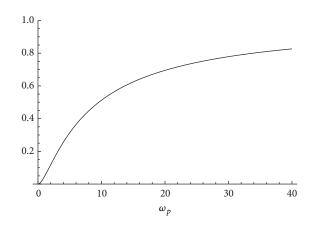


FIGURE 3: The function $\mathscr{F}_1(\omega_p)$ normalized to its value $\mathscr{F}_1(\infty) = -\zeta(3)/4\pi^2$, (189), at infinite ω_p .

easily obtained from expanding the integrand in (188) with subsequent integration,

$$\mathcal{F}_{1} = \frac{-1}{4\pi^{2}} \times \left(\zeta_{R}(3) - 8\zeta_{R}(3) \frac{1}{\omega_{p}} + 48\zeta_{R}(3) \frac{1}{\omega_{p}^{2}} + 16\left(-16\zeta_{R}(3) + \zeta_{R}(5) \right) \frac{1}{\omega_{p}^{3}} + \cdots \right).$$
(189)

The asymptotic expansion for small argument is more elaborate and we represent it in the Appendix A, (A.3), where one needs to put $r_0 = 1$ with coefficients given by (A.20).

It must be mentioned that the above derivation of \mathcal{F}_1 does not depend on which of the two aspects mentioned above is considered. Moreover, it holds also in the high temperature limit which is, in the leading order, for all models given by the zeroth Matsubara frequency,

$$\mathscr{F}_{T \to \infty} \frac{T}{4\pi^2} \varphi(0),$$
 (190)

which vanishes for the TE contribution to the Drude model whereas it is the same in both models for the TM polarization. In this way, the TE contribution is missing in the Drude model which, for example, at large separation, where both polarizations give the equal ideal conductor contributions to the plasma model, amounts for as much as the half of the free energy.

The *second way* to derive \mathcal{F}_1 starts after the application of the Abel-Plana formula, that is, from (60) and (62) with the permittivity $\varepsilon^{\text{Dr}}(-\omega)$, (152), inserted. The reflection coefficients are

$$r_{\text{TE}}^{\text{Dr}}\left(-\omega,\gamma\right) = \frac{\eta - \sqrt{-\omega_p^2\left(\omega/\left(\omega - i\gamma\right)\right) + \eta^2}}{\eta + \sqrt{-\omega_p^2\left(\omega/\left(\omega - i\gamma\right)\right) + \eta^2}}$$

$$= \frac{\left(1 - \left(\omega_p^2/\omega\left(\omega - i\gamma\right)\right)\right)\eta - \sqrt{-\omega_p^2\left(\omega/\left(\omega - i\gamma\right)\right) + \eta^2}}{\left(1 - \left(\omega_p^2/\omega\left(\omega - i\gamma\right)\right)\right)\eta + \sqrt{-\omega_p^2\left(\omega/\left(\omega - i\gamma\right)\right) + \eta^2}},$$
(191)

where we also indicated the dependence on γ explicitly. We remind that for $\gamma \rightarrow 0$ these coefficients turn into that of the plasma model. Thus, a difference between both models may follow only if this limit and the integrations do not commute. Further we mention that both expressions, \mathscr{F}^{Dr} and \mathscr{F}^{pl} , do exist. Both can be obtained and coincide when carrying out formally the limit in the integrand. However, as known, this is a necessary, but not a sufficient condition. In fact, one needs a uniform convergence of the integrand, which is not there. Namely, this limit is not uniform for the TE-contribution,

$$\lim_{\gamma \to 0} r_{\text{TE}}^{\text{Dr}}(\omega, \gamma) = r_1(\Omega),$$

$$\lim_{\omega \to 0} r_{\text{TE}}^{\text{Dr}}(\omega, \gamma) = 0.$$
(192)

In fact, this is the same behavior as observed in (180) in the Matsubara representation.

Within the representation (62) of the free energy, the noncommutativity of the limits (192) shows up in the TE polarization in region (b), defined in (76). In region (a), from the integration volume, there is an additional factor ω^2 which ensures the commutativity of the limits. Thus we are faced with region (b),

$$\Delta_T \mathscr{F}_{(b)TE} = \frac{1}{4\pi^2} \int_0^\infty d\omega \, \frac{1}{e^{\omega/T} - 1} i\left(\varphi\left(i\omega\right) - \text{c.c.}\right), \quad (193)$$

where

$$\varphi(i\omega) = \int_0^\infty d\eta \,\eta \ln\left(1 - \left(r_{\rm TE}^{\rm Dr}(-\omega,\gamma)\right)^2 \,e^{-\eta}\right),\qquad(194)$$

and we used (187).

Now, in order to account for (192), we split the integration region in (193) into two parts,

$$\Delta_T \mathscr{F}_{(b) TE} = A + B, \tag{195}$$

with

$$A = \frac{1}{4\pi^2} \int_0^1 d\omega \frac{1}{e^{\omega/T} - 1} i \left(\varphi \left(i\omega\right) - \text{c.c.}\right),$$

$$B = \frac{1}{4\pi^2} \int_1^\infty d\omega \frac{1}{e^{\omega/T} - 1} i \left(\varphi \left(i\omega\right) - \text{c.c.}\right).$$
(196)

In part *A* we substitute $\omega \rightarrow \omega \gamma$,

$$A = \frac{\gamma}{4\pi^2} \int_0^{1/\gamma} d\omega \frac{1}{e^{\omega\gamma/T} - 1} i\left(\psi\left(i\omega\right) - \text{c.c.}\right)$$
(197)

with

$$\psi(i\omega) \equiv \varphi(i\omega\gamma)$$
$$= \int_{0}^{\infty} d\eta \,\eta \,\ln\left(1 - r_{1}\left(\omega_{p}\sqrt{\frac{\omega}{\omega-i}},\eta\right)^{2}e^{-\eta}\right) \quad (198)$$

which, in fact, does not depend on γ . We used with (191)

$$r_{\rm TE}^{\rm Dr}(\omega,\omega\gamma) = r_1\left(\omega_p\sqrt{\frac{\omega}{\omega-i}},\eta\right)$$
(199)

with $r_1(\Omega, \eta)$ defined in (186). After this substitution we can put $\gamma = 0$ in the integrand and in the upper integration limit, or tend $T \rightarrow 0$ assuming a temperature dependent $\gamma(T)$ with $\lim_{T \rightarrow 0} \gamma(T)/T = 0$ in (197) and obtain

$$A(\gamma \longrightarrow 0) = \frac{T}{4\pi^2} \int_0^\infty \frac{d\omega}{\omega} i(\psi(i\omega) - \text{c.c.}).$$
 (200)

In part B we can put $\gamma = 0$ directly in the integrand and in the lower integration limit and obtain the corresponding contribution to the plasma model.

In this way, we reobtain (183) with the right hand side given by *A*, (200). The last step is to carry out the integration over ω in (200). This is possible using (B.5) accounting for $\varphi(0) = 0$, which holds for the function (198), and we get

$$A(\gamma \longrightarrow 0) = \mathcal{F}_1 T \tag{201}$$

with \mathcal{F}_1 given by (188).

In fact, the division (195) of $\Delta_T \mathcal{F}_{(b)TE}$ was observed in [13] in an attempt to pass from the Matsubara summation to an integration over real frequencies, just the same way as one does applying the Abel-Plana formula. In [13] what happens to the integration path under deformation, $\xi = \omega e^{-i\beta}$, with β changing from $\beta = 0$ to $\beta = \pi/2$ was shown. It was found (see [13, page 9]) that this path with increasing β develops a selfintersection and that, for $\beta = \pi/2$ in the limit of $\gamma \to 0$, it decays into two separate pathes which just correspond to the two contributions, *A* and *B*, in (195). In [13] this contribution was found analytically.

4.5. *Insulator Described by Oscillator Model.* For an insulator, we use the permittivity given by (48) and for the low temperature expansion we need to insert

$$\varepsilon^{\text{insul.}}(-\omega) = 1 + \sum_{j} \frac{g_j}{\omega_j^2 - \omega^2 + i\gamma_j \omega}$$
(202)

into $\varphi(i\omega)$, (83). Like in Section 4.2, with the permittivity (202), the free energy of an ideal conductor does not follow in any limit. Therefor we use in this section also the four cases, introduced with Table 1.

We start with the special case of no dissipation, $\gamma_j = 0$ in (202). This is a real permittivity. We expand it for small ω ,

$$\varepsilon^{\text{insul.}}(-\omega) = \varepsilon_0 + \frac{\omega^2}{\omega_0^2} + \cdots$$
 (203)

with

$$\varepsilon_0 = 1 + \sum_j \frac{\mathcal{G}_j}{\omega_j^2}, \qquad \frac{1}{\omega_0^2} = \sum_j \frac{\mathcal{G}_j}{\omega_j^4}.$$
 (204)

The absence of an imaginary part in (203) allows using the results obtained in Section 4.2 for fixed permittivity and simply to insert (203) into (115), (117), and (116) with subsequent reexpansion in powers of ω . Since the expansion in (203) is in even powers of ω , the first correction due to (203) occurs in the order ω^4 and the next in order ω^5 . Denoting the coefficients of the expansion according to (70), one has to substitute, besides $\varepsilon_0 \rightarrow \varepsilon_0$, in the coefficients

$$\Phi_{(k),4} \longrightarrow \Phi_{(k),4} + \frac{1}{\omega_0^2} \Phi_{(k),2},$$

$$\Phi_{(k),5} \longrightarrow \Phi_{(k),5} + \frac{1}{\omega_0^2} \Phi_{(k),2},$$
(205)

where (k) denotes the case according to Table 1.

Now we allow for dissipation, $\gamma_j \neq 0$. In this case the expansion of the permittivity is

$$\varepsilon^{\text{insul.}}(-\omega) = \varepsilon_0 - i\gamma_0\omega + \cdots$$
 (206)

with

$$\gamma_0 = \sum_j \frac{\mathcal{G}_j \gamma_j}{\omega_j^4}.$$
 (207)

Cross terms, involving corrections from both, (203) and (206), do not occur in the orders which we are interested in.

We divide the integration in $\varphi(i\omega)$ into the regions (76). In region (a) we use the same formula, (96) as in Section 4.2. We can go the same way as there and obtain an expansion which starts from ω^3 which will be nonleading. The leading contribution comes from region (b). Here we have to use (83),

$$\varphi_{(b)}(i\omega) = \int_0^\infty d\eta \,\eta \ln\left(1 - r_1 r_2 e^{-\eta}\right), \qquad (208)$$

with the reflection coefficients (40) to be inserted according to the cases in Table 1. As it would be too elaborate and of less use to get higher orders of the expansion for small ω , we restrict ourselves here to the leading order, which is ω , and to the logarithmic contribution in order ω^3 , that is, the contribution being proportional to $\ln \omega \omega^3$, which is easy to obtain. We do not calculate the contributions proportional to ω^3 without logarithm. The simple reason for this restriction is in the structure of the integrand in (208), where an expansion in powers of ω delivers powers of η in the denominator which make the integration over η divergent. Also, a substitution $\eta \rightarrow \eta \omega$ is not helpful since it produces a problem on the upper interaction boundary. The leading order can be obtained from expanding the logarithm in (208) in powers of ω ,

$$\ln(1 - r_1 r_2 e^{-\eta}) = f_1(\eta) \omega + f_3(\eta) \omega^3 + \cdots .$$
 (209)

We consider here odd powers of ω only since the even powers will drop out later from the imaginary part. The function $f_1(\eta)$ is integrable, whereas the function $f_3(\eta)$ behaves as

$$f_3(\eta) = \frac{f_{30}}{\eta^2} + O(1)$$
(210)

TABLE 3: The coefficients $\Phi_{(k),1}$ and $\widetilde{\Phi}_{(k),3}$ calculated in Section 4.5 for an insulator with dissipation.

Case	$\Phi_{(k),1}$	$\widetilde{\Phi}_{(k),3}$
1	0	$\frac{1}{2}\gamma_0$
2	0	0
3	$-\frac{4}{\varepsilon_0^2-1}\text{Li}_2\left(\frac{\varepsilon_0-1}{\varepsilon_0+1}\right)\gamma_0$	$-\frac{(\varepsilon_0^2+2\varepsilon_0-1)}{(\varepsilon_0+1)^2}\gamma_0$
4	$-\frac{8}{\varepsilon_0^2-1}\mathrm{Li}_2\left(\frac{\varepsilon_0-1}{\varepsilon_0+1}\right)\gamma_0$	$-\frac{(\varepsilon_0-1)(\varepsilon_0+3)}{(\varepsilon_0+1)^2}\gamma_0$

for $\eta \rightarrow 0$. This behavior results in a logarithmic singularity when inserted into (208). As a consequence, the expansion of the function $\Phi(\omega)$ has a logarithmic contribution,

$$\Phi_{(k)}\left(\omega\right) = \Phi_{(k),1}\omega + \left(\Phi_{(k),3} + \widetilde{\Phi}_{(k),3}\right)\omega^3 + O\left(\omega^5\right), \quad (211)$$

where we used the notation of (70). The coefficients $\Phi_{(k),1}$ can be obtained by simple integration from $f_1(\eta)$ for a specific case according to Table 1,

$$\Phi_{(k),1} = \int_0^\infty d\eta \,\eta i \left(f_1(\eta) - \text{c.c.} \right). \tag{212}$$

For the coefficient $\widetilde{\Phi}_{(k),3}$ we split the integration,

$$\int_{0}^{\infty} d\eta \,\eta i \left(f_{3} \left(\eta \right) - \text{c.c.} \right) = \int_{0}^{\omega} d\eta \,\eta i \left(f_{3} \left(\eta \right) - \text{c.c.} \right)$$

$$+ \int_{\omega}^{\infty} d\eta \,\eta i \left(f_{3} \left(\eta \right) - \text{c.c.} \right).$$
(213)

The leading contribution comes from the lower integration limit in the second term of the right side and we get

$$\widetilde{\Phi}_{(k),3} = -i(f_{30} - \text{c.c.}).$$
 (214)

As said already, we do not calculate $\Phi_{(k),3}$. The results are shown in Table 3. These contributions are all due to dissipation. In order to get the corresponding results for the electromagnetic case, the polarizations must be added, cases 1 and 3 for an ideal conductor in front of an insulator and cases 2 and 4 for two insulators.

4.6. The Case of dc Conductivity. In this subsection we investigate the contribution of a dc conductivity to the free energy. For imaginary frequency, the permittivity is given by

$$\varepsilon^{\rm dc}\left(i\xi\right) = \varepsilon_0 + \frac{4\pi\sigma}{\xi},\tag{215}$$

assuming $\varepsilon_0 \neq 1$. The behavior of this model is quite similar to the Drude model considered in Section 4.4. Here, it is the conductivity σ , which describes the dissipation of energy. The counterpart, in which the free energy corresponding to (215) does not turn, is the insulator considered in the preceding subsection in place of the plasma model in Section 4.4. In the following subsections we consider separately the cases of nonvanishing and of vanishing conductivity σ . 4.6.1. Fixed Conductivity σ . The case of a fixed conductivity σ , not depending on temperature, is in fact nonphysical and of rather academic interest. We include it here since the calculations go in parallel with a fixed dissipation parameter γ in the Drude model, only with the role of the two polarizations interchanged. In both cases the permittivity behaves the same way for small frequency; it has ω in the denominator to the first power. The difference between both is in the behavior for large frequency, where $\varepsilon^{dc}(\omega) \rightarrow \varepsilon_0$ with $\varepsilon_0 \neq 1$, whereas $\varepsilon^{Dr}(\omega) \rightarrow 1$ in this limit.

For the calculation we use the division into cases, given by Table 1, and into regions (76). We are interested in the leading order only which is ω , including $\omega \ln \omega$. The region (a) gives contributions starting from ω^2 , which we do not consider. Following (83), in region (b) we have to consider

$$\varphi_{(k)}(i\omega) = \int_0^\infty d\eta \,\eta \,\ln\left(1 - r_1 r_2 e^{-\eta}\right)$$
(216)

with r_1 and r_2 to be substituted according to Table 1 by one of the reflection coefficients from (40) with the permittivity

$$\varepsilon^{\rm dc}\left(-\omega\right) = \varepsilon_0 + \frac{4\pi\sigma}{i\omega},\tag{217}$$

and \varkappa from (41).

The further considerations are in parallel with the Drude model, Section 4.4, and we do not repeat all discussions. For the case 1, for the function $\varphi_{(1)}(i\omega)$, we use (A.1), where we have to substitute

$$r_0 \longrightarrow -1, \qquad \Omega^2 \longrightarrow 4\pi i \sigma \omega - (\varepsilon_0 - 1) \omega^2.$$
 (218)

From the leading order coefficient from (A.18) and taking the imaginary part according to (63), we get

$$\Phi_{(1)}(\omega) = 2\pi\sigma \left(-1 + \gamma_{\rm E} + \frac{1}{2}\ln\left(16\pi\sigma\omega\right)\right)\omega + O\left(\omega^{3/2}\right),\tag{219}$$

which has a logarithmic contribution.

Case 2 is easier. After substituting $\eta \rightarrow \sqrt{\omega \eta}$ in (216), one can expand the integrand,

$$\varphi_{(2)}(i\omega) = \int_0^\infty d\eta \,\eta \,\ln \frac{4\eta \sqrt{\eta^2 + 4\pi p\sigma}}{\left(\eta + \sqrt{\eta^2 + 4\pi i\sigma}\right)^2} + O\left(\omega^{3/2}\right)$$
(220)

with subsequent integration. This results in

$$\Phi_{(2)}(\omega) = 2\pi\sigma (\ln 2 - 1) \omega + O(\omega^{3/2}).$$
(221)

In the leading order, considered here, the results are in parallel with the Drude case, considered in Section 4.4.1. This can be seen comparing the substitutions (157) and (218). To leading order these are connected by the substitution $\omega_p^2/\gamma \rightarrow 4\pi\sigma$. This holds also for the next-to-leading order, which is proportional to $\omega^{3/2}$ and which results from the

Advances in Mathematical Physics

coefficient a_3 from the Appendix A. In this way, the formulas (166) and (168) from the Drude model translate by the above transformation into the corresponding formulas for fixed dc conductivity. It is seen this way that there is no dependence on ε_0 in the considered orders of the expansion.

In the cases 3 and 4, that is, for the TM polarization, one expands the integrand directly for small ω ,

$$\varphi_{(3)}(i\omega) = \int_0^\infty d\eta \frac{\eta}{2\pi i\sigma \left(e^{\eta} - 1\right)} + O\left(\omega^2\right), \qquad (222)$$

which results in

$$\Phi_{(3)}(\omega) = -\frac{\pi}{6\sigma}\omega + O(\omega^2). \qquad (223)$$

In case 4 the result is just twice,

$$\Phi_{(4)}(\omega) = -\frac{\pi}{3\sigma}\omega + O(\omega^2).$$
(224)

These results are similar to that of the Drude model, Section 4.4.1, and can be obtained from (170) and (171) by the above substitution.

4.6.2. Vanishing Conductivity σ . In this subsection we consider the free energy for vanishing dissipation parameter, $\sigma \rightarrow 0$. As before in the Drude model there are two aspects. The first is the entropy *S*, (7), having a residual value

$$\lim_{T \to 0} S = -\mathcal{F}_1^{\sigma} \tag{225}$$

similar to (174) for vanishing temperature in case σ goes to zero not slower than the first power of the temperature such that

$$\lim_{T \to 0} \frac{\sigma(T)}{T} = 0 \tag{226}$$

holds. The second aspect is that the free energy with dc conductivity, \mathscr{F}^{dc} , for $\sigma \to 0$ at fixed temperature, does not reproduce that of the insulator $\mathscr{F}^{\text{insul.}}$ considered in Section 4.5,

$$\mathscr{F}^{dc} \underset{T \to 0}{\sim} \mathscr{F}^{insul.} + \mathscr{F}^{\sigma}_{1}T,$$
 (227)

where \mathscr{F}_1^{σ} is the same as in (225). The comments made on this in the Drude model apply here too.

There are two ways to show the above statement and to calculate \mathscr{F}_1^{σ} . The first way uses the Matsubara representation. The reflection coefficients are given by (40) with (41) and the permittivity (215),

$$r_{\rm TE}^{\rm dc}\left(\xi_{l},\sigma\right) = \frac{\eta - \sqrt{\varepsilon_{0}\xi_{l}^{2} + 4\pi\sigma\xi_{l} + \eta^{2}}}{\eta + \sqrt{\varepsilon_{0}\xi_{l}^{2} + 4\pi\sigma\xi_{l} + \eta^{2}}},$$

$$(\epsilon_{0} + 4\pi\sigma/\xi_{l})\eta - \sqrt{\varepsilon_{0}\xi_{l}^{2} + 4\pi\sigma\xi_{l} + \eta^{2}}$$

$$(228)$$

$$r_{\rm TM}^{\rm dc}\left(\xi_l,\sigma\right) = \frac{\left(\varepsilon_0 + 4\pi\sigma/\xi_l\right)\eta - \sqrt{\varepsilon_0\xi_l + 4\pi\sigma\xi_l + \eta}}{\left(\varepsilon_0 + 4\pi\sigma/\xi_l\right)\eta + \sqrt{\varepsilon_0\xi_l^2 + 4\pi\sigma\xi_l + \eta^2}},$$

and the corresponding coefficients for the insulator are given by the above for $\sigma = 0$,

$$r_{\rm TE}^{\rm insul.}(\xi_l) = \frac{\eta - \sqrt{\varepsilon_0 \xi_l^2 + \eta^2}}{\eta + \sqrt{\varepsilon_0 \xi_l^2 + \eta^2}},$$

$$r_{\rm TM}^{\rm insul.}(\xi_l) = \frac{\varepsilon_0 \eta - \sqrt{\varepsilon_0 \xi_l^2 + \eta^2}}{\varepsilon_0 \eta + \sqrt{\varepsilon_0 \xi_l^2 + \eta^2}}$$
(229)

for all *l*. Now, there is a difference between both for zero Matsubara frequency, l = 0. For dc conductivity we have

$$r_{\rm TE}^{\rm dc}(0,\sigma) = 0, \qquad r_{\rm TM}^{\rm dc}(0,\sigma) = 1,$$
 (230)

whereas, for the insulator,

$$r_{\rm TE}^{\rm insul.}(0) = 0, \qquad r_{\rm TM}^{\rm insul.}(0) = \frac{\varepsilon_0 - 1}{\varepsilon_0 + 1},$$
 (231)

hold. As compared to the Drude model, in this case the TM polarization delivers the difference. In all other contributions the limit $\sigma \rightarrow 0$ is smooth and we get

$$\lim_{\sigma \to 0} \left(\mathscr{F}^{\rm dc} - \mathscr{F}^{\rm insul.} \right) = \mathscr{F}_1^{\sigma} T \tag{232}$$

with

$$\mathscr{F}_{1}^{\sigma} = \frac{1}{4\pi^{2}} \int_{0}^{\infty} d\eta \,\eta \left(\ln \left(1 - e^{-\eta} \right) - \ln \left(1 - r_{0}^{2} e^{-\eta} \right) \right) \quad (233)$$

with

$$r_0 = \frac{\varepsilon_0 - 1}{\varepsilon_0 + 1}.\tag{234}$$

The integration can be carried out delivering

$$\mathscr{F}_{1}^{\sigma} = \frac{1}{4\pi^{2}} \left(\zeta_{\mathrm{R}} \left(3 \right) - \mathrm{Li}_{3} \left(r_{0}^{2} \right) \right)$$
(235)

(see [27]), which comes in place of (188) in the Drude model.

The second way to derive \mathscr{F}_1^{σ} starts from representation (60) with (63) and the permittivity (215). The reflection coefficients are

$$r_{\rm TE}^{\rm dc}(-\omega,\sigma) = \frac{\eta - \sqrt{\varepsilon_0 \omega^2 - 4\pi i \sigma \omega + \eta^2}}{\eta + \sqrt{\varepsilon_0 \omega^2 - 4\pi i \sigma \omega + \eta^2}},$$
$$r_{\rm TM}^{\rm dc}(-\omega,\sigma) = \frac{\left(\varepsilon_0 + 4\pi i \sigma/\omega\right)\eta - \sqrt{\varepsilon_0 \omega^2 - 4\pi i \sigma \omega + \eta^2}}{\left(\varepsilon_0 + 4\pi i \sigma/\omega\right)\eta + \sqrt{\varepsilon_0 \omega^2 - 4\pi i \sigma \omega + \eta^2}}.$$
(236)

The coefficient of the TM polarization does not have a limit for $\sigma \rightarrow 0$ which would be uniform in ω . Again, the interesting contribution comes from region (b),

$$\Delta_T \mathscr{F}_{\mathrm{TM}}^{\mathrm{dc}} = \frac{1}{4\pi^2} \int_0^\infty d\eta \,\eta \ln\left(1 - \left(r_{\mathrm{TE}}^{\mathrm{dc}}(-\omega,\sigma)\right)^2 e^{-\eta}\right), \quad (237)$$

which we split also,

$$\Delta_T \mathscr{F}_{\mathrm{TM}}^{\mathrm{dc}} = A + B, \qquad (238)$$

with

$$A = \frac{1}{4\pi^2} \int_0^1 d\omega \frac{1}{e^{\omega/T} - 1} i \left(\varphi \left(i\omega\right) - \text{c.c.}\right),$$

$$B = \frac{1}{4\pi^2} \int_1^\infty d\omega \frac{1}{e^{\omega/T} - 1} i \left(\varphi \left(i\omega\right) - \text{c.c.}\right).$$
(239)

The part *B* turns for $\sigma \rightarrow 0$ into the corresponding one of the insulator. In *A* we substitute $\omega \rightarrow \omega \sigma$,

$$A = \frac{\sigma}{4\pi^2} \int_0^{1/\sigma} d\omega \, \frac{1}{e^{\omega\sigma/T} - 1} \, i\left(\psi\left(i\omega\right) - \text{c.c.}\right) \tag{240}$$

with

$$\psi(i\omega) \equiv \varphi(i\omega\sigma),$$

=
$$\int_{0}^{\infty} d\eta \eta \ln\left(1 - r_{1}\left(\varepsilon_{0} + \frac{4\pi i}{\omega}, \eta\right)^{2} e^{-\eta}\right).$$
 (241)

The function $r_1(\Omega, \eta)$ is given by (186) as before and $\psi(i\omega)$ is, in fact, independent of σ .

Now we can tend $\sigma \rightarrow 0$ in (240) and get

$$A(\sigma \longrightarrow 0) = \frac{T}{4\pi^2} \int_0^\infty \frac{d\omega}{\omega} i(\psi(i\omega) - \text{c.c.})$$
(242)

The last step is to apply (B.5) with $\varphi(i\omega) \rightarrow \psi(i\omega)$ which results in

$$A\left(\sigma \longrightarrow 0\right) = \mathscr{F}_{1}^{\sigma}T \tag{243}$$

and finishes the second way to derive \mathscr{F}_1^{σ} .

4.7. Hydrodynamic Model for Graphene. The hydrodynamic model is described by the reflection coefficients (51). Like in the plasma model in Section 4.3, we allow for different plasma frequencies, ω_{pi} (i = 1, 2), in the two interfaces. The corresponding reflection coefficients are

$$r_{\text{TE}i} = \frac{-1}{1 - iq/\omega_{pi}}, \qquad r_{\text{TM}i} = \frac{1}{1 + \omega^2/iq\omega_{pi}}.$$
 (244)

For the calculation of the low temperature expansion we use again the division into the two regions (76).

4.7.1. Region (a). Here we have a real *q* and the function (82) is

$$\varphi_{(a)}(i\omega) = \int_0^{\omega} dq \, q \, \ln\left(1 - r_1 r_2 e^{-iq}\right), \quad (245)$$

where for r_i one needs to insert $r_{\text{TE}i}$ or $r_{\text{TM}i}$ according to the polarization. In this model, the calculation of the expansion of for small ω is not as easy as for the plasma model in Section 4.3.1; for instance, the reflection coefficients are not pure phase factors.

For the TE polarization, however, the expansion can be obtained easily since an expansion of the integrand in powers of ω does not cause problems with the convergence of the subsequent integration over *q*. In this way one can obtain the expansion machinized and insert into (63), and carrying out the integration the same way one obtains

$$\begin{split} \Phi_{(a)TE}(\omega) \\ &= -\frac{\pi}{2} \,\,\omega^2 \\ &+ \left(\frac{1}{3} + \frac{\omega_{p1}^2 \omega_{p2} + 2\omega_{p1}^2 + \omega_{p1} \omega_{p2}^2 + 2\omega_{p1} \omega_{p2} + 2\omega_{p2}^2}{3\omega_{p1} \omega_{p2} \left(\omega_{p1} \omega_{p2} + \omega_{p1} + \omega_{p2}\right)}\right) \omega^3 \\ &+ O\left(\omega^5\right), \end{split}$$

$$(246)$$

where we restricted ourselves to display the first two contributions only.

For the TM polarization such a simple expansion does not work since an expansion in powers of ω would produce inverse powers of q which make the integration divergent. We proceed as follows. We split the functions $\varphi_{(a)TM}(i\omega)$ into two parts,

$$\varphi_{(a)TM}(i\omega) = A + B, \qquad (247)$$

with

$$A = \int_{0}^{\omega} dq \, q \, \ln\left(1 - r_{\text{TM1}} r_{\text{TM2}}\right),$$

$$B = \int_{0}^{\omega} dq \, q \, \ln\left(1 - \frac{e^{-iq} - 1}{\left(r_{\text{TM1}} r_{\text{TM2}}\right)^{-1} - 1}\right).$$
(248)

The integration in *A* can be carried out explicitly with subsequent expansion in powers of ω . It should be mentioned that the resulting expression does not depend on the separation *a* which enters, when restoring the dimensional parameters as discussed in Section 2, only through the exponential, $\exp(-2ia\eta)$.

In *B*, the integrand can be expanded up to ω^6 with convergent subsequent integration. Adding the results from *A* and *B* and using (63) one obtains the expansion

$$\Phi_{(a)TM}(\omega)$$

$$= -\frac{\pi}{2}\omega^{2} + \left(\frac{1}{3} + \frac{1}{\omega_{p1}} + \frac{1}{\omega_{p2}} + \frac{(\omega_{p1}^{2} + \omega_{p2}^{2}) \arctan\left(\sqrt{\omega_{p1}\omega_{p2}/(\omega_{p1} + \omega_{p2})}\right)}{(\omega_{p1}\omega_{p2})^{3/2}\sqrt{\omega_{p1} + \omega_{p2}}}\right)\omega^{3}$$

$$-\frac{\pi \left(\omega_{p1}^{4}+2\omega_{p1}^{3}\omega_{p2}+\omega_{p1}^{2}\omega_{p2}^{2}+2\omega_{p1}\omega_{p2}^{3}+\omega_{p2}^{4}\right)}{2\omega_{p1}^{2}\omega_{p2}^{2}\left(\omega_{p1}+\omega_{p2}\right)^{2}}\omega^{4}+O\left(\omega^{5}\right),$$
(249)

which completes the contributions from region (a).

4.7.2. Region (b). In this region we have a real η and, inserting $q = i\eta$ in (244), real reflection coefficients, which must be inserted into (133). Thus, just as in the plasma model, we have a seemingly real function $\varphi_{(b)}(i\omega)$, (83). It can have an imaginary part only from the logarithm when its argument changes sign. Indeed, the hydrodynamic model, in parallel with the plasma model, is known to have surface plasmons in the TM polarization. In order to account for them we rewrite (83),

$$\varphi_{(b)}(i\omega) = \int_{0}^{\infty} d\eta \, \eta \left(-\ln\left(r_{\rm TM1}\right)^{-1} - \ln\left(r_{\rm TM2}\right)^{-1} + \ln\left(\left(r_{\rm TM1}\right)^{-1}\left(r_{\rm TM2}\right)^{-1} - e^{-\eta}\right) \right),$$
(250)

removing the poles from the arguments of the logarithms and separating the contributions from the plasmons on the interfaces taken alone, $\eta_{\text{single},i}$ (*i* = 1, 2), which are solution of

$$(r_{\rm TM}i)^{-1} = 0$$
 (251)

and the two plasmons $\eta_{\text{symm.}}$ and $\eta_{\text{antisy.}}$ which are solutions of the equation

$$(r_{\rm TM1})^{-1}(r_{\rm TM2})^{-1} = e^{-\eta}.$$
 (252)

We took the notations in accordance with the symmetry the corresponding wave functions have in case of equal plasma frequencies.

With (244), the solutions of equation (251) are obviously

$$\eta_{\text{single},i} = \frac{\omega^2}{\omega_{pi}}.$$
(253)

Equations (252) are transcendental ones like in the case of the plasma model, Section 4.3.2. There is only a small difference to the case of the plasma model as here the solution $\eta_{\text{antisy.}}$ exists also for arbitrarily small ω .

The solution $\eta_{\text{symm.}}$ can be obtained from (252). We solve this equation for η occurring in the left side, which amounts in solving a quadratic equation. With the appropriate one of the two solutions we rewrite the equation in the form

$$\eta = \frac{1 - \sqrt{1 - \mu \left(1 - e^{-\eta}\right)}}{\mu \left(1 - e^{-\eta}\right)} \frac{\omega^2}{\omega_{p1} + \omega_{p2}},$$
 (254)

where we introduced the notation

$$\mu \equiv \frac{2\omega_{p1}\omega_{p2}}{\left(\omega_{p1} + \omega_{p2}\right)^2}.$$
 (255)

This equation can be solved by iteration, starting from inserting $\eta = 0$ in the right side. After reexpanding in powers of ω , the solution is

$$\eta_{\text{symm.}} = \frac{\omega^2}{\omega_{p1} + \omega_{p2}} + \frac{\mu}{2} \left(\frac{\omega^2}{\omega_{p1} + \omega_{p2}} \right)^2 + \frac{\mu (3\mu - 1)}{4} \left(\frac{\omega^2}{\omega_{p1} + \omega_{p2}} \right)^3 + O(\omega^7).$$
(256)

In order to obtain the solution $\eta_{\text{antisy.}}$, one needs to take the other solution of the quadratic equation mentioned above and one needs to rewrite the equation in the form

$$\eta = \sqrt{\frac{\eta}{1 - e^{-\eta}}} \frac{1 + \sqrt{1 - 2\mu(1 - e^{-\eta})}}{2} \sqrt{\frac{\omega_{p1} + \omega_{p2}}{\omega_{p1}\omega_{p2}}} \omega.$$
(257)

Iteration, starting from inserting $\eta = 0$ in the right hand side, gives

$$\eta_{\text{antisy.}} = \sqrt{\frac{\omega_{p1} + \omega_{p2}}{\omega_{p1}\omega_{p2}}} \omega + \frac{1 - \mu}{4} \left(\sqrt{\frac{\omega_{p1} + \omega_{p2}}{\omega_{p1}\omega_{p2}}} \omega \right)^{2} + \frac{7 - 7\mu - 9\mu^{2}}{96} \left(\sqrt{\frac{\omega_{p1} + \omega_{p2}}{\omega_{p1}\omega_{p2}}} \omega \right)^{3} + \frac{1 - \mu - 3\mu^{2}}{48} \left(\sqrt{\frac{\omega_{p1} + \omega_{p2}}{\omega_{p1}\omega_{p2}}} \omega \right)^{4} + O(\omega^{5}).$$
(258)

Using these solutions, we return to (250). The analytic continuation can be carried out starting from large η , where the logarithms are real. The arguments of the logarithms change sign whenever, for decreasing η , these pass a zero, and the logarithms acquire an addendum $i\pi$. The argument of the last logarithm in (250) has two zeros, $\eta_{\text{antisy.}}$ and $\eta_{\text{symm.}}$, whereby the inequality

$$\eta_{\text{symm.}} < \eta_{\text{antisy.}}$$
 (259)

holds, which can be verified for small ω with the leading terms in (256) and (258). Since there is no pole in between, the logarithm acquires an addendum of $-i\pi$ in passing $\eta_{\text{symm.}}$, that is, the second zero. In this way we get from (250) and accounting for (63),

$$\Phi_{(b)}(\omega) = -2\pi \left(-\int_{0}^{\eta_{\text{single},1}} d\eta \,\eta - \int_{0}^{\eta_{\text{single},2}} d\eta \,\eta + \int_{\eta_{\text{symm.}}}^{\eta_{\text{antisy.}}} d\eta \,\eta \right).$$
(260)

Carrying out the integrations and reexpanding for small $\omega,$ we get

$$\begin{split} \Phi_{(b)} (\omega) \\ &= -\frac{\pi}{2} \left(\frac{1}{\omega_{p1}} + \frac{1}{\omega_{p2}} \right) \omega^{2} \\ &+ -\frac{\pi \left(\omega_{p1}^{2} + \omega_{p2}^{2} \right)}{4\sqrt{2} \sqrt{\omega_{p1}^{3} \omega_{p2}^{3}} \left(\omega_{p1} + \omega_{p2} \right)} \omega^{3} \\ &+ \left(\pi \left(91 \omega_{p1}^{4} + 184 \omega_{p1}^{3} \omega_{p2} + 294 \omega_{p1}^{2} \omega_{p2}^{2} \right. \right. \\ &\left. + 184 \omega_{p1} \omega_{p2}^{3} + 91 \omega_{p2}^{4} \right) \right) \\ &\times \left(96 \omega_{p1}^{2} \omega_{p2}^{2} \left(\omega_{p1} + \omega_{p2} \right)^{2} \right)^{-1} \omega^{4} \\ &+ O \left(\omega^{5} \right). \end{split}$$
(261)

This is the complete contribution from region (b) since the TE polarization does not have surface plasmons. The two first leading order contributions come from the antisymmetric plasmon.

4.7.3. The Low Frequency Expansion. Here we collect the results from the preceding two subsections. For the TE polarization we have only the contribution from region (a), which is given by (246)

$$\Phi_{\rm TE}(\omega) = \Phi_{\rm (a)TE}(\omega). \qquad (262)$$

Special cases are equal plasma frequencies,

$$\Phi_{\text{TE}}(\omega)\Big|_{\omega_{p1}=\omega_{p2}=\omega_{p}} = -\frac{\pi}{2}\omega^{2} + \frac{2(\omega_{p}+3)}{3\omega_{p}(\omega_{p}+2)}\omega^{3} - \frac{\omega_{p}^{4} + 12\omega_{p}^{3} + 54\omega_{p}^{2} + 96\omega_{p} + 60}{30\omega_{p}^{3}(\omega_{p}+2)^{3}}\omega^{5} + O(\omega^{7}),$$
(263)

and one interface ideal conducting,

$$\Phi_{\text{TE}}(\omega)\Big|_{\omega_{p1}=\infty,\omega_{p2}=\omega_{p}} = -\frac{\pi}{2}\omega^{2} + \frac{\omega_{p}+2}{3\omega_{p}(\omega_{p}+1)}\omega^{3}$$
$$-\frac{\omega_{p}^{4}+8\omega_{p}^{3}+24\omega_{p}^{2}+24\omega_{p}+8}{60\omega_{p}^{3}(\omega_{p}+1)^{3}}\omega^{5}$$
$$+O(\omega^{7}).$$
(264)

For the TM polarization we have to add (249) and (261),

$$\begin{split} \Phi_{\rm TM} \left(\omega \right) \\ &= -\frac{\pi}{2} \left(1 + \frac{1}{\omega_{p1}} + \frac{1}{\omega_{p2}} \right) \omega^2 \\ &+ \left(\frac{1}{3} + \frac{1}{\omega_{p1}} + \frac{1}{\omega_{p2}} - \frac{\pi \left(\omega_{p1}^2 + \omega_{p2}^2 \right)}{4\sqrt{2} \sqrt{\omega_{p1}^3 \omega_{p2}^3} \left(\omega_{p1} + \omega_{p2} \right)} \right) \\ &+ \frac{\left(\omega_{p1}^2 + \omega_{p2}^2 \right) \arctan \left(\sqrt{\omega_{p1} \omega_{p2}} / \left(\omega_{p1} + \omega_{p2} \right) \right)}{\left(\omega_{p1} \omega_{p2} \right)^{3/2} \sqrt{\omega_{p1} + \omega_{p2}}} \right) \\ &\times \omega^3 + \left(\pi \left(43\omega_{p1}^4 + 88\omega_{p1}^3 \omega_{p2} + 246\omega_{p1}^2 \right) \\ &\times \omega_{p2}^2 + 88\omega_{p1} \omega_{p2}^3 + 43\omega_{p2}^4 \right) \\ &\times \left(96\omega_{p1}^2 \omega_{p2}^2 \left(\omega_{p1} + \omega_{p2} \right)^2 \right)^{-1} \omega^4 \\ &+ O \left(\omega^5 \right). \end{split}$$
(265)

Special cases are, again, equal plasma frequencies,

$$\begin{split} \Phi_{\text{TM}}(\omega) \Big|_{\omega_{p1}=\omega_{p2}=\omega_{p}} \\ &= -\frac{\pi}{2} \left(1 + \frac{2}{\omega_{p}} \right) \omega^{2} \\ &+ \left(\frac{1}{3} + \frac{2}{\omega_{p}} - \frac{\pi}{4\omega_{p}^{3/2}} + \frac{\sqrt{2} \arctan\left(\sqrt{\omega_{p}}/\sqrt{2}\right)}{\omega_{p}^{3/2}} \right) \omega^{3} \\ &+ \frac{127\pi}{96\omega_{p}^{2}} \omega^{4} \\ &+ \left(\frac{-16\omega_{p}^{3} + 47\omega_{p}^{2} + 402\omega_{p} + 480}{96\omega_{p}^{3}(\omega_{p} + 2)^{2}} \right) \\ &- \frac{5\pi}{512\omega_{p}^{5/2}} + \frac{5 \arctan\left(\sqrt{\omega_{p}}/\sqrt{2}\right)}{32\sqrt{2}\omega_{p}^{5/2}} \right) \omega^{5} \\ &+ \frac{701\pi}{11520\omega_{p}^{3}} \omega^{6} + O\left(\omega^{7}\right), \end{split}$$
(266)

and one interface ideal conducting,

$$\begin{split} \Phi_{\rm TM} (\omega) \Big|_{\omega_{p1} = \infty, \omega_{p2} = \omega_{p}} \\ &= -\frac{\pi}{2} \omega^{2} + \left(\frac{1}{3} + \frac{1}{\omega_{p}} - \frac{\pi}{4\sqrt{2}\omega_{p}^{3/2}} + \frac{\arctan\left(\sqrt{\omega_{p}}\right)}{\omega_{p}^{3/2}} \right) \omega^{3} \\ &+ \frac{43\pi}{96\omega_{p}^{2}} \omega^{4} + \left(-\frac{5\pi}{256\sqrt{2}\omega_{p}^{5/2}} \frac{-8\omega_{p}^{3} + 39\omega_{p}^{2} + 113\omega_{p} + 64}{96\omega_{p}^{3}(\omega_{p} + 1)^{2}} \right. \\ &+ \frac{5\arctan\left(\sqrt{\omega_{p}}\right)}{512\omega_{p}^{5/2}} \right) \omega^{5} - \frac{19\pi}{5760\omega_{p}^{3}} \omega^{6} \\ &+ O\left(\omega^{7}\right). \end{split}$$
(267)

Finally we add the polarizations and get the expansion for the electromagnetic case,

$$\begin{split} \Phi_{\rm ED} \left(\omega \right) \\ &= - \left(1 + \frac{1}{2\omega_{p1}} + \frac{1}{2\omega_{p2}} \right) \pi \omega^{2} \\ &+ \left(\left(2\omega_{p1}^{2}\omega_{p2}^{2} + 6\omega_{p1}^{2}\omega_{p2} + 5\omega_{p1}^{2} + 6\omega_{p1}\omega_{p2}^{2} + 8\omega_{p1}\omega_{p2} \right) \\ &+ 5\omega_{p2}^{2} \left(3\omega_{p1}\omega_{p2} (\omega_{p1}\omega_{p2} + \omega_{p1} + \omega_{p2}) \right)^{-1} \\ &- \frac{\pi \left(\omega_{p1}^{2} + \omega_{p2}^{2} \right)}{4\sqrt{2}\sqrt{\omega_{p1}^{3}}\omega_{p2}^{3} \left(\omega_{p1} + \omega_{p2} \right)} \\ &+ \frac{\left(\omega_{p1}^{2} + \omega_{p2}^{2} \right) \arctan \left(\sqrt{\omega_{p1}\omega_{p2}} / \left(\omega_{p1} + \omega_{p2} \right) \right)}{\left(\omega_{p1}\omega_{p2} \right)^{3/2} \sqrt{\omega_{p1} + \omega_{p2}}} \\ &+ \left(\pi \left(43\omega_{p1}^{4} + 88\omega_{p1}^{3}\omega_{p2} + 246\omega_{p1}^{2}\omega_{p2}^{2} \\ &+ 88\omega_{p1}\omega_{p2}^{3} + 43\omega_{p2}^{4} \right) \left(96\omega_{p1}^{2}\omega_{p2}^{2} \left(\omega_{p1} + \omega_{p2} \right)^{2} \right)^{-1} \right) \\ &\times \omega^{4} + O \left(\omega^{5} \right). \end{split}$$

$$\tag{268}$$

Special cases are considered in the next section. The coefficients of these expansions, identified according to (70), must be inserted into (73) to obtain the low temperature expansion of the free energy in the corresponding case.

5. Compilations of Results

In this section we represent the results for the low temperature expansions of the free energy for the specific models defined in Section 2. The relation between the low frequency expansion, (70), of a function $\Phi(\omega)$, introduced in (14) or (62) and calculated in Section 4 for the specific models, and the low temperature expansion of the free energy is given by (73). Also, here we restored the dependence on the widths *a* of the gap according to the rules given in Section 2, (21)–(23). However, we did not restore the dependence on the constants \hbar , *c*, and k_B since that would overload the formulas and refer to the corresponding rules in Section 2, (24) and (25). Also, in this section we do not consider the polarizations separately. All formulas are written for the electromagnetic case, that is, after adding the contributions from both polarizations. We follow the order of the models used before.

5.1. Ideal Conductor. We start with the case of ideally conducting interfaces considered in Section 4.1. From (92) we get

$$\Delta_T \mathscr{F}^{\text{id.cond.}} = -\frac{\zeta_R(3)}{2\pi} T^3 + \frac{\pi^2}{45} a T^4 + \cdots, \qquad (269)$$

where the dots denote exponentially decreasing contributions. As is well known, the leading order is independent of *a* and it does not contribute to the force.

5.2. Fixed Permittivity. Here we consider dielectric medium with permittivity. For dielectrics behind both interfaces we get from (116)

$$\Delta_{T}\mathcal{F} = -\frac{(\varepsilon - 1)^{2}}{\varepsilon + 1} \frac{\zeta_{R}(3)}{4\pi} T^{3} + (\sqrt{\varepsilon} - 1) \left(\varepsilon^{2} + \varepsilon^{3/2} - 2\right) \\ \times \frac{\pi^{2}}{90} a T^{4} - (\varepsilon - 1)^{2} \left(\varepsilon^{2} + 1\right) \frac{3\zeta_{R}(5)}{4\pi} a^{2} T^{5} \\ + (\varepsilon - 1) (\varepsilon - 1) \left(24\varepsilon^{3} - 36\varepsilon^{2} + 29\varepsilon - 6\right) \\ \times \frac{\pi^{4}}{2835} a^{3} T^{6} + (\varepsilon - 1)^{3} \left(\varepsilon^{2} + 1\right) \frac{15\zeta_{R}(7)}{4\pi} a^{4} T^{7} \\ + O\left(T^{8}\right).$$
(270)

In case of one interface ideally conducting we get from (117)

$$\Delta_{T} \mathscr{F} = -\frac{(\varepsilon - 1)^{2}}{\varepsilon + 1} \frac{\zeta_{R}(3)}{8\pi} T^{3} + \left(\varepsilon^{3/2}(\varepsilon - 2) + 1\right) \frac{\pi^{2}}{45} a T^{4}$$
$$- (\varepsilon - 1)^{2} \varepsilon^{2} \frac{3\zeta_{R}(5)}{\pi} a^{2} T^{5}$$
$$+ (\varepsilon - 1)^{2} \varepsilon^{3/2} \left(24\varepsilon^{3} - 36\varepsilon^{2} + 5\varepsilon + 10\right) \frac{8\pi^{4}}{2835} a^{3} T^{6}$$
$$+ (\varepsilon - 1)^{3} \varepsilon^{2} \frac{60\zeta_{R}(7) a^{4}}{\pi} T^{7} + O\left(T^{8}\right).$$
(271)

Like in the case of ideal conductors, the leading order does not contribute to the force. The first contribution to the force comes from the fourth order in *T*. In (270), the coefficient in front of T^4 is, up to a factor, C_4 in (12.97) in [1] and the

corresponding coefficient in (271) is, up to a factor, K_4 in (15.17) in [1]. The contributions of orders T^3 and T^4 in (270) were obtained in [27, 28]. In [27] the coefficient C_4 is also calculated for dissimilar plates.

5.3. The Plasma Model. We start with the case of media with different plasma frequencies, ω_{p1} and ω_{p2} , behind the interfaces. Using (148) we get the expansion

$$\begin{split} \Delta_{T} \mathscr{F} &= -\left(1 + \frac{1}{a} \left(\frac{1}{\omega_{p1}} + \frac{1}{\omega_{p2}}\right)\right) \frac{\zeta_{R}(3)}{2\pi} T^{3} \\ &+ \left(1 + \frac{2}{a} \left(\frac{1}{\omega_{p1}} + \frac{1}{\omega_{p2}}\right)\right) \frac{\pi^{2} a}{45} T^{4} \\ &+ \left(1 + \frac{1}{2} \left(\frac{\omega_{p2}}{\omega_{p1}} + \frac{\omega_{p1}}{\omega_{p2}}\right) - \frac{3}{a} \left(\frac{\omega_{p2}}{\omega_{p1}^{2}} + \frac{\omega_{p1}}{\omega_{p2}^{2}}\right) \\ &- \frac{3}{2a^{2}} \left(\frac{\omega_{p2}}{\omega_{p1}^{3}} + \frac{\omega_{p1}}{\omega_{p2}^{3}} + \frac{1}{\omega_{p1}^{2}} + \frac{1}{\omega_{p2}^{2}}\right) \right) \\ &\times \frac{2\zeta_{R}(5)}{\omega_{p1}\omega_{p2}\pi} T^{5} + \left(\frac{1}{\omega_{p1}^{3}} + \frac{1}{\omega_{p2}^{3}}\right) \frac{8\pi}{105} T^{6} \\ &+ O\left(T^{7}\right). \end{split}$$

$$(272)$$

It is represented in a form that the behavior for large plasma frequencies can be seen easily. For both tending to infinity the ideal conductor case is recovered. The formula simplifies if the plasma frequencies behind the interfaces are equal, $\omega_{p1} = \omega_{p2} = \omega_p$,

$$\Delta_{T} \mathscr{F} = -\left(1 + \frac{2}{a\omega_{p}}\right) \frac{\zeta_{R}(3)}{2\pi} T^{3} + \left(1 + \frac{4}{a\omega_{p}}\right) \frac{\pi^{2}a}{45} T^{4} + \left(1 - \frac{3}{a\omega_{p}} - \frac{3}{a^{2}\omega_{p}^{2}}\right) \frac{4\zeta_{R}(5)}{\omega_{p}^{2}\pi} T^{5} + \frac{16\pi}{105\omega_{p}^{3}} T^{6} + O\left(T^{7}\right).$$
(273)

The case of one interface ideally conducting can be obtained from tending one of the plasma frequencies to infinity,

$$\begin{split} \Delta_T \mathscr{F} &= -\left(1 + \frac{1}{a\omega_p}\right) \frac{\zeta_{\mathrm{R}}(3)}{2\pi} T^3 + \left(1 + \frac{2}{a\omega_p}\right) \frac{\pi^2 a}{45} T^4 \\ &+ \left(1 - \frac{6}{a\omega_p} - \frac{3}{a^2 \omega_p^2}\right) \frac{\zeta_{\mathrm{R}}(5)}{\omega_p^2 \pi} T^5 + \frac{8\pi}{105 \omega_p^3} T^6 \\ &+ O\left(T^7\right), \end{split}$$

$$\end{split}$$

$$(274)$$

and the index on the other frequency was dropped. The contributions of orders T^3 to T^5 were obtained in [29].

These contributions, with account for (45), reproduce (14.14) in [1], which was obtained as an expansion in powers of $\delta = 1/\omega_p$. In general, the free energy for the plasma model has an asymptotic expansion in both *T* and δ .

5.4. The Drude Model. Here we consider the case of a fixed dissipation parameter γ (for vanishing γ see Section 4.4.2) and restrict ourselves to the lowest order which is T^2 , including $T^2 \ln T$. For medium behind both interfaces, adding the contributions from (163) and (171), we get

$$\Delta_{T} \mathcal{F} = \left[\frac{\omega_{p}^{2}}{\gamma} \left(2 \ln 2 - 1 \right) - \frac{2\pi^{2}\gamma}{3a^{2}\omega_{p}^{2}} \right] \frac{T^{2}}{48} - \frac{\zeta_{R} \left(5/2 \right) \omega_{p}^{3}}{16\sqrt{2} \ \gamma^{3/2}} a T^{5/2} + O\left(T^{3}\right)$$
(275)

in agreement with [22]. In case one interface is ideally conducting, we have to add the contributions from (160) and (170) and we get

$$\Delta_{T} \mathscr{F} = \left[\frac{\omega_{p}^{2}}{96\gamma} \left(\gamma_{\rm E} + \zeta_{\rm R}^{\prime} \left(-1 \right) - 1 + \frac{1}{2} \ln \frac{8a\omega_{p}^{2}}{\gamma} \right) - \frac{\pi^{2}\gamma}{3a^{2}\omega_{p}^{2}} \right] \\ \times T^{2} + \frac{\omega_{p}^{2}}{96\gamma} \ln \left(4\pi aT \right) T^{2} - \frac{\zeta_{\rm R} \left(5/2 \right) \omega_{p}^{3}}{8\sqrt{2}\pi^{3/2}\gamma^{3/2}} aT^{5/2} \\ + O\left(T^{3}\right),$$
(276)

which has the logarithmic contribution.

5.5. *Insulator Described by Oscillator Model*. For an insulator described by the oscillator model, the expansions follow from Section 4.5. In case without dissipation, from (205), we get

$$\begin{split} \Delta_{T} \mathscr{F} &= -\frac{\left(\varepsilon_{0}-1\right)^{2}}{\varepsilon_{0}+1} \frac{\zeta_{R}\left(3\right)}{4\pi} T^{3} \\ &+ \left(\sqrt{\varepsilon_{0}}-1\right) \left(\varepsilon_{0}^{2}+\varepsilon_{0}^{3/2}-2\right) \frac{\pi^{2}}{90} a T^{4} \\ &- \left(\varepsilon_{0}-1\right)^{2} \left(\varepsilon_{0}^{2}+1+\frac{4}{\left(\varepsilon_{0}+1\right) a^{2} \omega_{0}^{2}}\right) \frac{3 \zeta_{R}\left(5\right)}{4\pi} a^{2} T^{5} \\ &+ \left(\varepsilon_{0}-1\right) \left(\left(\varepsilon_{0}+1\right) \left(24 \varepsilon_{0}^{3}-36 \varepsilon_{0}^{2}+29 \varepsilon_{0}-6\right) \\ &- \frac{\sqrt{\varepsilon_{0}}}{\varepsilon_{0}+1} \frac{90 \pi}{a^{2} \omega_{0}^{2}}\right) \frac{\pi^{4}}{2835} a^{3} T^{6} \\ &+ O\left(T^{7}\right), \end{split}$$
(277)

and for one interface ideally conducting,

$$\Delta_{T} \mathscr{F} = -\frac{(\varepsilon_{0} - 1)^{2}}{\varepsilon_{0} + 1} \frac{\zeta_{R}(3)}{8\pi} T^{3} + \left(\varepsilon_{0}^{3/2}(\varepsilon_{0} - 2) + 1\right) \frac{\pi^{2}}{45} a T^{4} - (\varepsilon_{0} - 1)^{2} \left(\varepsilon_{0}^{2} + \frac{1}{(\varepsilon_{0} + 1) 2a^{2}\omega_{0}^{2}}\right) \times \frac{3\zeta_{R}(5)}{\pi} a^{2} T^{5} + (\varepsilon_{0} - 1) \times \left(\varepsilon_{0}^{3/2} \left(24\varepsilon_{0}^{3} - 36\varepsilon_{0}^{2} + 5\varepsilon_{0} + 10\right) - \frac{\varepsilon_{0} - 1}{\varepsilon_{0} + 1} \frac{45\pi}{8a^{2}\omega_{0}^{2}}\right) \frac{8\pi^{4}}{2835} a^{3} T^{6} + O\left(T^{7}\right).$$
(278)

These formulas differ from (270) and (271) only by the substitution $\varepsilon \to \varepsilon_0$ and the contributions depending on ω_0 , that is, starting from the order T^5 , which is quite trivial but was not considered before. The first two terms in (277) and (278) were obtained in [27, 28].

In case of dissipation we consider the leading order, which is T^2 , and the order $T^4 \ln T$ as another example for logarithmic contributions in the low temperature expansion of the free energy. We did not calculate the order T^4 (without logarithm). For medium behind both interfaces we get from Table 3 adding the second and the fourth lines and using (71)

$$\Delta_{T}\mathcal{F} = -\operatorname{Li}_{2}\left(\frac{\varepsilon_{0}-1}{\varepsilon_{0}+1}\right)\frac{\gamma_{0}}{\left(\varepsilon_{0}^{2}-1\right)12a^{2}}T^{2}$$
$$-\frac{\left(\varepsilon_{0}-1\right)\left(\varepsilon_{0}+3\right)\gamma_{0}}{\left(\varepsilon_{0}+1\right)^{2}}\frac{\pi^{4}}{60}\ln\left(2aT\right)T^{4}+O\left(T^{4}\right),$$
(279)

and, for one interface ideally conducting, from adding the first and the third lines,

$$\Delta_{T} \mathscr{F} = -\operatorname{Li}_{2} \left(\frac{\varepsilon_{0} - 1}{\varepsilon_{0} + 1} \right) \frac{\gamma_{0}}{(\varepsilon_{0}^{2} - 1) 24a^{2}} T^{2} - \frac{(\varepsilon_{0} - 1)(\varepsilon_{0} + 3)\gamma_{0}}{(\varepsilon_{0} + 1)^{2}} \frac{\pi^{4}}{30} \ln(2aT) T^{4} + O(T^{4}),$$
(280)

where we accounted for that γ_0 , (207), has dimension of one inverse frequency. The contributions from frequency dependence and dissipation are additive in the considered orders of the expansion. The logarithmic term contributes to the force, whereas contributions proportional to $\gamma_0 T^4$ (without logarithm) do not contribute due to a cancelation after restoration of the dependence on *a*. Cross terms, depending on both ω_0 and γ_0 , appear in higher orders, starting from T^6 , only. In the above expansion, in (279), the order T^2 was obtained in [30]. 5.6. The Case of dc Conductivity. We present here the results for a fixed conductivity σ , which is rather nonphysical, for completeness (for vanishing σ see Section 4.6.2). The low temperature expansion of the free energy follows, for medium behind both interfaces, from adding (221) and (224),

$$\Delta_{T} \mathcal{F} = \left[\frac{\pi \sigma (\ln 2 - 1)}{12} - \frac{\pi}{288a^{2}\sigma} \right] T^{2} - \frac{\zeta_{R} (5/2) \sigma^{3/2}}{2\sqrt{2}} a T^{5/2} + O(T^{3}).$$
(281)

The contribution with σ in the denominator results from the TM polarization. It was found in [31]. For one interface ideally conducting we get from (219) and (223),

$$\begin{split} \Delta_{T} \mathscr{F} &= \left[\frac{\pi \sigma}{24} \left(\gamma_{\rm E} + \zeta_{\rm R}' \left(-1 \right) - 1 + \frac{1}{2} \ln \left(32\pi a \sigma \right) \right) - \frac{\pi}{567 a^{2} \sigma} \right] \\ &\times T^{2} + \frac{\pi \sigma}{24} \ln \left(4\pi a T \right) T^{2} - \frac{\zeta_{\rm R} \left(5/2 \right) \sigma^{3/2}}{\sqrt{2}} a T^{5/2} \\ &+ O\left(T^{3} \right), \end{split}$$
(282)

which has a logarithmic contribution like (276) in the Drude model. Both these expressions follow from (275) and (276) by the substitution $\omega_p^2/\gamma \rightarrow 4\pi\sigma$.

5.7. Hydrodynamic Model for Graphene. Here we have again two different plasma frequencies in the interfaces. From (268) we get the expansion

$$\begin{split} &\Delta_T \mathscr{F} \\ &= -\left(1 + \frac{1}{4a} \left(\frac{1}{\omega_{p1}} + \frac{1}{\omega_{p2}}\right)\right) \frac{\zeta_{\mathrm{R}}\left(3\right)}{2\pi} T^3 \\ &+ \left[\left(1 + \frac{3}{2a} \left(\frac{1}{\omega_{p1}} + \frac{1}{\omega_{p2}}\right) + \frac{5}{8a^2} \left(\frac{1}{\omega_{p1}^2} + \frac{1}{\omega_{p2}^2}\right) \right. \\ &+ \frac{1}{a^2 \omega_{p1} \omega_{p2}}\right) \left(1 + \frac{1}{2a} \left(\frac{1}{\omega_{p1}} + \frac{1}{\omega_{p2}}\right)\right)^{-1} \\ &+ \frac{3}{2(2a)^{3/2}} \frac{1/\omega_{p1}^2 + 1/\omega_{p2}^2}{\sqrt{1/\omega_{p1} + 1/\omega_{p2}}} \\ &\times \left(\frac{-\pi}{4\sqrt{2}} + \arctan\sqrt{\frac{2a\omega_{p1}\omega_{p2}}{\omega_{p1} + \omega_{p2}}}\right)\right] \\ &\times \frac{\pi^2 a}{45} T^4 \end{split}$$

$$+ \left(246 + 88 \left(\frac{\omega_{p2}}{\omega_{p1}} + \frac{\omega_{p1}}{\omega_{p2}}\right) + 43 \left(\frac{\omega_{p2}^2}{\omega_{p1}^2} + \frac{\omega_{p1}^2}{\omega_{p2}^2}\right)\right) (\omega_{p1} + \omega_{p2})^{-2} \times \frac{\zeta_{R}(5)}{16\pi} T^5 + O(T^6), \qquad (283)$$

which is similar to (272) in the plasma model. The special case of equal plasma frequencies is

$$\begin{split} \Delta_{T} \mathscr{F} \\ &= -\left(1 + \frac{1}{2a\omega_{p}}\right) \frac{\zeta_{R}(3)}{2\pi} T^{3} \\ &+ \left[\frac{1 + 3/a\omega_{p} + 9/4a^{2}\omega_{p}^{2}}{1 + 1/a\omega_{p}} + \frac{3}{4(a\omega_{p})^{3/2}} \right. \\ &\quad \times \left(\frac{-\pi}{4\sqrt{2}} + \arctan\sqrt{a\omega_{p}}\right) \left]\frac{\pi^{2}a}{45} T^{4} + \frac{127\zeta_{R}(5)}{16\pi\omega_{p}^{2}} T^{5} \\ &- \left[\frac{1 + 39/64a\omega_{p} - 101/24a^{2}\omega_{p}^{2} - 407/64a^{3}\omega_{p}^{3} - 5/2a^{4}\omega_{p}^{4}}{(1 + 1/a\omega_{p})^{3}} \right. \\ &\left. + \frac{25}{64\sqrt{a\omega_{p}}} \left(\frac{\pi}{8\sqrt{2}(1 + 1/a\omega_{p})^{3}} - \arctan\sqrt{a\omega_{p}}\right)\right] \\ &\times \frac{4\pi^{4}a}{315\omega_{p}^{2}} T^{6} + O\left(T^{7}\right). \end{split}$$

Again we see that for $\omega_p \to \infty$ the ideal conductor case is recovered. Finally we note the case if one interface is ideally conducting,

$$\begin{split} \Delta_T \mathcal{F} \\ &= -\left(1 + \frac{1}{4a\omega_p}\right) \frac{\zeta_{\rm R}\left(3\right)}{2\pi} T^3 \\ &+ \left[\frac{1 + 3/2a\omega_p + 5/8a^2\omega_p^2}{1 + 1/2a\omega_p} + \frac{3}{2\left(2a\omega_p\right)^{3/2}} \right. \\ &\quad \left. \times \left(\frac{-\pi}{4\sqrt{2}} + \arctan\sqrt{a\omega_p}\right)\right] \frac{\pi^2 a}{45} T^4 + \frac{43\zeta_{\rm R}\left(5\right)}{16\pi\omega_p^2} T^5 \end{split}$$

$$-\left[\frac{1+91/96a\omega_{p}-71/24a^{2}\omega_{p}^{2}-231/128a^{3}\omega_{p}^{3}-1/2a^{4}\omega_{p}^{4}}{\left(1+1/2a\omega_{p}\right)^{3}}+\frac{25}{16\sqrt{2a\omega_{p}}}\left(\frac{\pi}{8\sqrt{2}}-\arctan\sqrt{a\omega_{p}}\right)\right]\frac{2\pi^{4}a}{315\omega_{p}^{2}}T^{6}+O\left(T^{7}\right).$$
(285)

It is interesting to mention that the order T^5 does not depend on the width *a*.

6. Conclusions

In the forgoing sections we considered the asymptotic expansion of the free energy as given by the Lifshitz formula for low temperature. We used the Abel-Plana formula and exploited, in a unified treatment, the analytic properties of the reflection coefficients. Of course, we reproduced the known results, in a number of cases we were able to go beyond.

For instance, in the plasma model, it is possible to get arbitrarily many terms of the expansion in a systematic way. In other models, more elaborate methods are necessary to calculate higher orders in the asymptotic expansions of some integrals. The basic tool, used in this paper, is (14) together with (15) and (16). Together with the division (76) into regions, this allows for some more insight into the structure of the free energy at low temperature. So, there are from region (a) contributions with, besides real frequency ω , real wave numbers q and k_3 , which correspond to scattering states in the spectrum. From region (b) there are contributions with real frequency and imaginary wave number, $q = i\eta$ (inside the gap), which correspond to surface plasmons. In this way, the low temperature expansion is determined by the low lying excitations in the spectrum. In this sense, the expansions for the specific models, considered in this paper, can be viewed as illustration to the general formulas in Chapter 5.2 in [1].

It must be mentioned that this picture becomes significantly more complicated when including dissipation, which brings its own contribution to the imaginary part and contributions from all frequencies, including high ones, play a role. An example is the Drude model in Section 4.4.1 with fixed dissipation parameter γ , where in case 1, in order to obtain the expansions (158), (A.1) from Appendix A was used. To that formula arbitrary high wave numbers contribute.

In this paper, in the cases with dissipation, that is, the Drude model and in the case with dc conductivity, we rederived the contributions violating the third law of thermodynamics. These models are at once nonperturbative in the respective dissipation parameter in the sense that, for vanishing dissipation parameter, a contribution is left in addition to what one calculates starting from no dissipation. These contributions are derived in the original way starting from the Matsubara representation and in an alternative way starting from representation (14) in terms of real frequencies. Since we do not enter here the discussion on the applicability of these models together with the Lifshitz formula, we restrict ourselves to the following remark. As known and as can be seen from (270), the limits $T \rightarrow 0$ and $\varepsilon \rightarrow \infty$ (where in the reflection coefficient the ideal conductor case is recovered) do not commute. We observe a similar noncommutativity in the case with the dissipation parameters, γ or σ , tending to zero. So, for instance, in the Drude model (TE case), Section 4.4.1, (159) and (163), and in the dc model (TM case) in Section 4.6, (223) and (224), have the dissipation parameter in the denominator and the limit of tending the dissipation parameter to zero does not commute with the limit $T \rightarrow 0$.

We included also the hydrodynamic model for graphene, Section 4.7. This model is very much like the plasma model, which is quite natural since both can be derived from a charged fluid, one time confined to a half space, the other time to a plane. So, in the low temperature expansion, we see similar structures, especially concerning the role of the surface plasmons. As for the applicability of these results to graphene we mention that its low frequency properties are better described by the Dirac model which is not included in this paper.

Finally we mention that the considered models are taken as such. We do not bother where these models come from. What we did is to consider the low temperature expansion of the Lifshitz formula with these models inserted. In fact, these models appear from the dynamics of the electrons in the bodies, whose Casimir interaction is described by the Lifshitz formula. In general, these models have their own temperature dependence. In this sense, we considered the photons at temperature T, whereas the electrons are taken at zero temperature. It is, in fact, only the ideal conductor model, where this is justified by discussing that the plates are ideal at any temperature. For other models one could speculate that a gap in the electronic excitations (like the plasma frequency in the plasma model) would exponentially suppress the corresponding temperature dependence. For the Drude model and for a dielectric with fixed dc conductivity, we considered the case where the dissipation parameter depends on temperature. This is, so to say, the simplest way to account for the temperature. It results in the known, formal at least, violation of the third law. A more complete account for the temperature dependence is, of course, interesting, but beyond the scope of this paper.

Appendices

A. Asymptotic Expansion of an Integral

In this appendix we calculate the asymptotic expansion of an integral appearing in Section 4, (155) and (188), and in Section 6, (216) for k = 1. It can be written in the form

$$I(\Omega) = \int_0^\infty d\eta \,\eta \,\ln\left(1 - r_0 r_1(\Omega) \,e^{-\eta}\right), \qquad (A.1)$$

where r_0 is a number and

$$r_1(\Omega) = \frac{\eta - \sqrt{\Omega^2 + \eta^2}}{\eta + \sqrt{\Omega^2 + \eta^2}}$$
(A.2)

was introduced in (186).

We are interested in an expansion for $\Omega \to 0$ up to some power Ω^{n_0} ,

$$I(\Omega) = \sum_{i=0}^{n_0} a_i(r_0) \left(\frac{\Omega}{2}\right)^i + O(\Omega^{n_0+1}).$$
 (A.3)

A direct expansion of the integrand is not possible since it would be in powers of Ω/η resulting in a singular integration at $\eta \rightarrow 0$. The same way an expansion after the substitution $\eta \rightarrow \eta \omega$ is not possible since it would result in singularities for $\eta \rightarrow \infty$.

We proceed as follows. First we make a substitution,

$$\eta = \frac{\Omega}{2} \left(t - t^{-1} \right), \tag{A.4}$$

in (A.1),

$$I(\Omega) = \frac{\Omega^2}{4} \int_1^\infty dt \, t \left(1 - t^{-4}\right) \ln\left(1 + \frac{r_0}{t^2} \, e^{-(\Omega/2)(t - 1/t)}\right). \tag{A.5}$$

Next we assume $|r_0| < 1$ and expand the logarithm,

$$(\Omega) = \sum_{s=1}^{\infty} \frac{-r_0^s}{s} A_s(\Omega)$$
(A.6)

with

$$A_{s}(\Omega) = \left(\frac{\Omega}{2}\right)^{2} \int_{1}^{\infty} dt \, t^{1-2s} \left(1 - t^{-4}\right) e^{-(s\Omega/2)(t-1/t)}.$$
 (A.7)

In this representation, for small Ω , the main contribution comes from large *t*. Thus we can expand the exponential

$$\exp\left(\frac{s\Omega}{2t}\right) = \sum_{k=0}^{k_0} \frac{1}{k!} \left(\frac{s\Omega}{2t}\right)^k + \cdots, \qquad (A.8)$$

which gives k additional powers of Ω in excess of the factor Ω^2 in front of the integral and it is sufficient to take $k_0 = n_0 - 2$. We insert this expansion into (A.7),

$$A_{s}\left(\Omega\right) = \left(\frac{\Omega}{2}\right)^{2} \int_{1}^{\infty} dt \, t^{1-2s} \left(1-t^{-4}\right) e^{-(s\Omega/2)t} \sum_{k=0}^{k_{0}} \frac{1}{k!} \left(\frac{s\Omega}{2t}\right)^{k} + O\left(\Omega^{n_{0}+1}\right).$$

$$(A.9)$$

We split this integral into two by adding and subtracting the integral from t = 0 till t = 1,

$$A_{s}(\Omega) = P_{s}(\Omega) - Q_{s}(\Omega)$$
 (A.10)

with

$$P_{s}(\Omega) = \left(\frac{\Omega}{2}\right)^{2} \int_{0}^{\infty} dt \, t^{1-2s} \left(1 - t^{-4}\right) e^{-(s\Omega/2)t} \sum_{k=0}^{k_{0}} \frac{1}{k!} \left(\frac{s\Omega}{2t}\right)^{k} + O\left(\Omega^{n_{0}+1}\right),$$
(A.11)

$$Q_{s}(\Omega) = \left(\frac{\Omega}{2}\right)^{2} \int_{0}^{1} dt \, t^{1-2s} \left(1 - t^{-4}\right) \, e^{-(s\Omega/2)t} \sum_{k=0}^{k_{0}} \frac{1}{k!} \left(\frac{s\Omega}{2t}\right)^{k} + O\left(\Omega^{n_{0}+1}\right).$$
(A.12)

Making the analytic continuation to sufficiently small *s*, the integral in (A.11) can be done,

$$P_{s}(\Omega) = \sum_{k=0}^{k_{0}} \frac{s^{2(s+k-1)}}{k!} \left(\frac{\Omega}{2t}\right)^{2(s+k)} \times \left(\Gamma\left(2-2s-k\right) - \left(\frac{s\Omega}{2}\right)^{4} \Gamma\left(-2-2s-k\right)\right).$$
(A.13)

The split in (A.10) is possible for $s < 1 - (k_0/2)$. Equation (A.13) provides the continuation to the whole *s*-plane. The poles appearing in s = (2 - k - N)/2, N = 0, 1, ..., will be compensated by corresponding poles in $Q_s(\Omega)$, leaving logarithmic contributions behind. These poles appear for $s = 0, 1, ..., s_0$ with $s_0 = [n_0/2]$. All relevant powers of Ω come in $P_s(\Omega)$ from $s \le s_0$.

In $Q_s(\Omega)$, (A.12), because of $t \leq 1$, we can expand the remaining exponential,

$$Q_{s}(\Omega) = \left(\frac{\Omega}{2}\right)^{2} \int_{0}^{1} dt \, t^{1-2s} \left(1 - t^{-4}\right) \sum_{k=0}^{k_{0}} \frac{1}{k!} \left(\frac{s\Omega}{2}(t - t^{-1})\right)^{k} + O\left(\Omega^{n_{0}+1}\right),$$
(A.14)

and the integration becomes simple allowing for an easy machinized treatment. With these representations for $P_s(\Omega)$ and $Q_s(\Omega)$, we return to (A.6).

We split the sum,

$$I(\Omega) = A + B + O\left(\Omega^{n_0+1}\right), \qquad (A.15)$$

into

$$A = \sum_{s=1}^{s_0} \frac{-(r_0)^s}{s} \left(P_s \left(\Omega \right) - Q_s \left(\Omega \right) \right),$$

$$B = \sum_{s_0+1}^{\infty} \frac{(r_0)^s}{s} Q_s \left(\Omega \right).$$
 (A.16)

The sum in *A* is a finite one and that in *B* is over a rational function of *s*. For any given n_0 , these can be easily calculated

machinized. In doing so one can generate expression for the coefficients $a_i(r_0)$ in (A.3). The first two coefficients are zero, $a_0(r_0) = 0$ and $a_1(r_0) = 0$. The next two are

$$a_{2}(r_{0}) = \frac{1-r_{0}}{2} + \frac{(1-r_{0})^{2}}{2r_{0}} \ln(1-r_{0}) + r_{0} \ln\frac{\Omega}{2},$$

$$a_{3}(r_{0}) = \frac{2}{3} - \frac{1+r_{0}}{r_{0}} + \frac{(1+r_{0})(1-r_{0})^{2}}{r_{0}^{3/2}} \operatorname{arctanh} \sqrt{r_{0}} + \gamma_{E}.$$
(A.17)

Higher orders can be easily generated. For special cases for r_0 the expressions simplify. For $r_0 = -1$ we get

$$\begin{aligned} a_{2}(-1) &= -\log \left(2\Omega \right) - \gamma_{\rm E} + 1, \qquad a_{3}(-1) = \frac{8}{3}, \\ a_{4}(-1) &= 2\log \left(\Omega \right) + \log \left(2 \right) + 2\gamma_{\rm E} - 3, \\ a_{5}(-1) &= -\frac{32}{9}, \\ a_{6}(-1) &= -\frac{8}{3}\log \left(\frac{\Omega}{2} \right) - \frac{9\log \left(3 \right)}{8} - 4\log \left(2 \right) \\ &- \frac{8\gamma_{\rm E}}{3} + \frac{91}{18}, \\ a_{7}(-1) &= \frac{128}{2}, \end{aligned}$$
(A.18)

for $r_0 = 0$ we get

$$\begin{aligned} a_2(0) &= \log\left(\frac{\Omega}{2}\right) + \gamma_{\rm E} + \frac{1}{4}, \\ a_3(0) &= -\frac{32}{15}, \\ a_4(0) &= -\log\left(\Omega\right) + \log\left(2\right) - \gamma_{\rm E} + \frac{13}{12}, \\ a_5(0) &= \frac{256}{315}, \\ (0) &= \frac{1}{576} \left(120\log\left(\frac{\Omega}{2}\right) + 120\gamma_{\rm E} - 191\right), \\ a_7(0) &= -\frac{512}{4725}, \end{aligned}$$
(A.19)

and for $r_0 = 1$ it is

 a_6

$$a_{2}(1) = \log\left(\frac{\Omega}{2}\right) + \gamma_{\rm E},$$

$$a_{3}(1) = -\frac{4}{3},$$

$$a_{4}(1) = \log(2), \qquad a_{5}(1) = -\frac{4}{9}, \qquad (A.20)$$

$$a_{6}(1) = -\frac{4\log(2)}{3} + \frac{9\log(3)}{8},$$

$$a_{7}(1) = -\frac{52}{225},$$

where $\gamma_{\rm E}$ is Euler's constant.

B. The ω -Integration in (200) and (242)

We consider the integral

$$I = \int_{0}^{\infty} \frac{d\omega}{\omega} i \left(\varphi \left(i\omega\right) - \varphi \left(-i\omega\right)\right) \tag{B.1}$$

as it appears in (200) and (242). Since the functions $\varphi(\pm i\omega)$ result from (185) and (216), we can be sure that these do not have singularities in the upper half plane, $\Re \omega > 0$. Also we assume that these functions take finite values in $\omega = 0$ and for $\omega \to \infty$.

The integration in (B.1) is converging for $\omega \to 0$ and for $\omega \to \infty$ due to the cancelations which take place in the parentheses. We would like to consider both contributions separately. For the corresponding integrals to converge we introduce regularizations on both ends and represent

$$I = i \lim_{\substack{r \to 0 \\ R \to \infty}} \left[\int_{r}^{R} \frac{d\omega}{\omega} \varphi(i\omega) - \int_{r}^{R} \frac{d\omega}{\omega} \varphi(-i\omega) \right].$$
(B.2)

In the first integral we change the integration variable, $\omega \rightarrow -\omega$. Further we add and subtract integrals along paths γ_r and γ_R . Both are half circles in the upper half of the imaginary plane with radii *r* and *R* such that

$$\gamma = [-R, -r] \cup \gamma_r \cup [r, R] \cup \gamma_R \tag{B.3}$$

is a closed path. Accordingly, we rewrite the integrals in the form

$$I = i \lim_{\substack{r \to 0 \\ R \to \infty}} \left[\int_{\gamma} \frac{d\omega}{\omega} \varphi(-i\omega) - \int_{\gamma_r} \frac{d\omega}{\omega} \varphi(-i\omega) - \int_{\gamma_R} \frac{d\omega}{\omega} \varphi(-i\omega) \right].$$
(B.4)

Now, for the functions we are considering, the integral over the closed path is zero. From the other two integrals, in the limit, we get contributions from the half poles,

$$I = \pi \left(\varphi \left(0 \right) - \varphi \left(\infty \right) \right), \tag{B.5}$$

which is the desired formula.

Conflict of Interests

The author declares that there is no conflict of interests regarding the publication of this paper.

Acknowledgments

The author is highly indebted to valuable discussions with G. Klimchitskaya and V. Mostepanenko. He acknowledges support from the German Research Foundation (DFG) and Leipzig University within the program of Open Access Publishing.

References

- M. Bordag, G. L. Klimchitskaya, U. Mohideen, and V. M. Mostepanenko, *Advances in the Casimir Effect*, Oxford University Press, Oxford, UK, 2009.
- [2] G. L. Klimchitskaya, U. Mohideen, and V. M. Mostepanenko, "The Casimir force between real materials: experiment and theory," *Reviews of Modern Physics*, vol. 81, no. 4, pp. 1827–1885, 2009.
- [3] V. B. Bezerra, G. L. Klimchitskaya, V. M. Mostepanenko, and C. Romero, "Violation of the Nernst heat theorem in the theory of the thermal Casimir force between Drude metals," *Physical Review A: Atomic, Molecular, and Optical Physics*, vol. 69, no. 2, pp. 221191–221199, 2004.
- [4] C. C. Chang, A. A. Banishev, G. L. Klimchitskaya, V. M. Mostepanenko, and U. Mohideen, "Reduction of the Casimir force from indium tin oxide film by UV treatment," *Physical Review Letters*, vol. 107, Article ID 090403, 2011.
- [5] A. A. Banishev, C. C. Chang, R. Castillo-Garza, G. L. Klimchitskaya, V. M. Mostepanenko, and U. Mohideen, "Modifying the Casimir force between indium tin oxide film and Au sphere," *Physical Review B*, vol. 85, no. 4, Article ID 045436, 2012.
- [6] C.-C. Chang, A. A. Banishev, R. Castillo-Garza, G. L. Klimchitskaya, V. M. Mostepanenko, and U. Mohideen, "Gradient of the Casimir force between Au surfaces of a sphere and a plate measured using an atomic force microscope in a frequency-shift technique," *Physical Review B: Condensed Matter and Materials Physics*, vol. 85, no. 16, Article ID 165443, 2012.
- [7] A. A. Banishev, C. C. Chang, G. L. Klimchitskaya, V. M. Mostepanenko, and U. Mohideen, "Measurement of the gradient of the Casimir force between a nonmagnetic gold sphere and a magnetic nickel plate," *Physical Review B—Condensed Matter and Materials Physics*, vol. 85, no. 19, Article ID 195422, 2012.
- [8] H. B. G. Casimir, "On the attraction between two perfectly conducting plates," *Koninklijke Nederlandse Akademie van Wetenschappen Proceedings*, vol. 51, pp. 793–795, 1948.
- [9] E. M. Lifshitz, "The theory of molecular attractive forces between solids," *Soviet physics, JETP*, vol. 2, pp. 73–83, 1956.
- [10] M. Bordag, "Electromagnetic vacuum energy for two parallel slabs in terms of surface, waveguide, and photonic modes," *Physical Review D*, vol. 85, no. 2, Article ID 025005, 2012.
- [11] J. Schwinger, J. DeRaad, and K. A. Milton, "Casimir effect in dielectrics," *Annals of Physics*, vol. 115, no. 1, pp. 1–23, 1978.
- [12] G. L. Klimchitskaya, U. Mohideen, and V. M. Mostepanenko, "Kramers-Kronig relations for plasma-like permittivities and the Casimir force," *Journal of Physics A: Mathematical and Theoretical*, vol. 40, no. 17, pp. F339–F346, 2007.
- [13] M. Bordag, "Drude model and Lifshitz formula," *The European Physical Journal C*, vol. 71, article 1788, 2011.
- [14] Y. S. Barash and V. L. Ginzburg, "Electromagnetic fluctuations in matter and molecular (van-der-Waals) forces between them," *Soviet Physics Uspekhi*, vol. 18, no. 5, p. 305, 1975.
- [15] F. S. S. Rosa, D. A. R. Dalvit, and P. W. Milonni, "Electromagnetic energy, absorption, and Casimir forces: uniform dielectric media in thermal equilibrium," *Physical Review A*, vol. 81, no. 3, Article ID 033812, 2010.
- [16] A. L. Fetter, "Electrodynamics of a layered electron gas. I. Single layer," Annals of Physics, vol. 81, no. 2, pp. 367–393, 1973.
- [17] G. Barton, "Casimir energies of spherical plasma shells," *Journal of Physics A: Mathematical and General*, vol. 37, no. 3, pp. 1011–1049, 2004.

- [18] G. W. Semenoff, "Condensed-matter simulation of a threedimensional anomaly," *Physical Review Letters*, vol. 53, no. 26, pp. 2449–2452, 1984.
- [19] D. P. DiVincenzo and E. J. Mele, "Self-consistent effectivemass theory for intralayer screening in graphite intercalation compounds," *Physical Review B*, vol. 29, no. 4, pp. 1685–1694, 1984.
- [20] C. L. Kane and E. J. Mele, " Z_2 topological order and the quantum spin hall effect," *Physical Review Letters*, vol. 95, no. 14, Article ID 146802, 2005.
- [21] I. Brevik, J. B. Aarseth, J. S. Hoye, and K. A. Milton, "Temperature dependence of the Casimir force for metals," in *Quantum Field Theory under the Fluence of External Conditions*, p. 54, Rinton Press, Princeton, NJ, USA, 2004.
- [22] J. S. Høye, I. Brevik, S. A. Ellingsen, and J. B. Aarseth, "Analytical and numerical verification of the Nernst theorem for metals," *Physical Review E: Statistical, Nonlinear, and Soft Matter Physics*, vol. 75, no. 5, Article ID 051127, 2007.
- [23] I. Brevik, S. A. Ellingsen, J. S. Høye, and A. Kimball, "Analytical and numerical demonstration of how the Drude dispersive model satisfies Nernst's theorem for the Casimir entropy," *Journal of Physics A*, vol. 41, no. 16, Article ID 164017, 2008.
- [24] S. A. Ellingsen, I. Brevik, J. S. Høye, and K. A. Milton, "Low temperature Casimir-Lifshitz free energy and entropy: the case of poor conductors," *Journal of Physics: Conference Series*, vol. 161, Article ID 012010, 2009.
- [25] D. Garcia-Sanchez, K. Y. Fong, H. Bhaskaran, S. Lamoreaux, and H. X. Tang, "Casimir force and in situ surface potential measurements on nanomembranes," *Physical Review Letters*, vol. 109, Article ID 027202, 2012.
- [26] M. Bordag, G. L. Klimchitskaya, and V. M. Mostepanenko, "Comment on "casimir force and in situ surface potential measurements on nanomembranes", *Physical Review Letters*, vol. 109, no. 19, Article ID 199701, 2012.
- [27] B. Geyer, G. L. Klimchitskaya, and V. M. Mostepanenko, "Thermal quantum field theory and the Casimir interaction between dielectrics," *Physical Review D*, vol. 72, no. 8, Article ID 085009, 2005.
- [28] G. L. Klimchitskaya, B. Geyer, and V. M. Mostepanenko, "Universal behaviour of dispersion forces between two dielectric plates in the low-temperature limit," *Journal of Physics A: Mathematical and General*, vol. 39, no. 21, pp. 6495–6499, 2006.
- [29] B. Geyer, G. L. Klimchitskaya, and V. M. Mostepanenko, "Casimir force under the influence of real conditions," *International Journal of Modern Physics A*, vol. 16, no. 19, pp. 3291–3308, 2001.
- [30] G. L. Klimchitskaya and B. Geyer, "Problems in the theory of the thermal Casimir force between dielectrics and semiconductors," *Journal of Physics A: Mathematical and Theoretical*, vol. 41, no. 16, Article ID 164032, 12 pages, 2008.
- [31] S. A. Ellingsen, I. Brevik, J. S. Høye, and K. A. Milton, "Temperature correction to Casimir-Lifshitz free energy at low temperatures: semiconductors," *Physical Review E*, vol. 78, no. 2, Article ID 021117, 2008.











Journal of Probability and Statistics

(0,1),

International Journal of









Advances in Mathematical Physics





Journal of Optimization