A SEARCH FOR EXCITED STATES OF ³He BY THE REACTION ⁷Li(d,⁶He)³He

Yu. N. Pavlenko, V. N. Dobrikov, N. L. Doroshko, V. O. Kyva, I. N. Kolomiets

Institute for Nuclear Research, National Academy of Sciences of Ukraine, Kyiv

At deuteron energy of 37 MeV the ⁶He inclusive spectra are measured in the exit channel of reaction ${}^{7}\text{Li}(d, {}^{6}\text{He})^{3}\text{He}$. The resonance-like structure of spectra in the range of ${}^{6}\text{He}$ energies corresponding to the excitation of ${}^{3}\text{He}$ recoil nuclei in the range of $E^* = 6...16$ MeV was observed. The experimental data can be described in assumption of existence of ${}^{3}\text{He}$ resonances with excitation energies of $E^* = 9$, 13 and 16 MeV. An analysis of the experimental spectra shows that observed structure of ${}^{6}\text{He}$ spectra can be as well explained by the more probable processes of excitation and decay of ${}^{7}\text{Li}$ and ${}^{7}\text{He}$ unbound states in accompanied reaction channels.

Introduction

Experiment

In accordance with the reviews [1-3] of experimental and theoretical studies devoted to search the excited states of ³H and ³He nuclei. There are no unambiguous evidences for resonance existence for these three-nucleon systems. Recently the resonance-like structure of α -particle spectrum was observed in reaction ${}^{1}\text{H}({}^{6}\text{He},\alpha){}^{3}\text{H}$ studied by the secondary ⁶He beam with energy of 23,9 MeV [4]. It corresponds to experimental data previously received for the same reaction at energy of 19,3 MeV [5], where the excited state of 3 H with the width $\Gamma = 0.6$ MeV and excitation energy $E^* =$ = 7 MeV was observed. It was shown in [6] that interpretation of reaction cross section maximum as the excited state of ³H [5] does not contradict the theoretical conception concerning the poles of S-matrix in doublet channel of *nd*-interaction, while the absence of resonance in elastic *nd*-scattering can be reasoned in the destructive interference of phases of potential and resonance scattering. The existence of similar virtual pole is theoretically predicted [3] for *pd*-system as well.

To some extent the results obtained for 3 H [4 - 6] have initiated the present study of 3 He excitation spectrum in the exit channel of reaction

$$d + {}^{7}Li \rightarrow {}^{6}He + {}^{3}He, \tag{1}$$

which has been studied at a deuteron laboratory energy of 37 MeV [7]. Besides the peaks connected with population of the ground state of ³He all measured ⁶He spectra reveal some structure at energies corresponding to the excitation of ³He recoil nuclei in the range of $E^* = 6...16$ MeV. The aim of present work is to analyze the possible ways of resonance-like continuum formation in this energy range of ⁶He spectra.

The differential cross sections of reaction (1) at deuteron beam energy of 37 MeV have been measured at the cyclotron U-240 of the Institute for Nuclear Research. The target with the thickness of 1.5 mg/cm^2 has been produced by rolling of lithium film with natural content of ⁷Li. The reaction products have been detected by ΔE -E-method using two ΔE -E telescopes of silicon semi-conductor detectors with the thickness of ~ 50 μ m for ΔE - and 550 μ m for E-detectors. The thicknesses of ΔE detectors have been specified in a way to have a low energy threshold of registration preserving appropriate mass resolution. Solid angles of detector telescopes were $\Omega_1 = 0.65 \cdot 10^{-3}$ sr and $\Omega_2 = 0.92 \times$ $\times 10^{-3}$ sr. Total energy resolution at reaction products registration was mainly determined by the dispersion of the beam energy and by the energy losses of particles in the target and approximately consists of 1,5 % of the beam energy. The signals from the detectors were processed in the same manner as described in details in [8].

Fig. 1, *a* shows typical $(E-\Delta E)$ -spectrum measured for the reactions ⁷Li(d, ^{3,4,6}He). Isotopes ³He, ⁴He and ⁶He have been distinctly separated by mass in the whole energy range of measurements. The distribution of energy losses in ΔE -detector illustrates the mass separation of helium isotopes at their fixed energy of 23,7 MeV (see Fig. 1b). The yield of β -radioactive ⁶He isotope for all angles within the registration range ($\Theta = 15^{\circ}...45^{\circ}$ in laboratory system) is much lesser than of stable helium isotopes. For example, for the angle $\Theta = 22,5^{\circ}$ the ratio of total yields of ³He, ⁴He and ⁶He is equal 22 : 86 : 1.

Fig. 1, a clearly shows the isolated event group in ⁶He spectrum which is responsible for the formation of the ground state of ³He recoil nucleus

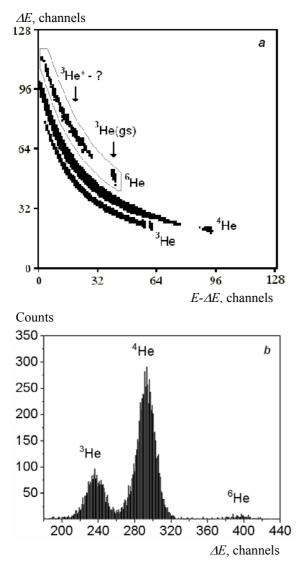


Fig. 1. $(E-\Delta E)$ -spectrum of reaction ⁷Li(d,^{3,4,6}He) products measured at the angle $\Theta = 22,5^{\circ}$ in the laboratory system (*a*) and mass spectrum of ^{3,4,6}He isotopes at their energy of 23,7 MeV (*b*). The number of ^{3,4,6}He events is multiplied by factor 10 for better display of this part of spectrum.

in reaction (1). Events that might correspond to the process of excitation of ³He broad states are also observed at lower ⁶He energies. The energy spectra of helium isotopes have been obtained by selection of the registered events with corresponding restrictive masks in $(E-\Delta E)$ -spectra (see Fig. 1, *a*) and summing up the signals' amplitudes from *E* and ΔE -detectors. The spectra obtained by this procedure are shown in Fig. 2.

The peaks in the ³He and ⁴He spectra indicated by arrows in the Fig. 2, *a*, *b* correspond to the population of the ground and known excited states [9, 10] of recoil nuclei of ⁶He and ⁵He in reactions ⁷Li(d,³He)⁶He and ⁷Li(d,⁴He)⁵He, respectively. Besides these peaks the continuum distributions of events are observed in these spectra up to energies

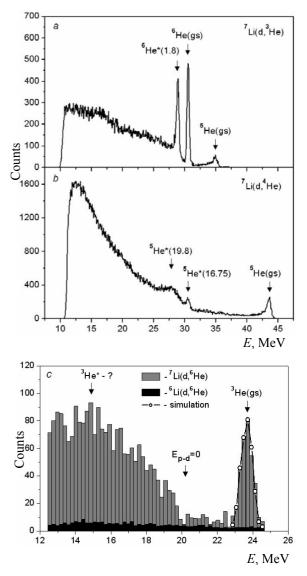


Fig. 2. The energy spectra measured at the angle $\Theta = 22.5^{\circ}$ for reactions: $a - {}^{7}\text{Li}(d, {}^{3}\text{He})$; $b - {}^{7}\text{Li}(d, {}^{4}\text{He})$; $c - {}^{7.6}\text{Li}(d, {}^{6}\text{He})$. The contribution of the ground state of ${}^{3}\text{He}$ in reaction ${}^{7}\text{Li}(d, {}^{6}\text{He})$ simulated by Monte Carlo method and normalized to the peak maximum is shown with circles. Arrow at $E = 20.3 \text{ MeV} (E_{p-d} = 0)$ indicates the upper threshold of possible ${}^{6}\text{He}$ energies in the exit channel of reaction (2).

 $E({}^{3}\text{He}) = 30 \text{ MeV}$ and $E({}^{4}\text{He}) = 44 \text{ MeV}$, where the detected particles can be originated from different three- and four-particle reactions.

In ⁶He spectrum (see Fig. 2, c) the peak at energy of 23,7 MeV corresponds to the population of the ground state of ³He in the exit channel of reaction (1). The position and shape of this peak is well reproduced by Monte Carlo calculation which takes into account the incident beam parameters, the target thickness, geometry of the measurements and energy resolution of the detectors. The value of binding energy of proton and deuteron in ³He nucleus equals

5,493 MeV [1, 2]. In reaction (1) such excitation energy of ³He corresponds to the energy of 20,3 MeV of ⁶He nuclei detected at the angle Θ = 22,5° (see Fig. 2, *c*). Hence at *E* < 20,3 MeV we have three-particle reaction

$$d + {^7Li} \rightarrow {^6He} + p + d, \qquad (2)$$

where the unbound states of 3 He as result of interaction of protons and deuterons in the final state can be hypothetically observed.

As can be seen from spectra in Fig. 2, *a*, *b* there are no visible background contributions of reactions induced by the interactions of deuterons with target contaminated nuclei besides the ⁶Li (see the contribution of reaction ⁶Li(d, ³He)⁵He in Fig. 2, *a* at energy of 35 MeV). To separate the background events associated with ⁶Li containing in the target the measurements of ^{3,4,6}He spectra for reaction $d + ^{6}Li$ were carried out using the isotopic enriched (up to 95 %) target of ⁶Li. The energy spectrum from reaction ⁶Li(d, ⁶He) normalized by factor that takes into account the content of ⁶Li in natural lithium is shown in Fig. 2, *c*. The contributions of reactions with the target contaminated nuclei ¹²C, ¹⁶O in measured ⁶He spectra can be observed at energies lower than the registration threshold.

Analysis of ⁶He inclusive spectra

According to the theory of many-particle nuclear reactions [11] the differential cross sections of reaction

$$p + T \rightarrow 1 + 2 + 3 \tag{3}$$

depend on the three-body scattering amplitudes T_{123} , which are defined by the two-particle amplitudes corresponding to the interaction in all pairs of particles in the final state:

$$\frac{d^{3}\sigma}{d\Omega_{1}d\Omega_{2}dE_{1}} = C\rho_{2}(E_{1})|T_{123}|^{2}, \qquad (4)$$

$$T_{123} = T_{12} + T_{13} + T_{23}, \qquad (5)$$

where T_{12} , T_{13} , T_{23} are the two-particle amplitudes; $\rho_2(E)$ – phase space factor [12] for the case of two particles coincidence measurements; C – energy independent coefficient. If only particle I is observed the Eq. (4) must be integrated over all possible angles of unobserved particle 2:

$$\frac{d^2\sigma}{d\Omega_1 dE_1} = C\rho_1(E_1) \int d\Omega_2 \left| T_{123} \right|^2.$$
(6)

On the first step of ${}^{6}He$ spectra analysis with the aim of testing the possibility of observation of ${}^{3}He$

excited states in reaction (2) the interaction in ${}^{6}He-p$ and ${}^{6}He-d$ subsystem has not been considered ($T_{12} = 0$, $T_{13} = 0$). To simplify the calculations the influence of nuclear and Coulomb field of accompanying 6 He nucleus on the resonance interaction [11] in *p*-*d* pair has not been taken into account as well. Within this approach the 6 He inclusive spectra in the region of hypothetical resonances of 3 He can be described by simple well known formula

$$\frac{d^2\sigma}{d\Omega_1 dE_1} = C\rho_1 \left| T_{23} \right|^2 = \rho_1 \frac{C}{(E_{2-3} - E_R)^2 + (\frac{\Gamma}{2})^2},$$
(7)

where Ω_{l} , E_{l} are the solid angle of registration and energy of ⁶He, respectively; E_{2-3} – relative energy of proton and deuteron; E_{R} – energy of ³He resonance.

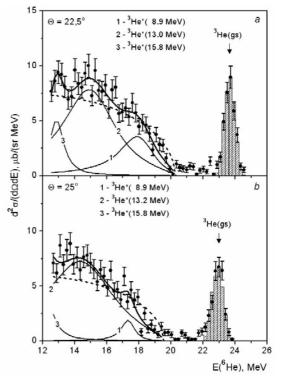


Fig. 3. Energy spectra of ⁶He nuclei from reaction ⁷Li(d, ⁶He) measured at the angles: $a - \Theta = 22,5^{\circ}$; $b - \Theta = 25^{\circ}$. The background caused by ⁶Li containing in the target was subtracted from the measured spectra. The peaks which correspond to the population of the ³He ground state are indicated by arrows. Thin lines 1 - 3 correspond to the possible contributions of excited states of ³He recoil nucleus and thick line shows their sum. The dashed curves represent the calculations of ⁶He-p-d phase space for reaction (2).

Measured ⁶He inclusive spectra have been analyzed by fitting procedure using Eq. (7) and assuming the existence of three ³He resonances in the region of $E^* = 5,5...16$ MeV. The results of spectra parameterization are shown in Fig. 3 and Table. The obtained values of excitation energies and widths of ³He resonances partly correspond to the data of some experimental studies (see references in [3]).

³He resonance parameters obtained from the analysis of ⁶He inclusive spectra measured at $\Theta = 22,5$ and 25°

E*, MeV		Г, MeV	
Θ = 22,5°	$\Theta = 25^{\circ}$	Θ = 22,5°	$\Theta = 25^{\circ}$
$8,9 \pm 0.4$	$8,9 \pm 0.4$	$3,9 \pm 1.3$	$1,5 \pm 0,9$
$13,2 \pm 0,3$	$13,0 \pm 0,2$	$5,4 \pm 2,0$	$7,2 \pm 1,2$
$15,8 \pm 0,2$	15,8	$1,3 \pm 0,7$	1,3

The second possibility to observe the continuum in ⁶He spectra is the production of non-interacting particles in the reaction (2). In this approximation $(T_{123} = const)$ the cross section (6) is determined only by phase space factor $\rho_1(E_1)$. One can see in Fig. 3 that phase space approximation can describe generally the observed continuum. But according to numerous studies of three-particle reactions with light nuclei no evidences for essential contribution of this purely statistical process have been obtained (see, for example, [13] and reviews [9, 10]).

The interaction of deuterons with ⁷Li at $E_d =$ = 37 MeV is characterized by the numerous open reaction channels where stable as well as unstable states of nuclei are being produced. It is known that decay of unbound states in accompanied manyparticle reaction channels can substantially contribute to the inclusive spectra of reaction products [14]. At $d^{-7}Li$ interaction besides the reactions (1) and (2) ⁶He nuclei can be produced at the decay of unbound states of ⁷Li^{*}, ⁸Li^{*}, ⁷He and ⁸Be^{*} in the following reaction channels (see Fig. 4):

$$\rightarrow d + {^7Li^*} \rightarrow d + {^6He} + p, \tag{8}$$

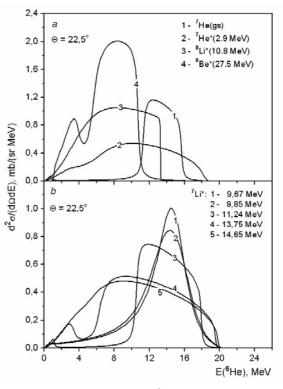
$$d + {}^{7}Li \xrightarrow{} p + {}^{8}Li^* \rightarrow p + {}^{6}He + d, \qquad (9)$$

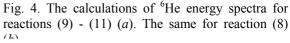
$$\rightarrow 2d + {}^{7}He \rightarrow 2p + {}^{6}He + n, \tag{10}$$

$$\rightarrow n + {}^8 Be^* \rightarrow n + {}^6 He + 2p. \tag{11}$$

In the reactions (8), (9) and (2) the same particles in the final state are produced. According to Eq. (4), (5) full description of these reactions needs to consider the interaction in all three pairs: *p-d*, ⁶*He-p* and ⁶*He-d*. In addition the interaction of ⁶*He-n* and ⁶*He-2p* in reactions (10), (11) have to be considered as well. The observation of ⁶He at the angle Θ as a decay product in reactions (8) - (11) is possible for different angles of emission and decay of ^{7,8}Li^{*}, ⁷He and ⁸Be^{*} resonances. Consequently the corresponding amplitudes T_{12} or T_{13} should be integrated over all angles allowed by reaction kinematics. The procedure of such integration for calculation of cross sections corresponding to energy spectra of particles from decay of nuclear unbound states is described in [14].

Fig. 4 shows the energy spectra of ⁶He from reactions (8) - (11) calculated according [14] and in assumption that the values of excitation cross sections of nuclei ^{7,8}Li^{*}, ⁷He and ⁸Be^{*} equal $d\sigma/d\Omega$ = = 1 mb·sr⁻¹. The values of excitation energies and widths of unbound states of ^{7,8}Li, ⁷He and ⁸Be are taken from [9, 10]. The approach of isotropic excitation and decay of mentioned nuclear states were used in calculations due to of absence of the cross sections data for reactions (8) - (11) at $E_d \sim 30...40$ MeV. Fig. 4 shows that the contribution of reactions (8) - (11) to the ⁶He inclusive spectrum in the range of energy up to 20 MeV can be substantial (up to 1...2 mb·sr⁻¹ · MeV⁻¹ at the cross section of resonance excitation $d\sigma/d\Omega$ = 1 mb·sr⁻¹).





To estimate these contributions the measured spectra have been fitted by the following expression (Fig. 5):

$$\frac{d^{2}\sigma}{d\Omega_{1}dE_{1}} = \sum_{i=1}^{n} C_{i}F_{i}(E_{1}),$$
(12)

where *i* is the number of resonance which can be excited in reactions (8) - (11); $F_i(E_l) - {}^{6}$ He energy spectra from resonance decay (see calculations in Fig. 4); C_i – fitting coefficients. The reaction (11) has not been involved in the analysis because the energies of 6 He from decay of 8 Be* $\rightarrow {}^{6}$ He + 2p are

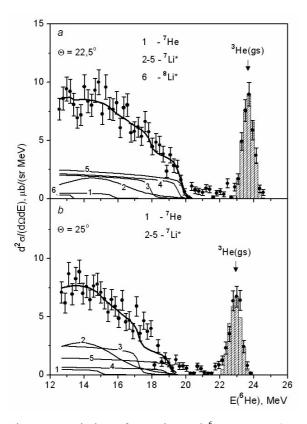


Fig. 5. Description of experimental ⁶He spectra ($a - \Theta = 22,5^{\circ}$; $b - \Theta = 25^{\circ}$) by the processes (8) - (10). Thin lines correspond to the decay of the following unbound states: I – the ground state of ⁷He ($\Gamma = 0,16$ MeV) [10]; 2 - 5 – the excited states of ⁷Li with E* = 9,85, 11,24, 13,75, 14,65 MeV and $\Gamma = 1,2$, 0,26, 0,5, 0,7 MeV respectively [10]; $6 - {}^{8}\text{Li}*(\text{E*} = 10,8 \text{ MeV}, \Gamma = 0,012 \text{ MeV})$ [9]. Thick lines show the sum of all contributions.

lower than registration threshold (see Fig. 4). The contribution of reaction (9) can be observed only at energies near to this threshold at $\Theta \leq 22.5^{\circ}$ (see

- Fiarman S., Hanna S.S. Energy levels of light nuclei A = 3 // Nucl. Phys. A. - 1975. - Vol. 251, No. 1. -P. 1 - 64.
- Tilley D.R., Weller H.R., Hasan H.H. Energy levels of light nuclei A = 3 // Nucl. Phys. A. - 1987. -Vol. 474, No. 1. - P. 1 - 60.
- Mëller K., Orlov Yu.V. Resonances in three-particle systems // Phys. of Elem. Part. and Atom. Nucl. - 1989.
 - Vol. 20, No. 6. - P. 1341 - 1395.
- Rogachev G.V., Kolata J.J., Goldberg V.Z. et al. Final state interaction or ³H excited state? // Phys. Rev. C. - 2003. - Vol. 68, 024602. - P. 1 - 7.
- Alexandrov D.V., Nikolsky E.Yu., Novatsky B.G., Stepanov D.N. Possible observation of the excited state of ³H nucleus in reaction H(⁶He,a) // Letter JETP. - 1994. - Vol. 59, No. 5. - P. 301 - 304.
- 6. Barabanov A.L. Do excited states of ³H nucleus

Fig. 5, *a*).

One can see in Fig. 5 that the calculations of energy distributions of ⁶He nuclei as decay products in reactions (8) - (11) provide quite appropriate description of experimental data in the energy range E < 20 MeV, where the contribution of ³He resonances can be also observed.

Conclusions

The resonance-like distributions of events in ⁶He inclusive spectra in the range that corresponds to the excitation energies $E^* = 6...16$ MeV of ³He nuclei was observed in the exit channel of reaction ⁷Li(d,⁶He) induced by deuterons with energy of 37 MeV. The experimental data may be satisfactorily described in assumption of existence of ³He resonances with excitation energies of $E^* = 9$, 13 and 16 MeV.

The observed structure of ⁶He spectra can be as well explained considering more probable processes, that is excitation and decay of ⁷Li* and ⁷He nuclei in accompanied reaction channels. The largest contribution may be conditioned with the decay of ⁷Li* nuclei which become excited at the inelastic scattering of deuterons. The experimental data about the excitation and decay of ⁷Li* into ⁶He+p channel are currently absent, however, we can presume that the cross sections of inelastic scattering are large enough for the formation of observed continuum in ⁶He inclusive spectra. Kinematically complete experiments are required to clarify the mechanism of continuum formation in ⁷Li(d,⁶He) reaction.

REFERENCES

exist? // Letter JETP. - 1995. - Vol. 61, No. 1. - P. 9 - 14.

- Pavlenko Yu.N., Dobrikov V.N., Doroshko N.L. et al. Do excited states of ³He nucleus exist? // All-Ukrainian Congress "Physics in Ukraine" (Odessa, October 3 - 6, 2005). Abstracts of Reports. - Odessa, 2005. - P. 79.
- Pavlenko Yu.N., Kiva V.O., Kolomiets I.N. et al. The methods of multiparameter correlation measurements for the study of nuclear reactions // Scient. papers of the Inst. for Nucl. Res. - 2005. -No. 2 (15). - P. 151 - 161.
- Ajzenberg-Selove F. Energy levels of light nuclei A = 5 - 10 // Nucl. Phys. A. - 1988. - Vol. 490, No. 1. - P. 1 - 225.
- 10. *Tilley D.R., Cheves C.M., Godwin J.L. et al.* Energy levels of light nuclei A = 5, 6, 7 // Nucl. Phys. A. -

2002. - Vol. 708, No. 1 - 2. - P. 3 - 163.

- Komarov V.V., Popova A.M., Karmanov F.I. et al. Scattering properties of two-fragment systems produced by many-particle reactions // Phys. of Elem. Part. and Atom. Nucl. - 1992. - Vol. 23, No. 4. - P. 1035 - 1087.
- 12. *Ohlsen G.G.* Kinematic relations in reactions of the form $A+B \rightarrow C+D+E$ // Nucl. Instr. Meth. 1965. Vol. 37. P. 240 248.
- 13. Nemets O.F., Pavlenko Yu.N., Pugatch V.M. et al.

ПОШУК ЗБУДЖЕНИХ СТАНІВ ³Не В РЕАКЦІЇ ⁷Li(d,⁶He)³Не

Ю. М. Павленко, В. М. Добріков, Н. Л. Дорошко, В. О. Кива, І. М. Коломієць

При енергії дейтронів 37 МеВ проведено вимірювання інклюзивних спектрів ядер ⁶Не з реакції ⁷Li(d,⁶He)³He. В області енергій, що відповідають збудженню ядра віддачі ³He в діапазоні $E^* = 6...16$ MeB, спостерігалась резонансноподібна структура спектрів. Експериментальні дані можна описати в припущенні існування резонансів ³He з енергією збудження $E^* = 9$, 13 та 16 MeB. Аналіз експериментальних спектрів показав, що спостережувану структуру спектрів ⁶He може бути зумовлено більш імовірними процесами збудження й розпаду незв'язаних станів ядер ⁷Li та ⁷He в супутніх каналах реакцій.

ПОИСК ВОЗБУЖДЕННЫХ СОСТОЯНИЙ ³Не В РЕАКЦИИ ⁷Li(d,⁶He)³Не

Ю. Н. Павленко, В. Н. Добриков, Н. Л. Дорошко, В. А. Кива, И. Н. Коломиец

При энергии дейтронов 37 МэВ измерены инклюзивные спектры ядер ⁶Не из реакции ⁷Li(d,⁶He)³He. В области энергий, соответствующих возбуждению ядра отдачи ³He в диапазоне $E^* = 6...16$ МэВ, наблюдалась резонансноподобная структура спектров. Экспериментальные данные можно описать в предположении существования резонансов ³He с энергией возбуждения $E^* = 9$, 13 и 16 МэВ. Анализ экспериментальных спектров показал, что наблюдаемая структура спектров ⁶He может быть обусловлена более вероятными процессами возбуждения и распада несвязанных состояний ядер ⁷Li и ⁷He в сопутствующих каналах реакций.

Received 19.04.06, revised - 27.04.06.

The study of short lived states of ⁵He and ⁸Be nuclei in reaction $d + {^7Li} \rightarrow \alpha + \alpha + n$ // Izv. AN SSSR. Series: Fiz. - 1980. - Vol. 44, No. 11. - P. 2357 -2360.

 Nemets O.F., Pavlenko Yu.N., Pugatch V.M. The structure of inclusive spectra for three particle reactions // Izv. AN SSSR. Series: Fiz. - 1989. -Vol. 53, No. 11. - P. 2183 - 2187.