



Nitrogen-Doped Carbon Coated WS₂ Nanosheets as Anode for High-Performance Sodium-Ion Batteries

Yong Liu^{1*†}, Huijie Wei^{1†}, Chao Wang^{1,2†}, Fei Wang¹, Haichao Wang¹, Wanhong Zhang¹, Xianfu Wang^{2*}, Chenglin Yan², Bok H. Kim^{1,3} and Fengzhang Ren^{1*}

OPEN ACCESS

Edited by:

Qiaobao Zhang, Xiamen University, China

Reviewed by:

Baofeng Wang, Shanghai University of Electric Power, China Zhouguang Lu, Southern University of Science and Technology, China Huan Pang, Yangzhou University, China

*Correspondence:

Yong Liu liuyong209@haust.edu.cn Xianfu Wang wangxianfu@suda.edu.cn Fengzhang Ren renfz@haust.edu.cn

[†]These authors have contributed equally to this work

Specialty section:

This article was submitted to Physical Chemistry and Chemical Physics, a section of the journal Frontiers in Chemistry

> **Received:** 03 May 2018 **Accepted:** 04 June 2018 **Published:** 23 August 2018

Citation:

Liu Y, Wei H, Wang C, Wang F, Wang H, Zhang W, Wang X, Yan C, Kim BH and Ren F (2018) Nitrogen-Doped Carbon Coated WS₂ Nanosheets as Anode for High-Performance Sodium-Ion Batteries. Front. Chem. 6:236. doi: 10.3389/fchem.2018.00236 ¹ The Key Laboratory of Henan Province on Nonferrous Metallic Materials Science and Fabrication Technology, Collaborative Innovation Center of Nonferrous Metals of Henan Province, School of Materials Science and Engineering, Henan University of Science and Technology, Luoyang, China, ² Jiangsu Provincial Key Laboratory for Advanced Carbon Materials and Wearable Energy Technologies, Collaborative Innovation Center of Suzhou Nano Science and Technology, College of Physics, Optoelectronics and Energy, Soochow Institute for Energy and Materials Innovations, Soochow University, Suzhou, China, ³ Division of Advanced Materials Engineering, Hydrogen and Fuel Cell Research Center, Chonbuk National University, Jeonbuk, South Korea

Due to the cost-effectiveness of sodium source, sodium-ion batteries (SIBs) have attracted considerable attention. However, SIBs still have some challenges in competing with lithium-ion batteries for practical applications. Particularly, the high rate capability and cycling stability are posing big problems for SIBs. Here, nitrogen-doped carbon-coated WS₂ nanosheets (WS₂/NC) were successfully synthesized by a high-temperature solution method, followed by carbonization of polypyrrole. When used as anode electrodes for SIBs, WS₂/NC composite exhibited high-rate capacity at 386 and 238.1 mAh g⁻¹ at 50 and 2,000 mA g⁻¹, respectively. Furthermore, even after 400 cycle, the composite electrode could still deliver a capacity of ~180.1 mAh g⁻¹ at 1,000 mA g⁻¹, corresponding to a capacity loss of 0.09% per cycle. The excellent electrochemical performance could be attributed to the synergistic effect of the highly conductive nature of the nitrogen-doped carbon-coating and WS₂ nanosheets. Results showed that the WS₂/NC nanosheets are promising electrode materials for SIBs application.

Keywords: tungsten disulfide, N-doped carbon, nanosheets, sodium ion batteries, electrochemical performances

INTRODUCTION

Nowadays, lithium ion batteries (LIBs) have become the most widely used energy storage devices for many applications ranging from high performance portable electronics and electrical vehicles to sustainable energy smart grids. The advantages of LIBs include high energy density, long life span, and so on (Armand and Tarascon, 2008; Yang et al., 2011; Lu et al., 2017; Wu et al., 2017; Xu et al., 2017; Geng et al., 2018; Wang et al., 2018; Zhang et al., 2018). However, these large-scale applications may be gradually hindered due to insufficient lithium resource and its uneven distribution in the Earth's crust (Hou et al., 2017a; Fu et al., 2018). As a representative of the promising battery systems, sodium-ion batteries (SIBs) have attracted considerable attention as an alternative to LIBs (Hou et al., 2017b; Wei et al., 2017; Zheng et al., 2017; Tang K. et al., 2018). The interest in SIBs comes from the superiority of the sodium element, including its abundance in nature, low price, and

1

negative redox potential (-2.71 V vs. SHE) (Palomares et al., 2012; Li et al., 2013; Slater et al., 2013). However, the practical applications of sodium ion batteries have been hindered by lacking of applicable electrode materials to accommodate sodium ions, which are bigger than Li⁺ in radius (Wang X. et al., 2016). Graphite is well-known for being not suitable to host sodium ions since sodium seldom forms stable intercalation compounds with graphite (Komaba et al., 2011; Tian et al., 2017).

Metal sulfides with layered structures, such as MoS₂ (Xie et al., 2015), WS2 (Wang B. et al., 2016; Wang Y. et al., 2016), SnS (Xiong et al., 2017), VS₂ (Zhou et al., 2017), and SnS₂ (Tu et al., 2017), have been investigated as potential anode materials for SIBs (Xie et al., 2015). The layered structure of these types of materials allows sodium ions to intercalate reversibly. However, the further application of two-dimensional metal sulfides is hampered by their intrinsic limitations (Xie et al., 2015). First of all, their intrinsic low electronic conductivity will prevent the fast electrochemically Na⁺ storage. Secondly, these thermally unstable nanomaterials are inclined to restack, due to the high surface energy and interlayer van der Waals attractions (Wang et al., 2014). Furthermore, the remarkable volume expansion during Na⁺ intercalation and deintercalation could lead to poor contact between current collector and active materials and the failure of the electrode, resulting in inferior cycling performances (Xie et al., 2015; Luo et al., 2018).

As one of the promising two-dimensional layered metal sulfides as anode materials for SIBs, WS₂ has attracted considerable attention in recent years. However, the reversible capacity of the bare WS₂ is low; the rate performance and long cycling stability of the bare WS2 must be improved owing to its poor conductivity and serious aggregation during the insertion/extraction process of sodium-ions into/from WS₂ layers (Chen et al., 2014). Hence, several efforts were made to improve their electrochemical performances. For example, tungsten disulfides were composited with ordered mesoporous carbon (CMK-3) (Pang et al., 2017), carbon nanotube-reduced graphene oxide (CNT-rGO) (Wang B. et al., 2016), and other carbon materials (Li et al., 2016) as anode materials for SIBs to buffer volume change, and excellent electrochemical performances were obtained. In addition, nitrogen-doped conductive carbon/WS2 nanocomposites (WS2-NC) were fabricated by doping N element into conductive carbon with WS₂ nanosheets. The composite electrodes show reversible capacity of \sim 360 mAh g⁻¹ at 100 mA g⁻¹, presenting much better electrochemical performances than pristine WS₂ and WS₂/conductive carbon (Wang X. et al., 2016).

In this study, we have successfully prepared nitrogen-doped carbon-coated WS₂ nanosheets (WS₂/NC) with high content of pyridinic and pyrrolic nitrogen species, and explored their sodium-ion storage performance. The pyridinic and pyrrolic nitrogen species could generate more defects and expose more edge sites in the plane of carbon skeletons, which is beneficial to Na⁺ diffusion. On the other hand, nitrogen-doping could greatly increase the electronic conductivity of the carbon layer coated on the WS₂ electrode, which delivers faster charge transfer during the Na⁺ intercalation/deintercalation processes. Due to the synergistic effect, the WS₂/NC composite exhibited superior

long-term cycling performance and rate capability than the pure WS_2 electrode, which may show some potential applications in high performance anode for SIBs.

MATERIALS AND METHODS

Synthesis of WS₂ Nanosheets

WS₂ nanosheets were synthesized by a high-temperature solution method as described elsewhere (Cheng et al., 2014). Typically, WCl₆ (2 mmol) was mixed with a mixture consisting of 1octadecene (15 mL) and oleylamine (30 mL) in a flask (100 mL) at ambient temperature. To eliminate water and oxygen, the temperature of the above mixture was firstly increased to 140°C under vigorous stirring in Ar gas atmosphere for about 30 min. Then, the solution was quickly heated to \sim 300°C and maintained for 30 min under Ar gas protection. Later, a sulfur solution, which consists of sulfur powder (4 mmol) and oleylamine (10 mL), was added into the flask in 10 min at 300°C, and kept for 1 hour. After the mixture was cooled down, WS2 nanosheets were obtained by adding absolute ethanol (ca. 40 mL), collected by centrifugation, and washed repetitively with ethanol. After drying for 30 hours by lyophilization to remove the organic residue, the as-made product was annealed in argon at 500°C for 2 h, and WS₂ nanosheets were obtained later.

Synthesis of WS₂/NC

One hundred milligrams of as-prepared WS₂ nanosheets were first ultrasonically dispersed in 100 mL distilled water to form a suspension, and the obtained suspension was mixed with 0.1 mL pyrrole monomer and 0.01 g FeCl₂. After addition of 0.5 mL of H₂O₂ to the mixture, the mixture was stirred for 6 h. After centrifugation, the product was washed repetitively with distilled water, and vacuum-dried for 12 h. Then, WS₂/NC nanosheets were obtained, after annealing at 500°C for 2 h under Ar.

Characterization

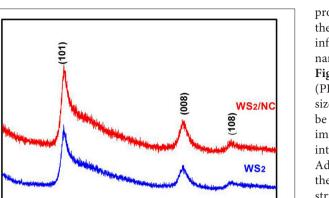
The phases of the as-prepared samples were characterized by X-ray diffraction (XRD, Bruker D8 ADVANCE, Cu k α source). The morphology, microstructure, and the nanometer-range energy dispersive X-ray spectroscopy (EDS) were investigated by scanning electron microscopy (SEM, FEI Quanta 200 FEG) and transmission electron microscopy (TEM, JEM-2100F). Raman spectra were recorded on a Raman spectrometer (LabRAM HR Evolution), using an excitation laser wavelength of 532 nm. Surface elemental analysis was performed on an X-ray photoelectron spectroscopy (XPS, Kratos Axis Ultra Dld, Japan).

Electrochemical Measurements

The electrochemical tests were carried out using CR2025-type coin cells. To prepare working electrodes, active materials, super P carbon black, and polyvinylidene fluoride (PVDF) in the weight ratio of 7:2:1 were mixed and dispersed in N-methyl pyrrolidone (NMP) to form slurry. The slurry was uniformly coated on the copper foil and then dried at 80°C overnight in a vacuum oven. The areal loading of active materials on the copper foil was $\approx 1.0 \text{ mg cm}^{-2}$. Coin cells were assembled in an argon-filled glove box with contents of H₂O and O₂ below 1 ppm. Sodium foil

ntensity (a.u.)

20



was used as counter and reference electrode, glass fiber filters (Whatman, 1820-047) were used as separators. The electrolyte was 1 M NaClO₄ in 1:1 v/v EC/PC. Galvanostatic charge and discharge testing at different specific currents were carried out within 0.01–3.0 V (vs. Na/Na⁺) on a battery testing system (LAND CT 2001A, Wuhan, China) at room temperature. Cyclic voltammetry (CV) and electrochemical impedance spectroscopy (EIS) measurement were conducted on a CHI 660E (Chenhua Shanghai, China) electrochemical workstation.

50

20 (degree)

60

70

80

RESULTS AND DISCUSSION

30

40

FIGURE 1 | XRD patterns of the as-prepared WS₂/NC and WS₂.

The phases of the as-prepared WS₂ and the WS₂/NC were analyzed by X-ray diffraction, as shown in **Figure 1**. The peaks at 33.8°, 59.8°, and 69.9° correspond well to the (101), (008), and (108) planes of the hexagonal structure of WS₂ (JCPDS No. 84-1398), respectively (Von Lim et al., 2017), indicating successful conversion of the tungsten precursor to layered WS₂ without any discernible impurities (Cheng et al., 2014). The asprepared WS₂/NC sample exhibits the similar XRD pattern as the as-prepared WS₂, indicating the phase of the WS₂ remains unchanged after the N-doped carbon coating.


The microstructures of the pristine WS₂ and WS₂/NC were investigated by SEM and TEM. As displayed in the **Figures 2A,B**, the WS₂ and WS₂/NC nanosheets had typical size of 50-200 nm, demonstrating that as-prepared WS₂ and WS₂/NC are nano-size. The SEM images clearly show the flower shape of the WS₂ nanosheets, with uniform shapes and flat surfaces. The nanometer size can not only shorten the diffusion distance of Na⁺ in charge and discharge process, but also increase the contact between electrode and electrolyte, providing the possibility to improve capacity. From **Figure 2B**, it can be clearly observed that the morphology of WS₂/NC is a representative nanosheet. WS₂/NC nanometer flake has a large surface area and the thickness of atomic scales, which makes WS₂/NC possess a larger specific surface area, could

provide sufficient contact area and could be conducive to the insertion/deinsertion of Na⁺. Further, to investigate the influences of carbon coating to the morphology of WS₂ nanosheets, we take TEM analysis of WS₂/NC. As shown in **Figure 2C**, carbon-derived (pyrrole-carbon) from polypyrrole (PPy) is uniformly coated on WS₂ nanosheets in nanometer size, and the boundary between WS₂ and pyrrole-carbon can be clearly distinguished. The carbon-coated structure can greatly improve the electronic conductivity, reduce the resistance of interface, and enhance the diffusion ability of sodium ion. Additionally, the structure can buffer the volume change during the repeated sodiation/desodiation processes and maintain the structural stability of WS₂ nanosheets, which is beneficial for the rate capability and cycle stability (Li et al., 2017).

In the HRTEM image (Figure 2D) of WS₂/NC, all the independent nanoplates show clear streaks, which is ascribed to the large interlayer spacing along the c-axis of WS₂ nanoflakes. As shown in Figure 2D, the lattice fringes with interlayer spacing of 0.3089 nm could be ascribed to (004) planes of hexagonal WS₂, which is well-adapted to the XRD pattern (JCPDS No. 84-1398). The large spacing between the planes of WS₂/NC can not only provide a fast path in the process of Na⁺ diffusion but also offer abundant space to store sodium ion, which permits the supply of a higher reversible capacity for the batteries. To further ensure the elements of WS₂/NC, elemental mapping analysis of the asprepared materials were carried out. Figures 2E-I demonstrated that the W, S, C, and N elements exist in the WS₂/NC. The superimposted image of elemental mapping of tungsten to sulfur (Figures 2F,G), and that of carbon to nitrogen (Figures 2H,I) are observed. The results indicate the formation of nitrogen-doped carbon supported on WS2 nanosheets, and this is consistent with the HRTEM images.

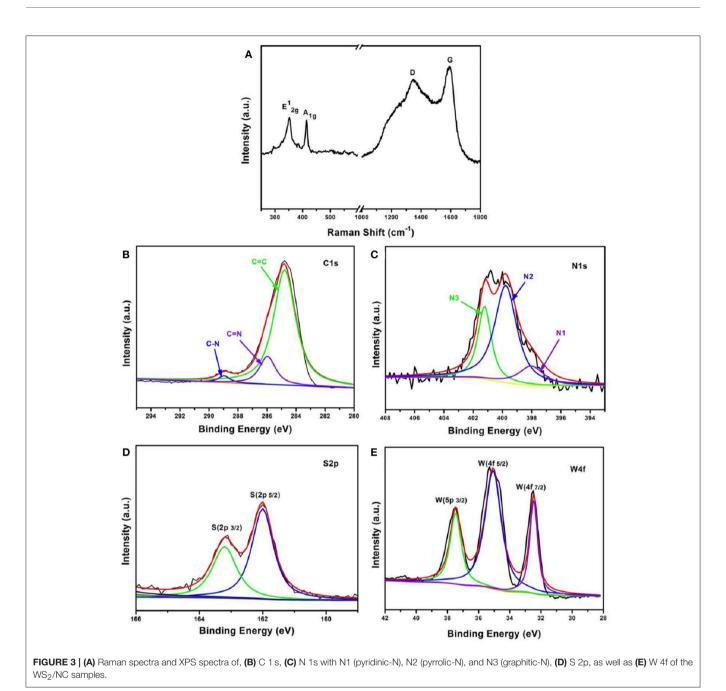
Raman spectra were carried out to further verify the structure of the WS₂/NC sample. As shown in **Figure 3A**, two characteristic peaks for WS₂/NC are located at 350 and 413 cm⁻¹, corresponding to the in-plane vibrational mode (E_{2g}^1) and the out-of-plane vibrational mode (A_{1g}) of layered WS₂, respectively (Zeng et al., 2016). In addition, two peaks at 1,350 and 1,585 cm⁻¹ can also be observed, which are corresponding to the D and G bands of carbon, and owed to the disordered sp²-hybridization of the graphitic carbon structure, and the in-plane vibrational mode of the sp²-bonded carbon atoms, respectively (Ferrari et al., 2006). The results are consistent with the morphological studies, indicating that the PPy coated on WS₂ was partially graphitized after the carbonization process at high temperature.

To make a careful analysis of N-doped carbon coated WS_2 nanosheets, X-ray photoelectron spectroscopy (XPS) studies were performed. In the C 1 s spectrum of WS_2/NC (**Figure 3B**), the sharp peak at about 284.6 eV is associated with sp² carbon with C=C bonds. The other two peaks at around 286 and 288.5 eV correspond to C-N bonds, demonstrating that nitrogen has been successfully incorporated into the carbon layer on WS_2/NC surface, which is consistent with the Raman results. It is known that nitrogen-doping can efficiently increase the electronic conductivity of the coated carbon layer on the electrode materials, which would lessen the Ohmic polarization and is beneficial for the fast electrochemically ion-storage.



N-doping types in the carbon layer was also investigated by XPS as depicted in **Figure 3C**. The XPS spectrum of N 1 s can be deconvoluted into three main peaks at about 398.7, 401.1,

and 403.4 eV, which can be ascribed to pyridinic nitrogen (N1), pyrrolic nitrogen (N2), and graphitic nitrogen (N3), respectively. The graphitic nitrogen is formed by substituting a carbon atom



with N atom that only occurred on the edges or inside of the carbon layer, which cannot damage the carbon skeletons (Wang et al., 2012). However, the pyridinic nitrogen is often formed through substituting a carbon atom by N on edges or defect sites in the plane, and the pyrrolic nitrogen species commonly expose planar edges or defect sites, meaning that pyridinic and pyrrolic nitrogen species will cause some defects and more edges in the carbon layer, which could enhance the Na⁺ diffusion velocity, and thus improve the performance of Na⁺ storage (Gao et al., 2015, 2017; Shen et al., 2015). By integrating the area that the fitted curve covered, the relative atomic content of pyridinic and pyrrolic nitrogen species on the surface of the carbon layer

was calculated to be above 70%. Such high content of pyridinic and pyrrolic nitrogen species is expected to greatly improve the Na⁺ storage performance of the composite WS₂/NC electrode. Analysis of the S and W XPS spectra was also performed to study the composition of the WS₂ in the composite electrode. As shown in **Figure 3D**, two strong peaks at about 162 and 163.3 eV can be observed, which are associated with the S $2p_{5/2}$ and S $2p_{3/2}$ in the WS₂, respectively. For the XPS spectrum of W represented in **Figure 3E**, two peaks shown at 32.3 and 34.5 eV corresponding to W $4f_{7/2}$ and W $4f_{5/2}$ orbitals, respectively, are in good agreement with the binding energies of W⁴⁺ in WS₂ (Tang Y. et al., 2018). Besides, the intensity of peak at 37.8 eV could be assigned to W^{4+} 5p_{3/2}. The results demonstrate that no oxidation of W occurred during the preparation process because no W^{6+} signal was found from the XPS results. From the XPS analysis, we can conclude that WS₂/NC composite with high content of pyridinic and pyrrolic nitrogen species (high defects and edges) in the carbon layer was successfully obtained, which is expect to be a good electrode for Na⁺ storage when used as the anode for Na-ion batteries.

Sodium-ion storage performance of the composite electrode was investigated in coin cells using Na metal as the counter electrode, and 1 M NaClO₄ in EC/PC as electrolyte. The sodiation and desodiation of WS2/NC composite anode was firstly characterized using cyclic voltammetry (CV) in the range of voltage is 0.01~3.0 V vs. Na⁺/Na with a scan rate of 0.5 mV s^{-1} . As shown in **Figure 4A**, there are two obviously reductive peaks at 0.08 and 0.36 V, corresponding to the formation of the solid electrolyte interface (SEI) layer and the insertion of Na⁺ in the first discharge process, during which, the Na⁺ was firstly inserted into the crystal of WS₂ and formed Na_xWS₂ without phase transformation. At the low potential of 0.08 V, metal tungsten and Na₂S were formed by the conversion reaction of WS₂ crystal and sodium ions. During the charge process, the reversible process can occur, and the peak at 1.88 V is associated with the oxidation of Na_xWS₂ into tungsten disulfide in the process of desodiation. In the second cycle, the peaks of 0.47 and 1.88 V in the charge process and the peaks of 0.38 and 0.74 V in the discharge process ascribe to the formation of different chemical compound, respectively. Along with the increase of cycle number, the CV curves turn gradually steady. The two curves of the fourth and the fifth cycle basically overlap, demonstrating the reversible intercalation/deintercalation of sodium ion into/from WS2 is more and more stable with the charge/discharge processes. Figure 4B displays the chargedischarge profiles of the WS₂/NC composite electrode at current density of 200 mA/g. During the first discharge process, the composite electrode delivered a relatively high specific capacity of about 600 mAh/g, which is attributed from the Na-ion insertion into the WS₂ and the formation of SEI film. During the following charge process, the electrode showed a reversible capacity of about 375 mAh/g, with the initial coulombic efficiency of 62.5%, meaning irreversible process occurred in the first charge/discharge cycle. It is worth noting that the composite electrode demonstrated similar charge and discharge capacities during the following the cycling, revealing the relatively high stability of the WS₂/NC electrode for Na⁺ storage.

Rate performances of the pure WS₂ nanosheets and WS₂/NC electrodes were tested to demonstrate the enhanced Na⁺ storage performance of the composite electrode. As shown in **Figure 4C**, the pristine WS₂ electrode delivered specific capacities of about 358, 320, 287.3, 241.8, 200.3, and 146.7 mAh g⁻¹ at current densities of 0.05, 0.1, 0.2, 0.5, 1.0, and 2.0 A g⁻¹, respectively. When the current densities were set back to 1.0 and 0.5 A g⁻¹, the pristine WS₂ electrode showed specific capacities of about 192.5 and 236.1 mAh g⁻¹ with relatively low reversibility. Interestingly, after N-doped carbon coating, the WS₂/NC displayed enhanced specific capacities at various current densities, namely 386, 355.1, 326.4, 301.4, 274, and 238.1 mAh g⁻¹ at current densities of 0.05, 0.1, 0.2, 0.5, 1.0, and 2.0 A/g, respectively. Also, the composite

electrode showed higher reversible capacities of about 271 and 305.5 mAh g^{-1} when the current density went back to 1.0 and 0.5 A g^{-1} , respectively. The improved rate performance of WS₂/NC electrode clearly demonstrates its fast charge transfer during the electrochemical reaction, which can be ascribed to the enhanced electronic conductivity and Na⁺ diffusion velocity resulted from the N-doped carbon coating. Long-term stability of the electrodes was further studied to illustrate the enhanced electrochemical performance of WS₂/NC for Na⁺ storage. As displayed in Figure 4D, the composite electrode showed an initial discharge capacity of 320.1 mAh g⁻¹ and a reversible specific capacity of 290 mAh g^{-1} at current density of 1.0 A/g. For the pure WS₂ electrode, the initial capacity at 1.0 A/g is the same with that of WS₂/NC electrode, but the reversible capacity is much lower (only 240.9 mAh g^{-1}). After 400 charge-discharge cycles, the composite electrode delivered a capacity of about 180.1 mAh g^{-1} , corresponding a loss of 0.09% per cycle, which is much lower than that of the pure WS_2 with a loss of 0.14% per cycle. The long-term stability comparison further demonstrates the polished Na⁺ storage performance after N-doped carbon coating of WS₂ electrode.

To uncover the reason for the improved electrochemical performance of the WS₂/NC composite electrode for Na⁺ storage, AC impedance measurements were performed at the initial state and after cycling, as shown in Figure 5. Re is the internal resistance of the as-assembled sodium-ion battery, Rf and CPE1 are associated with the resistance and constant phase element of the SEI film corresponding to the highfrequency semicircle, R_{ct} and CPE₂ are corresponding to the charge-transfer resistance and constant phase element of the electrode/electrolyte interface (the semicircle in the mediumfrequency region), and Z_W represents the Warburg impedance corresponding to the sodium-diffusion process (the inclined line area). The WS₂/NC composite electrode, at the initial stage, showed a R_{ct} value of about 400 Ω , which is much lower than that of the pristine WS_2 electrode (about 900 Ω), revealing the faster charge transfer in the composite electrode. Furthermore, after charge-discharge cycling, the Rct values were reduced to 200 and 520Ω for WS₂/NC and pure WS₂ electrodes, respectively, due to the gradual activation and stability of the electrode. Furthermore, the slope of the line in the low-frequency region for WS₂/NC electrode is much higher than that of the pure WS2 electrode, demonstrating the faster sodium-ion diffusion in the composite electrode during the electrochemically Na+ intercalation/deintercalation process. This fact confirms that the incorporation of N-doped carbon can preserve the high conductivity of the WS₂/NC composite electrode and greatly enhance rapid electron transport during the electrochemical sodium insertion/extraction reaction, resulting in significant enhancement in the electrochemical performances (Chang and Chen, 2011).

CONCLUSIONS

In summary, WS_2/NC nanosheets were synthesized and investigated as a high-performance anode for SIBs. It was found that the N-doped carbon layer in the composite electrode contains high content of pyridinic and pyrrolic nitrogen species,

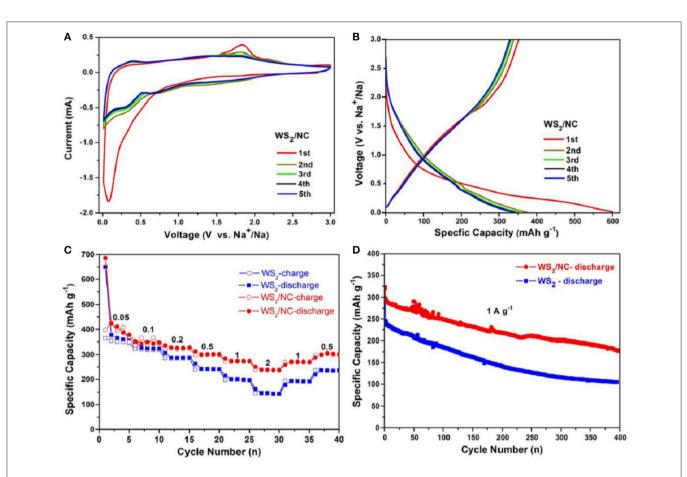
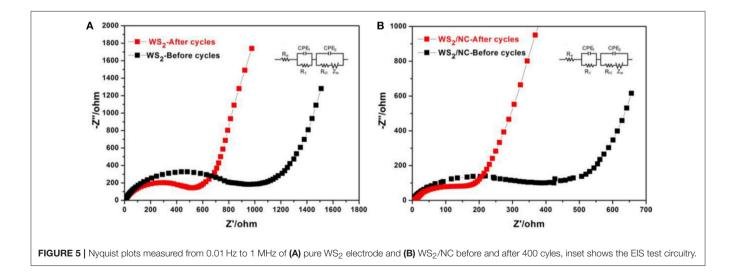


FIGURE 4 | (A) CV curves of 1st to 5th cycles of the WS₂/NC measured at voltage window of 0.01–3.00 V. (B) Galvanostatic charge/discharge profiles of the 1st to 5th cycles of WS₂/NC measured at 200 mA g^{-1} . (C) Galvanostatic rate capabilities of WS₂/NC and pure WS₂ electrodes measured at different current densities. (D) Cycling performance of WS₂/NC and pure WS₂ electrodes measured at 1 A g^{-1} .



which could generate more defect and expose more edge sites in the plane of carbon skeletons, resulting in faster Na^+ diffusion velocity. Besides, nitrogen doping can efficiently increase the electronic conductivity of the coated carbon layer

on the electrode materials, which would decrease the Ohmic polarization and be beneficial for the fast electrochemically sodium ion-storage. As a result, when compared to the pristine WS₂ electrode, the composite WS₂/NC electrode showed

long-term stability with a loss of 0.09% per cycle and enhanced rate performances. This novel kind of WS_2/NC composites with high reversible capacity, excellent cyclic stability, and high-rate capability would find wide applications as promising anode materials for SIBs.

AUTHOR CONTRIBUTIONS

YL, XW, FR, BK, and CY conceived and designed the experiments; HuW, CW, FW, and HaW performed the experiments; HuW, CW, FW, and WZ analyzed the data; HuW and CW wrote the paper; YL, XW, FR and BK revised the paper.

ACKNOWLEDGMENTS

This work was supported by the National Natural Science Foundation of China (21603157), Natural Science Foundation

REFERENCES

- Armand, M., and Tarascon, J. M. (2008). Building better batteries. *Nature* 451, 652–657. doi: 10.1038/451652a
- Chang, K., and Chen, W. X. (2011). L-cysteine-assisted synthesis of layered MoS2/graphene composites with excellent electrochemical performances for lithium ion batteries. Acs Nano 5, 4720–4728. doi: 10.1021/nn200659w
- Chen, R., Zhao, T., Wu, W., Wu, F., Li, L., Qian, J., et al. (2014). Free-standing hierarchically sandwich-type tungsten disulfide nanotubes/graphene anode for lithium-ion batteries. *Nano Lett.* 14, 5899–5904. doi: 10.1021/nl502848z
- Cheng, L., Huang, W., Gong, Q., Liu, C., Liu, Z., Li, G., et al. (2014). Ultrathin WS2 nanoflakes as a high-performance electrocatalyst for the hydrogen evolution reaction. Angew. Chem. Int. Ed. 53, 7860–7863. doi: 10.1002/anie.201402315
- Ferrari, A. C., Meyer, J. C., Scardaci, V., Casiraghi, C., Lazzeri, M., Mauri, F., et al. (2006). Raman spectrum of graphene and graphene layers. *Phys. Rev. Lett.* 97:187401. doi: 10.1103/PhysRevLett.97.187401
- Fu, Y., Wei, Q., Zhang, G., and Sun, S. (2018). Advanced phosphorus-based materials for lithium/sodium-ion batteries: recent developments and future perspectives. Adv. Energy Mater. 8:1703058. doi: 10.1002/aenm.201702849
- Gao, S. Y., Fan, B. F., Feng, R., Ye, C. L., Wei, X. J., Liu, J., et al. (2017). N-dopedcarbon-coated Fe3O4 from metal-organic framework as efficient electrocatalyst for ORR. *Nano Energy* 40, 462–470. doi: 10.1016/j.nanoen.2017.08.044
- Gao, S. Y., Geng, K. R., Liu, H. Y., Wei, X. J., Zhang, M., Wang, P., et al. (2015). Transforming organic-rich amaranthus waste into nitrogen-doped carbon with superior performance of the oxygen reduction reaction. *Energy Environ. Sci.* 8, 221–229. doi: 10.1039/C4EE02087A
- Geng, P., Zheng, S., Tang, H., Zhu, R., Zhang, L., Cao, S., et al. (2018). Transition metal sulfides based on graphene for electrochemical energy storage. *Adv. Energy Mater.* 8:1703259. doi: 10.1002/aenm.201703259
- Hou, H., Qiu, X., Wei, W., Zhang, Y., and Ji, X. (2017b). Carbon anode materials for advanced sodium-ion batteries. *Adv. Energy Mater.* 7:1602898. doi: 10.1002/aenm.201602898
- Hou, H., Shao, L., Zhang, Y., Zou, G., Chen, J., and Ji, X. (2017a). Large-area carbon nanosheets doped with phosphorus: a high-performance anode material for sodium-ion batteries. *Adv. Sci.* 4:1600243. doi: 10.1002/advs.201600243
- Komaba, S., Murata, W., Ishikawa, T., Yabuuchi, N., Ozeki, T., Nakayama, T., et al. (2011). Electrochemical Na insertion and solid electrolyte interphase for hardcarbon electrodes and application to Na-ion batteries. *Adv. Funct. Mater.* 21, 3859–3867. doi: 10.1002/adfm.201100854
- Li, C., Yin, C., Gu, L., Dinnebier, R. E., Mu, X., van Aken, P. A., et al. (2013). An FeF3 center dot 0.5H₍₂₎O polytype: a microporous framework compound with intersecting tunnels for Li and Na batteries. J. Am. Chem. Soc. 135, 11425–11428. doi: 10.1021/ja402061q

of Jiangsu Province (no. BK20150311), College Natural Science Foundation of Jiangsu Province (no. 16KJB430025), and Postdoctoral Science Foundation of China (2016T90488, 2015M580459), Henan International Cooperation Project in Science and Technology (134300510051), the Plan for Scientific Innovation Talent of the Henan Province (144200510009 and 144100510015), the Program for Changjiang Scholars and Innovative Research Team in University (IRT 16R21), the Program for Science and Technology Innovation Talents in Universities of Henan Province (17HASTIT026) and the Program for Science and Technology Innovation Team of Henan University of Science and Technology (2015XTD006), the Scientific and Technological Project of Henan Province (182102210297), Scientific Research Starting Foundation for Ph.D. of Henan University of Science and Technology (13480065), Science Foundation for Youths of Henan University of Science and Technology (2013QN006), and High-end Foreign Experts Recruitment Program (GDW2017410125).

- Li, J. M., Shi, X. D., Fang, J., Li, J., and Zhang, Z. (2016). Facile synthesis of WS2 nanosheets-carbon composites anodes for sodium and lithium ion batteries. *Chemnanomat* 2, 997–1002. doi: 10.1002/cnma.201600188
- Li, X., Li, J., Gao, Q., Yu, X., Hu, R., Liu, J., et al. (2017). MoS2 nanosheets with conformal carbon coating as stable anode materials for sodium-ion batteries. *Electrochim. Acta* 254, 172–180. doi: 10.1016/j.electacta.2017.09.128
- Lu, Q., He, Y. B., Yu, Q., Li, B., Kaneti, Y. V., Yao, Y., et al. (2017). Dendritefree, high-rate, long-life lithium metal batteries with a 3D cross-linked network polymer electrolyte. *Adv. Mater.* 29:1604460. doi: 10.1002/adma.201604460
- Luo, Y. Q., Tang, Y. J., Zheng, S. S., Yan, Y., Xue, H. Q., and Pang, H. (2018). Dual anode materials for lithium- and sodium-ion batteries. J. Mater. Chem. A 6, 4236–4259. doi: 10.1039/C8TA00107C
- Palomares, V., Serras, P., Villaluenga, I., Hueso, K. B., Carretero-Gonzalez, J., and Rojo, T. (2012). Na-ion batteries, recent advances and present challenges to become low cost energy storage systems. *Energy Environ. Sci.* 5, 5884–5901. doi: 10.1039/c2ee02781j
- Pang, Q., Gao, Y., Zhao, Y., Ju, Y., Qiu, H., Wei, Y., et al. (2017). Improved lithiumion and sodium-ion storage properties from few-layered WS2 nanosheets embedded in a mesoporous CMK-3 matrix. *Chem. Eur. J.* 23, 7074–7080. doi: 10.1002/chem.201700542
- Shen, W., Wang, C., Xu, Q. J., Liu, H. M., and Wang, Y. G. (2015). Nitrogendoping-induced defects of a carbon coating layer facilitate Na-storage in electrode materials. Adv. Energy Mat. 5:1400982. doi: 10.1002/aenm.201400982
- Slater, M. D., Kim, D., Lee, E., and Johnson, C. S. (2013). Sodium-ion batteries. *Adv. Funct. Mater.* 23, 947–958. doi: 10.1002/adfm.201200691
- Tang, K., Wang, X., Li, Q., and Yan, C. (2018). High edge selectivity of *in situ* electrochemical Pt deposition on edge-rich layered WS2 nanosheets. *Adv. Mater.* 30:1704779. doi: 10.1002/adma.201704779
- Tang, Y., Zheng, S., Xu, Y., Xiao, X., Xue, H., and Pang, H. (2018). Advanced batteries based on manganese dioxide and its composites. *Energy Storage Mater*. 12, 284–309. doi: 10.1016/j.ensm.2018.02.010
- Tian, J., Wang, B., Zhao, F., Ma, X., Liu, Y., Liu, H. K., et al. (2017). Highly active Fe3BO6 as an anode material for sodium-ion batteries. *Chem. Commun.* 53, 4698–4701. doi: 10.1039/C7CC01612C
- Tu, F., Xu, X., Wang, P., Si, L., Zhou, X., and Bao, J. (2017). A fewlayer SnS2/reduced graphene oxide sandwich hybrid for efficient sodium storage. J. Phys. Chem. C 121, 3261–3269. doi: 10.1021/acs.jpcc.6b1 2692
- Von Lim, Y., Wang, Y., Kong, D. Z., Guo, L., Wong, J. I., Ang, L. K., et al. (2017). Cubic-shaped WS2 nanopetals on a Prussian blue derived nitrogen-doped carbon nanoporous framework for high performance sodiumion batteries. J. Mater. Chem. A 5, 10406–10415. doi: 10.1039/C7TA01 821E

- Wang, B., Zhao, F., Du, G., Porter, S., Liu, Y., Zhang, P., et al. (2016). Borondoped anatase TiO2 as a high-performance anode material for sodium-ion batteries. ACS Appl. Mater. Interfaces 8, 16009–16015. doi: 10.1021/acsami.6b0 3270
- Wang, F., Liu, Y., Zhao, Y. F., Wang, Y., Wang, Z. J., Zhang, W. H., et al. (2018). Facile synthesis of two-dimensional porous MgCo₂O₄ nanosheets as anode for lithium-ion batteries. *Appl. Sci. Basel* 8:22. doi: 10.3390/app8010022
- Wang, P. P., Sun, H., Ji, Y., Li, W., and Wang, X. (2014). Threedimensional assembly of single-layered MoS2y. *Adv. Mater.* 26, 964–969. doi: 10.1002/adma.201304120
- Wang, S., Zhao, X., Cochell, T., and Manthiram, A. (2012). Nitrogen-doped carbon nanotube/graphite felts as advanced electrode materials for vanadium redox flow batteries. J. Phys. Chem. Lett. 3, 2164–2167. doi: 10.1021/jz3008744
- Wang, X., Huang, J., Li, J., Cao, L., Hao, W., and Xu, Z. (2016). Improved Na storage performance with the involvement of nitrogen-doped conductive carbon into WS2 nanosheets. ACS Appl. Mater. Interfaces 8, 23899–23908. doi: 10.1021/acsami.6b06032
- Wang, Y., Kong, D., Shi, W., Liu, B., Sim, G. J., Ge, Q., et al. (2016). Ice templated free-standing hierarchically WS2/CNT-rGO aerogel for high-performance rechargeable lithium and sodium ion batteries. *Adv. Energy Mater.* 6:1601057. doi: 10.1002/aenm.201601057
- Wei, Y. J., Wang, Z. J., Ye, H., Mou, J., Lei, D. N., Liu, Y., et al. (2017). A stable cross-linked binder network for SnO2 anode with enhanced sodium-ion storage performance. *Chemistryselect* 2, 11365–11369. doi: 10.1002/slct.201702273
- Wu, N., Du, W., Liu, G., Zhou, Z., Fu, H. R., Tang, Q., et al. (2017). Synthesis of hierarchical sisal-like V2O5 with exposed stable {001} facets as long life cathode materials for advanced lithium-ion batteries. ACS Appl. Mater. Interfaces 9, 43681–43687. doi: 10.1021/acsami.7b13944
- Xie, X., Ao, Z., Su, D., Zhang, J., and Wang, G. (2015). MoS2/Graphene composite anodes with enhanced performance for sodium-ion batteries: the role of the two-dimensional heterointerface. *Adv. Funct. Mater.* 25, 1393–1403. doi: 10.1002/adfm.201404078
- Xiong, X. H., Yang, C. H., Wang, G. H., Lin, Y. W., Ou, X., Wang, J. H., et al. (2017). SnS nanoparticles electrostatically anchored on three-dimensional N-doped

graphene as an active and durable anode for sodium-ion batteries. *Energy Environ. Sci.* 10, 1757–1763. doi: 10.1039/C7EE01628J

- Xu, Z. L., Liu, X. M., Luo, Y. S., Zhou, L. M., and Kim, J. K. (2017). Nanosilicon anodes for high performance rechargeable batteries. *Prog. Mater. Sci.* 90, 1–44. doi: 10.1016/j.pmatsci.2017.07.003
- Yang, Z., Zhang, J., Kintner-Meyer, M. C., Lu, X., Choi, D., Lemmon, J. P., et al. (2011). Electrochemical energy storage for green grid. *Chem. Rev.* 111, 3577–3613. doi: 10.1021/cr100290v
- Zeng, X., Ding, Z., Ma, C., Wu, L., Liu, J., Chen, L., et al. (2016). Hierarchical nanocomposite of hollow N-doped carbon spheres decorated with ultrathin WS2 nanosheets for high-performance lithium-ion battery anode. ACS Appl. Mater. Interfaces 8, 18841–18848. doi: 10.1021/acsami.6b04770
- Zhang, Q. B., Chen, H. X., Luo, L. L., Zhao, B. T., Luo, H., Han, X., et al. (2018). Harnessing the concurrent reaction dynamics in active Si and Ge to achieve high performance lithium-ion batteries. *Energy Environ. Sci.* 11, 669–681. doi: 10.1039/C8EE00239H
- Zheng, S. S., Li, X. R., Yan, B. Y., Hu, Q., Xu, Y. X., Xiao, X., et al. (2017). Transitionmetal (Fe, Co, Ni) based metal-organic frameworks for electrochemical energy storage. Adv. Energy Mater. 7:1602733. doi: 10.1002/aenm.201602733
- Zhou, J., Wang, L., Yang, M., Wu, J., Chen, F. J., Huang, W. J., et al. (2017). Hierarchical VS2 nanosheet assemblies: a universal host material for the reversible storage of alkali metal ions. *Adv. Mater.* 29:1702061. doi: 10.1002/adma.201702061

Conflict of Interest Statement: The authors declare that the research was conducted in the absence of any commercial or financial relationships that could be construed as a potential conflict of interest.

Copyright © 2018 Liu, Wei, Wang, Wang, Wang, Zhang, Wang, Yan, Kim and Ren. This is an open-access article distributed under the terms of the Creative Commons Attribution License (CC BY). The use, distribution or reproduction in other forums is permitted, provided the original author(s) and the copyright owner(s) are credited and that the original publication in this journal is cited, in accordance with accepted academic practice. No use, distribution or reproduction is permitted which does not comply with these terms.