The current issue and full text archive of this journal is available on Emerald Insight at: www.emeraldinsight.com/2177-8736.htm

REGE 25.4

390

Received 2 January 2018 Revised 21 June 2018 Accepted 24 June 2018

# Identifying and assessing the scales of dynamic capabilities: a systematic literature review

Cíntia Cristina Silva de Araújo Administration Graduation Program, Universidade Nove de Julho, Sao Paulo, Brazil Cristiane Drebes Pedron Universidade Nove de Iulho. Sao Paulo. Brazil. and Claudia Bitencourt

Universidade do Vale do Rio dos Sinos, Sao Leopoldo, Brazil

### Abstract

Purpose – The purpose of this paper is to identify the existing measure instruments for dynamic capabilities (DCs) in order to understand the tendencies of quantitative studies on DCs as well as to evaluate the reliability and validity of these scales.

**Design/methodology/approach** – To accomplish this objective, the authors conducted a systematic review of literature on DCs.

Findings - Main findings indicate that quantitative research works on DCs have focused on the relationship between DCs, innovation, organization performance, knowledge management and absorptive capacity. Findings also show that efforts to measure DCs quantitatively are recent and lack reliable

Research limitations/implications - One limitation of this research is that the authors conducted the systematic review on two databases. However, the authors conducted the research on the two most used databases in management research.

**Practical implications** – Findings show that academicians have plenty of room to work on quantitative research works on DCs as well as to develop robust scales to measure this construct in diverse business sectors. Originality/value – This paper is the first to analyze the existing scales that measure DCs.

Keywords Quantitative, Systematic literature review, Scales, Dynamic capabilities, Measure instruments Paper type Research paper

### 1. Introduction

In today's dynamic and highly competitive context, organizations should be "active actors" and capable to adapt to environmental changes "at least to some extent, mainly within the limits of its resources and capabilities" (Makkonen et al., 2014, p. 2707). Sensing and seizing opportunities, as well as taking initiatives to avoid potential threats, is imperative (Teece, 2007). To do so, organizations need to overcome the inertia and to promote the continuous change of their resource base (Makkonen et al., 2014).

Based on the resource-based view (RBV) framework, the perspective of dynamic capabilities (DCs) has emerged to explain how organizations can develop valuable, rare,



Revista de Gestão Vol. 25 No. 4, 2018 pp. 390-412 Emerald Publishing Limited DOI 10.1108/REGE-12-2017-0021 © Cíntia Cristina Silva de Araújo, Cristiane Drebes Pedron and Claudia Bitencourt, Published in Revista de Gestão. Published by Emerald Publishing Limited. This article is published under the Creative Commons Attribution (CC BY 4.0) licence. Anyone may reproduce, distribute, translate and create derivative works of this article (for both commercial and non-commercial purposes), subject to full attribution to the original publication and authors. The full terms of this licence may be seen at http://creativecommons.org/licences/by/4.0/legalcode

This paper was funded by the CNPq project entitled "Exploring the Role of Customer Relationship Management in Organizational Innovation Capability," under Grant No. 459491/2014-8.

inimitable and Nonsubstitable attributes (VRIN) resources on dynamic environments (Eisenhardt and Martin, 2000; Teece et al., 1997).

The DCs view focuses on the capacity to survive in dynamic environments by creating new resources and by renewing or changing the resource base (Bowman and Ambrosini, 2003). DCs involve routines and processes that are implemented to reconfigure the resource base in order to adapt to markets as they evolve (Eisenhardt and Martin, 2000). DCs enable organizations to integrate, reconfigure, and recombine their resources in timely manner in order to adjust to environmental changes and demands (Teece *et al.*, 1997).

Despite the increasing relevance of the concept of DCs on strategic management research field and the great amount of theoretical studies on the subject, various authors have criticized this theory for being tautological, difficult to operationalize (Priem and Butler, 2001; Williamson, 1999) and difficult to be measured empirically (Easterby-Smith *et al.*, 2009). As a result, there are few reliable empirical studies regarding dynamic capabilities. Authors plead that empirical studies on DCs are too abstract (Ali *et al.*, 2012).

We defined two research questions:

- RQ1. What is the context in which quantitative studies on dynamic capacities are developed?
- RQ2. Which criteria are considered to ensure the reliability and validity of the scales?

For this reason, this research aims to identify the existing measure instruments for DCs in order to understand the context of quantitative studies on dynamic capabilities as well as to assess the reliability and validity of these scales. To accomplish this objective, we conducted a systematic review of literature on dynamic capabilities.

As literature indicates, DCs is a fundamental asset to get and sustain competitive advantage, as they allow organizations to rearrange their resources and process according to environment changes and demands (Eisenhardt and Martin, 2000; Teece *et al.*, 1997). Based on these arguments, we believe that this research is relevant for strategic management research field, as it identifies and valuate the reliability of measure instruments that have been used to measure DCs.

Main findings indicate that quantitative researches on DCs have focused on the contexts of innovation, knowledge (other related aspects of knowledge such as absorptive capacity and organizational learning), strategic alliance, relationship with stakeholders (partners, customers, suppliers), organizational capacity and brand.

Findings also show that the initiatives to measure DCs are very recent; out of the 42 analyzed instruments, 38 were published in the 2010's.

Regarding the reliability and validity of the scales, results indicate that quantitative researches on DCs lack more rigorous methodological procedures regarding scale development. As we analyzed the methods of the 42 articles according to the study of Slavec and Drnovesek (2012), we realized that the majority of quantitative studies have not accomplished all recommended steps for scale development.

Even though researchers are aware of the importance of measure reliability and validity, findings show that the majority focused more on the amount of the sampling data than on building an accurate and reliable instrument to measure the object of study.

This research can help researchers as it provides an extensive analysis of existing scales on DCs which can be adopted in future studies. Besides, researchers can make use of research findings by focusing on perspectives of DCs that still lack reliable quantitative studies. Results show that academicians have opportunity to develop rigorous and more accurate empirical studies.

Besides this introduction, this paper presents the theoretical background on DCs, a chapter describing the methodology adopted in this research, the analysis and discussion of research findings and authors' final considerations.

### 2. Theoretical basis

DCs can be understood as an extension of the RBV on strategic management (Eisenhardt and Martin, 2000). Teece *et al.* (1997) apply the influence of the dynamism of markets in the theory of RBV perspective. In their view, resources evolve over time in order to adapt to market changes.

The perspective of DCs has emerged to explain how organizations are able to survive and to keep leadership in unstable environments by rearranging competences, assets and abilities, which was not covered by the RBV perspective. For this reason, the framework of DCs can be considered an extension of RBV as it addresses some of the limitations of its antecessor (Ambrosini and Bowman, 2009; Bowman and Ambrosini, 2003).

For Teece *et al.* (1997, p. 515), a DC "refers to the capacity to renew competences so as to achieve congruence with the changing business environment." These authors emphasize that DCs play a fundamental role on strategic management as they enable organizations to adapt, to integrate and to reconfigure their internal and external resources to respond to changes in the environment.

Teece *et al.* (1997) and Eisenhardt and Martin's (2000) highlight the impact of environment on organization performance as well as the necessity to adapt to environment in order to sustain competitive advantage. Both papers attest that DCs are related to unstable environments; while other authors, such as Ambrosini and Bowman (2009), point out that DCs can also be developed in stable environments, as they are not about the dynamism of the environment, but about organization's capacity to adapt to environmental changes.

For Eisenhardt and Martin (2000), DCs are sufficient to achieve sustainable competitive advantage. Teece (2007, p. 1344) corroborates this position as he affirms that "if an enterprise possesses resources/competences but lacks DCs, it has a chance to make a competitive return (and possibly even a supra-competitive return) for a short period; but it cannot sustain supra-competitive returns for the long term except due to chance" (Teece, 2007, p. 1344). To sustain competitive advantage, organizations need to pursue the constant renewal of DC's as well as to be able to identify valuable resources faster than its competitors (Collis, 1994). This constant renewal of DCs and organization's resource base can be factors leading to innovation (Teece, 2007).

## 3. Methodology

This paper follows a qualitative methodological process with the objective to explore scales of DCs. As mentioned above, the objective of this research is to identify the existing measure instruments for DCs in order to understand the context of quantitative studies on DCs as well as to evaluate the reliability and validity of these scales.

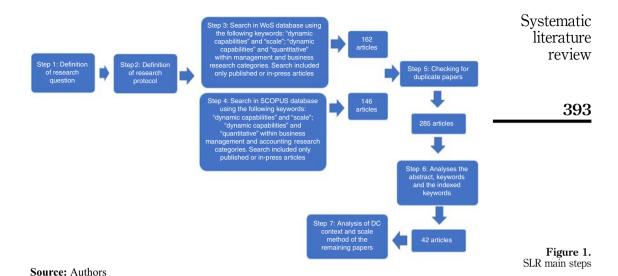
To accomplish this objective, we conducted a systematic review of literature regarding DCs. Systematic (literature) review consists of using systematic methods to review studies on a specific theme in order to identify and evaluate the relevant studies on a specific theme (Petticrew and Roberts, 2006).

Following Tranfield *et al.*'s (2003) proposed model of systematic literature review (SLR), we did a set of steps to conduct the SLR in three proposed stages: planning the review; conducting the review; reporting and disseminating. Figure 1 shows the main steps of our protocol.

We defined two research questions to be answered by the SLS:

- RQ1. What is the context in which quantitative studies on dynamic capacities are developed?
- RQ2. Which criteria are considered to ensure the reliability and validity of the scales?

In this SLR, we extracted data from two databases, Web of Science (WoS) and Scopus. To extract articles on DCs from WoS (step 3), we used the keywords "DCs" and "scale."



Then, we filtered the search result using research categories. In this filter, we kept only the articles from management and business research categories. Then, we did another extraction on WoS using keywords "DCs" and "quantitative." To filter this result, we did the same procedure as we did on the first extraction. After this refinement process, it remained 146 articles on the extraction from WoS. On Scopus (step 4), we performed a similar process as we did on WoS. We did two extractions; one using keywords "DCs" and "scale," and the other using keywords "DCs" and "quantitative." To refine the search result on Scopus, we filtered it by selecting articles from "business, management and accounting" research area. In total 162 articles were extracted from Scopus database. It is important to note that both searches included only published or "in-press" articles.

After the extraction, we searched for possible duplicate papers. In this step, 23 papers were excluded from analysis.

Afterwards, we analyzed the abstract, keywords and the indexed keywords of these remaining 285 articles (step 6). In addition, we analyzed their methodology (step 7) to evaluate the methods applied in development of the measure instruments.

To assess the reliability and validity of these scales on DCs, we chose Slavec and Drnovesek's (2012) paper in which we found a consistent and detailed review of scales published in entrepreneurship journals during the years 2009 and 2010. We, then, used the steps of scale development described by Slavec and Drnovesek (2012) to assess the procedures authors used to develop their measuring instruments.

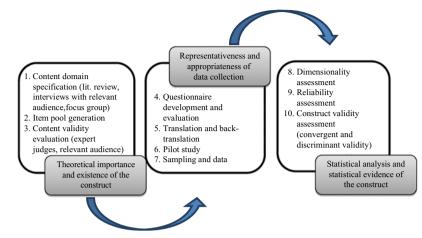
Founded on the classical Churchill (1979) article, Slavec and Drnovesek (2012) propose a ten-step procedure to develop a new scale. These then steps were grouped into three stages: "(1) theoretical importance and existence of the construct, (2) representativeness and appropriateness of data collection, and (3) statistical analysis and statistical evidence of the construct" (Slavec and Drnovesek, 2012, p. 53). Figure 2 illustrates the three-stage procedure for scale development.

In the stage of theoretical importance and existence of the construct, there are three steps: content domain specification (CDS), item pool generation and content validity evaluation (CVE). As you can see in Figure 2, the stage of representativeness and appropriateness of data collection consists of four steps questionnaire development and evaluation, translation and back-translation of the questionnaire, pilot study (PS) performance, and sampling and

REGE 25,4

394

Figure 2.
Ten steps and three stages for scale development



Source: Adapted from Slavec and Drnovesek (2012, p. 43)

data collection (Slavec and Drnovesek, 2012). Finally, the stage of statistical analysis and statistical evidence of the construct contains four steps: dimensionality assessment, reliability assessment and construct validity assessment (CVA).

### 4. Results and discussion

As mentioned above, we analyzed the abstract, keywords, introduction and methodology sections of the selected articles. It is important to mention that in some instances this analysis also included reading the theoretical background and references sections, since occasionally keywords and abstracts did not depict overall content of the papers. For example, even though some articles contained the construct of DC, authors preferred to refer to DCs as the "dynamic perspective on RBV." In this analysis processes, we found 42 measure instruments for DCs.

We divided our analysis into two parts. The first half is related to the first research objective: to understand the context of quantitative studies on DCs. The second half refers to the assessment the reliability and validity of these scales. Table I presents the 42 selected articles and details regarding their context and research objective.

It is important to mention that even though articles were grouped into one specific context, many of them address more than one context. However, to facilitate readers' visualization of findings tabulation, we chose the context which got more emphasis in the study. On top of that, there is a strong interrelation within these contexts which implies that the multidimensional role of DCs on rearranging organizations resources (Teece, 2007; Teece *et al.*, 1997).

As we can see in Table I, quantitative studies on DCs have gained importance on different contexts of organizational life. Within the most cited papers, we find quantitative studies on absorptive capacity (Camisón and Forés, 2010 with 411 citations), knowledge (Jantunen, 2005 with 368 citations), and strategic alliance (Lin and Wu, 2014 with 231 citation). It is worth mentioning that the article of Lin and Wu (2014) has gained a great amount of citations in a short period of time.

Regarding the context of DCs, findings shows that quantitative studies on DCs have focused more on four contexts of organizational life: governance (eight articles), innovation (eight articles), knowledge (seven articles), and relationship with stakeholders (ten articles distributed in relationship with customers, relationship with partners, and relationship with suppliers).

Context	Research objective	Details	Authors	Cita	Systematic literature
Innovation	To evaluate how technological governance affects dynamic capability of innovation and cooperation on Brazilian multinationals	The scale evaluates aspects of dynamic capabilities related to the organization's capability to rearrange existing resources and its capability	da Costa and Porto (2014)	5	review
	To propose a model to identify the antecedents of radical product innovation	to create new resources The scale measures the impact of dynamic capabilities on the transformation of product and services as well as on the transformation of markets on radical	Herrmann et al. (2007)	186	395
	To operationalize specific dynamic capabilities for service innovation, based on Teece's (2007) framework	product innovation The scale measures the dynamic capabilities and their impact on service innovation. The scale items are structured according to the three classes of dynamic capabilities (sensing, seizing, transformation) (Teece, 2007)	Janssen <i>et al.</i> (2015)	26	
	To develop and test a theoretical framework that explains how information technology can contribute to service innovation performance. The framework is based on the dynamic capability theory of Teece (2007)	The scale measures how dynamic capabilities of sensing, seizing and transforming can influence service innovation performance. In this study, service innovation	Plattfaut <i>et al.</i> (2015)	11	
	To study innovation capability in the context of export market. Authors also intend to develop a scale to measure innovation capability in exporting	In the scale focus on new product development. Authors designed the scaled base on the work of Calantone <i>et al.</i> (2002). The scale also strategic capability, technological capability and investments on R&D initiatives	Vicente et al. (2015)	28	
	To examine the relationship between dynamic capabilities (DCs) and technological innovation capabilities as well as to analyze the impact of technological innovation capability on organization's competitiveness. The research was conducted among Iranian large public organizations	The scale measures the relationship between dynamic capabilities and innovation capabilities. The items that measure dynamic capabilities are based on Tecce's (2007) framework. The items that measure innovation capability cover capabilities related to organizational learning, R&D, resource allocation, manufacturing, marketing, organizing and strategic planning	Shafia <i>et al.</i> (2016)	6	
	To analyze and assess the cumulative effect of dynamics capabilities on service innovation	The scale evaluates dynamic capabilities on network environments. It also evaluates the DCs oriented toward organization's relationship with partners, the DCs for organizational learning and the	Agarwal and Selen (2013)	24	
	To examine relationship between dynamic innovation	DCs of innovation capability Authors designed the research as well as the measurement instrument	Cheng and Chen (2013)	60	Table I.  Measure instruments for DCs found in the systematic review
			(contin	ued)	with their respective context on DCs

REGE 25,4	Context	Research objective	Details	Authors	Cita
396		capabilities and open innovation activities in breakthrough innovation	from the absorptive capacity perspective and also based on organizational inertia theory, and open innovation. It is worth mentioning that authors set innovation capability as a dynamic		
	Organizational learning	To examine the effect of organizational learning capability on export intensity and product innovation	capability The scale evaluates organization's interaction with the environment and the effect of this interaction on organizational learning capability	Alegre <i>et al.</i> (2012)	39
		To build a multidimensional instrument to measure strategic learning process	The scale measures strategic learning	Sirén (2012)	18
		To develop a measurement scale of dynamic learning capabilities	The scale measures dynamic capabilities on the perspective of dynamic learning capabilities. The scale also measures how the organization's capability to rearrange resources affects knowledge	Verreynne et al. (2016)	6
	Brand	To develop a multidimensional scale to measure brand management systems in three dimensions: brand orientation, internal branding and strategic brand management. Besides, authors conceptualize brand management system as a	The scale measures brand orientation and brand management as a dynamic capability. Scale also measures the relationship between brand orientation, organizational innovation capability and customer and business performance		83
	Relationship/ customer	dynamic capability The objective of the paper is to analyze and to identify the drivers of dynamic capabilities that improve CRM processes in order to achieve customer- oriented organizational performance	organizational features (market orientation, resource configuration and social network) and their influence on customer relationshiporiented dynamic capabilities. Besides, the scale measures the indirect effect of these organizational features on CRM performance, as well as the direct effect of dynamic	Desai <i>et al.</i> (2007)	22
		To analyze the effects of export market exploitation and exploration on export performance	capabilities on CRM performance The scale measures the capability of scanning export market for opportunities and for new customers. It also measures the organization's capability of adapting to market turbulence as well as the organization capability of rearranging resources	Lisboa <i>et al.</i> (2013)	31
		To propose a scale to measure organization's capacity to introduce new products and	The scale measures the integrative and structural capacities in managing	Hakimi <i>et al.</i> (2014)	6

Table I. (continued)

Context	Research objective	Details	Authors	Cit <sup>a</sup>	Systematic literature
Relationship/ supplier	services based on customer knowledge management To study the role of logistics capabilities on supply chain agilities under the dynamic capability perspective of RBV	customer knowledge and their influence on product development. The scale was designed to test the theoretical model proposed by the authors. It focuses on supply chain capabilities related to organization's	Gligor and Holcomb (2014)	39	review
	To analyze the relationship between supply chain flexibility, competitive performance and IT-enabled sharing capabilities. Authors denote that IT-enables sharing capabilities comprise the organization's capability to use IT infrastructure to deal with intangible information and to build a network to share information internally and	capabilities related to viganizations ability to sense and seize opportunities in the market as well as within customers and partners. The scale measures the dynamic capabilities of IT-enabled sharing capabilities that allow organizations to adapt to dynamic context of supply chain.	Jin <i>et al.</i> (2014)	65	
	externally To analyze how organizations can increase customer value creation by exploring relationships with supply chain partners, by building internal integration and by developing the dynamic capabilities in order to respond to customer demands. Authors analyze this phenomenon by applying the theory related to relationship marketing and the dynamic	The scale measures the dynamic capability of relationship-enabled responsiveness which is the organization capability to respond to environment demands by combining resources from multiple parties in supply chain	Kim <i>et al.</i> (2013)	46	
	capability perspective of RBV To study the role of business intelligence in supply chain agility context by analyzing the relationship between business intelligence, competence, agile capabilities and supply chain agility	The scale measures the dynamic capability of rearranging resources in order to achieve supply chain agility. It also measures the capability of sensing and responding to environmental changes and demands	Sangari and Razmi (2015)	28	
	To theorize and validate a model that addresses the Triple-A (agile, adaptable, aligned) supply chain as an antecedent of supply chain performance, and supply chain performance as antecedent of organizational performance	The scale measures organizations' capabilities to sense and to adapt to market changes and the relationship between these capabilities with supply chain agility and organizational performance. In this scale, organizational performance was divided into two dimensions financial performance and marketing performance	Whitten <i>et al.</i> (2012)	110	
	To examine the management of supply chain and innovation.	The scale measures strategic supply chain capability as a dynamic	Storer <i>et al.</i> (2014)	12	

REGE 25,4	Context	Research objective	Details	Authors	Cita
398		Another objective is to analyze the relationship between strategic supply chain, supply chain capability and industry- led innovation	capability. It also measures supply chain performance, supply chain synchronization and industry-led innovation utilization. Supply chain capability was divided into two dimensions: reconfiguration and adaptation		
	Relationship/ partners	This study proposes the construct of networking capability (NC) as a dynamic capability. To accomplish this goal, authors proposed and tested a model	The scale focuses on the capabilities related to the relationship between the organization and its business partners (suppliers and customers). Authors named these capabilities as networking capabilities	Mitrega et al. (2012)	131
	Strategic alliance	To investigate the influence of dynamic capabilities on organization's capacity to develop valuable, rare, inimitable and nonsubstitutable resource in the pursuit of better performance. To achieve this objective, authors employed a survey with 1,000 Taiwanese companies	The scale measures four constructs: VRIN resources, non-VRIN resources, dynamic capabilities and performance. The items about VRIN resources focuses on organization's know-how, firm reputation and experience on cooperative alliance experience. To measure dynamic capabilities, authors adopted the studies of Teece et al. (1997) and Eisenhardt and Martin (2000)	Lin and Wu (2014)	231
		To demonstrate that organization's orientation to	The scale was developed to measure the dynamic capabilities of alliance scanning, alliance coordination and alliance learning. The scale measures the relationship between these	Kandemir et al. (2006)	293
	Knowledge	To study how absorptive capability of processing organizational knowledge impact innovative performance	The scale focuses on the organization capability of knowledge processing (which is divided into knowledge acquisition, knowledge utilization and knowledge dissemination). It also assesses the relationship between knowledge processing capabilities and environment dynamism, in order to evaluate the organization ability to adapt to the environment	Jantunen (2005)	368
		To analyze the role of knowledge management by focusing on knowledge management practices and on the dynamic capabilities oriented to knowledge	The scale measures the constructs of knowledge management practices and knowledge management capabilities	Villar <i>et al.</i> (2014)	100
		management To examine the impact of communication on network relationships and organization performance	The scale measures the capability of sharing information with partners and within organization members and as well as the capability of adapting to the environment	Karayanni (2015)	3

Table I. (continued)

Context	Research objective	Details	Authors	Cit <sup>a</sup>	Systematic literature
	To analyze the relationship between dynamic capabilities and environmental crisis as well as to study how organizations use dynamic capabilities during unstable periods. This study was conducted under the perspective of the financial	In this scale, dynamic capabilities are measured in different dimensions: reconfiguration routines, leveraging, learning, knowledge creation, sensing and seizing and knowledge integration	Makkonen et al. (2014)	109	review
	crisis of 2008 To analyze the manufacturing strategy process (MSP) under the perspective of RBV	The scale measures dynamic capabilities as organization's resource-based orientation. This scale measures organization's capabilities to manage knowledge in order to rearrange its resources in order to sustain competitive advantage	Paiva et al. (2012)	11	
	To develop of a multidimensional scale to measure the individuals' market-oriented behavior in organizational settings	The scale measures market-oriented behavior through the lens of dynamic capability perspective. The construct of market-oriented behavior is divided into three dimensions: information acquisition, information sharing and strategic response	McNaughton	34	
	To understand the concept of dynamic capabilities from a knowledge-based perspective and to assess the impact of dynamic capabilities on innovation performance	The scale measures dynamic capabilities divided into three dimensions: knowledge acquisition capability, knowledge generation capability and knowledge combination capability	Zheng <i>et al.</i> (2011)	118	
Absorptive capacity	To analyze the relationship between absorptive, innovative and adaptive capabilities on project and portfolio performance of R&D projects on pharmaceutical and biotechnology organizations	Scale assesses absorptive capabilities distributed on categories: knowledge recognization, knowledge assimilation, knowledge maintenance, knowledge reactivation, knowledge transformation and knowledge application. It also assesses innovation and adaptation capabilities		100	
	To measure the impact of absorptive capabilities on knowledge management	The scale is divided into two categories potential absorptive capacity and realized absorptive capacity	Camisón and Forés (2010)	411	
	To examine the relationship between organization's openness, absorptive capacity and innovation capability in the in-bound open innovation environment	In their scale, authors focus on innovation success based on the theory of absorptive capacity and	Nitzsche et al. (2016)	6	
Operational capability	To validate an instrument that measures second-order	The scale evaluates the dynamic capability of assessing new markets and the dynamic capabilities related to R&D. It also assesses the	Danneels (2016)	30	

REGE 25,4	Context	Research objective	Details	Authors	Cita
20,1		sensing, seizing and reconfiguring proposed by Teece (2007)	relationship between dynamic and operational capabilities		
400		To study the role and definition of operational capabilities as	The scale measures the relationship between operational and dynamic capabilities. The scale focuses on the capabilities related to innovation and product. The scale also measures the capabilities related to organization's capacity to respond to and to take advantage of environmental changes	Wu <i>et al.</i> (2010)	175
	Governance	To measure the mediating role of organizational capabilities on the relationship between middle managers, middle managers' autonomy and organizational performance	The scale measures the organizational capabilities under the perspective of	Ouakouak et al. (2014)	44
		To propose technical turbulence as a primary contingency factor in the relationship between strategic orientation and firm performance. Author analyzes thy phenomenon under the perspective of resource-based view (RBV)	The scale measures the organization's capability to respond to technological turbulence as well as the influence of this capability on performance. It also measures the influence of strategic orientation on organizational performance	Pratono (2016)	9
		To analyze the process of capability development in project management settings	The scale measures the capability to create and rearrange resources in the context of project and portfolio management	Rungi (2015)	4
		To propose the idea that individual, managerial and team-related initiatives directly	The scale measures sensing capabilities on organizations, teams and individuals	Sprafke <i>et al.</i> (2012)	25
		impact dynamic capabilities To measure the impact of the chief marketing executives' mindsets on marketing capabilities as well as the impact of marketing capabilities on performance	The scale measures cross-functional and dynamic marketing capabilities. The scale also measures chief marketing executives' mindsets regarding marketing capabilities. The items are based on Teece's (2007)	Tollin and Schmidt (2015)	5
		To evaluate if portfolio management governance enhances firm performance. Authors conduct the study based on the dynamic capability perspective of resource-based view	framework The scale combines some items from existing scales. Authors added other items to measure portfolio management governance. The instrument measures portfolio management as a dynamic capability even though scale items do cover some basic aspects of the dynamic		16
		To examine whether the heterogeneity in alliance capability development can be attributed to some specific	capability theory Author designed the scale for dynamic capabilities based on literature review. He divides dynamic capabilities into seven dimensions:	Schweitzer (2014)	31

Table I. (continued)

Context	Research objective	Details	Authors	Cit <sup>a</sup>	Systematic literature
	leadership behaviors. The research also intends to confirm that transformational	proactiveness, innovativeness (innovation capability), risk taking, competitive aggressiveness.			review
	leadership has positive influence on the development of some strategic dynamic capabilities. Besides, the research aims to test if transformational leadership	relational capital, knowledge, and		-	401
	allows organization to sustain operational capabilities To study how dynamic capabilities of sensing, seizing and reconfiguring are developed in organizations and how they relate to each other	The scale measures the sensing, seizing and reconfiguring capabilities in organizational context. The scale is based on the Teece's (2007) framework. It also measures the relationship between these capabilities and change performance		1	
Note: <sup>a</sup> Numbe Source: Auth	er of citations according to Google	in work units Scholar – updated on June 4, 2018			Table I.

An important insight provided by the analysis is that knowledge has a strong correlation with DCs. Besides the eight articles that focused on the context of knowledge, we found other contexts which are very connected with knowledge: absorptive capacity (three articles) and organizational learning (3). That corroborates the argument found in the seminal work of Teece *et al.* (2007) that says that the ability to recognize opportunities depends on organization's and its members knowledge and learning capacity.

The number of scales (42 out of 285 articles) can be explained by the fact that DCs are difficult to be measured empirically (Easterby-Smith *et al.*, 2009). The difficulty to measure DCs are comprehensible as DCs are strongly related to internal organizational processes (Helfat and Peteraf, 2003; Teece, 2007) which, in turn, are complicated for researchers to identify and to measure empirically.

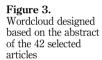
As we analyzed the main objective of the articles, we noticed that a great amount of the instruments aim to measure the relationship between DCs and some sort of innovation (12 out of 42 articles). This finding is corroborated as we counted the words contained in the abstracts of these articles. In total, the word "innovation" is mentioned 86 times. Figure 3 illustrates the word frequency of the 42 abstracts.

Another interesting finding is that a considerable amount of the select articles (14 out of 42) aim to measure the influence of DCs on some aspect of organization performance – i.e. portfolio performance (Biedenbach and Müller, 2012), customer-oriented organizational performance (Desai *et al.*, 2007), innovation performance (Plattfaut *et al.*, 2015). Even though some argue that the relationship between DCs and organizational performance is difficult to measure (Easterby-Smith *et al.*, 2009), we could observe an increasing interest of researchers on investigating this perspective of DCs. This finding is corroborated by the word frequency of the abstracts - word "performance" is mentioned 94 times (see Figure 2).

In fact, findings indicate that initiatives to develop measure instruments for DC's are recent. Out of the 42 selected measure instruments, 38 were published in the 2010s.

REGE 25,4

402





Note: To design the Wordcloud, we used the website www.wordclouds.com/

Source: Author

This finding is understandable, since the seminal works of this theory were published between the end of the 1990s and the beginning of the 2000s (i.e. Eisenhardt and Martin, 2000; Teece *et al.*, 1997; Winter, 2003).

As mentioned in the methodology section, to evaluate the validity and reliability of the scales on DCs, we adopted the criteria proposed by Slavec and Drnovesek (2012). We analyzed the methodology adopted by the authors according to the three stages of scale development: theoretical importance and existence of the construct, representativeness and appropriateness of data collection and statistical analysis, and statistical evidence of the construct (Slavec and Drnovesek, 2012).

As we analyze Table II, we can see that only 12 articles (out of 42) followed all the steps of scale development according to Slavec and Drnovesek (2012).

Again, we analyzed the methodological procedures according to our interpretation of Slavec's and Drnovesek's (2012) study. Another important point is that as we analyzed the process of scale development, we verified if the step of translation and back-translation was applicable or not. In most cases, this step was not necessary. Besides that, some studies do not clearly mention the procedures regarding specific steps of scale development. For instance, in the study of Agarwal and Selen (2013), authors do not report the procedures they conduct to develop and evaluate the questionnaire.

Within the 12 reliable and valid instruments, five received at least 60 citations according to Google Scholar: Kandemir *et al.* (2006), Lin and Wu (2014), Mitrega *et al.* (2012), Jin *et al.* (2014) and Cheng and Chen (2013).

Within the 42 scales, there are 15 with more than 60 citations. An intriguing finding shows that, within these highly cited papers, ten are not completely reliable and valid according to Slavec and Drnovesek's (2012) criteria. Yet, the scale development process found on these papers follows most of the needed steps for scale development. For instance, Camisón and Forés (2010) only omitted the step of CVE; Herrmann *et al.* (2007), the step of CDS and PS; Santos-Vijande *et al.* (2013) and Zheng *et al.* (2011), the step of conducting a PS.

Systematic
literature
review

# 403

Agarwal and Authors validate the scale by applying exploratory and confirmatory factor analysis. This Y Selen (2013)  Sach is an improved version of the one designed by Agarwal and Selen (2013)  Alegre et al. (2012)  Authors applied multivariate analysis to assess the scale's reliability and its content, Y discriminant and convergent validity. Authors applied confirmatory factor analysis. Biedenbach and The proposed model and scale were validated through multiple regression analysis. Amiller (2012)  Camonical correlation analysis was also used to evaluate the relationship between innovative, absorptive and adaptive capabilities and project performance. The scale is based on the research of Zahra and George (2002). Then, the scale is validated by applying confirmatory factor analysis based on structural equations modeling (SEM)  To validate the instrument and the hypotheses proposed on the research, authors collected Y (2013)  To validate the instrument and the hypotheses proposed on the research, authors collected Y (2013)  To validate the instrument and the hypotheses proposed on the research, authors collected Y (2014)  To validate the instrument and the hypotheses proposed on the research, authors collected Y (2014)  To validate the instrument and the hypotheses proposed on the research, authors collected Y (2014)  To validate the instrument and the hypotheses proposed on the research, authors collected Y (2014)  To validate the instrument succonstruct, they used the varinax rotation. They also assessed the convergent and discriminant validity. Finally, they validated results by performing the confirmatory factor analysis (CFA)  Desai et al. (2007)  The scale was validated by applying confirmatory factor analysis and multiple regression N analysis  Desai et al. (2007)  The scale was validated by applying confirmatory factor analysis and multiple regression of the scale was used in a survey that collected 334 responses from exceutives of 29 Indian companies from exceutives of 29 Indian companies from exceutiv	The imposition of the constant	Theoretical importance and existence of the construct CDS IPG CVE			Representativeness and appropriateness of data collection COR. TRY PS ST	reness of n	_	Statistical analysis and statistical evidence of th construct	Statistical analysis and statistical evidence of the construct
6 p									
6 6	malysis. This Y	NR.	z	Ä	na Y	Y Y	Χ	Y	⋋
do (	content, Y	Y	z	K	na Y	Y	X	Υ	Χ
.) to	nalysis. Y	Y	Y	Y	na Y	Y	Υ	Υ	z
op (	e is validated Y	Λ	z	Y	na Y	Y	Υ	Y	Y
do (c	eling (SEM) nors collected Y	Y	Y	γ	Y	Y	Υ	Y	Y
performing the confirmatory factor analysis (U-rA)  [Porto] The scale was validated by applying the multiple regression analysis and other stess (e.g. Cronbach's a)  [The scale was validated by applying confirmatory factor analysis and multiple reanalysis  [2007] The scale items were adapted from existing scale on market orientation, CRM, and capabilities. Then, the scale was evaluated by experts. On the sequence, authors conpilot test with 82 executives. The final version of the scale was used in a survey collected 334 responses from executives of 29 Indian companies from banking, teleretail sectors. To assess the reliability of the instrument, authors used EFA and to Cronbach's a. In order to confirm the proposed hypotheses, they use the least squegression	assessing the n. They also sults by								
	her statistical Y	K	Z	N.	z	N	X	Y	Z
The scale capability pilot test collected retail sec Cronbact regressio	ole regression N	Α	z	K	na	Z Z	Λ	Χ	$\prec$
	and dynamic Y s conducted a vey that i, telecom and nd tested the t square	>	<b>&gt;</b>	<b>&gt;</b>	na Y	<i>≯</i>	<b>≻</b>	₹	Z

Table II.

Measure instruments
for DCs with the
analysis of their
validity and reliability
according to Slavec
and Drnovesek (2012)

REGE
25,4

404

Authors	Scale validation and statistical tests	The imp con COS	Theoretical importance and existence of the construct CDS IPG CVE	al ee and of the CVE		Representativeness and appropriateness of data collection QDE TBT PS SE	ivene ness ion PS		Statistica analysis a statistical evidence construct DA RA	Statistical analysis and statistical evidence of the construct DA RA CVA	and 1 of the t
Gligor and	The scale was validated by applying exploratory and confirmatory factor analysis (CFA)	7	Y	7	Y	na	7	7	×	>	>
Hakimi <i>et al.</i> (2014)	The scale was validated by applying exploratory and confirmatory factor analysis. Initially	Υ	Υ	z	Y	na	Υ	×	<b>&gt;</b>	, >	<i>.</i>
Herrmann et al.	the scale contained 37 items. The final version of the scale contains 10 items. In the first phase, the model was tested by using partial least square modeling (PLS). In the	Z	K	Υ	Y	na	Z	Λ	Α.	, ,	
(2007) Janssen <i>et al.</i>	second phase, the scale was tested by applying the confirmatory factor analysis. The scale was tested by performing exploratory and confirmatory analysis. Authors also	Χ	Y	Υ	Y	na	Χ	Χ	λ	, >	Λ
(2015) Jantunen (2005)	performed structural equation modeling (SEM) to assess the construct correlation. The scale was validated by applying exploratory factor analysis. The innovative factor was	Z	Y	Z	NR.	na	Z	X	X		Z
Jin et al. (2014)	assessed by performing hierarchical linear regression analysis. The authors performed confirmatory factor analysis (CFA) to validate the scale and also	Y	Y	Υ	Y	na	Χ	Υ	<b>&gt;</b>	, >	Υ
Kandemir <i>et al.</i>	performed structural education moderning (DEM) to variouse the moder and hypomeses. The scale was validated by performing confirmatory factor analysis (CFA)	Υ	Y	Y	Y	na	Υ	Λ	Λ	X	Y
(2000) Karayanni (2015)	The scale was validated by applying confirmatory factor analysis; the proposed model, by	Z	Y	Z	Y	na	Z	Λ	Χ	, ,	Y
Kim <i>et al.</i> (2013) Lin and Wu (2014)	performing structural equation modeling (SML). The scale was validated by performing confirmatory factor analysis (CFA)  The scale was validated by performing confirmatory factor analysis (CFA)  In order to assess data validity, authors tested the Mahalanobis distance, which checks outliers in a sample. To assess the validity of the constructs, authors assessed the Cronbach's $\alpha$ value of these constructs. Authors also validate the model and the instrument, by using the analysis of variance (ANOYA) and structural equation modeling (SEM).	$\aleph_{\mathbb{R}}^{\vee}$	7 7	7 7	* *	na na	7 7	<b>&gt;</b> >	<b>≯ ≯</b>	 ⊁ ⊁	54 54
Lisboa <i>et al.</i> (2013) Maijanen and Iantimen (2016)	LISREL was the SEM technique adopted by the authors. The instrument was validated by applying confirmatory factor analysis (CFA). The scale was validated by applying multivariate analysis. To test the hypotheses, authors preformed ANOVA tests.	≻Z	Y	Σ×	>> >	Y	≻z	> >	≻Z	,	≻z
Makkonen <i>et al.</i> (2014)	Authors validated the instrument by applying confirmatory factor analysis (CFA)	Z	Y	z	$\prec$	na	Y	>	>	, >-	>-

Authors	Scale validation and statistical tests	Theoretic importanc existence construct CDS IPG	R 70 .		Representativeness and appropriateness of data collection QDE TBT PS SD	entativ riateno Ilectio IBT I	renes sss o: n		Statistical analysis a statistical evidence o construct DA RA	Statistical analysis and statistical evidence of the construct DA RA CVA	ae 'A
Mitrega et al. (2012)	Authors adopted a three stage process of scale development, which included qualitative and Y quantitative phases. First, the items emerged based on literature and interviews. Second, authors validated the scale items by conducting focus groups, and finally, after applying a online survey, authors validated the scale by performing exploratory and confirmatory factor analysis. Initially, the scale contained 41 items. After the confirmatory factor analysis,	>	>-	<b>∀</b>		na .	5	Y	\ \ \ \ \ \ \ \ \ \ \ \ \ \ \ \ \ \ \	<b>∀</b>	I
Nitzsche <i>et al.</i> (2016)	Authors wrote the items of the scale based on literature review. Then, they got feedbacks N from experts about the scale. On the sequence, authors conducted a pre-test. Afterwards, authors applied a survey using the scale. To test the validity and reliability of the	Z	Y	Z	M L	na ]	z	Λ.	λ.	λ.	
Ouakouak <i>et al.</i> (2014)	instrument, they applied the exploratory factor analyzed (LFFA) on the collected data. The scale is based on previous studies on innovation capability. Authors applied discriminant and convergent validity tests, and checked the values of KMO (Kaiser–Meyer–Onlin).	Z	Y	Z		na	Z	N Y	NR Y	Z	
Paiva et al. (2012)	Otkul) and Crombach's a Scale was applied to Brazilian and Spanish participants. The scale was validated by analyting confirmatory factor analysis (IFA)	Z	Υ	Y	, }	, ,		Ϋ́	<i>&gt;</i>	Y	
Plattfaut et al.	applying commissions rated analysis (e.g. t.). Authors used partial least squares (PLS) to validate the model	Z	Υ	z	Υ	, na	Υ \	Y .	Υ.	Y	
Pratono (2016) Rungi (2015)	Author uses partial least squares (PLS) for data analysis and statistical validation Authors wrote the scale items based on previous literature. After collecting data through a survey, to assess the collected data authors performed the Levene test and checked Cronbach's $\alpha$ values. Authors do not mention a specific statistical process to validate the	Z	<b>≯ ≯</b>	z⊁	<b>&gt;</b> > > 1	na na	7 %	> Z		≯Z	
Sangari and	scare The instrument was validated by applying confirmatory factor analysis (CFA)	Z	γ	Y	Υ	na	Z	Υ.	<i>&gt;</i>	<b>X</b>	
Santos-Vijande et al. (2013)	The scale was validated by applying confirmatory factor analysis (CFA)	>	✓	Y	Ϋ́	na	Z	Α.	<i>Σ</i>	<b>λ</b>	
									(00)	(continued)	1)
											I

Systematic literature review

405

REGE
25,4

Table II.

Authors	Scale validation and statistical tests	Theoretic importan existence construct CDS IPG	Theoretical importance and existence of the construct CDS IPG CVE		Repra and appra data QDE	Representativeness and appropriateness of data collection QDE TBT PS SL	tivene thess ion PS	of SD	Statistical analysis and statistical evidence of th construct DA RA CV	Statistical analysis a statistical evidence construct DA RA	Statistical analysis and statistical evidence of the construct DA RA CVA
Schlosser and McNaughton	The scale was validated by applying exploratory (EFA) and confirmatory factor analysis (CFA). After performing the multivariate analysis, 20 items of the scale remained	Y	$\forall$	Y	Y	na	$\succ$	$\succ$	$\prec$	Y	$\forall$
Schweitzer (2014) Shafia et al. (2016)	The scale was validated by performing partial least squares (PLS)  The scale was designed based on literature review. After writing the scale items, authors conducted a survey among technology organizations. To validate the instrument, authors used confirmatory factor analysis (CFA) under structural equation modeling (SEM)	7 7	7 7	* *	7 7	na na	$\prec$	<b>&gt;</b> >-	<b>&gt;</b> >-	<b>≯ ≯</b>	Y
Sirén (2012)	approach Adubov validated the scale by performing exploratory and confirmatory factor analysis.	Χ	Y	Y	Y	na	Z	Y	Y	Χ	Y
Sprafke <i>et al.</i> (2012)	The true scausification, the number of near sequence and factor loadings of the To variables. To validate the internal consistency of the scale, they variables and factor loadings of the $\frac{1}{2}$	⋋	Y	Z	Y	na	Z	≻	$\mathbb{R}$	Y	R
Storer et al. (2014)	To veil date the instrument, authors used multiple regression analysis. To validate the instrument, authors used confirmatory factor analysis (CFA) under extracting confirmatory factor analysis (CFA) under	K	Y	Z	Y	na	Z	Y	Υ	Y	Y
Tollin and Schmidt (2015)	Survivinal equation inodemic (SEM) approach. To validate the model, authors compare the degree of variance of the constructs, their Cronbach's $\alpha$ and their correlation. Authors also perform a cluster analysis to validate the model, Authors do no mention if they applied statistical analysis to validate the scale	$\forall$	≻	Z	Y	na	Z	$\succ$	Ħ	⋋	≻
Urhahn and Spieth	Specialisms Urhahn and Spieth The model was validated by applying structural equation modeling (SME) 2014)	Y	Υ	Z	Y	na	Z	Y	Y	Y	Y
Verreynne <i>et al.</i> (2016)	To validate the scale, authors used exploratory (EFA) and confirmatory factor analysis (CFA) with structural equation modeling (SMF) analysis	Y	Υ	Y	Y	na	Υ	Y	Υ	Y	Y
(2015) Vicente <i>et al.</i> (2015)	Authors wrote the scale items based on literature review. On the sequence, they applied a survey among 471 exporting manufacturing organizations. To test he validity and the	Y	Y	Y	Y	Y	Y	Y	Y	Y	Y
Villar et al. (2014)	reliability of the scale, authors performed structural equation modeling (SME).  To validate the measurement instrument, authors performed structural equation modeling N (SME)	Z	Y	z	Y	na	Y	$\forall$	Υ	Χ	Y

			Statistical
	Cheoretical	Theoretical Representativeness analysis and	analysis and
	mportance and and	and	statistical
	xistence of the	existence of the appropriateness of evidence of the	evidence of the
	construct	data collection	construct
Scale validation and statistical tests	EDS IPG CVE	CDS IPG CVE QDE TBT PS SD DA RA CVA	DA RA CVA
To validate the scale, authors performed confirmatory factor analysis (CFA) with structural N Y N Y na Y Y Y Y Y Y Sequation modeling (SME) approach	N Y N	Y na Y Y	X X X

Notes: CDS, contain domain specification; IPG, item pool generation; CVE, content validity evaluation; QDE, questionanaire development and evaluation; TBT, translation and back-translation; PS, pilot study; SD, sample data; DA, dimension assessment; RA, reliability assessment; CVA, construct validity assessment; Y, yes; N, 7.0 software no; NR, not reported

Z

na na

To validate the scale, authors performed confirmatory factor analysis (CFA) with structural N equation modeling (SME) approach

To validate the instrument, authors conducted a survey on China on which they obtained Y 218 valid responses. They validated the construct validity and reliability by assessing the Cronbach's a. They also performed the structural equation modeling (SME) using the AMOS

Zheng et al. (2011)

Authors
Whitten *et al.* (2012)
Wu *et al.* (2010)

Source: Authors

As we analyze the reliability and validity of these 42 instruments, we noted that the steps of scale development that are overseen or not reported more often are CVE (21 articles), CDS (15 articles), PS (16 articles) and CVA (7 articles).

CVE involves getting knowledgeable people to reviewing the scale items. Slavec and Drnovesek (2012) recommend researchers to ask experts (academicians, experienced practitioners) to evaluate the instrument to propose changes. According to research findings, half of authors (21) have neglected this important step. Getting advices from experts minimizes deviations and misconceptions of measurement items, especially regarding the construct of DCs which is too abstract and difficult to evaluate (Ali *et al.*, 2012; Easterby-Smith *et al.*, 2009).

CDS refers to defining what is going to be measured (DeVellis, 2003). Slavec and Drnovesek (2012) suggest researchers to conduct literature reviews and/or exploratory qualitative researches in order to define and delimitate the construct that will be quantitatively evaluated. The fact that many authors have missed this step can indicate a warning regarding empirical studies on DCs. As the construct of DCs remains ambiguous and difficult to identify on organizational settings (Ali *et al.*, 2012), researchers should be more careful as they develop scales to measure it. Otherwise, researchers may develop instruments that will not measure the phenomenon as expected.

PS refers to engaging on a PS with a sample of the target population in order to collect critics, suggestions and thoughts, as well as to prevent possible problems such as semantic issues or misspelling. As findings show, 16 papers authors did not conduct this step nor reported it on their methodology.

CVA refers to the extent to which the scale measures what it is intended to measure in the setting that it will be used (Slavec and Drnovesek, 2012). In our analysis, seven papers have not accomplished this requirement. In some cases, authors do not clearly describe the statistical procedures they conduct during scale development. In these cases, we considered that specific methodological step as "not reported." There are papers in which the description of the statistical procedures is ambiguous and insufficient. For instance, Biedenbach and Müller (2012) use the term unrotated factors analysis, but do not mention if they used exploratory factor analysis (EFA) or confirmatory factor analysis (CFA). In the same manner, Sprafke *et al.* (2012) present an obscure description of statistical procedures used in the research.

### 5. Conclusions

The perspective of DCs has emerged to explain how organizations can develop competitive advantage on dynamic environments (Eisenhardt and Martin, 2000; Teece *et al.*, 1997). Despite the increasing interest of the academia on DCs, the empirical studies on DCs are few, not as reliable, too abstract and limited to case studies (Ali *et al.*, 2012). For this reason, this research aims to identify the existing measure instruments for DCs in order to understand the context of quantitative studies on DCs as well as to assess the reliability and validity of these scales. To accomplish this objective, we conducted a systematic review of literature on DCs.

Main findings indicate that quantitative researches on DCs have focused on the contexts of brand innovation, knowledge (other related aspects of knowledge such as absorptive capacity and organizational learning), strategic alliance, relationship with stakeholders (partners, customers, suppliers), organizational capacity and brand.

Findings also show that the initiatives to measure DCs are very recent: out of the 42 analyzed instruments, 38 were published in the 2010's.

Regarding the reliability and validity of the scales, results indicate that quantitative researches on DCs lack more rigorous methodological procedures regarding scale development. As we analyzed the methods of the 42 articles according to the study of

Slavec and Drnovesek (2012), we realized that most of quantitative studies have not accomplished all recommended steps for scale development.

Even though researchers are aware of the importance of measure reliability and validity, findings show that the majority focuses more on the amount sampling data than on building an accurate and reliable instrument to measure the object of study.

Finally, results show that academicians have a good opportunity to develop rigorous and more accurate empirical researches on DCS. Academicians need to develop more reliable and valid instruments to measure this important aspect of strategic management.

A limitation of this research is that we have not analyzed in which perspective these 42 instruments were used. Another limitation is that the analysis of reliability and validity of these instruments is based on our interpretation of Slavec and Drnovesek's (2012).

For future studies, we suggest researchers to compare the relationship between qualitative studies and quantitative studies on DCs. By analyzing the similarities and differences of context on qualitative and quantitative studies on DCs researchers can identify the most used methods in both research approaches as well as which research approach is more appropriate according to the context that DCs is analyzed.

#### References

- Agarwal, R. and Selen, W. (2013), "The incremental and cumulative effects of dynamic capability building on service innovation in collaborative service organizations", *Journal of Management and Organization*, Vol. 19 No. 5, pp. 521-543.
- Alegre, J., Pla-Barber, J., Chiva, R. and Villar, C. (2012), "Organisational learning capability, product innovation performance and export intensity", Technology Analysis & Strategic Management, Vol. 24 No. 5, pp. 511-526.
- Ali, S., Peters, L.D. and Lettice, F. (2012), "An organizational learning perspective on conceptualizing dynamic and substantive capabilities", *Journal of Strategic Marketing*, Vol. 20 No. 7, pp. 589-607.
- Ambrosini, V. and Bowman, C. (2009), "What are dynamic capabilities and are they a useful construct in strategic management?", *International Journal of Management Reviews*, Vol. 11 No. 1, pp. 29-49.
- Biedenbach, T. and Müller, R. (2012), "Absorptive, innovative and adaptive capabilities and their impact on project and project portfolio performance", *International Journal of Project Management*, Vol. 30 No. 5, pp. 621-635.
- Bowman, C. and Ambrosini, V. (2003), "How the resource based and the dynamic capability views of the firm inform corporate level strategy", *British Journal of Management*, Vol. 14 No. 4, pp. 289-303.
- Calantone, R.J., Cavusgil, S.T. and Zhao, Y. (2002), "Learning orientation, firm innovation capability, and firm performance", *Industrial Marketing Management*, Vol. 31 No. 6, pp. 515-524.
- Camisón, C. and Forés, B. (2010), "Knowledge absorptive capacity: new insights for its conceptualization and measurement", *Journal of Business Research*, Vol. 63 No. 7, pp. 707-715, available at: http://doi.org/10.1016/j.jbusres.2009.04.022
- Cheng, C.C.J. and Chen, J.-s. (2013), "Breakthrough innovation: the roles of dynamic innovation capabilities and open innovation activities", *Journal of Business & Industrial Marketing*, Vol. 28 No. 5, pp. 444-454.
- Churchill, G.A. (1979), "A paradigm for developing better measures of marketing constructs", *Journal of Marketing Research*, Vol. 16 No. 1, pp. 64-73.
- Collis, D.J. (1994), "How valuable are organizational capabilities?", Strategic Management Journal, Vol. 15, pp. 143-152.
- da Costa, P.R. and Porto, G.S. (2014), "Governança tecnológica e cooperabilidade nas multinacionais brasileiras", *Revista de Administração de Empresas*, Vol. 54 No. 2, pp. 201-221.
- Danneels, E. (2016), "Survey measures of first- and second-order competences", Strategic Management Journal, Vol. 37 No. 10, pp. 2174-2188.

- Desai, D., Sahu, S. and Sinha, P.K. (2007), "Role of dynamic capability and information technology in customer relationship management: a study of Indian companies", Vikalpa: The Journal for Decision Makers, Vol. 32 No. 4, pp. 45-62.
- DeVellis, R.F. (2003), Scale Development: Theory and Applications, 2nd ed., Sage Publications, Thousand Oaks, CA.
- Easterby-Smith, M., Lyles, M.A. and Peteraf, M.A. (2009), "Dynamic capabilities: current debates and future directions", *British Journal of Management*, Vol. 20, pp. S1-S8.
- Eisenhardt, K.M.K.M. and Martin, J.A. (2000), "Dynamic capabilities: what are they?", *Strategic Management Journal*, Vol. 21 Nos 10/11, pp. 1105-1121.
- Gligor, D.M. and Holcomb, M. (2014), "The road to supply chain agility: an RBV perspective on the role of logistics capabilities", The International Journal of Logistics Management, Vol. 25 No. 1, pp. 160-179.
- Hakimi, W.B., Triki, A. and Hammami, S.M. (2014), "Developing a customer knowledge-based measure for innovation management", European Journal of Innovation Management, Vol. 17 No. 3, pp. 349-374.
- Helfat, C.E. and Peteraf, M.A. (2003), "The dynamic resource-based view: capability lifecycles", Strategic Management Journal, Vol. 24, pp. 997-1010.
- Herrmann, A., Gassmann, O. and Eisert, U. (2007), "An empirical study of the antecedents for radical product innovations and capabilities for transformation", *Journal of Engineering and Technology Management*, Vol. 24 Nos 1/2, pp. 92-120.
- Janssen, M., Castaldi, C. and Alexiev, A. (2015), "Dynamic capabilities for service innovation: conceptualization and measurement", R&D Management, Vol. 46 No. 4, pp. 1-25.
- Jantunen, A. (2005), "Knowledge-processing capabilities and innovative performance: an empirical study", European Journal of Innovation Management, Vol. 8 No. 3, pp. 336-349.
- Jin, Y., Vonderembse, M., Ragu-Nathan, T.S. and Smith, J.T. (2014), "Exploring relationships among IT-enabled sharing capability, supply chain flexibility, and competitive performance", *International Journal of Production Economics*, Vol. 153, pp. 24-34.
- Kandemir, D., Yaprak, A. and Cavusgil, S.T. (2006), "Alliance orientation: conceptualization, measurement, and impact on market performance", Journal of the Academy of Marketing Science, Vol. 34 No. 3, pp. 324-340.
- Karayanni, D.A. (2015), "A model of interorganizational networking antecedents, consequences and business performance", Journal of Business-to-Business Marketing, Vol. 22 No. 4, pp. 293-312.
- Kim, D., Cavusgil, S.T. and Cavusgil, E. (2013), "Does IT alignment between supply chain partners enhance customer value creation? An empirical investigation", *Industrial Marketing Management*, Vol. 42 No. 6, pp. 880-889.
- Lin, Y. and Wu, L.-y. (2014), "Exploring the role of dynamic capabilities in firm performance under the resource-based view framework", *Journal of Business Research*, Vol. 67 No. 3, pp. 407-413.
- Lisboa, A., Skarmeas, D. and Lages, C. (2013), "Export market exploitation and exploration and performance: linear, moderated, complementary and non-linear effects", *International Marketing Review*, Vol. 30 No. 3, pp. 211-230.
- Maijanen, P. and Jantunen, A. (2016), "Dynamics of dynamic capabilities the case of public broadcasting", *International Journal of Business Excellence*, Vol. 9 No. 2, pp. 135-155.
- Makkonen, H., Pohjola, M., Olkkonen, R. and Koponen, A. (2014), "Dynamic capabilities and firm performance in a financial crisis", *Journal of Business Research*, Vol. 67 No. 1, pp. 2707-2719.
- Mitrega, M., Forkmann, S., Ramos, C. and Henneberg, S.C. (2012), "Networking capability in business relationships concept and scale development", *Industrial Marketing Management*, Vol. 41 No. 5, pp. 739-751.
- Nitzsche, P., Wirtz, B.W. and Göttel, V. (2016), "Innovation success in the context of inbound open innovation", *International Journal of Innovation Management*, Vol. 20 No. 2, pp. 1-38.

- Ouakouak, M.L., Ouedraogo, N. and Mbengue, A. (2014), "The mediating role of organizational capabilities in the relationship between middle managers' involvement and firm performance: a European study", *European Management Journal*, Vol. 32 No. 2, pp. 305-318.
- Paiva, E.L., Revilla Gutierrez, E. and Roth, A.V. (2012), "Manufacturing strategy process and organizational knowledge: a cross-country analysis", *Journal of Knowledge Management*, Vol. 16 No. 2, pp. 302-328.
- Petticrew, M. and Roberts, H. (2006), Systematic Reviews in the Social Sciences, 1st ed., Blackwell Publishing, Malden, MA.
- Plattfaut, R., Niehaves, B., Voigt, M., Malsbender, A., Ortbach, K. and Poeppelbuss, J. (2015), "Service innovation performance and information technology: an empirical analysis from the dynamic capability perspective", *International Journal of Innovation Management*, Vol. 19 No. 4, pp. 1-30.
- Pratono, A.H. (2016), "Strategic orientation and information technological turbulence: Contingency perspective in SMEs", *Business Process Management Journal*, Vol. 22 No. 2, pp. 368-382.
- Priem, R.L. and Butler, J.E. (2001), "Is the resource-based 'view' a useful perspective for strategic management research?", *Academy of Management Review*, Vol. 26, pp. 22-40.
- Rungi, M. (2015), "How lifecycle influences capabilities and their development: Empirical evidence from Estonia, a small European country", *International Journal of Managing Projects in Business*, Vol. 8 No. 1, pp. 133-153.
- Sangari, M.S. and Razmi, J. (2015), "Business intelligence competence, agile capabilities, and agile performance in supply chain: an empirical study", The International Journal of Logistics Management, Vol. 26 No. 2, pp. 356-380.
- Santos-Vijande, M.L., Río-Lanza, A.B.D., Suárez-Álvarez, L. and Díaz-Martín, A.M. (2013), "The brand management system and service firm competitiveness", *Journal of Business Research*, Vol. 66 No. 2, pp. 148-157.
- Schlosser, F.K. and McNaughton, R.B. (2009), "Using the I-MARKOR scale to identify market-oriented individuals in the financial services sector", *Journal of Services Marketing*, Vol. 23 No. 4, pp. 236-247.
- Schweitzer, J. (2014), "Leadership and innovation capability development in strategic alliances", Leadership & Organization Development Journal, Vol. 35 No. 5, pp. 442-469.
- Shafia, M.A., Shavvalpour, S., Hosseini, M. and Hosseini, R. (2016), "Mediating effect of technological innovation capabilities between dynamic capabilities and competitiveness of research and technology organisations", Technology Analysis & Strategic Management, Vol. 28 No. 7, pp. 811-826.
- Sirén, C.A. (2012), "Unmasking the capability of strategic learning: a validation study", Learning Organization, Vol. 19 No. 6, pp. 497-517.
- Slavec, A. and Drnovesek, M. (2012), "A perspective on scale development in entrepreneurship research", *Economic and Business Review*, Vol. 14 No. 1, pp. 39-62.
- Sprafke, N., Externbrink, K. and Wilkens, U. (2012), "Exploring micro-foundations of dynamic capabilities: insights from a case study in the engineering sector", A Focused Issue on Competence Perspectives on New Industry Dynamics, Vol. 6, pp. 117-152.
- Storer, M., Hyland, P., Ferrer, M., Santa, R. and Griffiths, A. (2014), "Strategic supply chain management factors influencing agribusiness innovation utilization", *The International Journal* of Logistics Management, Vol. 25 No. 3, pp. 487-521.
- Teece, D.J. (2007), "Explicating dynamic capabilities: the nature and microfoundations of (sustainable) enterprise performance", *Strategic Management Journal*, Vol. 28 No. 13, pp. 1319-1350.
- Teece, D.J., Pisano, G. and Shuen, A. (1997), "Dynamic capabilities and strategic management", Strategic Management Journal, Vol. 18 No. 7, pp. 509-533.
- Tollin, K. and Schmidt, M. (2015), "Marketing's contribution from the perspective of marketing executives", *Marketing Intelligence and Planning*, Vol. 33 No. 7, pp. 1047-1070.

- Tranfield, D., Denyer, D. and Smart, P. (2003), "Towards a methodology for developing evidenceinformed management knowledge by means of systematic review", *British Journal of Management*, Vol. 14 No. 3, pp. 207-222.
- Urhahn, C. and Spieth, P. (2014), "Governing the portfolio management process for product innovation a quantitative analysis on the relationship between portfolio management governance, portfolio innovativeness, and firm performance", *IEEE Transactions on Engineering Management*, Vol. 61 No. 3, pp. 522-533.
- Verreynne, M.L., Hine, D., Coote, L. and Parker, R. (2016), "Building a scale for dynamic learning capabilities: the role of resources, learning, competitive intent and routine patterning", *Journal of Business Research*, Vol. 69 No. 10, pp. 4287-4303.
- Vicente, M., Abrantes, J.L. and Teixeira, M.S. (2015), "Measuring innovation capability in exporting firms: the INNOVSCALE", *International Marketing Review*, Vol. 32 No. 1, pp. 29-51.
- Villar, C., Alegre, J. and Pla-Barber, J. (2014), "Exploring the role of knowledge management practices on exports: a dynamic capabilities view", *International Business Review*, Vol. 23 No. 1, pp. 38-44.
- Whitten, D.G., Green, K.W. Jr and Zelbst, P.J. (2012), "Triple-A supply chain performance", *International Journal of Operations & Production Management*, Vol. 32 No. 1, pp. 28-48.
- Williamson, O.E. (1999), "Strategy research: governance and competence perspectives", Strategic Management Journal, Vol. 20, pp. 1087-1108.
- Winter, S.G. (2003), "Understanding dynamic capabilities", Strategic Management Journal, Vol. 24 No. 10, pp. 991-995.
- Wu, S.J., Melnyk, S.A. and Flynn, B.B. (2010), "Operational capabilities: the secret ingredient", *Decision Sciences*, Vol. 41 No. 4, pp. 721-754.
- Zahra, S.A. and George, G. (2002), "Absorptive capacity: a review, reconceptualization, and extension", The Academy of Management Review, Vol. 27 No. 2, pp. 185-203.
- Zheng, S., Zhang, W., Wu, X. and Du, J. (2011), "Knowledge-based dynamic capabilities and innovation in networked environments", Journal of Knowledge Management, Vol. 15 No. 6, pp. 1035-1051.

### Further reading

- da Silva, D. and Simon, F.O. (2005), "Abordagem quantitativa de análise de dados pesquisa: construção e validação de escala de atitude", *Cadernos CERU*, Vol. 2 No. 16, pp. 11-27.
- Zollo, M. and Winter, S.G. (2002), "Deliberate learning and the evolution of dynamic capabilities", Organization Science, Vol. 13 No. 3, pp. 339-351.

### Corresponding author

Cíntia Cristina Silva de Araújo can be contacted at: cintvaraujo@gmail.com