

A Second Cretaceous Ornithuromorph Bird from the Changma Basin, Gansu Province, Northwestern China

Author(s): Hai-Lu You, Jessie Atterholt, Jingmai K. O'Connor, Jerald D. Harris, Matthew C.

Lamanna and Da-Qing Li

Source: Acta Palaeontologica Polonica, 55(4):617-625. 2010.

Published By: Institute of Paleobiology, Polish Academy of Sciences

DOI: http://dx.doi.org/10.4202/app.2009.0095

URL: http://www.bioone.org/doi/full/10.4202/app.2009.0095

BioOne (<u>www.bioone.org</u>) is a nonprofit, online aggregation of core research in the biological, ecological, and environmental sciences. BioOne provides a sustainable online platform for over 170 journals and books published by nonprofit societies, associations, museums, institutions, and presses.

Your use of this PDF, the BioOne Web site, and all posted and associated content indicates your acceptance of BioOne's Terms of Use, available at www.bioone.org/page/terms_of_use.

Usage of BioOne content is strictly limited to personal, educational, and non-commercial use. Commercial inquiries or rights and permissions requests should be directed to the individual publisher as copyright holder.

BioOne sees sustainable scholarly publishing as an inherently collaborative enterprise connecting authors, nonprofit publishers, academic institutions, research libraries, and research funders in the common goal of maximizing access to critical research.

A second Cretaceous ornithuromorph bird from the Changma Basin, Gansu Province, northwestern China

HAI-LU YOU, JESSIE ATTERHOLT, JINGMAI K. O'CONNOR, JERALD D. HARRIS, MATTHEW C. LAMANNA, and DA-QING LI



You, H.-L., Atterholt, J., O'Connor, J.K., Harris, J.D., Lamanna, M.C., and Li, D.-Q. 2010. A second Cretaceous ornithuromorph bird from the Changma Basin, Gansu Province, northwestern China. *Acta Palaeontologica Polonica* 55 (4): 617–625.

Finely-bedded lacustrine deposits of the Aptian (Lower Cretaceous) Xiagou Formation exposed in the Changma Basin of Gansu Province, northwestern China, have yielded numerous fossil vertebrate remains, including approximately 100 avian specimens. Though the majority of these birds appear referable to the ornithuromorph *Gansus yumenensis*, a number of enantiornithine fossils have also been recovered. Here we report on a specimen consisting of a complete, three-dimensionally preserved sternum, furcula, and sternal ribs that represents a second ornithuromorph taxon from the Xiagou Formation at Changma. The fossil exhibits morphologies that distinguish it from all previously-known Xiagou birds and demonstrate that it represents a derived non-ornithurine member of Ornithuromorpha. Though it is morphologically distinct from the equivalent elements of all other described ornithuromorphs, the material is too incomplete to justify the erection of a new taxon. Nonetheless, it increases the taxonomic diversity of the Xiagou avifauna, thereby expanding our knowledge of Early Cretaceous avian diversity and evolution.

Key words: Aves, Ornithuromorpha, Aptian, Early Cretaceous, China.

Hai-Lu You [youhailu@gmail.com], Institute of Geology, Chinese Academy of Geological Sciences, 26 Baiwanzhuang Road, Beijing 100037, PR China;

Jessie Atterholt [ajes@berkeley.edu], Department of Integrative Biology, University of California at Berkeley, 1101 Valley Life Sciences Building, Berkeley, California 94720, USA (corresponding author);

Jingmai K. O'Connor [jingmai@usc.edu], The Dinosaur Institute, Natural History Museum of Los Angeles County, 900 Exposition Boulevard, Los Angeles, California 90007, USA and Institute of Vertebrate Paleontology and Paleo-anthropology, Chinese Academy of Sciences, 142 Xizhimenwaidajie, Beijing 100044, PR China;

Jerald D. Harris [jharris@dixie.edu], Department of Physical Sciences, Dixie State College, 225 South 700 East, St. George, Utah 84770, USA;

Matthew C. Lamanna [lamannam@carnegiemnh.org], Section of Vertebrate Paleontology, Carnegie Museum of Natural History, 4400 Forbes Avenue, Pittsburgh, Pennsylvania 15213, USA;

Da-Qing Li [daqingligs@gmail.com], Gansu Geological Museum, 6 Tuanjie Road, Chengguan District, Lanzhou, Gansu Province 730010, PR China.

Received 27 September 2009, accepted 12 May 2010, available online 28 May 2010.

Introduction

In recent decades, Lower Cretaceous deposits have yielded spectacular fossil discoveries that have provided critical insight into early avian evolution and diversification (Hou 1997a; Chiappe and Dyke 2002, 2006; Sanz et al. 2002; Zhou and Hou 2002; Zhou and Zhang 2006a). The majority of these fossils pertain to Enantiornithes, which is widely regarded as the dominant Cretaceous avian clade; Ornithuromorpha, the group that includes modern birds (Neornithes) and their nearest relatives, is much more poorly represented. Due to the relative scarcity of archaic ornithuromorph fossils, the paleoecological, temporal, and phylogenetic contexts of the origin and early diversification of this clade remain unclear. Consequently, new Early Cretaceous orni-

thuromorph material is important for an increased understanding of the early evolution of the modern bird lineage.

Most Early Cretaceous avian fossils have come from strata of the Jehol Group, which are primarily exposed in Liaoning and Hebei provinces of northeastern China. The Jehol avifauna is dominated in both numbers and diversity by basal (i.e., non-ornithothoracine) and enantiornithine taxa, but it has also yielded several basal ornithuromorphs, including *Archaeorhynchus spathula* (Zhou and Zhang 2006b), *Chaoyangia beishanensis* (Hou and Zhang 1993), *Hongshanornis longicresta* (Zhou and Zhang 2005), *Jianchangornis microdonta* (Zhou et al. 2009), *Longicrusavis houi* (O'Connor et al. 2010), *Songlingornis linghensis* (Hou 1997a), *Yanornis martini* (Zhou and Zhang 2001), and *Yixianornis grabaui* (Zhou and Zhang 2001).

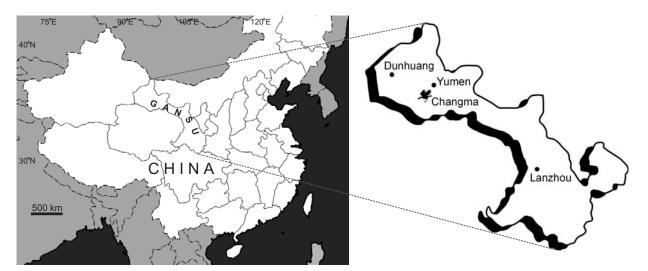


Fig. 1. Geographic location of the Changma Basin (indicated by avian silhouette), northwestern Gansu Province, China.

Situated some 2000 km west of Jehol Group localities, outcrops of the Lower Cretaceous Xiagou Formation in the Changma Basin of Gansu Province in northwestern China (Fig. 1) have also yielded a significant assemblage of avian remains. The first bird fossil discovered in this basin was the holotypic distal pelvic limb of the ornithuromorph Gansus yumenensis, found in 1981 (Hou and Liu 1984). Renewed fieldwork in the Changma Basin beginning in 2002 has yielded approximately 85 partial to nearly complete ornithuromorph skeletons, as well as roughly a dozen enantiornithine fossils (You et al. 2005; Harris et al. 2006a; Lamanna et al. 2006b, 2009; unpublished data) representing at least two taxa (Lamanna et al. 2006b; unpublished data). A significant number of these specimens preserve carbonized remnants of soft-tissues, such as feathers, keratin, or skin. However, despite this wealth of material, until recently Gansus remained the only ornithuromorph taxon identified in the Xiagou Formation avifauna (You et al. 2006).

Recent preparation of many Xiagou avian specimens collected since 2004 has allowed their more precise identification and analysis. Among these is FRDC-05-CM-021, an associated sternum, furcula, and sternal ribs that are neither enantiornithine nor referable to *Gansus* (Fig. 2). Although the specimen is incomplete, it demonstrates that *Gansus* was not the only ornithuromorph taxon in the Xiagou avifauna. Compared to other currently known Early Cretaceous avian assemblages, as presently understood, that of the Xiagou Formation is unique in that fossils of ornithuromorphs numerically dominate over those of enantiornithines. With the addition of the taxon represented by FRDC-05-CM-021, the Xiagou avifauna can be shown to further differ from that of the Jehol Group in exhibiting subequal low-level taxonomic diversity within Enantiornithes and Ornithuromorpha.

Institutional abbreviations.—BPV, Beijing Natural History Museum, Paleovertebrate Collection, Beijing, China; CAGS-IG, Chinese Academy of Geological Sciences, Institute of Geology, Beijing, China; DNHM, Dalian Natural History

tory Museum, Dalian, China; FRDC, Fossil Research and Development Center, Third Geology and Mineral Resources Exploration Academy, Gansu Provincial Bureau of Geo-Exploration and Mineral Development, Lanzhou, China; IGM, Institute of Geology, Mongolian Academy of Sciences, Ulaan Bataar, Mongolia; IVPP, Institute of Vertebrate Paleontology and Paleoanthropology, Chinese Academy of Sciences, Beijing, China; LH, Las Hoyas Collection, Museo de Cuenca, Cuenca, Spain; LHV, Department of Land and Resources of Liaoning Province, Shenyang, China; NIGPAS, Nanjing Institute of Geology and Paleontology, Chinese Academy of Sciences, Nanjing, China; PKUP, Peking University Paleontological Collection, Beijing, China; SMM, Sternberg Museum of Natural History, Fort Hays State University, Hays, USA; YPM, Peabody Museum of Natural History, Yale University, New Haven, USA.

Geological setting

Mesozoic strata exposed in the Changma Basin pertain to the Lower Cretaceous Xiagou and Zhonggou formations, which together constitute the Xinminpu Group (Bureau of Geology and Mineral Resources of Gansu Province 1989, 1997; Editorial Committee of Chinese Stratigraphic Standard: Cretaceous 2000; Tang et al. 2001). The avian fossil described herein comes from laminated brownish-yellow shales of the Xiagou Formation. The Xiagou Formation has yielded numerous specimens of plants, bivalves, gastropods, ostracodes, conchostracans, insects, fishes (Ma 1993; Murray et al. 2010), a salamander, turtles, and birds (You et al. 2005, 2006; Harris et al. 2006a; Lamanna et al. 2006a, b, 2009; unpublished data). Though much of it has not yet been studied in detail, the fossil assemblage of the Xiagou Formation at Changma is generally perceived to be comparable to the Eosestheria-Epicharmeropsis (= Ephemeropsis sensu Huang et al. [2007])-Lycoptera fauna of the Jehol Biota of eastern Asia (Chang et al. 2003),

though it lacks the latter taxon. However, the Chijinpu Formation, which underlies the Xiagou Formation, has reportedly produced specimens of *Lycoptera* (Editorial Committee of Chinese Stratigraphic Standard: Cretaceous 2000). Together with recent radiometric dates (Li and Yang 2004) and chemostratigraphic age estimates (Suarez et al. 2008), this evidence suggests that the Xiagou Formation is slightly younger than the Jehol Biota, probably pertaining to the lower or middle portion of the Aptian Stage of the Lower Cretaceous (~120–115 Mya; Ogg et al. 2008).

Systematic paleontology

Aves Linnaeus, 1758 Ornithothoraces Chiappe, 1996 Ornithuromorpha Chiappe, 2002 Gen. et sp. indet. Fig. 2.

Material.—FRDC-05-CM-021, a complete, associated sternum and furcula, with sternal ribs and possible thoracic rib fragments.

Description.—FRDC-05-CM-021 remains embedded in the matrix in which it was found; the dorsal surface of the sternum has been exposed via preparation, and the furcula is exposed in cranial view. All elements are preserved in three dimensions with minimal crushing and distortion. The furcula

has been displaced from its position in life to lie obliquely on the cranial portion of the sternum; the preserved sternal ribs have been disarticulated from their corresponding costal facets and rest in the dorsal concavity of the sternum just caudal to the furcula.

Ribs: The ribs are slender elements, triangular in cross section proximally and rounding to a more oval cross section distally. It appears that all preserved ribs and rib fragments are of sternal ribs, though it is possible that some of the smaller, thinner fragments pertain to thoracic ribs.

Furcula: The furcula is exposed in cranial view. The general morphology of the element is reminiscent of that in many basal ornithuromorphs such as Archaeorhynchus spathula (IVPP V14287; Zhou and Zhang 2006b), Gansus yumenensis (CAGS-IG-04-CM-003, CAGS-IG-04-CM-004; You et al. 2006), Jianchangornis microdonta (IVPP V16708; Zhou et al. 2009), and Yanornis martini (IVPP V12558, V13358; Zhou and Zhang 2001; Zhou et al. 2002, 2004). It is narrow (having a low interclavicular angle), U-shaped, and lacks a hypocleideum. The latter morphology is characteristic of most non-neornithine ornithuromorphs, including Archaeorhynchus, Gansus, Jianchangornis, Yanornis, Yixianornis grabaui (IVPP V12631 [Zhou and Zhang 2001; Clarke et al. 2006]), and probably Ichthyornis dispar (YPM 1755 [Marsh 1880; Clarke 2004]), but it differs from the small hypocleideum present in Hongshanornithidae (Hongshanornis longicresta + Longicrusavis houi; O'Connor et al. 2010) and is highly distinct from the hypertrophied hypocleideum of enantiornithines such as Eoalulavis hoyasi (LH 13500; Sanz et al. 1996, 2002)



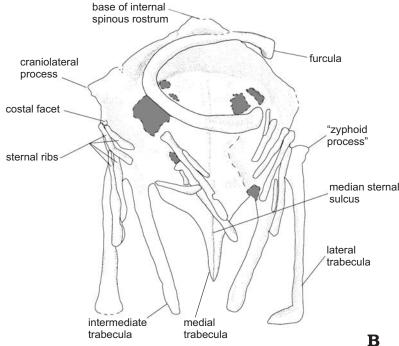


Fig. 2. Ornithuromorpha gen. et sp. indet. (FRDC-05-CM-021) from the Early Cretaceous of the Changma Basin, northwestern Gansu Province, China: associated furcula (in cranial view), sternum (in dorsal view), and ribs. Photograph (A), interpretive drawing (B). Dashed lines in B represent points of breakage; gray areas represent holes.

and Sinornis santensis (BPV 538; Sereno and Rao 1992; Sereno et al. 2002). The sternal extremity is convex in cranial view, as opposed to the straighter margins present in Gansus and Yixianornis. The rami are oval in cross-section at midshaft, with the long axis oriented obliquely such that the caudal margin lies in a plane medial to that of the cranial margin. Omally, the rami curve and expand caudally as in Gansus and modern birds. The rami gently increase in size caudally over their omal one-third; the omal tips also expand medially. Due to the essentially two-dimensional preservation of most other Cretaceous ornithuromorphs, we are unable to determine whether or not most of these morphologies are present in other taxa, though medial expansions are lacking in Gansus, Ichthyornis (SMM 2503; Clarke 2004), and Yixianornis. The interior of the furcula, visible in a break at midshaft of the right ramus (Fig. 2), is apneumatic.

Sternum: The sternum is exposed in dorsal view, with much of its morphology preserved in three dimensions (Fig. 2). It is comparable in size to a small (presumably juvenile or subadult) Gansus sternum, FRDC-06-CM-011 (Fig. 3), which demonstrates that FRDC-05-CM-021 does not represent an early stage in the ontogeny of that genus. The cranial margin bears deep, mediolaterally wide sulci for the articulation of the coracoids. This suggests that the sternal margin of the coracoid was also wide, as in most other basal ornithuromorphs (e.g., Gansus, Songlingornis linghensis [IVPP V10913; Hou 1997a], Yanornis) but in contrast with the narrower coracoidal sternal margins of Apsaravis ukhaana (IGM 100/1017 [Norell and Clarke 2001; Clarke and Norell 2002]) and most enantiornithines. The coracoidal sulci meet craniomedially, with the left and right margins of the sternum intersecting at an angle of approximately 100°, constituting an unusually sharp craniomedial apex. This morphology is similar to those of Archaeorhynchus, Jianchangornis, Songlingornis, and the probable basal ornithuromorph Aberratiodontus wui (LHV 0001; Gong et al. 2004). Conversely, in Apsaravis and Gansus, the cranial margin of

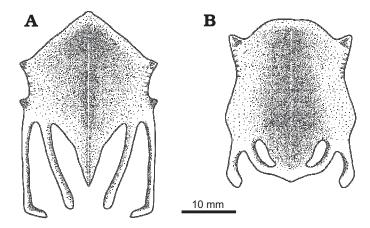


Fig. 3. Early Cretaceous ornithuromorph birds from the Changma Basin, northwestern Gansu Province, China: reconstructed sterna in dorsal view. A. Ornithuromorpha gen. et sp. indet. (FRDC-05-CM-021). B. *Gansus yumenensis* (FRDC-06-CM-011, small [presumably juvenile or subadult] individual).

the sternum lacks this "peaked" appearance because the coracoidal sulci meet at a much greater angle (approximately 160° in *Gansus*; Fig. 3B). The dorsal margin of each coracoidal facet projects cranially relative to the ventral margin, as in *Yixianornis*. The cranial midline of the sternum is abraded and was almost certainly flattened during diagenesis, but the broad base of an internal spinous rostrum (Baumel and Witmer 1993) is preserved. It appears to have been more robust than those of *Apsaravis* or *Archaeorhynchus*, but similar to that present in *Jianchangornis*.

The cranial and craniolateral margins of the sternum bound the concave dorsal surface. The craniolateral corners of the margin form sharp processes, as in some other basal ornithuromorphs (e.g., Jianchangornis, Songlingornis, Yanornis). In Gansus (e.g., FRDC-05-CM-005), these processes are proportionally more robust and may have projected dorsolaterally (Fig. 3B). The lateral margin of the sternum bears at least four costal facets separated by spaces approximately 1.5 times greater in craniocaudal length than the facets themselves. The total number of costal facets may have been higher: five sternal ribs are preserved on each side, but the obscured caudal portion of the left costal articular region makes an exact facet count difficult. Gansus (FRDC-04-CM-020) appears to possess six costal facets (contra Harris et al. 2006b); the cranial two facets are shallow and not as well-defined as the caudal four. Furthermore, the facets are almost directly adjacent, as opposed to the widely separated facets of FRDC-05-CM-021. Immediately caudal to the costal region, and visible only on the right side of the sternum, the lateral margin appears to be attenuated into a laterally projecting, triangular process (the "zyphoid process" of Clarke et al. 2006). Similar processes are present in Gansus (Fig. 3B), Songlingornis (Hou 1997a), and Yixianornis (Clarke et al. 2006), but are larger and more rounded in these genera.

Caudally, the sternum is deeply excavated by four V-shaped incisures bounded by elongate, strap-like lateral, intermediate, and medial trabeculae. The incisures are much deeper than in other known basal ornithuromorphs, with the exception of *Archaeorhynchus* (Zhou and Zhang 2006b). In this latter taxon, however, the transverse distance between the lateral trabeculae is considerably greater than the width of the sternal body at its craniocaudal midpoint, while this intertrabecular space is approximately as wide as the sternal body in FRDC-05-CM-021. In addition, *Archaeorhynchus* appears to lack intermediate trabeculae (Zhou and Zhang 2006b: fig. 3).

Though the total craniocaudal length of the sternum of FRDC-05-CM-021 is comparable to those of other basal ornithuromorphs (Table 1), the sternal body is comparatively much shorter than in most of these taxa. Indeed, this relatively short sternal body with long trabeculae is reminiscent of the morphology observed in some enantiornithines (e.g., Longipteryx chaoyangensis [IVPP V12325; Zhang et al. 2001], Vescornis hebeiensis [NIGPAS 130722; Zhang et al. 2004]). We hypothesize that, in life, the lateral trabeculae projected caudodorsally as in modern birds, but that they were broken and flattened during diagenesis. The lateral and

Table 1. Measurements (mm) of pectoral elements in selected Early Cretaceous Chinese basal ornithuromorphs: Ornithuromorpha gen. et sp. indet. (FRDC-05-CM-021), *Gansus yumenensis* (CAGS-IG-04-CM-003), *Songlingornis linghensis* (IVPP V10913; Hou 1997a: table 17), *Yanornis martini* (IVPP V12558; Zhou et al. 2002: supplementary information), and *Yixianornis grabaui* (IVPP V12631; Clarke et al. 2006: table 1).

		FRDC-05-CM-021	Gansus	Songlingornis	Yanornis	Yixianornis
Furcula	length of clavicular ramus	14.9	16.6	25.0	_	20.5
	distance between rami	6.6	10.9	12.0	5.0	4.2
	shaft diameter	1.5	1.1	_	_	2.2
Sternum	length (along midline)	28.9	40.0	35.0	48.4	43.1
	width (between "zyphoid processes")	23.2	30.7	_	_	_
	length of lateral trabecula	19.2	14.3	_	_	_

intermediate trabeculae project caudally past the caudal end of the medial trabecula, and are of approximately equal length (the lateral trabeculae are slightly longer). Many other basal ornithuromorphs (e.g., Gansus, Songlingornis, Yanornis, Yixianornis), in contrast, are characterized by a single set of free trabeculae (the lateral pair), while the strap-like intermediate trabeculae curve toward the sternal midline to contact and fuse with the medial trabecula, enclosing caudal fenestrae. Like FRDC-05-CM-021, Hongshanornis and Jianchangornis also exhibit intermediate trabeculae that do not merge with the medial trabecula; in these taxa, however, the intermediate trabeculae are much shorter than the lateral trabeculae. In FRDC-05-CM-021, the lateral trabeculae are craniocaudally oriented and straight, while the intermediate trabeculae project caudomedially, approaching the midline but remaining distinct from the medial trabecula. The lateral trabeculae appear to have been moderately expanded at their caudal tips, but this is uncertain because the caudal morphologies of the two trabeculae differ: the right trabecula exhibits an expansion in the shape of a sharp, reverse L-shaped "boot" that tapers medially, but on the left side, the expansion is much more subtle. Additionally, the caudal margin of the left expansion appears to be excavated by a groove (although this is possibly an artifact resulting from damage to a morphology more similar to that preserved in the right lateral trabecula). Caudal expansions of the lateral trabeculae are common among enantiornithines and present in some basal ornithuromorphs (e.g., Jianchangornis, Songlingornis, Yanornis, Yixianornis) but absent in others (e.g., Archaeorhynchus, Hongshanornis). The medial trabecula is laterally convex cranially, but sharply tapers caudally into a narrow, pointed, V-shaped process. The median sternal sulcus is visible along the length of the sternum, and is especially prominent along the medial trabecula (likely emphasized by crushing here). This midline groove is also present in some specimens of Gansus (e.g., FRDC-05-CM-005, FRDC-06-CM-011) and in modern birds.

Stratigraphical and geographical range.—Near the town of Changma, in the Changma Basin, Gansu Province, northwestern China (Fig. 1). Precise locality information is available to qualified researchers upon request. Lower Cretaceous (lower–middle? Aptian) Xiagou Formation, lower unit of the Xinminpu Group.

Phylogenetic analysis

A phylogenetic analysis was performed using the dataset of O'Connor et al. (2009), with the deletion of Longicrusavis houi and Rapaxavis pani (presented therein as PKUP V1069 and DNHM D2522, respectively) and the addition of FRDC-05-CM-021, Archaeorhynchus spathula, Liaoningornis longidigitris, Songlingornis linghensis, and three undescribed Xiagou Formation enantiornithine specimens (see Supplementary Online Material at http://app.pan.pl/acta55/app55-You_etal_ SOM.pdf). The large number of enantiornithine taxa incorporated into the analysis was intended to provide a substantial representation of this avian clade so as not to bias FRDC-05-CM-021 toward Ornithuromorpha on the basis of morphological inferences. Neornithes was represented by Anas platyrhynchos and Gallus gallus; Dromaeosauridae was scored as the outgroup. A matrix of 214 characters (31 ordered; 28 uninformative characters removed from data set of 242, see Supplementary Online Material 2) and 34 taxa was evaluated using NONA ver. 2.0 (Goloboff 1993); optimal trees were identified by a heuristic search implementing 1000 replicates of the Tree Bisection and Reconnection (TBR) algorithm, retaining the 10 shortest trees from each replication. Additional TBR branch-swapping was not required.

The analysis resulted in two most parsimonious trees (MPTs) of 592 steps, the strict consensus of which (Fig. 4) supports FRDC-05-CM-021 as a member of Ornithuromorpha. Within this clade, Patagopteryx deferrariisi and Archaeorhynchus are recovered as successive outgroups to a large polytomy formed by Hongshanornis longicresta, Gansus yumenensis, Apsaravis ukhaana, FRDC-05-CM-021, a Yixianornis grabaui + (Songlingornis + Yanornis martini) clade, and Ornithurae (Hesperornis regalis + [Ichthyornis dispar + Neornithes]). The Yixianornis + (Songlingornis + Yanornis) clade differs in structure from previous analyses (Clarke et al. 2006) in that Yanornis and Songlingornis share a more exclusive relationship with each other than either does with Yixianornis; this pairing is supported by three synapomorphies (char. 62: $1\rightarrow 2$; char. 109: $1\rightarrow 0$; char. 111: $1\rightarrow 2$). In the analysis of Clarke et al. (2006), Songlingornis was recovered as more closely related to Yixianornis than to Yanornis.

The two MPTs differ only in the placements of FRDC-05-CM-021, *Apsaravis*, and *Gansus* (see Supplementary Online Material 1). In both trees, *Hongshanornis* is basal to these taxa

and the *Yixianornis* + (*Songlingornis* + *Yanornis*) clade. In one tree, *Apsaravis* and FRDC-05-CM-021 form a polytomy with Ornithurae, with *Gansus* as the outgroup. This large clade forms a dichotomy with the *Yixianornis* + (*Songlingornis* + *Yanornis*) clade, to which *Hongshanornis* is the outgroup. In the second tree, *Apsaravis* and *Gansus* form successive outgroups to Ornithurae. This clade forms a dichotomy with the *Yixianornis* + (*Songlingornis* + *Yanornis*) clade. Specimen FRDC-05-CM-021 and *Hongshanornis* together constitute a clade that falls outside this large dichotomy.

The largely incomplete nature of FRDC-05-CM-021 makes it difficult to resolve its phylogenetic position relative to other taxa, and support for the consensus tree is weak (see Supplementary Online Material). However, the placement of the new specimen within Ornithuromorpha, as suggested by the morphology of its furcula, is confirmed. *Gansus* is recovered as earlier diverging than in the analysis of You et al. (2006), where this taxon was hypothesized as a member of Ornithurae. The revised position of *Gansus* proposed here may reflect our incorporation of previously unavailable morphological information gleaned from newly prepared specimens of this genus, the inclusion of a greater diversity of basal ornithuromorph taxa in our analysis, or both.

Discussion

The recent surge in discovery of Early Cretaceous ornitho-thoracine fossils has resulted in an improved understanding of basal ornithuromorph sternal anatomy, since most recently-described specimens preserve this element (e.g., the holotypes of *Archaeorhynchus spathula*, *Hongshanornis longicresta*, *Jianchangornis microdonta*, *Longicrusavis houi*, *Songlingornis linghensis*, *Yanornis martini*, *Yixianornis grabaui*, and new specimens of *Gansus yumenensis*). As presently understood, the morphology of archaic ornithuromorph sterna is fairly conservative, with several taxa (*Gansus*, *Songlingornis*, *Yanornis*, *Yixianornis*) exhibiting caudal fenestrae and craniocaudally abbreviate lateral trabeculae. The sternum of FRDC-05-CM-021 represents one of the most distinctive departures from this morphology yet observed within basal Ornithuromorpha.

The revised phylogenetic position of the Early Cretaceous Chinese bird *Liaoningornis longidigitris* proposed here (Fig. 4) is a striking reflection of our increased knowledge of early ornithothoracine sternal morphology and diversity. At the time that the only known, incomplete *Liaoningornis* specimen was described (Hou 1997b), with the sternum as its best-preserved and only truly diagnostic element, just a few definitive Early Cretaceous ornithuromorph fossils had been discovered (e.g., the holotypes of *Ambiortus dementjevi* [Kurochkin 1982], *Chaoyangia beishanensis* [Hou and Zhang 1993], and *Gansus* [Hou and Liu 1984]), none of which included well-preserved sternal material, thus rendering meaningful morphological comparisons difficult. *Liaoningornis* was placed within Ornithurae (Hou 1997b), though the distribution of the character

states used to support this assignment (e.g., the presence of a sternal carina) is now known to extend beyond this clade.

If the position of Liaoningornis within Ornithurae, or even the more inclusive group Ornithuromorpha, were to be strongly supported, then the morphology of this genus would represent a significant divergence from that of other ornithuromorphs. Instead, the skeleton of Liaoningornis closely resembles that of the bizarre Spanish Early Cretaceous enantiornithine Eoalulavis hoyasi (Sanz et al. 1996) while simultaneously lacking clear ornithuromorph morphologies such as the presence of two cnemial crests or a well developed intercotylar eminence on the proximal tarsometatarsus. In our analysis (Fig. 4), *Eoalulavis* and *Liaoningornis* form a clade within Enantiornithes, supported by a single character state (char. 117: $2\rightarrow 3$) that reflects the similar morphology of the caudal half of the sternum in both genera. This position of Liaoningornis within Enantiornithes differs from those retrieved by previous studies, which also vary widely in the placement of this taxon. One analysis resolved Liaoningornis as a basal ornithuromorph (Zhou and Zhang 2006b), consistent with the original description of the taxon, while another postulated this genus as outside of Pygostylia (You et al. 2006). Nevertheless, the position recovered by the present study is currently the most strongly supported by empirical morphological comparisons with other birds. As demonstrated by Liaoningornis, when combined with detailed analyses of existing specimens, the discovery of additional Cretaceous ornithothoracine fossils such as FRDC-05-CM-021 can significantly affect systematic assessments of previouslydescribed taxa.

The phylogenetic positions of FRDC-05-CM-021 and Gansus emphasize the importance of the Xiagou Formation avifauna for deciphering the early evolution and diversification of Ornithuromorpha, and, ultimately, of the extant avian clade Neornithes. In the Jehol Group, representatives of Enantiornithes are both numerically and taxonomically dominant over their ornithuromorph counterparts. In contrast, ornithuromorph fossils from the Xiagou Formation greatly outnumber those of enantiornithines, suggesting that, in the Xiagou paleoecosystem, representatives of the former clade were more common than those of the latter. Until the discovery of FRDC-05-CM-021, however, it appeared that the taxonomic diversity of Xiagou enantiornithines was higher than that of sympatric ornithuromorphs, with probably two enantiornithine taxa (Lamanna et al. 2006b: 430; unpublished data) to only one ornithuromorph (Gansus) recorded. Because it pertains to a second Xiagou ornithuromorph taxon, the specimen described here tentatively suggests that enantiornithines and ornithuromorphs were of comparable diversity in the paleoecosystem of this unit. This, in turn, constitutes further evidence that this unit may record the initial stages of the eventual rise of ornithuromorphs to taxonomic and numerical dominance over enantiornithines (You et al. 2006).

Discoveries of additional specimens referable to the ornithuromorph taxon presently represented solely by FRDC-

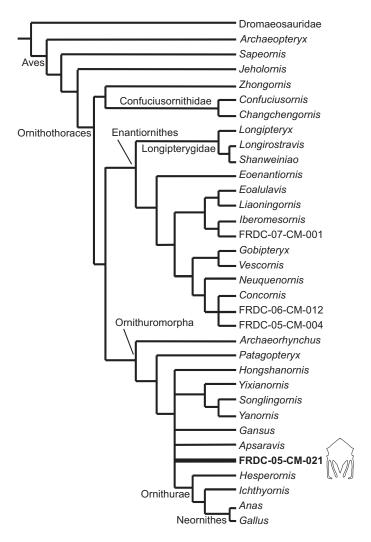


Fig. 4. Hypothesized phylogenetic position of Ornithuromorpha gen. et sp. indet. (FRDC-05-CM-021 [indicated by sternum]) from the Early Cretaceous of the Changma Basin, northwestern Gansu Province, China. Strict consensus of two most parsimonious trees of 592 steps (CI = 47; RCI = 47; RI = 67) recovered by cladistic analysis. FRDC-07-CM-001, FRDC-06-CM-012, and FRDC-05-CM-004 are as-yet undescribed enantiornithine fossils in the FRDC collection.

05-CM-021 would provide additional phylogenetic and ecomorphological information regarding the early evolution and diversification of Ornithuromorpha, and potentially the origins of Ornithurae. For instance, an important aspect of the paleobiology of Gansus is its presumed aquatic or semiaquatic lifestyle, which has been inferred from its prominent, proximally-projecting cnemial crest on the tibiotarsus, proximal position of the metatarsal II trochlea, and elongate, webbed pedal digits (You et al. 2006; Hinic-Frlog 2007). Coupled with the phylogenetic position of Gansus as an advanced non-ornithurine ornithuromorph or basal ornithurine, this was considered to support the hypothesis that Cretaceous ornithuromorphs may have been largely aquatic in habits, and that neornithines may have originated in water-based niches (You et al. 2006). Whether or not the taxon represented by FRDC-05-CM-021 possessed similar aquatic adaptations can only be determined by the discovery of more complete specimens, because no sternal or furcular characters have yet been determined to be indicative of an aquatic ecology. It is interesting to note, however, that sterna with short bodies and long trabeculae bordering deep incisures (closed in vivo by fibrous membranes) convergently occur in terrestrial, largely cursorial galliforms. Furthermore, a similar sternal morphology is also observed in the Mongolian Late Cretaceous enantiornithine Elsornis keni (Chiappe et al. 2006), a taxon hypothesized (based on its pectoral limb proportions) to have been terrestrial, and possibly flightless. This does not imply that such sternal morphology is present in all terrestrial birds (many other landbirds-excepting ratites—have more typical sternal morphologies), though the association of this morphology with reduced flight capabilities is noteworthy.

Acknowledgements

The authors contributed to the manuscript in the following ways: H-LY oversaw the preparation and curation of FRDC-05-CM-021, provided the remaining authors with access to the specimen and laboratory facilities, and edited the manuscript; JA led the anatomical study of the specimen, wrote the majority of the initial manuscript draft, and composed Figs. 2, 3, and Table 1; JKO conducted the phylogenetic analysis, wrote the corresponding text, Supplementary Online Material, and drafted Fig. 4; JDH extensively contributed to analysis of the specimen, edited the manuscript, provided the measurements of FRDC-05-CM-021 and CAGS-IG-04-CM-003 included in Table 1, and took the photograph for Fig. 2; MCL also extensively edited the manuscript, contributed to specimen analysis, and drafted the figure included in the Supplementary Online Material; and D-QL supervised the field effort in the Changma Basin that resulted in the discovery of the specimen. We thank the personnel of the Fossil Research and Development Center, Third Geology and Mineral Resources Exploration Academy, Gansu Provincial Bureau of Geo-Exploration and Mineral Development (Lanzhou, China) for discovering the specimen, and Yu-Qing Zhang (Institute of Geology of the Chinese Academy of Geological Sciences, Beijing, China) for preparation. This paper benefitted from technical reviews by Luis Chiappe (Dinosaur Institute of the Natural History Museum of Los Angeles County, Los Angeles, USA) and Gareth Dyke (University College Dublin, Dublin, Ireland). Funding was provided by grants from the Ministry of Science and Technology and the National Natural Science Foundation of China (40672007) to H-LY and Shu-An Ji, the Gansu Provincial Bureau of Geo-Exploration and Mineral Development to D-OL, Sinofossa Institute to MCL and JDH, the University of Pennsylvania Paleobiology Research Fund to JA, and The Dinosaur Institute of the Natural History Museum of Los Angeles County to JKO.

References

Baumel, J.J. and Witmer, L.M. 1993. Osteologia. *In*: J.J. Baumel, A.S. King, J.E. Breazile, H.E. Evans, and J.E. Vanden Berge (eds.), *Handbook of Avian Anatomy: Nomina Anatomica Avium*, 45–132. Nuttall Ornithological Club, Cambridge.

Bureau of Geology and Mineral Resources of Gansu Province. 1989. *Regional Geology of Gansu Province* [in Chinese with English summary]. 692 pp. Geological Publishing House, Beijing.

- Bureau of Geology and Mineral Resources of Gansu Province. 1997. *Stratigraphy (Lithostratigraphic) of Gansu Province* [in Chinese]. 314 pp. China University of Geosciences Press, Shanghai.
- Chang, M.-M., Chen, P.-J., Wang, Y.-Q., and Yang, Y. 2003. *The Jehol Biota*. 209 pp. Shanghai Scientific and Technical Publishers, Shanghai.
- Chiappe, L.M. 1996. Late Cretaceous birds of southern South America: anatomy and systematics of Enantiornithes and *Patagopteryx deferrariisi*. *Münchner Geowissenschaftliche Abhandlungen* 30: 203–244.
- Chiappe, L.M. 2002. Basal bird phylogeny: problems and solutions. *In*: L.M. Chiappe and L.M. Witmer (eds.), *Mesozoic Birds: Above the Heads of Dinosaurs*, 448–472. University of California Press, Berkeley.
- Chiappe, L.M. and Dyke, G.J. 2002. The Mesozoic radiation of birds. Annual Review of Ecology and Systematics 33: 91–124. http://dx.doi.org/10.1146/annurev.ecolsys.33.010802.150517
- Chiappe, L.M. and Dyke, G.J. 2006. The early evolutionary history of birds. *Journal of the Paleontological Society of Korea* 22: 133–151.
- Chiappe, L.M., Suzuki, S., Dyke, G.J., Watabe, M., Tsogtbaatar, K., and Barsbold, R. 2006. A new enantiornithine bird from the Late Cretaceous of the Gobi Desert. *Journal of Systematic Palaeontology* 5: 193–208. http://dx.doi.org/10.1017/S1477201906001969
- Clarke, J.A. 2004. Morphology, phylogenetic taxonomy, and systematics of Ichthyornis and Apatornis (Avialae: Ornithurae). Bulletin of the American Museum of Natural History 286: 1–179. http://dx.doi.org/10.1206/ 0003-0090(2004)286%3C0001:MPTASO%3E2.0.CO;2
- Clarke, J.A. and Norell, M.A. 2002. The morphology and phylogenetic position of Apsaravis ukhaana from the Late Cretaceous of Mongolia. American Museum Novitates 3387: 1–46. http://dx.doi.org/10.1206/0003-0082(2002)387%3C0001:TMAPPO%3E2.0.CO;2
- Clarke, J.A., Zhou, Z.-H., and Zhang, F.-C. 2006. Insight into the evolution of avian flight from a new clade of Early Cretaceous ornithurines from China and the morphology of *Yixianornis grabaui*. *Journal of Anatomy* 208: 287–308. http://dx.doi.org/10.1111/j.1469-7580.2006.00534.x
- Editorial Committee of Chinese Stratigraphic Standard: Cretaceous. 2000. Chinese Stratigraphic Standard: Cretaceous [in Chinese]. 124 pp. Geological Publishing House, Beijing.
- Goloboff, P. 1993. NONA: A Tree Searching Program. Program and documentation distributed by P. Goloboff, San Miguel de Tucumán, Argentina
- Gong, E.-P., Hou, L.-H., and Wang, L.-X. 2004. Enantiornithine bird with diapsidian skull and its dental development in the Early Cretaceous in Liaoning, China. Acta Geologica Sinica (English Edition) 78: 1–7.
- Harris, J.D., Lamanna, M.C., You, H.-L., Ji, S.-A., and Ji, Q. 2006a. A second enantiornithean (Aves: Ornithothoraces) wing from the Early Cretaceous Xiagou Formation near Changma, Gansu Province, People's Republic of China. *Canadian Journal of Earth Sciences* 43: 547–554. http://dx.doi.org/10.1139/E06-007
- Harris, J.D., You, H.-L., Ji, Q., and Lamanna, M.C. 2006b. New specimens of the ornithuran bird *Gansus yumenensis* from the Xiagou Formation (Lower Cretaceous) of Gansu Province, China. *Journal of Vertebrate Paleontology* 26 (Supplement to No. 3): 72A.
- Hinic-Frlog, S. 2007. Aquatic locomotion in basal Ornithurae and their transition from aquatic to terrestrial habitats. *Journal of Vertebrate Paleontology* 27 (Supplement to No. 3): 89A.
- Hou, L.-H. 1997a. Mesozoic Birds of China [in Chinese with English summary]. 221 pp. Feng-huang-ku, Taiwan.
- Hou, L.-H. 1997b. A carinate bird from the Upper Jurassic of western Liaoning, China. *Chinese Science Bulletin* 42: 413–417. http://dx.doi.org/10.1007/BF02884235
- Hou, L.-H. and Liu, Z. 1984. A new fossil bird from Lower Cretaceous of Gansu and early evolution of birds. *Scientia Sinica (Series B)* 27: 1296–1302.
- Hou, L. and Zhang, J. 1993. A new fossil bird from Lower Cretaceous of Liaoning [in Chinese with English summary]. *Vertebrata PalAsiatica* 31: 217–224.
- Huang, J., Ren, D., Sinitshenkova, N.D., and Shih, C. 2007. New genus and species of Hexagenitidae (Insecta: Ephemeroptera) from Yixian Formation, China. *Zootaxa* 1629: 39–50.

- Kurochkin, E.N. 1982. New order of birds from the Lower Cretaceous in Mongolia. *Paleontological Journal* 1982: 214–218.
- Lamanna, M.C., Li, D.-Q., You, H.-L., Ji, Q., and Harris, J.D. 2006a. An emerging fossil biota from the Early Cretaceous of northwestern China. *Journal of Vertebrate Paleontology* 26 (Supplement to No. 3): 88A.
- Lamanna, M.C., You, H.-L., Harris, J.D., Chiappe, L.M., Ji, S.-A., Lü, J.-C., and Ji, Q. 2006b. A partial skeleton of an enantiornithine bird from the Early Cretaceous of northwestern China. *Acta Palaeontologica Polonica* 51: 423–434.
- Lamanna, M.C., Li, D.-Q., Harris, J.D., Atterholt, J., and You, H.-L. 2009. Exceptionally-preserved Enantiornithes (Aves: Ornithothoraces) from the Early Cretaceous of northwestern China. *Journal of Vertebrate Paleontology* 29 (Supplement to No. 3): 131A.
- Li, H.-B. and Yang, J.-S. 2004. Evidence for Cretaceous uplift of the northern Qinghai-Tibetan plateau [in Chinese with English summary]. *Earth Science Frontiers* 11: 345–359.
- Linnaeus, C. 1758. Systema naturae per regna tria naturae, secundum classes, ordines, genera, species, cum characteribus, differentiis, synonymis, loci. Vol. 1: Regnum animale. Editio decima, reformata. 824 pp. Laurentii Salvii, Stockholm.
- Ma, F. 1993. *Late Mesozoic Fossil Fishes from the Jiuquan Basin of Gansu Province, China* [in Chinese with English summary]. 118 pp. Ocean Press, Beijing.
- Marsh, O.C. 1880. Odontornithes: a monograph on the extinct toothed birds of North America. *Professional Papers of the Engineer Department, US Army* 18: 1–201.
- Murray, A.M., You, H.-L., and Peng, C. 2010. A new Cretaceous osteoglossomorph fish from Gansu Province, China. *Journal of Vertebrate Paleontol*ogy 30: 322–332. http://dx.doi.org/10.1080/02724631003621961
- Norell, M.A. and Clarke, J.A. 2001. Fossil that fills a critical gap in avian evolution. *Nature* 409: 181–184. http://dx.doi.org/10.1038/35051563
- O'Connor, J.K., Wang, X.-R., Chiappe, L.M., Gao, C.-L., Meng, Q.-J., Cheng, X.-D., and Liu, J.-Y. 2009. Phylogenetic support for a specialized clade of Cretaceous enantiornithine birds with information from a new species. *Journal of Vertebrate Paleontology* 29: 188–204. http://dx.doi.org/10.1671/039.029.0121
- O'Connor, J.K., Chiappe, L.M., and Gao, K.-Q. 2010. A new ornithuromorph (Aves: Ornithothoraces) bird from the Jehol Group indicative of higher-level diversity. *Journal of Vertebrate Paleontology* 30: 311–321. http://dx.doi.org/10.1080/02724631003617498.
- Ogg, J.G., Ogg, G., and Gradstein, F.M. 2008. *The Concise Geologic Time Scale*. 184 pp. Cambridge University Press, Cambridge.
- Sanz, J.L., Chiappe, L.M., Pérez-Moreno, B.P., Buscalioni, A.D., Moratalla, J.J., Ortega, F., and Poyato-Ariza, F.J. 1996. An Early Cretaceous bird from Spain and its implications for the evolution of avian flight. *Nature* 382: 442–445. http://dx.doi.org/10.1038/382442a0
- Sanz, J.L., Pérez-Moreno, B.P., Chiappe, L.M., and Buscalioni, A.D. 2002. The birds from the Lower Cretaceous of Las Hoyas (Province of Cuenca, Spain). *In*: L.M. Chiappe and L.M. Witmer (eds.), *Mesozoic Birds: Above the Heads of Dinosaurs*, 209–229. University of California Press, Berkeley.
- Sereno, P.C. and Rao, C. 1992. Early evolution of avian flight and perching: new evidence from the Lower Cretaceous of China. *Science* 255: 845–848. http://dx.doi.org/10.1126/science.255.5046.845
- Sereno, P.C., Rao, C., and Li, J. 2002. Sinornis santensis (Aves: Enantiornithes) from the Early Cretaceous of northeastern China. In: L.M. Chiappe and L.M. Witmer (eds.), Mesozoic Birds: Above the Heads of Dinosaurs, 184–208. University of California Press, Berkeley.
- Suarez, M., Gonzalez, L., Ludvigson, G., and You, H.-L. 2008. Stable carbon isotope chemostratigraphy of the fossil bird-bearing Early Cretaceous Xiagou Formation in Changma Basin, Gansu Province, China. *Journal of Vertebrate Paleontology* 28 (Supplement to No. 3): 149A.
- Tang, F., Luo, Z.-X., Zhou, Z.-H., You, H.-L., Georgi, J.A., Tang, Z.-L., and Wang, X.-Z. 2001. Biostratigraphy and palaeoenvironment of the dinosaur-bearing sediments in Lower Cretaceous of Mazongshan area, Gansu Province, China. *Cretaceous Research* 22: 115–129. http://dx.doi.org/10.1006/cres.2000.0242

- You, H.-L., O'Connor, J., Chiappe, L.M., and Ji, Q. 2005. A new fossil bird from the Early Cretaceous of Gansu Province, northwestern China. *Historical Biology* 17: 7–14. http://dx.doi.org/10.1080/08912960500284851
- You, H.-L., Lamanna, M.C., Harris, J.D., Chiappe, L.M., O'Connor, J., Ji, S.-A., Lü, J.-C., Yuan, C.-X., Li, D.-Q., Zhang, X., Lacovara, K.J., Dodson, P., and Ji, Q. 2006. A nearly modern amphibious bird from the Early Cretaceous of northwestern China. *Science* 312: 1640–1643. http://dx.doi.org/10.1126/science.1126377
- Zhang, F.-C., Zhou, Z.-H., Hou, L.-H., and Gu, G. 2001. Early diversification of birds: evidence from a new opposite bird. *Chinese Science Bulletin* 46: 945–949. http://dx.doi.org/10.1007/BF02900473
- Zhang, F.-C., Ericson, P.G.P., and Zhou, Z.-H. 2004. Description of a new enantiornithine bird from the Early Cretaceous of Hebei, northern China. *Canadian Journal of Earth Sciences* 41: 1097–1107. http://dx.doi.org/10.1139/e04-055
- Zhou, Z.-H. and Zhang, F.-C. 2001. Two new ornithurine birds from the Early Cretaceous of western Liaoning, China. *Chinese Science Bulletin* 46: 1–7. http://dx.doi.org/10.1007/BF03184320
- Zhou, Z.-H. and Hou, L.-H. 2002. The discovery and study of Mesozoic birds in China. *In*: L.M. Chiappe and L.M. Witmer (eds.), *Mesozoic*

- *Birds: Above the Heads of Dinosaurs*, 160–183. University of California Press, Berkeley.
- Zhou, Z.-H. and Zhang, F.-C. 2005. Discovery of an ornithurine bird and its implication for Early Cretaceous avian radiation. *Proceedings of the National Academy of Sciences* 102: 18998–19002. http://dx.doi.org/10.1073/pnas.0507106102
- Zhou, Z.-H. and Zhang, F.-C. 2006a. Mesozoic birds of China—a synoptic review. Vertebrata PalAsiatica 44: 74–98.
- Zhou, Z.-H. and Zhang, F.-C. 2006b. A beaked basal ornithurine bird (Aves, Ornithurae) from the Lower Cretaceous of China. *Zoologica Scripta* 35: 363–373. http://dx.doi.org/10.1111/j.1463-6409.2006.00234.x
- Zhou, Z.-H., Clarke, J.A., and Zhang, F.-C. 2002. *Archaeoraptor*'s better half: the other component of this infamous fossil forgery is identified as a fish-eating bird. *Nature* 420: 285. http://dx.doi.org/10.1038/420285a
- Zhou, Z.-H., Clarke, J., Zhang, F.-C., and Wings, O. 2004. Gastroliths in *Yanornis*: an indication of the earliest radical diet-switching and gizzard plasticity in the lineage leading to living birds. *Naturwissenschaften* 91: 571–574. http://dx.doi.org/10.1007/s00114-004-0567-z
- Zhou, Z.-H., Zhang, F.-C., and Li, Z.-H. 2009. A new basal ornithurine bird (*Jianchangornis microdonta* gen. et sp. nov.) from the Lower Cretaceous of China. *Vertebrata PalAsiatica* 47: 299–310.