

This is a repository copy of *Predictors of depression relapse and recurrence after cognitive behavioural therapy: a systematic review and meta-analysis.* 

White Rose Research Online URL for this paper: http://eprints.whiterose.ac.uk/138413/

Version: Published Version

# Article:

Wojnarowski, C., Firth, N., Finegan, M. et al. (1 more author) (2019) Predictors of depression relapse and recurrence after cognitive behavioural therapy: a systematic review and meta-analysis. Behavioural and cognitive psychotherapy. ISSN 1352-4658

https://doi.org/10.1017/S1352465819000080

© 2019 British Association for Behavioural and Cognitive Psychotherapies. Reproduced in accordance with the publisher's self-archiving policy.

# Reuse

Items deposited in White Rose Research Online are protected by copyright, with all rights reserved unless indicated otherwise. They may be downloaded and/or printed for private study, or other acts as permitted by national copyright laws. The publisher or other rights holders may allow further reproduction and re-use of the full text version. This is indicated by the licence information on the White Rose Research Online record for the item.

# Takedown

If you consider content in White Rose Research Online to be in breach of UK law, please notify us by emailing eprints@whiterose.ac.uk including the URL of the record and the reason for the withdrawal request.



eprints@whiterose.ac.uk https://eprints.whiterose.ac.uk/

#### MAIN



# Predictors of depression relapse and recurrence after cognitive behavioural therapy: a systematic review and meta-analysis

Caroline Wojnarowski<sup>1,\*</sup>, Nick Firth<sup>2</sup>, Megan Finegan<sup>1</sup> and Jaime Delgadillo<sup>3</sup>

<sup>1</sup>Department of Psychology, University of Sheffield, Sheffield, UK, <sup>2</sup>School of Health and Related Research, University of Sheffield, Sheffield, UK and <sup>3</sup>Clinical Psychology Unit, Department of Psychology, University of Sheffield, Sheffield, UK \*Corresponding author. Email: caroline.wojnarowski@nhs.net

(Received 28 February 2018; revised 26 October 2018; accepted 06 November 2018)

#### Abstract

**Background:** Cognitive behavioural therapy (CBT) is an effective psychological treatment for major depressive disorder, although some patients experience a return of symptoms after finishing therapy. The ability to predict which individuals are more vulnerable to deterioration would allow for targeted interventions to prevent short-term relapse and longer-term recurrence.

**Aim:** This systematic review and meta-analysis aimed to identify factors associated with an increased risk of relapse and/or recurrence (RR) after CBT for depression.

**Method:** We reviewed 13 relevant papers, of which a small set of unique samples were eligible for meta-analysis (k = 5, N = 369). Twenty-six predictor variables were identified and grouped into seven categories: residual depressive symptoms; prior episodes of depression; cognitive reactivity; stressful life events; personality factors; clinical and diagnostic factors; demographics.

**Results:** Meta-analyses indicated that residual depressive symptoms (r = 0.34 [0.10, 0.54], p = .01) and prior episodes (r = 0.19 [0.07, 0.30], p = .002) were statistically significant predictors of RR, but cognitive reactivity was not (r = 0.18 [-0.02, 0.36], p = .08). Other variables lacked replicated findings. On average, 33.4% of patients experienced RR after CBT.

**Conclusions:** Patients with the above risk factors could be offered evidence-based continuation-phase interventions to enhance the longer-term effectiveness of CBT.

Keywords: cognitive behavioural therapy; CBT; depression; recurrence; relapse

# Introduction

Depression is one of the leading causes of disability worldwide (World Health Organisation, 2017). Its incidence is steadily rising on an annual basis with considerable personal costs to sufferers and economic costs to healthcare providers (McCrone *et al.*, 2008). Major depressive disorder (MDD) has been characterized as a refractory condition, with high rates of relapse and recurrence. Approximately 50% of individuals who recovered from their first episode of depression will have one or more further episodes within their lifetime, and this rises to 80% for individuals who have a history of two or more prior episodes (American Psychiatric Association, 2000a). Relapse is typically defined as a reappearance of an illness, after symptoms have remitted, but before full recovery has occurred. In contrast, recurrence refers to a new episode of the illness after full recovery has occurred. A number of operational definitions of depression relapse and recurrence have been proposed by different authors (Möller *et al.*, 2011). Some have defined recovery as the full remission of symptoms for a period of 4 months (Rush *et al.*, 2006), but others propose 6 months (Frank *et al.*, 1991) or even 12 months (Reimherr *et al.*, 1998). According to contemporary guidelines

(Bockting *et al.*, 2015), *relapse* is defined as the return of major depressive symptoms within 12 months after initial *remission* of symptoms to a sub-clinical level. *Recurrence* denotes the onset of a new episode of major depression, after a period of *recovery* (12 months of sustained remission of symptoms). In this paper, the authors will be referring to both definitions as RR (relapse and/or recurrence), as the evidence base focuses on both as predicted outcomes, using a variety of definitions of each and therefore preventing clear delineation.

Cognitive behavioural therapy (CBT) is an increasingly available and effective psychological intervention, recommended as a first-line treatment in clinical guidelines for the management of depression (American Psychiatric Association, 2000b; National Institute for Health and Care Excellence, 2010). Research suggests that CBT successfully treats the acute symptoms of depression, whilst costing less than pharmacotherapy or combined psychological and pharmacological treatment (Antonuccio et al., 1997). Furthermore, CBT has a lasting effect in comparison with discontinued pharmacotherapy (Hollon et al., 2005) and therefore it has been found to reduce the risk of short-term RR (Cuijpers *et al.*, 2013a). However, some patients are prone to RR after CBT as described in a review by Paykel (2007), where rates between studies ranged from 10 to 49%. This variability may be due to individual differences, or variability in the quality (e.g. competence and fidelity of treatment delivery) or intensity (e.g. duration) of treatment. Continuation-phase interventions have also been developed to maximize the long-term benefits of therapy; these are typically delivered once initial remission of symptoms is observed after the end of the *acute-phase* of treatment. Examples include continuation-phase CBT and mindfulness-based cognitive therapy (MBCT), which have been found to reduce the risk of RR (Beshai et al., 2011; Cuijpers et al., 2013b). However, even with continuation-phase CBT or MBCT, at least 29% of cases experience a relapse within a year or so (Piet and Hougaard, 2011; Scott et al., 2003). Therefore, it is clear that identifying individuals at higher risk of RR is an important challenge, as enduring depression symptoms may require further treatment and continue to incur personal, financial and societal costs.

There is a breadth of research suggesting that demographic and clinical variables are associated with depressive RR after treatments including pharmacotherapy, interpersonal psychotherapy, MBCT and CBT. These include biological factors (Lok *et al.*, 2012, 2013), cognitive factors (Elgersma *et al.*, 2013), stress (Beshai *et al.*, 2011; Teasdale *et al.*, 2000), family history of psychopathology (Burcusa and Iacono, 2007), and personality features (Alnaes and Torgersen, 1997). It has been suggested that the most robust predictors of depressive RR are the number of prior episodes of depression, and the presence of residual depressive symptoms at the end of treatment (Burcusa and Iacono, 2007; Keller *et al.*, 1983; Kessing *et al.*, 2004; Mueller *et al.*, 1999). Previous reviews have synthesized evidence on predictors of RR after various treatments for depression (e.g. Bockting *et al.*, 2015; Paykel, 2007), but no reviews to date have focused specifically on predictors of RR after CBT using systematic review or meta-analytic methods.

There are a number of reasons to focus on the CBT literature. First, as outlined above, CBT has more enduring effects compared with pharmacotherapy. It is therefore plausible that CBT works through different mechanisms, and may thus have specific moderators of long-term effects. Second, CBT is becoming increasingly available in many countries as a first-line treatment, which raises the need to understand how its durability can be maintained or enhanced. Third, there is now a critical mass of CBT-oriented research with longitudinal designs, and where treatments are well described and standardized, thus potentially enabling the identification of significant RR predictors. On this basis, we aimed to conduct a systematic review and meta-analysis. We focused on studies that examined predictors of RR in adult patients who completed acute-phase CBT for major depression, delivered without continuation-phase interventions.

## Method

### Study protocol

The systematic review protocol was registered and published in the International Prospective Register of Systematic Reviews (PROSPERO) ahead of conducting the review (protocol ID: PROSPERO 2017:CRD42017057747).

#### Eligibility criteria

Studies were included if they (1) had an adult (18+) sample of participants who were diagnosed with unipolar major depressive disorder using diagnostic interviews and/or validated depression case-finding measures, (2) analysed a sample that had completed a course of acute-phase CBT without continuation-phase interventions such as MBCT or continuation-CBT, (3) were published in peer-reviewed journals, (4) were written in the English language, (5) were part of a randomized controlled trial (RCT) or longitudinal cohort study, (6) included a follow-up period of at least 6 months, and (7) investigated one or more variables as a predictor of RR.

#### Search strategy

The search strategy was developed using best practice guidelines (Centre for Reviews and Dissemination, 2009). Four databases (Web of Science, PubMed, PsycINFO, Scopus) were searched for relevant articles published between January 1990 and March 2017, using variations of the key words 'depression', 'cognitive behaviour therapy', 'relapse' and 'predict'.

## Selection of articles

The search strategy returned 275 unique titles and abstracts, which were screened for eligibility. Hand searching was also conducted using the reference lists from previous reviews and included studies. Further to this, the corresponding authors of eligible articles were contacted and given 4 weeks to recommend relevant articles. This generated 38 new articles, of which only one met the above eligibility criteria for review. The most common reasons for exclusion during screening were: populations of adolescents/children; psychological problems other than depression (e.g. bulimia, psychosis); treatments other than CBT; or the studies did not quantify or report RR rates. Fifty-nine full-text articles were then assessed for eligibility independently by two reviewers; any disagreements were discussed and resolved by consensus. Thirteen articles were identified as eligible for inclusion in the review. Figure 1 shows the PRISMA diagram (Moher *et al.*, 2009) for the systematic selection of articles.

#### Quality assessment

Eligible papers were independently assessed for risk of bias by two reviewers, using the Cochrane Collaboration tool for assessing risk of bias for controlled trials (Higgins *et al.*, 2011) and the quality assessment tool for observational and cohort studies (U.S. Department of Health and Human Services, 2014). There were no disagreements in results between the two independent reviewers.

### Data extraction and synthesis

Data were extracted and tabulated using the Cochrane Collaboration Data Collection form (Higgins and Green, 2011). Two reviewers extracted the data independently. A statistical synthesis of quantitative data was performed using random effects meta-analysis. In line with standard

#### **PRISMA Flow Diagram**

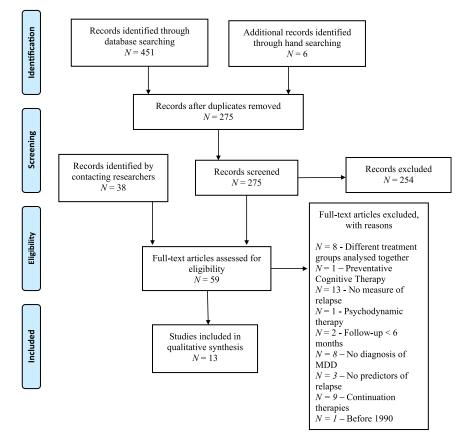


Figure 1. PRISMA diagram presenting search results and article selection procedure.

recommendations (Borenstein *et al.*, 2009; Valentine *et al.*, 2010), meta-analysis was restricted to predictors that were examined across two or more studies, and where relevant significance tests were reported. To aid interpretation, we transformed relevant inferential statistics (e.g. odds ratios, chi-squared tests, *t*-tests, etc.) into correlation coefficients (*r*) to attain standardization and to enable meta-analysis (Borenstein *et al.*, 2009). Heterogeneity was examined using the Q and I<sup>2</sup> statistics (Higgins *et al.*, 2003). Potential publication bias was examined using regression and rank-correlation tests for funnel plot asymmetry. Additionally, the Fail-safe N calculation was performed using Rosenthal's method (Orwin, 1983). The small number of studies ( $\leq$ 5) entered into meta-analysis precluded more detailed sub-group or moderator analyses.

It was not possible to apply meta-analytic methods for numerous potential variables due to under-reporting of statistical information or lack of replication in multiple studies. We therefore present a detailed narrative synthesis of the results across studies, in order to assess the evidence concerning variables that were not examined through meta-analysis.

#### Results

## Study characteristics

Of the 13 studies eligible for inclusion, nine were RCTs and four were longitudinal cohort studies. Across these studies, age ranged between 18 and 70 years, with a higher proportion of female participants. Studies were conducted in the USA, Canada and the Netherlands. Most used a combination of diagnostic interviews and screening tools to determine a depression diagnosis; however, four studies only used diagnostic interviews. The total pooled sample size across included studies was 1219.

Follow-up duration ranged from 12 months to 48 months, with a mean follow-up duration of 20 months. Differences in follow-up duration could potentially influence results, as studies with a 12-month follow-up may show lower rates of RR than those with a 36-month follow-up. However, after conducting a Pearson's correlation between RR rates and follow-up duration, we found no significant association (r = 0.46, p = 0.16). An important discrepancy is that no single or consistent cut-off was used across studies to demarcate relapse and recurrence events. As shown in Table 1, the cut-off period (from the time of remission of symptoms) to define 'relapse' events varied from 4 up to 24 months across different studies, thus blurring the boundaries between these clinical phenomena. As previously discussed, for this reason we refer only to predictors of RR (relapse and/or recurrence) events, as it is not possible to parse these clinical phenomena across studies.

The most common statistical technique used to examine potential predictors was a Cox proportional hazards regression and survival analysis (Cox and Oakes, 1984), which investigates the effect of several variables on the time to RR. The studies that used this technique collected measures of depression symptoms and/or diagnosis over the follow-up period either monthly, bi-monthly or quarterly (see Table 1). Eleven of the selected studies used this technique (Chopra *et al.*, 2008; Evans *et al.*, 1992; Fresco *et al.*, 2007; Forand and DeRubeis, 2013; Gollan *et al.*, 2006; Harkness *et al.*, 2012, 2014; Quiring *et al.*, 2002; Segal *et al.*, 2006; Thase *et al.*, 1992, 1996). Kaplan-Meier survival analysis was also used alongside a Cox proportional hazards regression in one study (Chopra *et al.*, 2008). A point bi-serial correlation was conducted as the main analysis by Harkness *et al.* (2014) and a logistic regression was conducted by Wigman *et al.* (2014) and Segal *et al.* (1999). The samples used in Chopra *et al.* (2008) and Fresco *et al.* (2007) were derived from the study by Segal *et al.* (2006). Therefore, data from one sample was used in different analyses resulting in three separate sets of results.

Eight studies used a combined analysis of treatments, where differences in RR were compared between treatment groups, and if the difference was non-significant they were grouped together for the investigation of predictors of RR (Chopra *et al.*, 2008; Evans *et al.*, 1992; Gollan *et al.*, 2006; Harkness *et al.*, 2012, 2014; Segal *et al.*, 1999, 2006; Wigman *et al.*, 2014). Overall, studies that analysed RR after CBT alone reported a mean RR rate of 29.1%, and studies that grouped different treatments together (e.g. CBT with pharmacotherapy; CBT with behavioural activation; CBT with interpersonal therapy and pharmacotherapy) reported a mean RR rate of 28.6%. For clarity, Table 1 presents the total sample sizes for each study (including combined treatments in some studies) and separately presents the RR rates that are specific to the CBT treatment groups where this was reported. Meta-analyses reported below present specific sample sizes for the number of cases (sometimes sub-samples from a wider study) that were followed-up to track RR.

### Quality assessment of controlled trials

#### Sequence generation

Most of the studies did not provide sufficient information to assess whether there was a risk of bias due to randomization. Most studies lacked a detailed description of the randomization procedures.

## Table 1. Study characteristics

Study	<i>N</i> subjects	Study of relapse or recurrence	Relapse cut-off	N (%) CBT subjects relapsed	Age	Depression measure	Follow-up					Survival or	
							Length of follow-up	Time points	N predictors	21	Comparison	completer	Risk of bias
Chopra <i>et al.</i> (2008)	55	Relapse	<18 m of remission	(50.9)*	38.8 ( <i>M</i> )	DSM-IV	18 months	-	3	RCT	ADM	Completer	None
Evans <i>et al.</i> (1992)	44	Relapse	<24 m of remission	2/10 (20)	18-62	RDC; BDI 20+; HRSD 14+	24 months	Monthly	48	RCT	ADM	Survival	Authors as therapists
Forand and DeRubeis (2013)	60	Relapse	<12 m of remission	(31.4)	18-70	DSM-IV; HRSD 20+	12 m	-	3	RCT	ADM	Completer	Authors as therapist
Fresco <i>et al.</i> (2007)	237	Relapse	<18 m of remission	-	37 ( <i>M</i> )	DSM-IV; HRSD; BDI-II	18 months	-	2	RCT	ADM	Survival	None
Gollan <i>et al.</i> (2006)	151	Relapse	<24 m of remission	(48.6)	21-60	DSM-III-R; BDI; HRSD	24 months	Every 6 months	6	RCT	BA/BATM	Completer	None
Harkness et al. (2012)	94	Both	<4 m of remission	(18)*	18-60	DSM-IV; HRSD	12 months	Monthly	1	RCT	IPT	Completer	None
Harkness et al. (2014)	108	Both	<4 m of remission	2/22(9)	18-60	DSM-IV; HRSD	12 months	Monthly	3	RCT	ADM/IPT	Survival	None
Quiring et al. (2002)	60	Relapse	<24 m of remission	12/41 (29.3)	20-60	DSM-III-R; RDC	24 months	Quarterly	1	LCS	N/A	Survival	None
Segal <i>et al.</i> (1999)	54	Relapse	<6 m of remission	3/10(30)	18-65	RDC; HRSD; BDI	13–48 months	-	1	LCS	ADM	Survival	None
Segal <i>et al.</i> (2006)	99	Relapse	<18 m of remission	23/59 (39)	18-65	DSM-IV	18 months	Bi-monthly	2	RCT	ADM	Survival	None
Thase <i>et al.</i> (1992)	50	Relapse	<12 m of remission	16/50 (32)	37.3 ( <i>M</i> )	DSM-III-R; HRSD	12 months	Quarterly	5	LCS	n/a	Survival	None
Thase <i>et al.</i> (1996)	91	Relapse	<6 m of remission	16/71 (23)	38.4 ( <i>M</i> )	DSM-III-R; HRSD	36 months	Quarterly then 12, 18, 24, 30, 36 months	3	RCT	n/a	Both	None
Wigman <i>et al.</i> (2014)	116	Relapse	Range of 2–12 m between time points	(17)*	20-63	DSM-IV	24 months	2, 4, 6, 12, 24 months	2	LCS	ADM/IPT	Completer	Sequence generation and allocation concealment/ blinding

*M*, mean; HRSD, Hamilton Rating Scale for Depression) (Hamilton, 1960); DSM, Diagnostic and Statistics Manual of Mental Disorders; RDC, Research Diagnostic Criteria (Spitzer *et al.*, 1985); BDI, Beck's Depression Inventory (Beck *et al.*, 1961); MDD, major depressive disorder; –, information not available; RCT, randomized controlled trial; LCS, longitudinal cohort study; ADM, anti-depressant medication; BA, behavioural activation; BATM, behavioural activation with automatic thoughts modification; IPT, interpersonal psychotherapy; n/a, not applicable; \*this % is from a combined CBT/medication sample as the study did not report CBT-specific relapse rates.

#### Allocation concealment and blinding

Due to the nature of the studies included in this review, there is a high risk of bias towards concealment as participants would be aware if they were receiving CBT or pharmacotherapy, as would the therapist(s) administering the treatment. Six of the studies do not provide enough information on the blinding of researchers collecting data, but three studies used research assistants who were blind to the participant's condition when collecting data (Evans *et al.*, 1992; Harkness *et al.*, 2012, 2014).

#### Incomplete outcome data

As is common in longitudinal studies, there were high rates of attrition. Most of the studies addressed attrition by either conducting completer analyses (Evans *et al.*, 1992; Gollan *et al.*, 2006; Harkness *et al.*, 2014; Thase *et al.*, 1996), conducting multiple imputation (Harkness *et al.*, 2012), or interpolating their data (Forand and DeRubeis, 2013). Three studies do not provide enough information on how they dealt with missing data (Chopra *et al.*, 2008; Fresco *et al.*, 2007; Segal *et al.*, 2006).

#### Selective reporting

There is little evidence of selective reporting within six of the included studies, with the remaining three showing a low risk of selective reporting as evidenced by published protocols (Chopra *et al.*, 2008), clear explanations for missing analyses (Forand and DeRubeis, 2013) and stating hypotheses before treatment began (Harkness *et al.*, 2012).

#### Other sources of bias

Concerns for other sources of bias come from two studies. In Evans *et al.* (1992) and Forand and DeRubeis (2013), the authors of the paper are also the therapists within the study, potentially leading to researcher allegiance effects. Although it may be coincidental, Evans *et al.* (1992) also shows one of the lowest rates of RR among the studies.

## Quality assessment for observational studies

All four observational studies (Quiring *et al.*, 2002; Thase *et al.*, 1992; Segal *et al.*, 1999; Wigman *et al.*, 2014) were rated as being of good quality by the two reviewers.

## Rates of RR

The reported rates of depressive RR varied between studies, ranging from 18.5 to 46.5% after acute-phase CBT. There was an average of 33.4% events within a maximum follow-up period of 36 months.

# **Predictors of RR**

Studies included in this review investigated 62 variables as potential predictors of relapse. Only four variables were consistently assessed as potential predictors of RR in more than one study (residual depressive symptoms, prior episodes, cognitive reactivity, marital status). It is possible that some studies examined a broader range of predictors that were not published in their final report. Clinical variables (e.g. residual depressive symptoms, prior number of depression episodes) tended to be studied more often than demographic variables (e.g. age, gender, etc.). We reviewed all identified (significant and non-significant) predictors, grouped into seven categories: residual depressive symptoms; prior episodes of depression; cognitive reactivity; stressful life events; personality factors; clinical and diagnostic factors; demographics. Most of the results are described

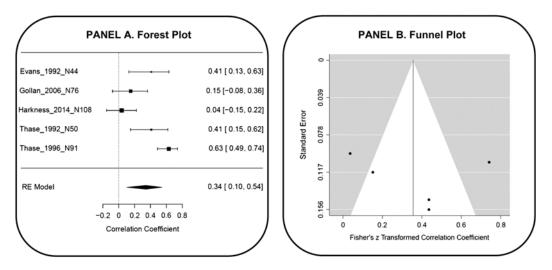


Figure 2. Random effects meta-analysis: correlations between residual depression and relapse/recurrence.

in narrative form, as data in the primary studies did not allow for a quantitative synthesis. Meta-analyses are presented only for those variables that were examined in more than one study, and where sufficient quantitative data were available.

### Residual depressive symptoms

Five studies examined residual depressive symptoms (e.g. measured using the Beck Depression Inventory; Beck *et al.*, 1961, or Hamilton Rating Scale for Depression; Hamilton, 1960) at the end of the acute phase of treatment as a predictor of RR. Four reported statistically significant results (Evans *et al.*, 1992; Harkness *et al.*, 2014; Thase *et al.*, 1992, 1996) and one reported non-significant results (Gollan *et al.*, 2006). Meta-analysis results for these studies are displayed in Fig. 2. The pooled effect was statistically significant, denoting a moderate correlation between residual depressive symptoms and RR; r = 0.34 (95% CI 0.10, 0.54), p = .01. There was evidence of considerable heterogeneity; Q = 27.27, d.f. = 4, p < 0.0001; I<sup>2</sup> = 85.3% (95% CI 67.6, 93.4). The regression (t = 0.4729, d.f. = 3, p = 0.67) and rank correlation tests (Kendall's tau = 0.2000, p = 0.82) for funnel plot asymmetry were not statistically significant, indicating no evidence of likely publication bias. According to the fail-safe N, 72 null studies would be needed to overturn this meta-analytic result.

# Prior episodes of depression

Five studies examined prior depression episodes or treatments as a predictor of RR. Four reported statistically significant results (Evans *et al.*, 1992; Chopra *et al.*, 2008; Segal *et al.*, 2006; Thase *et al.*, 1996) and one reported non-significant results (Thase *et al.*, 1992). Meta-analysis results for these studies are displayed in Fig. 3, which excludes the study by Chopra *et al.* (2008) as it is derived from the sample reported by Segal *et al.* (2006). The pooled effect was statistically significant, denoting a small correlation between prior depression episodes and RR; r = 0.19 (0.07, 0.30), p = .002. There was no significant evidence of heterogeneity; Q =2.64, d.f. = 3, p = 0.45; I<sup>2</sup> = 0.0% (95% CI 0.0, 82.6). The regression (t = -0.8810, d.f. = 2, p = 0.47) and rank correlation tests (Kendall's tau = -0.33, p = 0.75) for funnel plot asymmetry were not statistically significant and the fail-safe N was 9.

## Cognitive reactivity

Seven studies examined responses to the Dysfunctional Attitudes Scale (DAS; Weissman, 1979) as a predictor of RR. Six studies examined DAS scores as a measure of 'cognitive reactivity', following

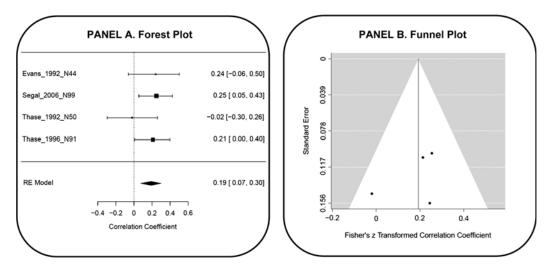


Figure 3. Random effects meta-analysis: correlations between prior depression episodes and relapse/recurrence.

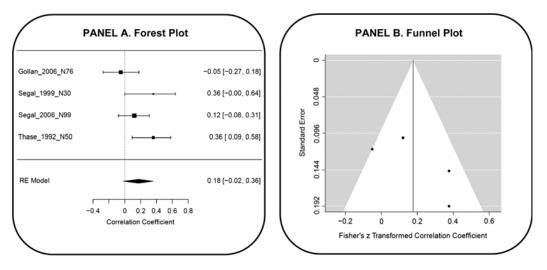


Figure 4. Random effects meta-analysis: correlations between cognitive reactivity and relapse/recurrence.

mood provocation at the end of treatment (Chopra *et al.*, 2008; Fresco *et al.*, 2007; Gollan *et al.*, 2006; Segal *et al.*, 1999, 2006; Thase *et al.*, 1992). However, two of these (Chopra *et al.*, 2008; Fresco *et al.*, 2007) were secondary analyses using the sample from Segal *et al.* (2006) and were therefore excluded from meta-analysis. One further study (Evans *et al.*, 1992) was excluded from meta-analysis as it measured DAS before treatment and did not report relevant statistics; this study did not find pre-treatment DAS to predict RR. Meta-analysis results for the four included studies are displayed in Fig. 4. The pooled effect was not statistically significant; r = 0.18 (-0.02, 0.36), p = .08. There was no significant evidence of heterogeneity; Q = 6.81, d.f. = 3, p = 0.08;  $I^2 = 56.0\%$  (95% CI 0.0, 85.4). The regression (t = 1.40, d.f. = 2, p = 0.30) and rank correlation tests (Kendall's tau = 0.33, p = 0.75) for funnel plot asymmetry were not statistically significant and the fail-safe N was 7.

#### Stressful life events

Participants who reported suffering from childhood maltreatment assessed using the Childhood Experience of Care and Abuse questionnaire (Bifulco *et al.*, 1994) were significantly more likely to experience depressive RR with an OR of 2.89 (Harkness *et al.*, 2012). In addition, experiencing a higher total number of dependent chronic stressors (OR = 1.34) (Harkness *et al.*, 2014) and experiencing a severe independent life event post-treatment also predicted greater risk of RR (OR = 1.03) (Harkness *et al.*, 2014); both of these predictors were measured on the Life Events and Difficulties Schedule (LEDS).

#### Personality factors

Greater neuroticism scores on the Eysenck Personality Inventory – Neuroticism and Extroversion Scales (Eysenck, 1968) and greater scores of hopelessness on the Hopelessness Scale (Beck *et al.*, 1974) also significantly predicted RR (Evans *et al.*, 1992). A dependent personality style on the Millon Clinical Multiaxial Inventory-II (Millon, 1987) and scoring low on the Pleasant Events Schedule (PES) (MacPhillamy and Lewisohm, 1982) representing low perceived pleasure post-treatment also predicted RR (Gollan *et al.*, 2006). Attributional style was not found to be significantly associated with risk of RR (Evans *et al.*, 1992; Gollan *et al.*, 2006).

## Other clinical and diagnostic factors

Quiring *et al.* (2002) found that as time to treatment entry (time between the onset of depressive symptoms and the time when treatment begins) increased, time taken to RR also significantly increased. A slower decrease in symptom scores (i.e. a longer time to treatment response) also significantly predicted a higher chance of RR (Thase *et al.*, 1992). High levels of intake anxiety (pre-treatment) on the Beck Anxiety Inventory (BAI; Beck *et al.*, 1988) predicted a shorter time to RR after completing treatment (OR = 1.08), but post-treatment anxiety levels did not predict RR (Forand and DeRubeis, 2013). Participants that presented symptoms of a sub-clinical psychotic experience measured by the Community Assessment of Psychic Experiences (CAPE; Brenner *et al.*, 2007) and sub-threshold bipolar symptoms measured on the Mood Disorders Questionnaire (MDQ) (Hirschfeld *et al.*, 2000) were also found to be significantly more prone to RR with odds ratios of 3.85 and 1.16, respectively (Wigman *et al.*, 2014).

Chopra *et al.* (2008) found that levels of cortisol post-treatment interacted with patients' number of prior episodes. Patients with high cortisol levels had similar rates of RR regardless of prior episodes, but patients with low cortisol levels with two or fewer prior episodes tended to have lower rates of RR.

Non-significant diagnostic and clinical history features included: age at onset of disorder; duration of current episode; insidiousness of onset; presence of precipitant; previous treatment with tricyclics; history of hospitalization; suicidal ideation; history of suicide attempts; history of alcoholism; history of substance abuse; Research Diagnostic Criteria (RDC) depressive sub-type; double depression; family history of depression; general level of functioning; biological functions (Evans *et al.*, 1992); and abnormal sleep patterns (Thase *et al.*, 1996).

#### **Demographics**

Thase *et al.* (1992) found that unmarried participants were more likely to experience RR; however, Evans *et al.* (1992) did not find marital status to be a significant predictor. Other demographic characteristics that were not associated with RR included age, gender, race, employment status, education, socioeconomic status, and intelligence (Evans *et al.*, 1992).

## Discussion

This study presents the first systematic review and quantitative synthesis of the literature on predictors of RR (relapse and/or recurrence) after CBT for depression. We specifically chose to review studies that investigated typical acute-phase CBT, which does not usually include intensive or lengthy continuation-phase interventions (e.g. MBCT). In the following section, we discuss key findings, limitations and recommendations for future research.

Several significant predictors were identified across studies; however, the majority were only tested in single studies and lacked replicated findings. This was particularly the case for most personality factors, demographics, stressful life events, and clinical and diagnostic factors. Three variables, however, were examined across multiple studies that reported sufficient data to enable meta-analysis. Residual depressive symptoms and prior episodes have been previously cited as the most robust predictors of depressive RR (Burcusa and Iacono, 2007; Keller et al., 1983; Kessing et al., 2004; Mueller et al., 1999). Our meta-analytic results indicated statistically significant and moderate correlations (r = 0.34 and r = 0.19) between each of these variables and the risk of RR. Furthermore, we found no evidence of potential publication bias, and the failsafe N calculations for each of these predictors (72 and 9) indicated that numerous studies with null findings would be needed to overturn these results. Indices of heterogeneity were high  $(I^2 = 85.3\%)$  for residual depressive symptoms but not for prior episodes ( $I^2 = 0\%$ ). Given that both meta-analyses included common studies, the considerable difference in heterogeneity may be related to the way in which residual depressive symptoms were classified across studies (as opposed to other sources of variability present in the second meta-analysis, such as follow-up duration, diagnostic methods, study design).

A third commonly cited predictor of depressive RR is cognitive reactivity as measured by the DAS following a mood induction procedure (Segal *et al.*, 1999, 2006). Several commentaries refer to this as an established fact (e.g. see Kuyken *et al.*, 2007; Dimidjian *et al.*, 2010), often citing one or two seminal papers with significant findings. Our meta-analysis does not support this assertion, as the pooled correlation between cognitive reactivity and RR was not significant, and there was no evidence of significant heterogeneity in the sample of included studies. This fits with emerging studies that suggest that *mood reactivity* may be more relevant than cognitive reactivity in the prediction of RR (Lethbridge and Allen, 2008; Rucci *et al.*, 2011; van Rijsbergen *et al.*, 2013). It is possible that the mood induction task itself enables the identification of cases at high risk of RR, but the risk signals (e.g. high sensitivity to daily stressors, delayed return to euthymic mood) may be sub-optimally indexed by the DAS measure.

#### Limitations

A number of limitations are worth considering in relation to the primary studies, and also the present systematic review methods. As shown in Table 1, at least half of the reviewed studies applied arbitrary or unconventional operational definitions of relapse, which made it impossible to clearly disentangle predictors of relapse versus recurrence events.

A major limitation concerns statistical power. The small sample sizes across most of these studies means that they were highly likely to be underpowered to detect significant factors that may have a small to moderate effect on the risk of RR. For example, according to Cohen's sample size estimation criteria (Cohen, 1992), a simple comparison of means (between cases that RR and those who do not) in a continuous predictor using ANOVA would require at least 26 RR cases to detect a large effect size with 80% power, and thus an overall sample of 85 if we assume a RR base rate of 30%. Using these criteria, 212 participants (64 RR cases) would be necessary to detect a medium effect size and 1310 participants (393 RR cases) to detect a small effect size. The largest number of subjects that experienced a RR event in the reviewed studies was 40 (Gollan *et al.*, 2006), whilst the mean was only 19. We therefore conclude that not even the largest of these

studies was sufficiently powered to detect a medium effect size, and the fact that many studies analysed multiple variables further reduces our confidence in their suitability to reliably detect significant predictors of RR. In this context, meta-analyses are especially important to weigh up the findings and uncertainty across multiple small studies. As argued by Borenstein *et al.* (2009), conclusions drawn from small meta-analyses including two (or more) studies are preferable to the idiosyncratic interpretations that people may be more likely to make when reading the results of studies that are not quantitatively pooled and synthesized. Furthermore, over half of the reviewed studies only reported significant results – there was no mention of variables that were non-significant predictors of RR in most of the studies. This potentially indicates increased risk of selective reporting.

The present review had several strengths including the pre-registration of the study protocol; searches across multiple databases, reference lists and direct requisition to corresponding authors; double rating of included studies; and quantitative meta-analyses of available data. However, this review was limited by the exclusions imposed on grey literature, publications in languages other than English, studies in children and young people, and studies which included a continuation-phase procedure or intervention. Furthermore, the small number of included studies did not allow further sub-group and moderator analyses.

#### Future research

Many studies that were deemed ineligible for this review were well-designed controlled trials with adequate longitudinal follow-up periods; however, these did not quantify RR events or rates at follow-up. Typically, trials of CBT tend to analyse follow-up outcomes using continuous outcome measures (e.g. mean depression severity ratings aggregated at a group-level), which mask RR rates and make it difficult to assess individual differences in long-term remission. It is advisable for future trials to report RR rates following conventional definitions to aid comparability. We recommend that a statistically reliable and clinically significant deterioration in depression symptoms should be classed as a relapse if it occurs within 12 months after the end of the acute phase of treatment, and classed as a recurrence if it occurs after 12 months (see Bockting *et al.*, 2015; Delgadillo *et al.*, 2018).

It is clear that there is a need for further research in this area, testing plausible predictors in studies that are designed using stringent *a priori* sample size calculations that would enable the detection of small to medium effect sizes (as evidenced in our meta-analyses) and expecting a typical base rate (30%) of RR events. Personality factors (e.g. neuroticism, hopelessness, perceived pleasure) predicted RR most frequently in the included studies, albeit in single studies. Thus, an implication for future research would be to investigate the extent to which such personality factors can be replicated as reliable markers of depressive RR following CBT.

Furthermore, detailed investigations of the mood reactivity hypothesis could be fruitful, for example including self-reported mood, cortisol levels, and brain imaging data after negative mood inductions as potential predictors of RR events. It is plausible that mood reactivity may interact with the presence, chronicity, perceived intensity or control of stressful life events to predict RR (Harkness *et al.*, 2014). Alternatively, it may be that the presence of residual depressive symptoms and prior episodes are broadly indicative of a *kindling effect*, whereby successive depressive episodes are triggered by progressively milder stressors irrespective of their intensity or controllability (Monroe and Harkness, 2005). People with certain risk factors (e.g. early childhood adversity, trait neuroticism) may become highly sensitive to multiple stressors over time. They may therefore show elevated (residual) symptoms after therapy that become intensified with stressful events, thus precipitating a cycle of recurrence that in turn undermines their sense of hope and self-efficacy. Future longitudinal cohort studies could test these assumptions empirically by collecting data on potential predisposing (e.g. personality, trauma history), prognostic (e.g. prior episodes, residual

symptoms after CBT, mood reactivity markers), activating (e.g. stressful life events) and mediating (e.g. self-efficacy, emotion regulation skills, delayed return to euthymic mood) variables.

#### **Clinical implications**

It is clear that depression is a highly refractory condition, with approximately one-third of patients having a clinically significant deterioration of symptoms after CBT. Accordingly, dedicating time to developing a comprehensive RR prevention blueprint and offering post-treatment booster sessions for at least 6 months is indicated as part of routine practice. Studies using monthly post-treatment tracking of symptoms show that the majority (78%) of clinically significant deterioration events occur within the first 6 months after therapy, so this is a critical period to monitor response to psychological care (Delgadillo et al., 2018). There are also well-established relapse prevention interventions that should be offered after patients have completed an acute-phase treatment, such as continuation-phase CBT (Vittengl et al., 2007) and MBCT (Piet and Hougaard, 2011). As others have argued (Scott et al., 2003), adjunctive and continuation-phase interventions are costly, but gains in prevention tend to outweigh the costs of future episodes of care for people that experience RR, who are often more severely impaired with each subsequent episode. These continuation-phase treatments could be offered in a stratified care model to maximize cost-effectiveness, selectively targeting cases with well-established prognostic risk factors (residual depressive symptoms and/or >3 prior episodes). Cases without such risk factors could be monitored for up to 6 months through infrequent booster sessions or low-cost telephone contact, to detect early signs of deterioration which might trigger the use of continuation-phase treatments if necessary.

# Conclusions

In summary, at least 30% of patients were found to experience RR (relapse and/or recurrence) after acute-phase CBT, confirming that depression is a refractory condition, particularly for patients with prior episodes and with residual depressive symptoms at the end of treatment. Evidence relating to these risk factors could be used to inform a stratified care model for RR prevention, prioritizing costly continuation-phase treatments for cases at high risk of RR.

Acknowledgements. This study was conducted as part of the first author's MSc in Psychological Research Methods with Advanced Statistics at the University of Sheffield, submitted in 2017.

Financial support. This research received no specific grant from any funding agency, commercial or not-for-profit organization.

Conflicts of interest. The authors declare no conflicts of interest.

Ethical statements. The authors have abided by the Ethical Principles of Psychologists and Code of Conduct as set out by the APA.

#### References

- Alnaes, R. and Torgersen, S. (1997). Personality and personality disorders predict development and relapses of major depression. *Acta Psychiatrica Scandinavica*, 95, 336–342. doi: 10.1111/j.1600-0447.1997.tb09641.x
- American Psychiatric Association (2000a). DSM-IV-TR: Diagnostic and Statistical Manual of Mental Disorders (4th edn, text revision). Washington, DC: American Psychiatric Association.
- American Psychiatric Association (2000b). Practice guideline for the treatment of patients with major depressive disorder (revision). *American Journal of Psychiatry*, 157 (suppl 4), 1–45. Retrieved from: https://ajp.psychiatryonline.org/
- Antonuccio, D. O., Thomas, M. and Danton, W. G. (1997). A cost-effectiveness analysis of cognitive behavior therapy and fluoxetine (Prozac) in the treatment of depression. *Behavior Therapy*, 28, 187–210. doi: 10.1016/S0005-7894(97)80043-3
- Beck, A. T., Epstein, N., Brown, G. and Steer, R. A. (1988). An inventory for measuring clinical anxiety: psychometric properties. *Journal of Consulting and Clinical Psychology*, 56, 893–897. doi: 10.1037/0022-006X.56.6.893

- Beck, A. T., Ward, C. H., Mendelson, M., Mock, J. and Erbaugh, J. (1961). An inventory for measuring depression. Archives of General Psychiatry, 4, 561–571. doi: 10.1001/archpsyc.1961.01710120031004
- Beck, A. T., Weissman, A., Lester, D. and Trexler, L. (1974). The measurement of pessimism: the hopelessness scale. *Journal* of Consulting and Clinical Psychology, 42, 861. doi: 10.1037/h0037562
- Beshai, S., Dobson, K. S., Bockting, C. L. and Quigley, L. (2011). Relapse and recurrence prevention in depression: current research and future prospects. *Clinical Psychology Review*, *31*, 1349–1360. doi: 10.1016/j.cpr.2011.09.003
- Bifulco, A., Brown, G. W. and Harris, T. O. (1994). Childhood Experience of Care and Abuse (CECA): a retrospective interview measure. *Journal of Child Psychology and Psychiatry*, 35, 1419–1435. doi: 10.1111/j.1469-7610.1994.tb01284.x
- Bockting, C. L., Hollon, S. D., Jarrett, R. B., Kuyken, W. and Dobson, K. (2015). A lifetime approach to major depressive disorder: the contributions of psychological interventions in preventing relapse and recurrence. *Clinical Psychology Review*, 41, 16–26. doi: 10.1016/j.cpr.2015.02.003
- Borenstein, M., Hedges, L. V., Higgins, J. P. T. and Rothstein, H. R. (2009). Introduction to Meta-Analysis. Sussex, UK: John Wiley and Sons.
- Brenner, K., Schmitz, N., Pawliuk, N., Fathalli, F., Joober, R., Ciampi, A. and King, S. (2007). Validation of the English and French versions of the Community Assessment of Psychic Experiences (CAPE) with a Montreal community sample. *Schizophrenia Research*, 95, 86–95. doi: 10.1016/j.schres.2007.06.017
- Burcusa, S. L. and Iacono, W. G. (2007). Risk for recurrence in depression. *Clinical Psychology Review*, 27, 959–985. doi: 10.1016/j.cpr.2007.02.005
- Centre for Reviews and Dissemination (2009). Systematic Reviews: CRD's Guidance for Undertaking Reviews in Healthcare. York, UK: University of York.
- Chopra, K. K., Segal, Z. V., Buis, T., Kennedy, S. H. and Levitan, R. D. (2008). Investigating associations between cortisol and cognitive reactivity to sad mood provocation and the prediction of relapse in remitted major depression. *Asian Journal* of *Psychiatry*, 1, 33–36. doi: 10.1016/j.ajp.2008.09.006
- Cohen, J. (1992). A power primer. Psychological Bulletin, 112, 155–159. doi: 10.1037/0033-2909.112.1.155
- Cox, D. R. and Oakes, D. (1984). Analysis of Survival Data (vol. 21). Boca Raton, FL, USA: CRC Press.
- Cuijpers, P., Berking, M., Andersson, G., Quigley, L., Kleiboer, A. and Dobson, K. S. (2013a). A meta-analysis of cognitive-behavioural therapy for adult depression, alone and in comparison with other treatments. *Canadian Journal* of Psychiatry, 58, 376–385. doi: 10.1177/070674371305800702
- Cuijpers, P., Hollon, S. D., van Straten, A., Bockting, C., Berking, M. and Andersson, G. (2013b). Does cognitive behaviour therapy have an enduring effect that is superior to keeping patients on continuation pharmacotherapy? A meta-analysis. *British Medical Journal Open*, 3, 25–42. doi: 10.1136/bmjopen-2012-002542
- Delgadillo, J., Rhodes, L., Moreea, O., McMillan, D., Gilbody, S., Leach, C., Lucock, M., Lutz, W. and Ali, S. (2018). Relapse and recurrence of common mental health problems after low intensity cognitive behavioural therapy: the WYLOW Longitudinal Cohort Study. *Psychotherapy and Psychosomatics*, 87, 116–117. doi: 10.1159/000485386
- Dimidjian, S., Kleiber, B. V. and Segal, Z. V. (2010). Mindfulness-based cognitive therapy. In N. Kazantzis, M. A. Reinecke, and A. Freeman (eds), *Cognitive and Behavioral Theories in Clinical Practice* (pp. 307–331). New York, NY, USA: Guilford Press.
- Elgersma, H. J., Glashouwer, K. A., Bockting, C. L. H., Penninx, B. W. J. H. and de Jong, P. J. (2013). Hidden scars in depression? Implicit and explicit self-associations following recurrent depressive episodes. *Journal of Abnormal Psychology*, 122, 951–960. doi: 10.1037/a0034933
- Evans, M. D., Hollon, S. D., DeRubeis, R. J., Piasecki, J. M., Grove, W. M., Garvey, M. J. and Tuason, V. B. (1992). Differential relapse following cognitive therapy and pharmacotherapy for depression. Archives of General Psychiatry, 49, 802–808. doi: 10.1001/archpsyc.1992.01820100046009
- Eysenck, H. J. (1968). Eysenck Personality Inventory Manual. San Diego, CA, USA: Educational and Industrial Testing Service.
- Forand, N. R. and DeRubeis, R. J. (2013). Pretreatment anxiety predicts patterns of change in cognitive behavioral therapy and medications for depression. *Journal of Consulting and Clinical Psychology*, 81, 774–782. doi: 10.1037/a0032985
- Fresco, D. M., Segal, Z. V., Buis, T. and Kennedy, S. (2007). Relationship of posttreatment decentering and cognitive reactivity to relapse in major depression. *Journal of Consulting and Clinical Psychology*, 75, 447–455. doi: 10.1037/0022-006X.75.3.447
- Frank, E., Prien, R. F., Jarrett, R. B., Keller, M. B., Kupfer, D. J., Lavori, P. W., Rush, A. J., and Weissman, M. M. (1991). Conceptualization and rationale for consensus definitions of terms in major depressive disorder: remission, recovery, relapse, and recurrence. Archives of General Psychiatry, 48, 851–855. doi: 10.1001/archpsyc.1991.01810330075011
- Gollan, J. K., Gortner, E. T. and Dobson, K. S. (2006). Predictors of depressive relapse during a two-year prospective follow-up after cognitive and behavioral therapies. *Behavioural and Cognitive Psychotherapy*, 34, 397–412. doi: 10.1017/S1352465806002839
- Hamilton, M. (1960). A rating scale for depression. *Journal of Neurology, Neurosurgery, and Psychiatry*, 23, 56–62. doi: 10.1136/jnnp.23.1.56
- Harkness, K. L., Bagby, R. M. and Kennedy, S. H. (2012). Childhood maltreatment and differential treatment response and recurrence in adult major depressive disorder. *Journal of Consulting and Clinical Psychology*, 80, 342–353. doi: 10.1037/ a0027665

- Harkness, K. L., Theriault, J. E., Stewart, J. G. and Bagby, R. M. (2014). Acute and chronic stress exposure predicts 1-year recurrence in adult outpatients with residual depression symptoms following response to treatment. *Depression and Anxiety*, 31, 1–8. doi: 10.1002/da.22177
- Higgins, J. P., Altman, D. G., Gøtzsche, P. C., Jüni, P., Moher, D., Oxman, A. D., Savović, J., Schulz, K. F., Weeks, L. and Sterne, J. A. (2011). The Cochrane Collaboration's tool for assessing risk of bias in randomised trials. *British Medical Journal*, 343, d5928. doi: 10.1136/bmj.d5928
- Higgins, J. P. and Green, S. (2011). Cochrane Handbook for Systematic Reviews of Interventions (vol. 4). New York, NY, USA: John Wiley and Sons.
- Higgins, J. P., Thompson, S. G., Deeks, J. J. and Altman, D. G. (2003). Measuring inconsistency in meta-analyses. British Medical Journal, 327, 557–560. doi: 10.1136/bmj.327.7414.557
- Hirschfeld, R. M., Williams, J. B., Spitzer, R. L., Calabrese, J. R., Flynn, L., Keck, P. E. Jr, Lewis, L., McElroy, S. L., Post, R. M., Rapport, D. J. and Russell, J. M. (2000). Development and validation of a screening instrument for bipolar spectrum disorder: the Mood Disorder Questionnaire. *American Journal of Psychiatry*, 157, 1873–1875. doi: 10.1176/appi.ajp.157.11.1873
- Hollon, S. D., DeRubeis, R. J., Shelton, R. C., Amsterdam, J. D., Salomon, R. M., O'Reardon, J. P., Lovett, M. L., Young, P. R., Haman, K. L., Freeman, B. B. and Gallop, R. (2005). Prevention of relapse following cognitive therapy vs medications in moderate to severe depression. Archives of General Psychiatry, 62, 417–422. doi: 10.1001/archpsyc.62.4.417
- Keller, M. B., Lavori, P. W., Lewis, C. E. and Klerman, G. L. (1983). Predictors of relapse in major depressive disorder. Journal of American Medical Association, 250, 3299–3304. doi: 10.1001/jama.250.24.3299
- Kessing, L. V., Hansen, M. G., Andersen, P. K. and Angst, J. (2004). The predictive effect of episodes on the risk of recurrence in depressive and bipolar disorders- a lifelong perspective. Acta Psychiatrica Scandinavica, 109, 339–344. doi: 10.1046/j.1600-0447.2003.00266.x
- Kuyken, W., Dalgleish, T. and Holden, E. R. (2007). Advances in cognitive-behavioural therapy for unipolar depression. *Canadian Journal of Psychiatry*, 52, 5–13. doi: 10.1177/070674370705200103
- Lethbridge, R. and Allen, N. B. (2008). Mood induced cognitive and emotional reactivity, life stress, and the prediction of depressive relapse. *Behaviour Research and Therapy*, 46, 1142–1150. doi: 10.1016/j.brat.2008.06.011
- Lok, A., Bockting, C. L. H., Koeter, M. W. J., Snieder, H., Assies, J., Mocking, R. J. T., Vinkers, C. H., Kahn, R. S., Boks, M. P. and Schene, A. H. (2013). Interaction between the MTHFR C677T polymorphism and traumatic childhood events predicts depression. *Translational Psychiatry*, 3, e288. doi: 10.1038/tp.2013.60
- Lok, A., Mocking, R. J. T., Ruhé, H. G., Visser, I., Koeter, M. W. J., Assies, J., Bockting, C. L. H., Olff, M. and Schene, A. H. (2012). Longitudinal hypothalamic-pituitary-adrenal axis trait and state effects in recurrent depression. *Psychoneuroendocrinology*, *37*, 892–902. doi: 10.1016/j.psyneuen.2011.10.005
- MacPhillamy, D. J. and Lewinsohn, P. M. (1982). The Pleasant Events Schedule: studies on reliability, validity, and scale intercorrelation. Journal of Consulting and Clinical Psychology, 50, 363–380. doi: 10.1037/0022-006X.50.3.363
- McCrone, P., Dhanasiri, S., Patel, A., Knapp, M. and Lawton-Smith, S. (2008). Paying the Price: The Cost of Mental Health Care in England to 2026. London, UK: King's Fund.
- Millon, T. (1987). Millon Clinical Multiaxial Inventory Manual (2nd edn). Minneapolis, MN, USA: National Computer Systems.
- Moher, D., Liberati, A., Tetzlaff, J., Altman, D. G. and The PRISMA Group (2009). Preferred reporting items for systematic reviews and meta-analyses: the PRISMA Statement. PLOS Medicine, 6, e1000097. doi: journal.pmed.1000097
- Möller, H. J., Riedel, M. and Seemüller, F. (2011). Relapse or recurrence in depression: why has the cutoff been set at 6 months. *Medicographia*, 33, 125–131. Retrieved from: https://www.medicographia.com
- Monroe, S. M. and Harkness, K. L. (2005). Life stress, the 'kindling' hypothesis, and the recurrence of depression: considerations from a life stress perspective. *Psychological Review*, 112, 417–445. doi: 10.1037/0033-295X.112.2.417
- Mueller, T. I., Leon, A. C., Keller, M. B., Solomon, D. A., Endicott, J., Coryell, W., Warshaw, M. and Maser, J. D. (1999). Recurrence after recovery from major depressive disorder during 15 years of observational follow-up. American Journal of Psychiatry, 156, 1000–1006. doi: 10.1176/ajp.156.7.1000
- National Institute for Health and Care Excellence (NICE) (2010). Depression: The Treatment and Management of Depression in Adults (updated edition). London, UK: The British Psychological Society and The Royal College of Psychiatrists.
- Orwin, R. G. (1983). A fail-safe N for effect size in meta-analysis. *Journal of Educational Statistics*, 8, 157–159. doi: 10.2307/1164923
- Paykel, E. (2007). Cognitive therapy in relapse prevention in depression. *International Journal of Neuropsychopharmacology*, 10, 131–136. doi: 10.1017/S1461145706006912
- Piet, J. and Hougaard, E. (2011). The effect of mindfulness-based cognitive therapy for prevention of relapse in recurrent major depressive disorder: a systematic review and meta-analysis. *Clinical Psychology Review*, 31, 1032–1040. doi: 10.1016/j. cpr.2011.05.002
- Quiring, J. M., Monroe, S. M., Simons, A. D. and Thase, M. E. (2002). Does early intervention increase latency to relapse in major depressive disorder?: re-evaluation with cognitive behavior therapy. *Journal of Affective Disorders*, 70, 155–163. doi: 10.1016/S0165-0327(01)00341-X

- Reimherr, F. W., Amsterdam, J. D., Quitkin, F. M., Rosenbaum, J. F., Fava, M., Zajecka, J., Beasley, C. M., Jr, Michelson, D. Roback, P. Sundell, K. (1998). Optimal length of continuation therapy in depression: a prospective assessment during long-term fluoxetine treatment. *American Journal of Psychiatry*, 155, 1247–1253. doi: 10.1176/ajp.155.9.1247
- Rucci, P., Frank, E., Calugi, S., Miniati, M., Benvenuti, A., Wallace, M., Fagiolini, A., Maggi, L., Kupfer, D. J. and Cassano, G. B. (2011). Incidence and predictors of relapse during continuation treatment of major depression with SSRI, interpersonal psychotherapy, or their combination. *Depression and Anxiety*, 28, 955–962. doi: 10.1002/da.20894
- Rush, A. J., Kraemer, H. C., Sackeim, H. A., Fava, M., Trivedi, M. H., Frank, E., Ninan, P. T., Thase, M. E., Gelenberg, A. J., Kupfer, D. J. and Regier, D. A. (2006). Report by the ACNP Task Force on response and remission in major depressive disorder. *Neuropsychopharmacology*, *31*, 1841–1853. doi: 10.1038/sj.npp.1301131
- Scott, J., Palmer, S., Paykel, E., Teasdale, J. and Hayhurst, H. (2003). Use of cognitive therapy for relapse prevention in chronic depression: cost effectiveness study. *British Journal of Psychiatry*, 182, 221–227. doi: 10.1192/bjp.182.3.221
- Segal, Z. V., Gemar, M. and Williams, S. (1999). Differential cognitive response to a mood challenge following successful cognitive therapy or pharmacotherapy for unipolar depression. *Journal of Abnormal Psychology*, 108, 3–10. doi: 10.1037/ 0021-843X.108.1.3
- Segal, Z. V., Kennedy, S., Gemar, M., Hood, K., Pedersen, R. and Buis, T. (2006). Cognitive reactivity to sad mood provocation and the prediction of depressive relapse. Archives of General Psychiatry, 63, 749–755. doi: 10.1001/ archpsyc.63.7.749
- Spitzer, R. L., Endicott, J. and Robins, E. (1985). Research Diagnostic Criteria (RDC) for a Selected Group of Functional Disorders. New York, NY, USA: Department of Research Assessment and Training, New York State Psychiatric Institute.
- Teasdale, J. D., Segal, Z. V., Williams, J. M., Ridgeway, V. A., Soulsby, J. M. and Lau, M. A. (2000). Prevention of relapse/ recurrence in major depression by mindfulness-based cognitive therapy. *Journal of Consulting and Clinical Psychology*, 68, 615–623. doi: 10.1037/0022-006X.68.4.615
- Thase, M. E., Simons, A. D., McGeary, J., Cahalane, J. F., Hughes, C., Harden, T. and Friedman, E. (1992). Relapse after cognitive behavior therapy of depression: potential implications for longer courses of treatment. *American Journal of Psychiatry*, 149, 1046–1052. doi: 10.1176/ajp.149.8.1046
- Thase, M. E., Simons, A. D. and Reynolds, C. F. (1996). Abnormal electroencephalographic sleep profiles in major depression: association with response to cognitive behavior therapy. Archives of General Psychiatry, 53, 99–108. doi: 10.1001/archpsyc.1996.01830020013003
- U.S. Department of Health and Human Services (2014). Quality Assessment Tool for Observational Cohort and Cross-Sectional Studies. Retrieved from: https://www.nhlbi.nih.gov/health-pro/guidelines/in-develop/cardiovascular-risk-reduction/tools/cohort.
- Valentine, J. C., Pigott, T. D. and Rothstein, H. R. (2010). How many studies do you need? A primer on statistical power for meta-analysis. Journal of Educational and Behavioral Statistics, 35, 215–247. doi: 10.3102/1076998609346961
- van Rijsbergen, G. D., Bockting, C. L., Burger, H., Spinhoven, P., Koeter, M. W., Ruhé, H. G., Hollon, S. D. and Schene,
  A. H. (2013). Mood reactivity rather than cognitive reactivity is predictive of depressive relapse: a randomized study with 5.5-year follow-up. *Journal of Consulting and Clinical Psychology*, *81*, 508–517. doi: 10.1037/a0032223
- Vittengl, J. R., Clark, L. A., Dunn, T. W. and Jarrett, R. B. (2007). Reducing relapse and recurrence in unipolar depression: a comparative meta-analysis of cognitive behavioural therapy's effects. *Journal of Consulting and Clinical Psychology*, 75, 475–488. doi: 10.1037/0022-006X.75.3.475
- Weissman, A. N. (1979). The dysfunctional attitude scale: a validation study. *Publicly Accessible Penn Dissertations* 1182. Retrieved from: https://repository.upenn.edu
- Wigman, J. T. W., Van Os, J., Abidi, L., Huibers, M. J. H., Roelofs, J., Arntz, A., Kelleher, I. and Peeters, F. P. M. L. (2014). Subclinical psychotic experiences and bipolar spectrum features in depression: association with outcome of psychotherapy. *Psychological Medicine*, 44, 325–336. doi: 10.1017/S0033291713000871

World Health Organisation (2017). Depression. Retrieved from: http://www.who.int

Cite this article: Wojnarowski C, Firth N, Finegan M, and Delgadillo J. Predictors of depression relapse and recurrence after cognitive behavioural therapy: a systematic review and meta-analysis. *Behavioural and Cognitive Psychotherapy*. https://doi.org/10.1017/S1352465819000080