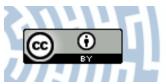


You have downloaded a document from RE-BUŚ repository of the University of Silesia in Katowice

Title: Energetics of an rf SQUID coupled to two thermal reservoirs

Author: Bartłomiej Gardas, Jerzy Łuczka, Andrzej Ptok, Jerzy Dajka

Citation style: Gardas Bartłomiej, Łuczka Jerzy, Ptok Andrzej, Dajka Jerzy. (2015). Energetics of an rf SQUID coupled to two thermal reservoirs. "PLoS ONE" (2015, iss. 12, art. no e0143912), doi 10.1371/journal.pone.0143912.



Uznanie autorstwa - Licencja ta pozwala na kopiowanie, zmienianie, rozprowadzanie, przedstawianie i wykonywanie utworu jedynie pod warunkiem oznaczenia autorstwa.



Biblioteka Uniwersytetu Śląskiego



Ministerstwo Nauki i Szkolnictwa Wyższego



OPEN ACCESS

Citation: Gardas B, Łuczka J, Ptok A, Dajka J (2015) Energetics of an rf SQUID Coupled to Two Thermal Reservoirs. PLoS ONE 10(12): e0143912. doi:10.1371/journal.pone.0143912

Editor: Ruihua He, Boston College, UNITED STATES

Received: October 21, 2014

Accepted: November 11, 2015

Published: December 7, 2015

Copyright: © 2015 Gardas et al. This is an open access article distributed under the terms of the <u>Creative Commons Attribution License</u>, which permits unrestricted use, distribution, and reproduction in any medium, provided the original author and source are credited.

Data Availability Statement: All data are all contained within the paper in form of figures which result from numerical calculation and not an experiment.

Funding: This work was supported by the National Center for Science (NCN, Poland) under grants UMO-2011/01/N/ST3/02473 (BG), N202 052940 (JL) and DEC-2013/09/B/ST3/01659 (JD). The funders had no role in study design, data collection and analysis, decision to publish, or preparation of the manuscript.

Competing Interests: The authors have declared that no competing interests exist.

RESEARCH ARTICLE

Energetics of an rf SQUID Coupled to Two Thermal Reservoirs

B. Gardas¹, J. Łuczka², A. Ptok³, J. Dajka²*

University of Silesia, 40-007 Katowice, Poland; Theoretical Division, Los Alamos National Laboratory, Los Alamos, NM 87545, United States of America, 2 University of Silesia, 40-007 Katowice, Poland; Silesian Center for Education and Interdisciplinary Research, University of Silesia, 41-500 Chorzów, Poland,
 Institute of Nuclear Physics, Polish Academy of Sciences, ul. Radzikowskiego 152, 31-342 Kraków, Poland

* jerzy.dajka@us.edu.pl

Abstract

We study energetics of a Josephson tunnel junction connecting a superconducting loop pierced by an external magnetic flux (an rf SQUID) and coupled to two independent thermal reservoirs of different temperature. In the framework of the theory of quantum dissipative systems, we analyze energy currents in stationary states. The stationary energy flow can be periodically modulated by the external magnetic flux exemplifying the rf SQUID as a quantum heat interferometer. We also consider the transient regime and identify three distinct regimes: monotonic decay, damped oscillations and pulse-type behavior of energy currents. The first two regimes can be controlled by the external magnetic flux while the last regime is robust against its variation.

Introduction

Current tendency toward miniaturization requires a better understanding of phenomena and processes in small space and time domain. In particular, one can notice an upsurge of interest in energy transport phenomena in micro- and nanostructures like molecular junctions, suspended nanotubes, quantum point contacts, nono-wires, phononic metamaterials, etc. [1, 2]. Recent progress and rapid developments in technology will, sooner rather than later, allow to convert research findings into potential applications of functional thermal devices such as quantum heat engines [3], thermal rectifiers [4, 5], thermal transistors [6, 7], controllers of local temperature [8], heat—voltage converters, thermal circuits [9, 10], nano-refrigerators [11] and last but not least hybrid thermal circuits and microelectromechanical machines where energy transfer can be exploited to move microscopic devices.

In this paper we study energy transport in a temperature-biased Josephson junction ring, i.e. a superconducting loop interrupted by a Josephson junction (such a system is also called a rf SQUID). Josephson junctions form a reach family which exhibits interesting both classical and quantum phenomena. They are elements of many low-temperature devices and offer a number of beneficial applications. They are applied in quantum computing devices as single units of information (qubits). Circuits made of Josephson junctions have been turned into artificial atoms which can be manipulated and measured by methods developed in atomic physics. Of

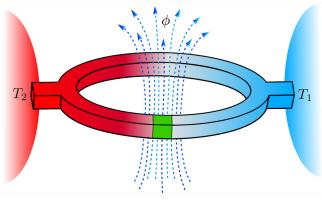


Fig 1. Schematic representation of an rf SQUID in contact with two thermal reservoirs of different temperature T_1 and T_2 . The loop is threaded with a magnetic flux ϕ .

doi:10.1371/journal.pone.0143912.g001

special interest are novel heat transport phenomena study of which still is at the initial stadium. A pioneering work in this subject was performed in Ref. [12] and in a series of papers by Guttman *et al.* [13–15]. A more complete and recent literature survey is presented in Refs. [16, 17].

To some extend our studies have been inspired by *coherent caloritronics* and experiments with the dc SQUID [16]. Here, we consider a purely quantum model of the rf SQUID. However, this model is much more general: it is a quantum nonlinear oscillator widely studied in various contexts in nonlinear quantum optics, condensed matter physics, statistical physics and cold atoms physics. In a general context, we study energy transport passing through the nonlinear oscillator which is coupled to two thermal Markovian reservoirs of different temperatures. The applied theoretical approach provides information on the non-equilibrium states of the system, its dynamics, transient and stationary phenomena and influence of the initial state of the system. Therefore this method has the distinct advantage over other methods in use. We examine energy current as it evolves in time from the transient regime to the long-time stationary state. We find several different regimes in the steady-state as well as in the transient time-domain.

The sketch of the paper is as follows. First we briefly present main elements of quantum modelling for the rf SQUID. Next we formulate the corresponding model of Markovian dynamics for an open system weakly coupled to two thermostats of different temperature. Further we present general remarks on energy flow in the system and analyze in detail stationary energy flow as a function of control parameters. In particular, the dependence on the external magnetic flux exhibits periodic behavior and agrees with what was already known in literature and confirmed in experiments [16]. Remaining part of the work is devoted to transient effects: how energy flow depends on time. Finally we provide a summary and conclusions.

Materials and Methods

Quantum model of rf SQUID

Now, we present details of the model, see Fig 1. It is a superconducting loop of inductance *L* comprising a single Josephson tunnel junction with critical current I_c . The loop is threaded with a magnetic flux ϕ . The phase difference ψ of the Cooper pair wave function across the junction is related to the magnetic flux ϕ via the relation [18]

$$\psi = 2\pi (n - \phi/\phi_0), \tag{1}$$

where $2\pi n$ is the phase change per cycle around the loop and in the SI units $\phi_0 = h/2e$ is the superconducting flux quantum (the factor of two arises from electron pairing). When the external magnetic field is applied, the total flux consists of two parts, namely,

$$\phi = \phi_e + LI,\tag{2}$$

where ϕ_e is the external static flux and *I* is the total current flowing in the loop. We model the system in terms of the Hamiltonian [19]

$$\hat{H} = \frac{Q^2}{2C} + \frac{1}{2L} (\phi - \phi_e)^2 - E_J \cos\left(2\pi \frac{\phi}{\phi_0}\right).$$
(3)

This Hamiltonian contains three energy scales entering charging energy E_C , inductive energy E_L and Josephson energy E_J , respectively. The junction capacitor charge Q is canonically conjugated to the flux ϕ and the commutation relation for the quantum operators Q and ϕ assumes the form $[\phi, Q] = i\hbar$. The Josephson energy E_J is related to the critical Josephson current I_J via the relation $E_J = \phi_0 I_J/2\pi$.

We transform Hamiltonian Eq (3) to the form

$$H = U^{\dagger} \hat{H} U = \frac{Q^2}{2C} + \frac{\phi^2}{2L} - E_J \cos\left(2\pi \frac{\phi + \phi_e}{\phi_0}\right),\tag{4}$$

where the unitary operator $U = \exp(-i\phi_e Q/\hbar)$. Such form of Hamiltonian allows to distill the role of the external flux ϕ_e piercing the SQUID.

In the limit $E_J \rightarrow 0$, Eq.(4) reduces to the equation of motion for a harmonic oscillator of mass M = C and frequency $\omega = 1/\sqrt{LC}$. By analogy to the harmonic oscillator, we introduce a corresponding Hamiltonian in the form [21]

$$H = \hbar\omega \left(a^{\dagger}a + \frac{1}{2} \right) - E_{J} \cos \left[\frac{2\pi}{\phi_{0}} \sqrt{\frac{\hbar}{2C\omega}} (a^{\dagger} + a) + 2\pi \frac{\phi_{e}}{\phi_{0}} \right],$$
(5)

where the annihilation and creation bosonic operators are defined as [21]

$$a = \sqrt{\frac{C\omega}{2\hbar}} \left(\phi - \frac{i}{C\omega} Q \right), \quad a^{\dagger} = \sqrt{\frac{C\omega}{2\hbar}} \left(\phi + \frac{i}{C\omega} Q \right). \tag{6}$$

The dimensionless form of the Hamiltonian Eq (5) reads

$$\mathcal{H} = \frac{H}{\hbar\omega} = a^{\dagger}a + \frac{1}{2} - \mathcal{E}_{J}\cos\left[2\sqrt{\mathcal{E}_{C}}(a^{\dagger} + a) + 2\pi\Phi_{e}\right],\tag{7}$$

where the dimensionless parameters

$$\mathcal{E}_{J} = \frac{E_{J}}{\hbar\omega}, \quad \mathcal{E}_{C} = \frac{e^{2}/2C}{\hbar\omega}, \quad \Phi_{e} = \frac{\phi_{e}}{\phi_{0}}$$
(8)

have obvious meanings: ε_I is the dimensionless Josephson energy, ε_C is the dimensionless charging energy and Φ_e is the external flux in units of the magnetic flux quantum ϕ_0 .

LOS

SQUID in contact with two reservoirs

We now assume that the system under consideration is an open system, i.e. one side of the Josephson junction is kept at temperature T_1 and the other—at T_2 , see Fig.1. These temperatures are controlled by two independent thermal reservoirs 1 and 2 of temperature T_1 and T_2 , respectively. If temperatures are different, there is heat flow between two reservoirs mediated by the SQUID. The influence of the SQUID on the proces of heat flow is an interesting and difficult problem. In order to describe it, one should model two reservoirs in the framework of microscopic quantum many body systems a la Calderia-Legget Hamiltonian [20] and solve a Liouville-von Neumann equation for the total closed system: the SQUID + two reservoirs. However, it is imossible to solve it and therefore some approximations have to be applied. In the paper, we do not analyze the heat flow between two reservoirs but only energy change of the SQUID mediated by two reservoirs. We consider the system weakly interacting with reservoirs 1 and 2. In the sequel, we adopt the theory of quantum open systems in the weak-coupling regime [26]. This theory is valid under the condition that the relaxation time of heat baths are much shorter than the characteristic time of the system which can be identified with the inverse of the frequency ω . In such a case the dynamics is Markovian and governed by a completely positive linear map acting on the reduced density operator $\rho(t)$ of the system. We follow the idea of Alicki [27] who studied a quantum open system coupled to several reservoirs as a model of a heat engine. In his approach, the reduced dynamics of the system alone is descibed by a master equation [27]

$$\frac{d\rho(t)}{dt} = -i[\mathcal{H}, \rho(t)] + D_1[\rho(t)] + D_2[\rho(t)].$$
(9)

The first term $-i[\mathcal{H}, \rho(t)]$ describes the unitary evolution of the density matrix $\rho(t)$ governed by the dimensionless Hamiltonian \mathcal{H} defined in Eq (7) and the dimensionless time $t = \omega \tau$, where τ is the dimensional (original) time. The dissipative generators D_i (i = 1, 2) describe the influence of thermal reservoirs. In the microscopic formulation, the form of dissipators D_i should be derived from the original physical picture by exploiting e.g. the Davies theory [28]. To apply this theory, the spectral decomposition of the Hamiltonian Eq (7) is needed. However, its explicit form is not known. Therefore we make the next approximation and choose the dissipators in the form well-known in quantum optics [26], namely,

$$D_{i}(\rho) = \gamma_{i}(N_{i}+1)(2a\rho a^{\dagger}-a^{\dagger}a\rho-\rho a^{\dagger}a) + \gamma_{i}N_{i}(2a^{\dagger}\rho a-aa^{\dagger}\rho-\rho aa^{\dagger}), \quad i = 1, 2,$$

$$(10)$$

where N_i is related to temperature T_i and the frequency ω_B of the i-th monochromatic reservoir via the expression

$$N_i = \left[\exp\frac{\hbar\omega_B}{k_B T_i} - 1\right]^{-1}.$$
(11)

The parameter γ_i is a coupling constant of the system to its *i*-th reservoir.

We are aware that a single mode monochromatic reservoirs are to crude for analysis of the heat flow between two reservoirs. However, for the energy change of the system alone it can be admissible to give insight into oscillation and relaxation phenomena. Moreover, a similar approach has been used in Ref. [21] to demonstrate the manner in which decoherence affects the quantum states of the loop. Lately [22], the same dissipators have been applied with success for analysis of the quantum dynamics of two electromagnetic oscillators coupled in series to a voltage-biased Josephson junction. The similar scheme has been proposed for a quantum

thermal machine made by atoms interacting with a single nonequilibrium electromagnetic field [23]. The next system is a realistic device to reversibly extract work in a battery of finite energy: a hybrid optomechanical system [24]. Such devices consist of an optically active two-level quantum system interacting strongly with a nano-mechanical oscillator that provides and stores mechanical work, playing the role of the battery. Again, the authors of Ref. [24] exploite the same form of dissipators. Finally, we would like to mention the paper [25] in which time-resolved statistics of nonclassical light in Josephson photonics has been studied in the framework of the Lindblad master equation. The above examples show that the dissipators Eq (10) are universal and in many cases can correctly describe the influence of environment.

Energy flow

The change of averaged energy $E(t) = \text{Tr}[\mathcal{H}\rho(t)]$ of the SQUID is determined by the master Eq.(9) and reads [26]

$$\frac{dE(t)}{dt} = J(t) = J_1(t) + J_2(t).$$
(12)

The energy current $J_1(t)$ is related to the change of energy of the SQUID caused by the coupling to the reservoir 1 and is given by the relation

$$J_1(t) = \operatorname{Tr}\{\mathcal{H}D_1[\rho(t)]\}.$$
(13)

In turn, the energy current $J_2(t)$ is related to the change of energy due to the coupling of the SQUID to the reservoir 2 and has the form

$$J_2(t) = \operatorname{Tr}\{\mathcal{H}D_2[\rho(t)]\}.$$
(14)

The dimensionless Hamiltonian $\underline{\text{Eq}}(7)$ is a periodic function of the magnetic flux Φ_e with period L = 1, i.e. $\mathcal{H}(\Phi_e) = \mathcal{H}(\Phi_e + 1)$. In consequence, averaged values of observables are also periodic. In particular, the energy currents are periodic with respect to Φ_e .

In the thermalization process, no work is performed and heat flows between reservoirs 1 and 2 through the SQUID. In the stationary state, when $t \to \infty$, the statistical operator $\rho(t) \to \rho$. In consequence dE(t)/dt = 0 and from Eq.(12) it follows that the total energy current $J(t) \to J = J_1 + J_2 = 0$. Hereafter, we will consider the case $T_2 > T_1$. Therefore the stationary energy current $J_2 > 0$ (heat is flowing from the reservoir 2 to the SQUID) and $J_1 < 0$ (heat is flowing from the SQUID to the reservoir 1).

We have solved the master $\underline{Eq}(9)$ numerically by truncation the infinite—dimensional Hilbert space at $dim_{max} = 100$. Next, we have solved a remaining system of differential equations using a variable—order and variable—step Adams method [29]. We have tested this procedure and ascertained that for considered parameters it allows to obtain converged and stable results. Parts of our so obtained results are presented next.

Results and Discussion

Stationary regime

Let us study generic properties of the long-time stationary energy change of the SQUID as a function of selected parameters of the model. In Figs 2 and 3 one can monitor the energy current approach to the stationary state. Because the total stationary energy current $J = J_1 + J_2 = 0$, we analyze only the current $J_2 > 0$ (under the assumption $T_2 > T_1$). It is a periodic function of the magnetic flux, $J_2(\Phi_e) = J_2(\Phi_e + 1)$. There are regimes where Φ_e is a relevant control parameter. In Fig.2 we display the dependence of the stationary current J_2 on Φ_e . Let us notice that the energy

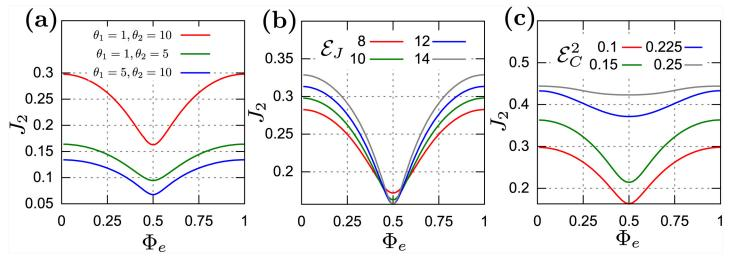


Fig 2. The stationary energy current J_2 as a function of the external magnetic flux Φ_e . Panel (a) for various temperatures of reservoirs: ({ θ_1, θ_2 } = {1, 10}, {1, 5}, {5, 10}. Panel (b) for $\mathcal{E}_c^2 = 0.1$ and various Josephson energy: $\varepsilon_J = 8, 10, 12, 14$. Panel (c) for $\varepsilon_J = 14$ and various charging energy $\mathcal{E}_c^2 = 0.1, 0.15, 0.225, 0.25$.

doi:10.1371/journal.pone.0143912.g002

current can be reduced by an external magnetic field by more that 50%. This opens a door for applications as a energy controller in small devices: by continuous changing of the external magnetic field, one can heat up or cool down the system. But this is not always the case because there are regimes where J_2 weakly depends on Φ_e and then Φ_e is an irrelevant control parameter, i.e. the energy current depends so weakly on Φ_e that it would be difficult to detect this behavior.

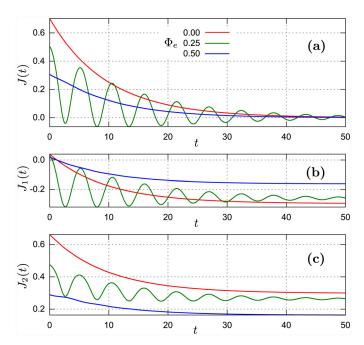


Fig 3. Short-time regime of (a) the total energy current J(t), (b) the energy current $J_1(t)$ induced only by the reservoir of temperature T_1 and (c) the energy current $J_2(t)$ induced by the reservoir of temperature T_2 for selected values of the rescaled external magnetic flux Φ_e . The reservoir rescaled temperatures are $\theta_1 = k_B T_1/\hbar\omega_B = 1$, $\theta_2 = k_B T_2/\hbar\omega_B = 10$. Remaining parameters are fixed as: $\varepsilon_J = 10$, $\mathcal{E}_C^2 = 0.1$ and $\gamma_1 = \gamma_2 = 0.05$. The dimensionless time *t* is rescaled by the oscillator frequency ω .

doi:10.1371/journal.pone.0143912.g003

In Fig.2 we also show how the stationary energy current depends on the scaled Josephson energy ε_I and the scaled charging energy ε_C . The increase of ε_I leads to a greater amplitude of oscillations of J_2 . It seems to be related to the form of the Hamiltonian Eq.(7) in which ε_I plays a role of amplitude in the cosine part. The greater amplitude of oscillations in J_2 allows for a greater reduction of energy current by Φ_e . In turn, the change of the charging energy ε_C is not so evident. From panel (c) of Fig.2 one can notice that the variation of ε_C can increase the amplitude of the J_2 -oscillations in a narrow interval of ε_C . Outside this interval, monotonic changes of ε_C result in flattening of modulation of J_2 and the interference effects are masked and cannot be detectable.

Time-dependent regime

PLOS ONE

In this section we analyze an approach to the stationary regime. To this aim, we have solved numerically the master $\underline{Eq}(9)$ with an initial condition $\rho(0)$. As an initial state of the system $\underline{Eq}(7)$, we consider the vacuum state $\rho(0) = |0\rangle\langle 0|$. Therefore both the total current J(t) and partial currents $J_1(t)$ and $J_2(t)$ are positive for very short time t > 0. It means that initially energy is pumped from both reservoirs to the SQUID. Next, one can observe several distinct evolution of the energy currents: (A) a monotonically decreasing function of time (as in the case $\Phi_e = 0$ in Fig.3) or non-monotonic approach to the stationary flow. In turn, the non-monotonic time evolution can exhibit: (B) damped oscillations (the case $\Phi_e = 0.25$ in Fig.3) or: (C) pulse-type evolution (Fig.4). In some regimes, the external magnetic flux Φ_e has no qualitative but only small quantitative influence on the amplitude of energy currents (as in Fig.3). Most interesting is the regime (B). By varying the magnetic field one can cause drastic changes in energy flow, as it is visualized in Fig.3. For three values of the external magnetic flux $\Phi_e = 0, 1/4$ and 1/2, the

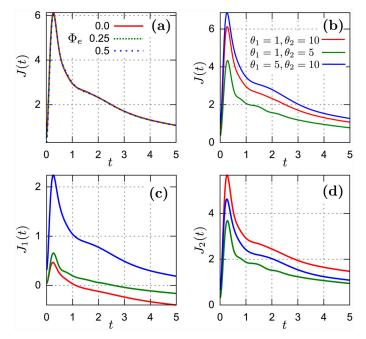


Fig 4. Pulse regime. (a) The total energy current $J(t) = J_1(t) + J_2(t)$ as a function of time for three values of the external magnetic flux $\Phi_e = 0$, 0.25, 0.5. The reservoir rescaled temperatures are $\theta_1 = 1$, $\theta_2 = 10$. (b) J(t) is shown for three sets of reservoirs temperatures { θ_1 , θ_2 } = {1, 10}, {1, 5}, {5, 10}. (c) $J_1(t)$ and (d) $J_2(t)$ for the same set of temperatures as in panel (b). In panels (b)-(d) the flux $\Phi_e = 0$. Remaining parameters are fixed as: $\varepsilon_J = 4$, $\mathcal{E}_C^2 = 1.5$ and $\gamma_1 = \gamma_2 = 0.05$. The dimensionless time *t* is rescaled by the oscillator frequency ω .

doi:10.1371/journal.pone.0143912.g004

transition form monotonic to oscillatory and next again to monotonic flow is detected. If next one increases Φ_e from the value 1/2 through 3/4 to 1, the reversed behavior is observed. Because $T_2 > T_1$ the energy flows from the reservoir 2 through the SQUID to the reservoir 1. In a generic case, the averaged energy E(t) of the SQUID should grow in time to a constant stationary value E. In the case presented in Fig 3, the total current J(t) takes both positive and negative values. It means that there are time intervals in which the energy E(t) increases and there are time intervals in which the energy E(t) decreases. The phenomenon is quasi-periodic in time. It is an evident signature of the quantum interference effects in energy transport through the SQUID.

In Fig 4 we illustrate the pulse-type regime (C): at short time the energy current grows rapidly and after reaching its maximal value at some characteristic time it starts to decrease until a steady state is reached. In this case we find that the energy flow is robust against variation of the magnetic flux Φ_e . The magnitude of the pulse depends rather on both temperatures T_1 and T_2 and not on the temperature difference $T_1 - T_2$. Let us notice that in all three figures for J(t), $J_1(t)$ and $J_2(t)$, the sequence of colors is different. E.g. the maximal magnitude of the pulse for J(*t*) and $J_1(t)$ is noticed for the set { $T_1 = 5$, $T_2 = 10$ }; for the current $J_2(t)$ —for the set { $T_1 = 1$, T_2 = 10}. In turn, the minimal magnitude of the pulse for J(t) and $J_2(t)$ is observed for the set { $T_1 = 1$, $T_2 = 5$ } while for $J_1(t)$ it is for the set { $T_1 = 1$, $T_2 = 10$ }.

Ending this section, we have to discuss the question of applicability of the Markovian master equation to time-dependent regimes. Starting from a giving initial state, for very short time its evolution is non-Markovian. It can be approximated by a Markovian process for time longer than the relaxation time of the system. We extrapolate results for short time but we are not able to prove that it is compatible with the description considerd in the paper. Only comparison with results obtained from the exact reduced dynamics could answer this question. However, the exact reduced dynamics is not known and the short-time regimes should be treated with limited trust.

Summary

We studied the energy flow in a microscopic, fully quantum-mechanical dissipative model of an rf SQUID coupled to two heat baths. The results have implications beyond this system because the Hamiltonian Eq (3) describes several other quantum systems. In the stationary regime, the energy flow can be periodically modulated by Φ_e exemplifying the rf SQUID as a quantum energy interferometer. We have found three different time-dependent regimes of the energy current: monotonic decay, damped oscillations and pulse-type behavior. The first two regimes are sensitive to change of Φ_e . This feature allows to manipulate and control the energy flow by the external magnetic field. The total current can take both positive and negative values and in consequence there are time intervals in which the energy of the SQUID increases and there are time intervals in which the energy decreases. The phenomenon is quasi-periodic in time. It is an evident signature of the quantum interference effects in energy transport through the SQUID. The pulse regime is robust against variation of Φ_{e} . The magnitude and to some extent also the position of the pulse can be controlled by parameters of the model. Recent progress in novel experimental techniques makes the verification of our findings quite realistic. Nowadays, the system can be realized [16] and researchers can observe heat processes over time scales ranging between a few picoseconds and a few nanoseconds [30].

Acknowledgments

This work was supported by the NCN (Poland) under grants UMO-2011/01/N/ST3/02473 (B. G) and Mobility Plus 1060/MOB/2013/0 (B. G), N202 052940 (J. Ł.) and DEC-2013/09/B/ST3/ 01659 (J. D.)

Author Contributions

Conceived and designed the experiments: BG JL AP JD. Analyzed the data: BG JL AP JD. Contributed reagents/materials/analysis tools: BG JL AP JD. Wrote the paper: BG JL AP JD.

References

- Dubi Y, Di Ventra M (2011) Colloquium: Heat flow and thermoelectricity in atomic and molecular junctions. Rev Mod Phys 83: 131–155. doi: <u>10.1103/RevModPhys.83.131</u>
- Li N, Ren J, Wang L, Zhang G, Hänggi P, et al. (2012) *Colloquium*: Phononics: Manipulating heat flow with electronic analogs and beyond. Rev Mod Phys 84: 1045–1066. doi: <u>10.1103/RevModPhys.84</u>. <u>1045</u>
- Park JJ, Kim KH, Sagawa T, Kim SW (2013) Heat engine driven by purely quantum information. Phys Rev Lett 111: 230402. doi: <u>10.1103/PhysRevLett.111.230402</u> PMID: <u>24476235</u>
- Chang CW, Okawa D, Majumdar A, Zettl A (2006) Solid-state thermal rectifier. Science 314: 1121– 1124. doi: <u>10.1126/science.1132898</u> PMID: <u>17110571</u>
- Li B, Wang L, Casati G (2004) Thermal diode: Rectification of heat flux. Phys Rev Lett 93: 184301. doi: 10.1103/PhysRevLett.93.184301 PMID: 15525165
- Saira OP, Meschke M, Giazotto F, Savin AM, Möttönen M, et al. (2007) Heat transistor: Demonstration of gate-controlled electronic refrigeration. Phys Rev Lett 99: 027203. doi: <u>10.1103/PhysRevLett.99.</u> 027203 PMID: <u>17678252</u>
- Ben-Abdallah P, Biehs SA (2014) Near-field thermal transistor. Phys Rev Lett 112: 044301. doi: <u>10.</u> <u>1103/PhysRevLett.112.044301</u> PMID: <u>24580455</u>
- Lee KH, McRae TG, Harris GI, Knittel J, Bowen WP (2010) Cooling and control of a cavity optoelectromechanical system. Phys Rev Lett 104: 123604. doi: <u>10.1103/PhysRevLett.104.123604</u> PMID: 20366533
- Wang L, Li B (2007) Thermal logic gates: Computation with phonons. Phys Rev Lett 99: 177208. doi: 10.1103/PhysRevLett.99.177208 PMID: 17995368
- Wang L, Li B (2008) Thermal memory: A storage of phononic information. Phys Rev Lett 101: 267203. doi: <u>10.1103/PhysRevLett.101.267203</u> PMID: <u>19437667</u>
- Kafanov S, Kemppinen A, Pashkin YA, Meschke M, Tsai JS, et al. (2009) Single-electronic radio-frequency refrigerator. Phys Rev Lett 103: 120801. doi: <u>10.1103/PhysRevLett.103.120801</u> PMID: <u>19792419</u>
- Maki K, Griffin A (1965) Entropy transport between two superconductors by electron tunneling. Phys Rev Lett 15: 921–923. doi: <u>10.1103/PhysRevLett.15.921</u>
- Guttman GD, Nathanson B, Ben-Jacob E, Bergman DJ (1997) Phase-dependent thermal transport in josephson junctions. Phys Rev B 55: 3849–3855. doi: <u>10.1103/PhysRevB.55.3849</u>
- Guttman GD, Nathanson B, Ben-Jacob E, Bergman DJ (1997) Thermoelectric and thermophase effects in josephson junctions. Phys Rev B 55: 12691–12700. doi: <u>10.1103/PhysRevB.55.12691</u>
- Guttman GD, Ben-Jacob E, Bergman DJ (1998) Interference effect heat conductance in a josephson junction and its detection in an rf squid. Phys Rev B 57: 2717–2719. doi: <u>10.1103/PhysRevB.57.2717</u>
- Giazotto F, Martínez-Pérez MJ (2012) The josephson heat interferometer. Nature 492: 401. doi: <u>10.</u> <u>1038/nature11702</u> PMID: <u>23257882</u>
- 17. Golubev D, Faivre T, Pekola JP (2013) Heat transport through a josephson junction. Phys Rev B 87: 094522. doi: <u>10.1103/PhysRevB.87.094522</u>
- 18. Barone A, Paterno G (1982) Physics and applications of the Josephson effect. Wiley, New York.
- Makhlin Y, Schön G, Shnirman A (2001) Quantum-state engineering with josephson-junction devices. Rev Mod Phys 73: 357–400. doi: 10.1103/RevModPhys.73.357
- 20. Caldeira A, Leggett A (1983) Path integral approach to quantum brownian motion. Physica A 121: 587–616. doi: 10.1016/0378-4371(83)90013-4
- Everitt MJ, Clark TD, Stiffell PB, Vourdas A, Ralph JF, et al. (2004) Superconducting analogs of quantum optical phenomena: Macroscopic quantum superpositions and squeezing in a superconducting quantum-interference device ring. Phys Rev A 69: 043804. doi: <u>10.1103/PhysRevA.69.043804</u>
- Armour AD, Kubala B, Ankerhold J (2015) Josephson photonics with a two-mode superconducting circuit. Phys. Rev. B 91: 184508
- Leggio B, Bellomo B, Antezza M (2015) Quantum thermal machines with single nonequilibrium environments. Phys. Rev. A 91: 012117 doi: <u>10.1103/PhysRevA.91.012117</u>

- Elouard C, Richard M, and Aufféves A (2015) Reversible work extraction in a hybrid opto-mechanical system. New. J. Phys. 17: 055018 doi: <u>10.1088/1367-2630/17/5/055018</u>
- 25. Dambach S, Kubala B, Gramich V, Ankerhold J (2015) Time-resolved statistics of nonclassical light in Josephson photonics. Phys. Rev. B 92: 054508 doi: <u>10.1103/PhysRevB.92.054508</u>
- 26. Breuer HP, Petruccione F (2002) The Theory of Open Quantum Systems. Oxford University Press, Oxford.
- 27. Alicki R (1979) The quantum open system as a model of the heat engine. J Phys A: Math Gen 12: L103. doi: 10.1088/0305-4470/12/5/007
- **28.** Davies E (1974) Markovian master equations. Comm Math Phys 39: 91–110. doi: <u>10.1007/</u> <u>BF01608389</u>
- 29. Butcher JC (2003) Numerical Methods for Ordinary Differential Equations. John Wiley.
- 30. Volz S (2007) Topics in Applied Physics 107. Springer, Berlin.