

Evaluation of Cross-Sections for n and p Induced Reactions on W Producing Hazardous Radionuclides in the Energy Range up to 3 GeV

A.Yu. Konobeyev, U. Fischer, P.E.Pereslavitsev

Objectives

- to perform cross-section evaluation for reactions on tungsten producing of hazardous radionuclides at intermediate and high energies
- to make a first step for the preparation of nuclear model codes and processing tools obtaining activation data file for tungsten isotopes at energies up to 3 GeV

p+W and n+W interactions

The main contributors to the hazard (D.Ene, Sweden)

No	nuclide	$T_{1/2}(s)$	H1(%)
1	W187	8.539E+04	17.63
2	Gd148	2.354E+09	14.14
3	Re186g	3.263E+05	12.04
4	Ta182g	9.887E+06	7.85
5	Hf172	5.900E+07	7.79
6	W-185g	6.489E+06	5.97
7	Re188	6.121E+04	5.16
8	Hf178m1	4.000E+00	4.68
9	Hf179m1	1.867E+01	2.66

Problems

- **uncertainty of nuclear model predictions in GeV region**
- **yield of isomers**
- **yield of light and heavy clusters, $Z > 2$**
- **agreement with low and high energy simulations using different codes**
examples: MCNPX calculations, available evaluated data
- **experimental data for cumulative yields and natural tungsten**

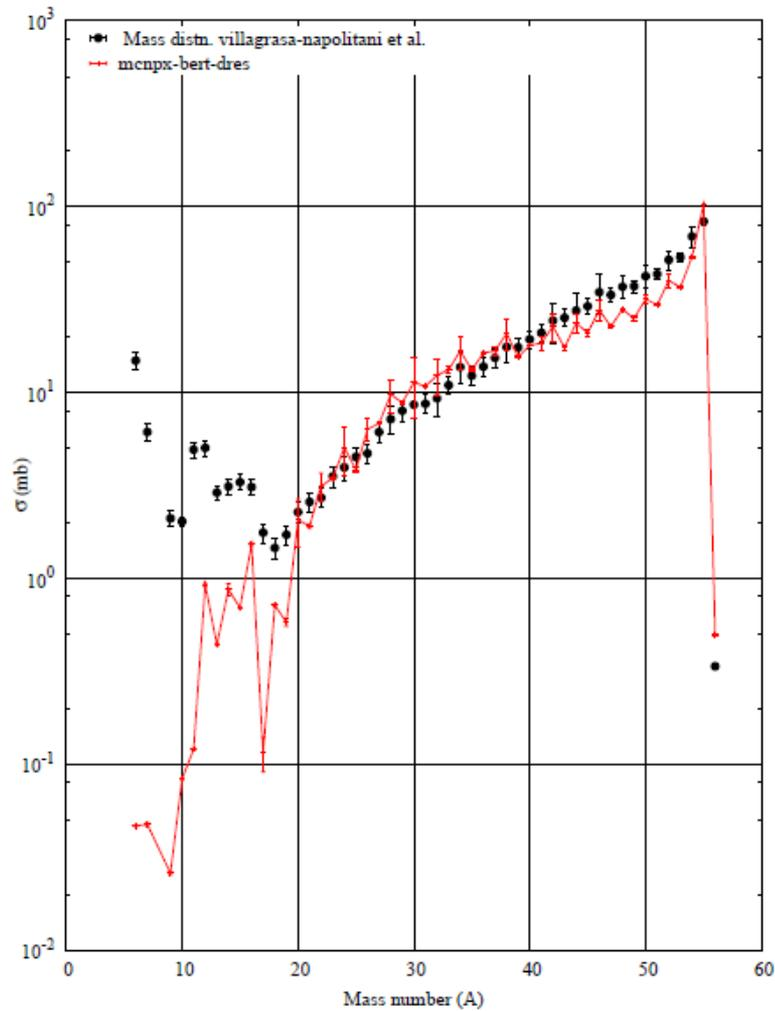
Evaluated data: JENDL-HE (up to 3 GeV)

isomers, calculations above 150 MeV

Codes: MCNPX models Weisskopf-Ewing

Bertini-Dresner, MCNPX

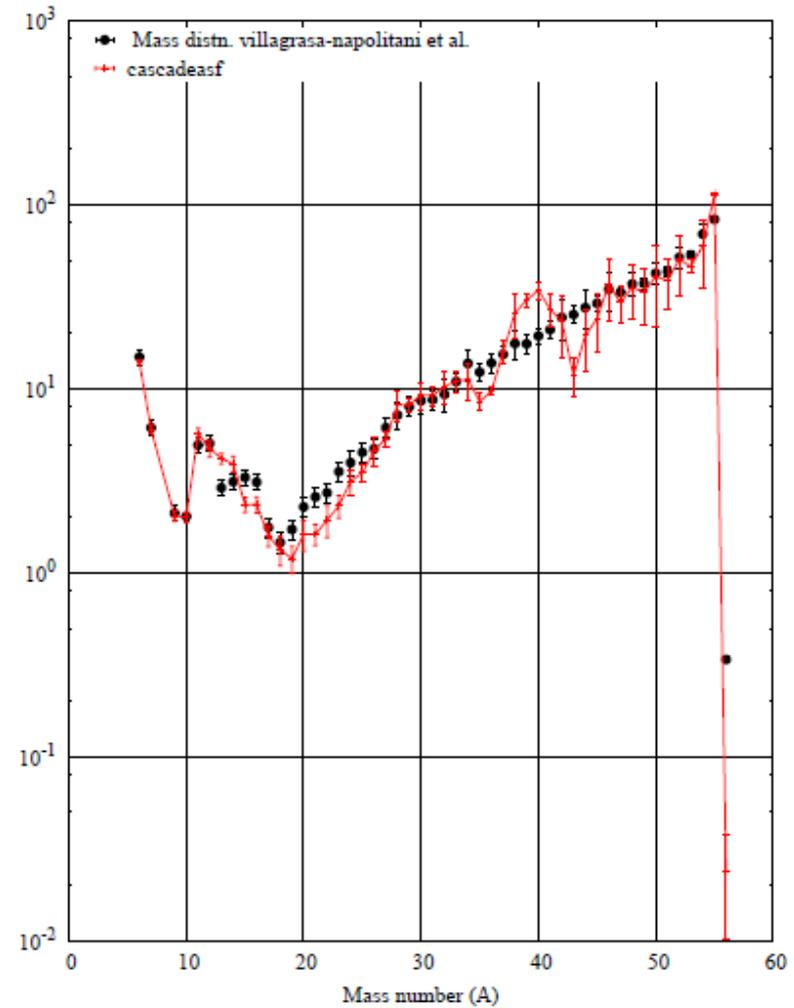
p (1000 MeV) + Fe56 -- Residue mass production



CASCADE (KIT)



p (1000 MeV) + Fe56 -- Residue mass production



Solutions

Intranuclear cascade model + Hauser-Feshbach model

CASCADE (KIT, JINR) + TALYS

Simulation of light and heavy cluster emission

Expected improvement of accuracy

CASCADE/ASF KIT, 2005

IAEA Intercomparison of spallation models , 2009

A. Stankovskiy (SCK CEN): CASCADEX: 2008

High energy model (MC) + evaporation model (deterministic): 2000, 2001

S. Yavshits, O. Grudzevich

Code implementation

Computing time due to Hauser-Feshbach and high energy of projectiles

- i) basic calculations
- ii) MC calculations for covariances

Combination of advanced and well justified approaches

- reduced uncertainty of modeling
- yields of nuclei in metastable states
- unified approach for whole energy range under consideration

Possible improvement

“hybrid” transition between PE model (TALYS) to INC (CASCADE)
at 100-200 MeV

Alternative approaches

ALICE/ASH

comparison with TALYS for $Z > 50$ for (p,x) reaction up to 150 MeV

Hybrid Monte Carlo (HMS) – Hauser-Feshbach model (TALYS)

JEFF Meeting December 2010

Independent origins of knowledge about considered reactions

Measured yields for p+W reactions

EXFOR: about 3700 (Z_R, A_R, E_0) points

independent (,IND,SIG)

cumulative (,CUM,SIG)

undefined by EXFOR compilers or by authors

Kelley, 2005 (74-W-0(P,X) ELEM/MASS,,SIG). C1225006

Statistical error only

O0768189, (74-W-0(P,X)73-TA-172,IND,SIG)

Disagreement between some measurements E.Porras (2000) and
R.Michel (2002) (74-W-0(P,X)73-TA-182,CUM,SIG)

Duplications

R.Michel (2002) O1099053 and M.Miah (2002) O1100011

Incorrect compilation

Bonardi (2011) O1884 „W-0“ is shown instead of W-186

Difference with common cross-sections evaluations

Cumulative yields

about 50 % of measurements

cumulative and/or individual data for precursors

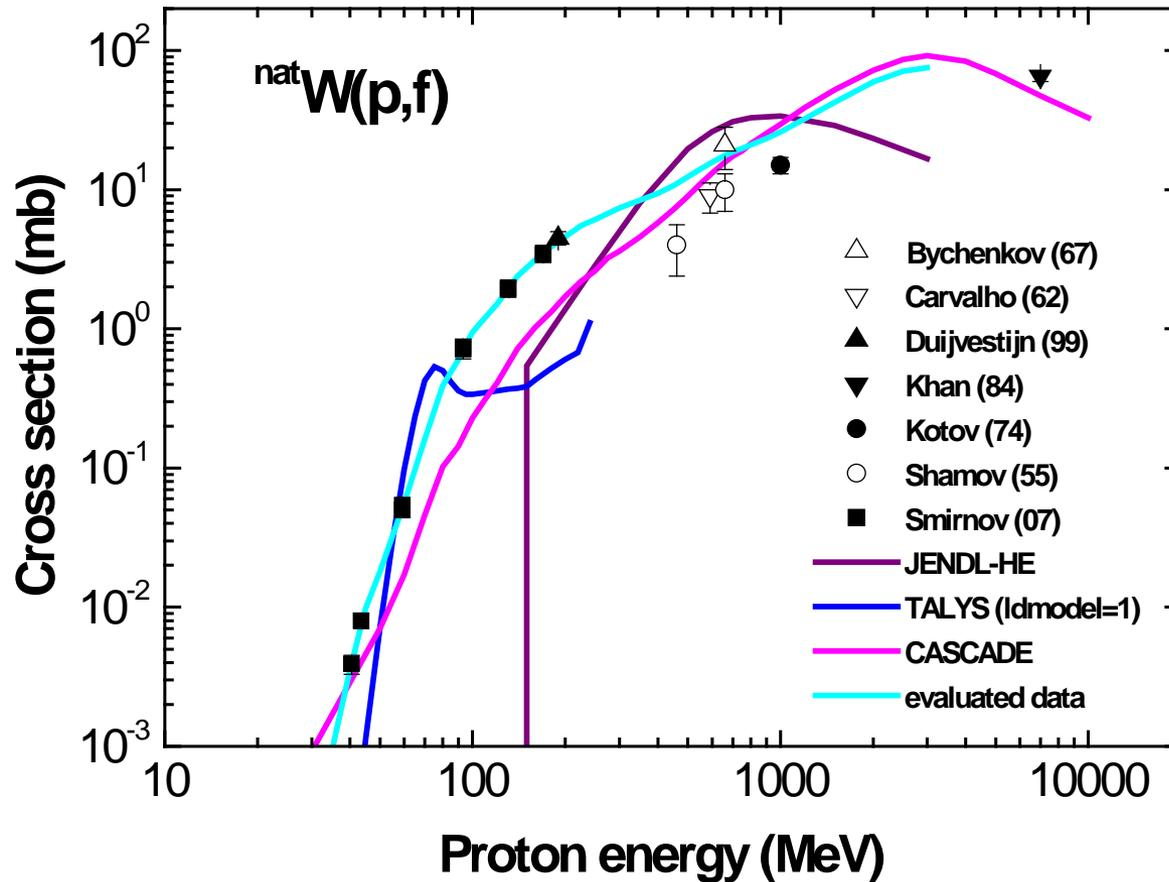
Data for natural mixture of isotopes of W

about 68 % of measurements

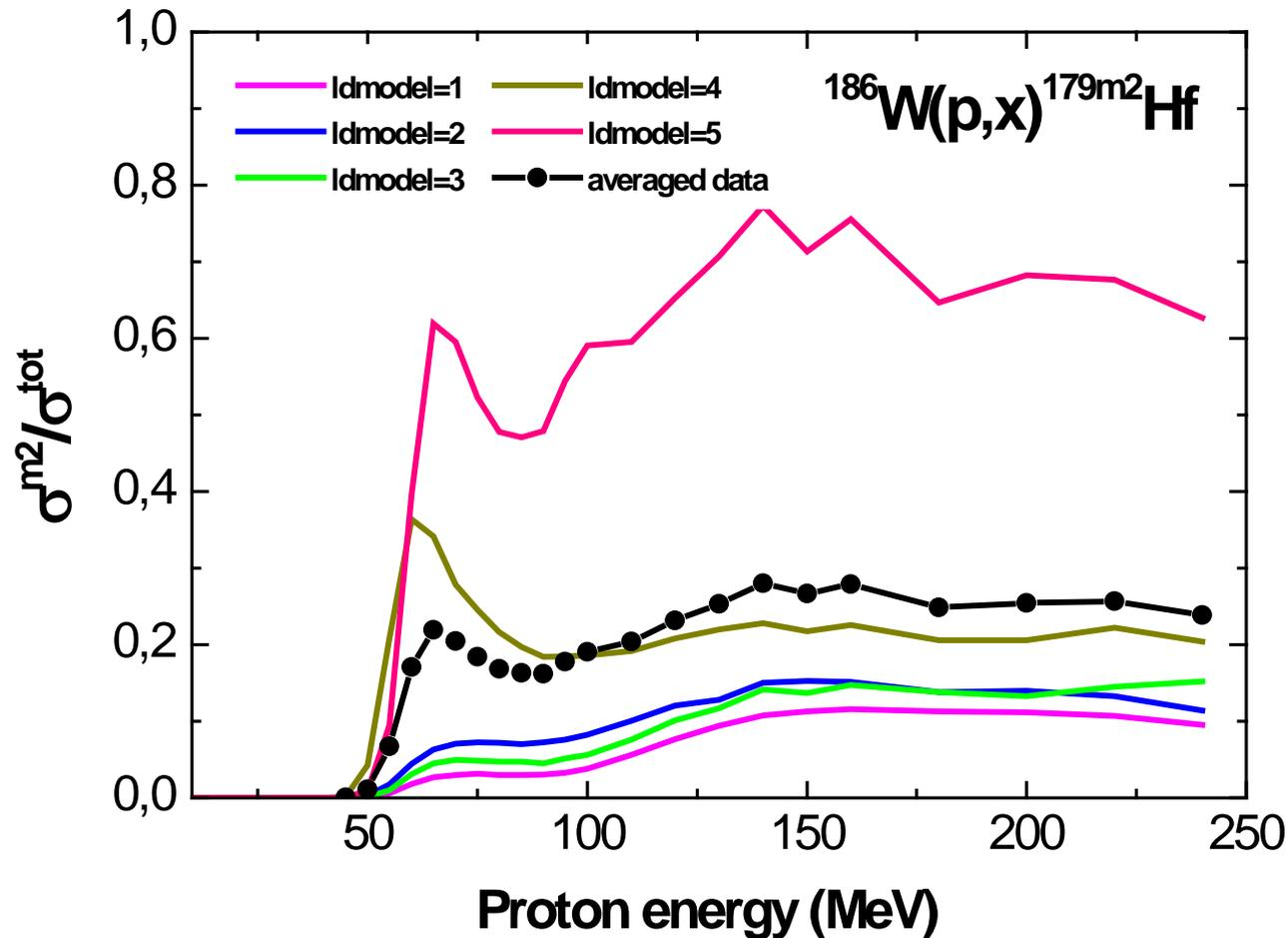
Positive influence on the quality of final data

Steps of evaluation

Correction of model parameters



Calculations using different models



Covariance information

CASCADE (KIT): INC+EQ

Evaluation of uncertainties: MC method of D.L.Smith

Parameters: a , δ , a_0 , E_d , σ for $n-n$, $n-\pi$

$p_0 = \{p_{01}, \dots, p_{0M}\}$, $\Delta p_0 = \{\Delta p_{01}, \dots, \Delta p_{0M}\}$

Covariance matrix after K histories

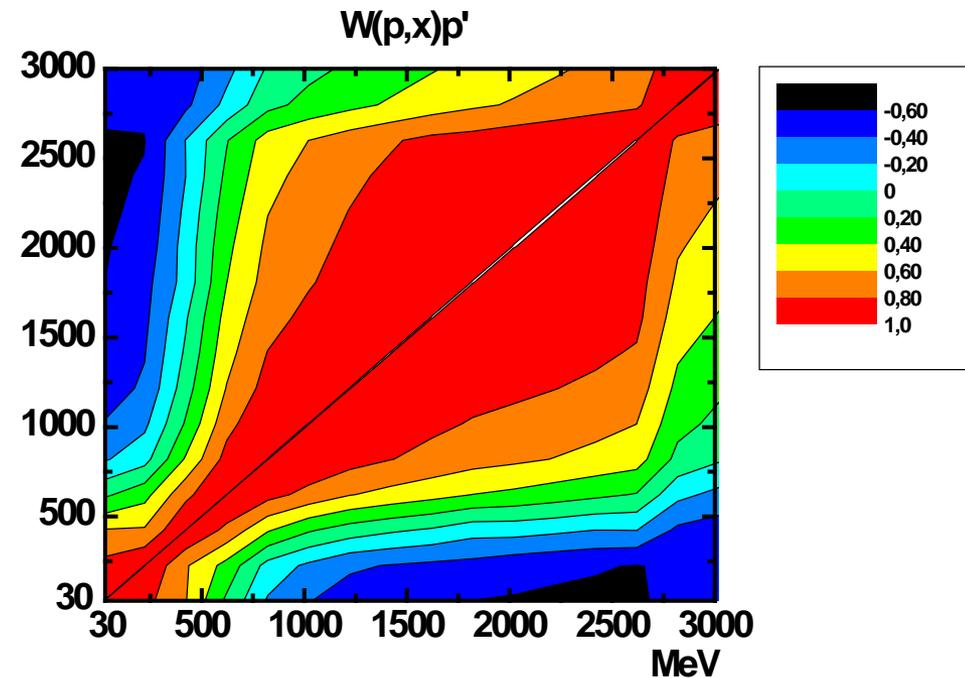
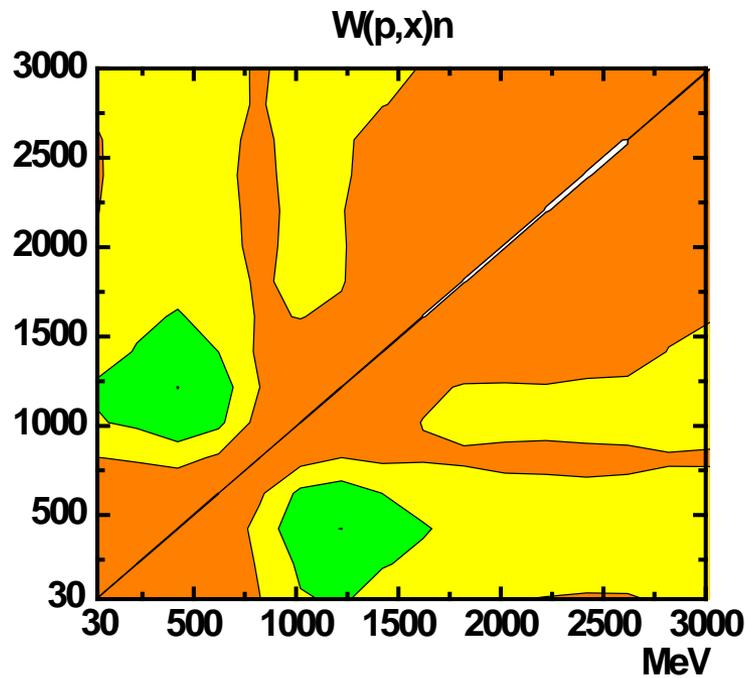
$$V_{i,j} = (1/K) \sum_{k=1,K} (\sigma_{ki} - \sigma_{0i})(\sigma_{kj} - \sigma_{0j}) \quad \text{for } i,j=1,N \text{ (energy)}$$

The time of computation $K \times N_{MC}$

K : 10,000 – 100,000

Example

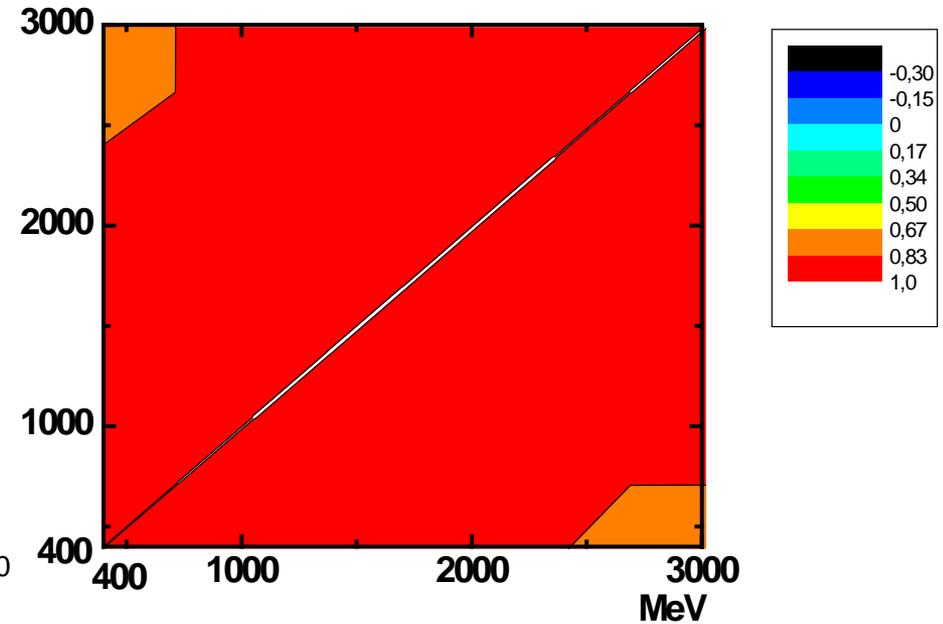
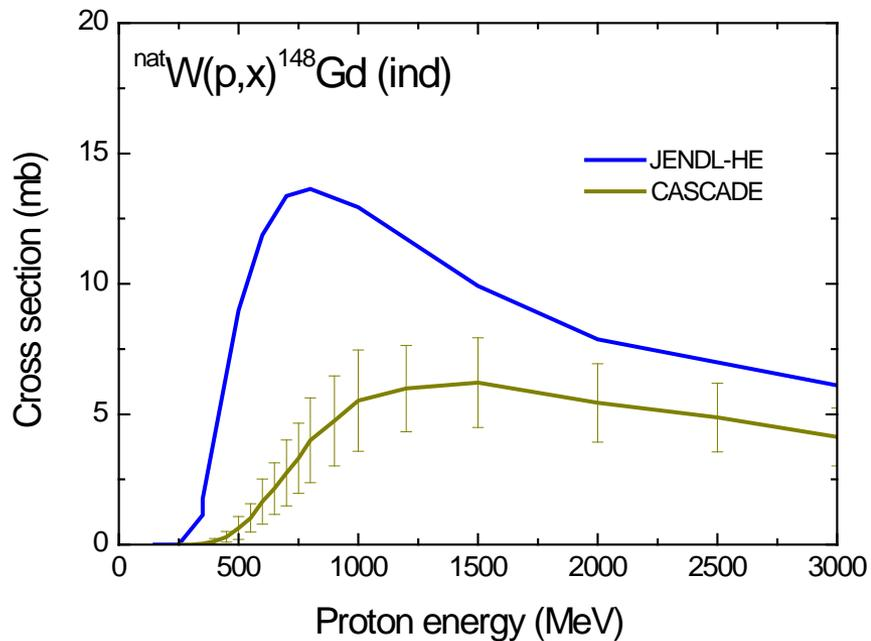
Correlation matrices for $W(p,x)n$ and $W(p,x)p'$ cross-section



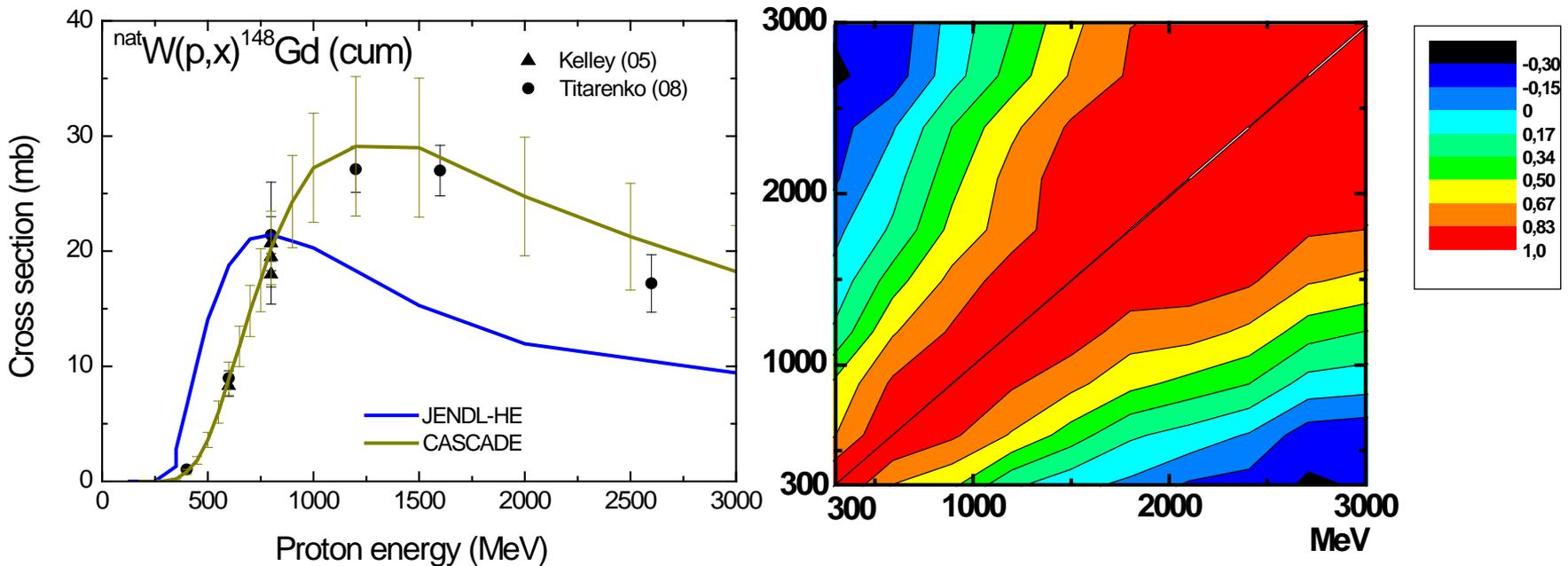
$W(p,x)^{148}\text{Gd}$

Nuclide	Average contribution to cumulative yield
Gd148	21. %
Tb148g	14. %
Tb148m	14. %
Dy148	26. %
Ho148g	0.52 %
Ho148m	0.52 %
Ho148m2	0.52 %
Ho152g	2.3 %
Ho152m	2.01 %
Er152	16. %
Yb156	1.9 %
Lu160	2.0 %

$W(p,x)^{148}\text{Gd}$

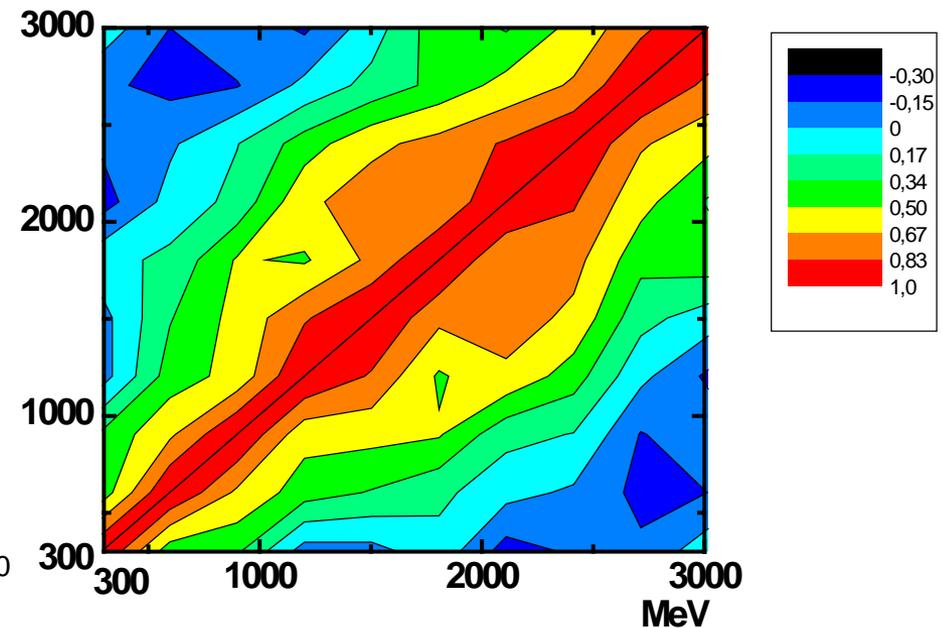
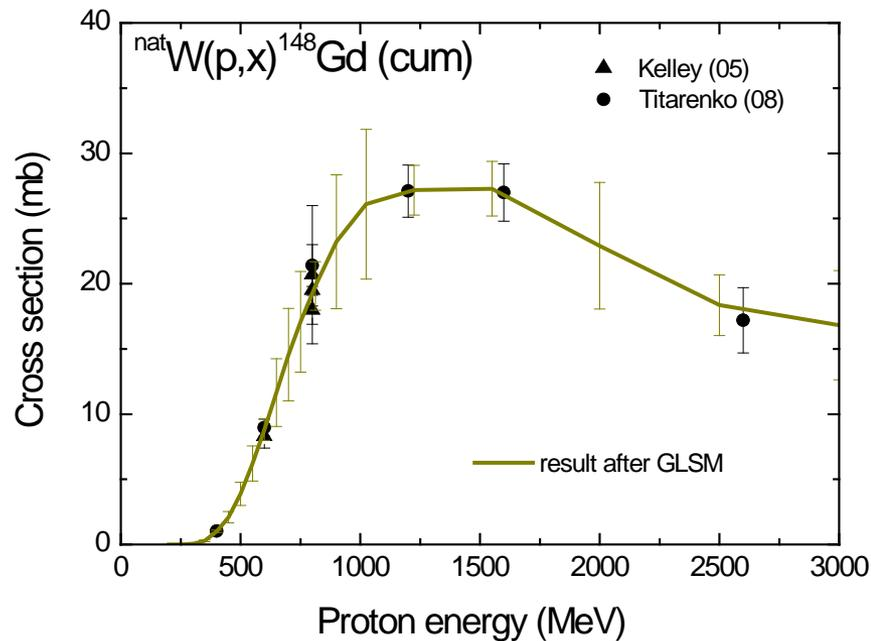


$W(p,x)^{148}\text{Gd}$ (cumulative)

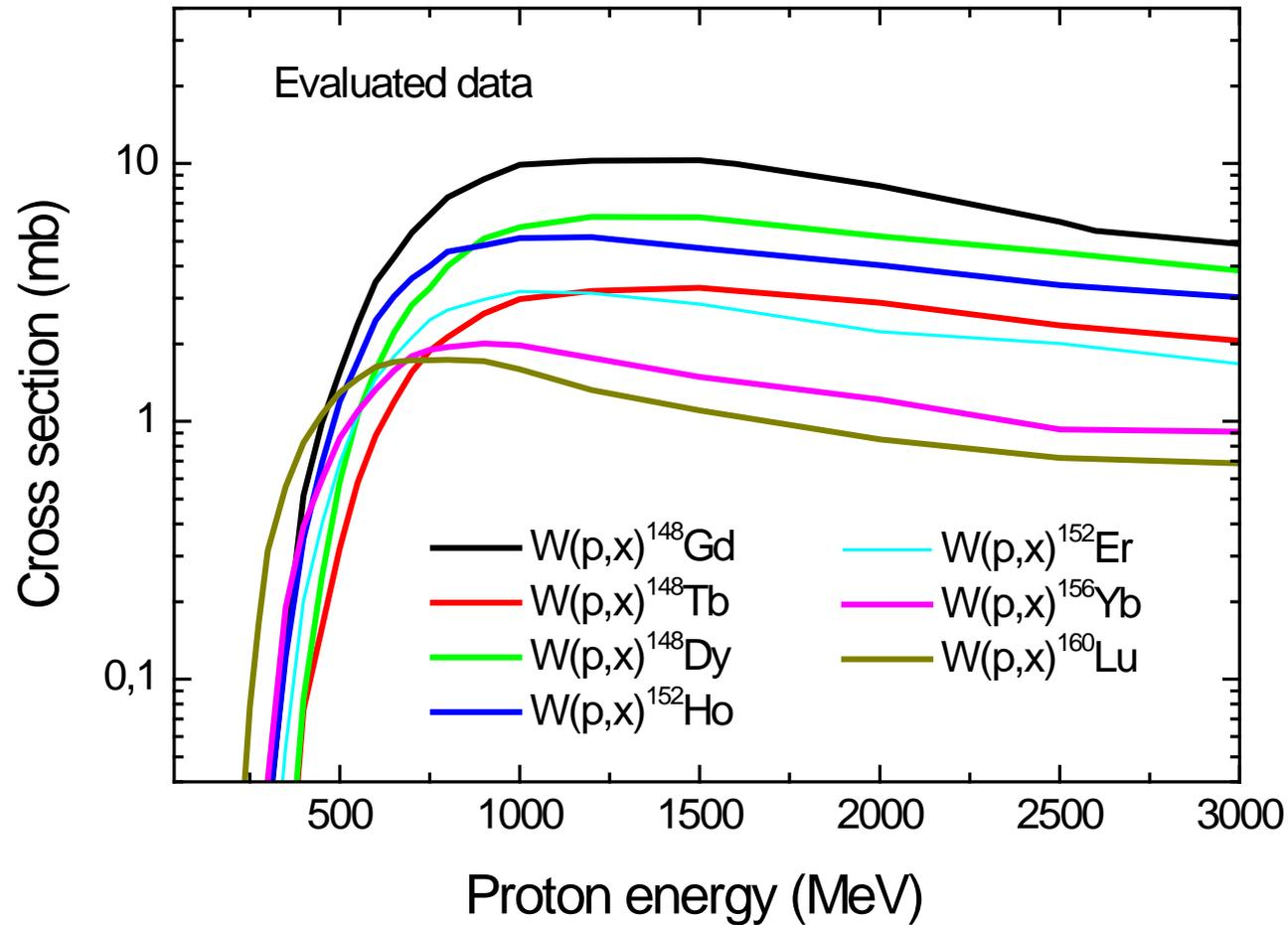


JENDL-HE: Yield of Gd148 is twice underestimated

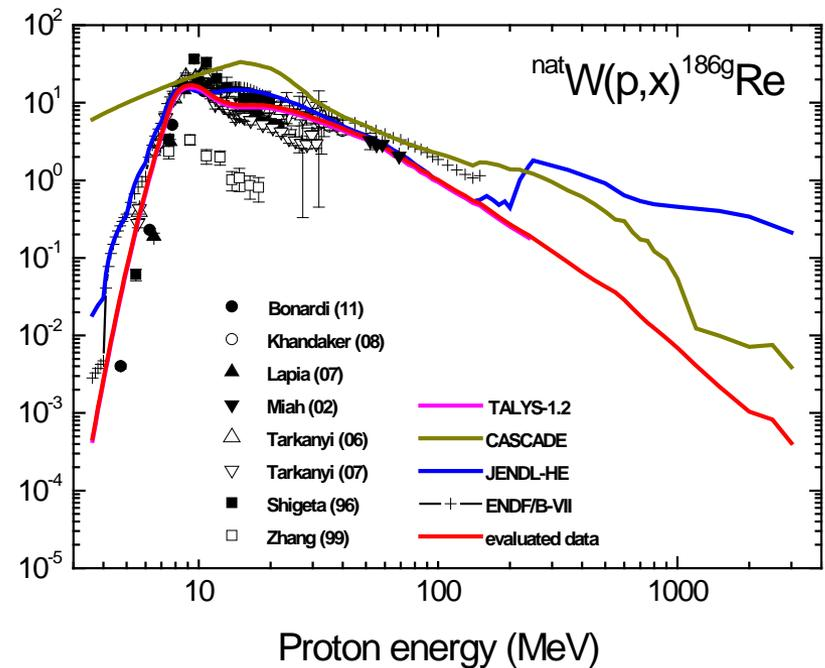
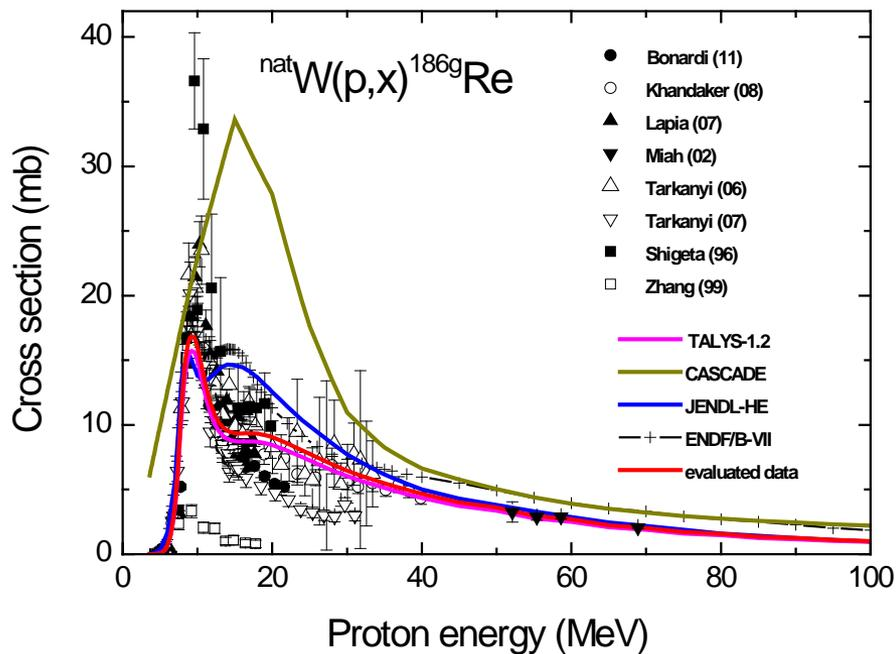
Evaluated cross-section



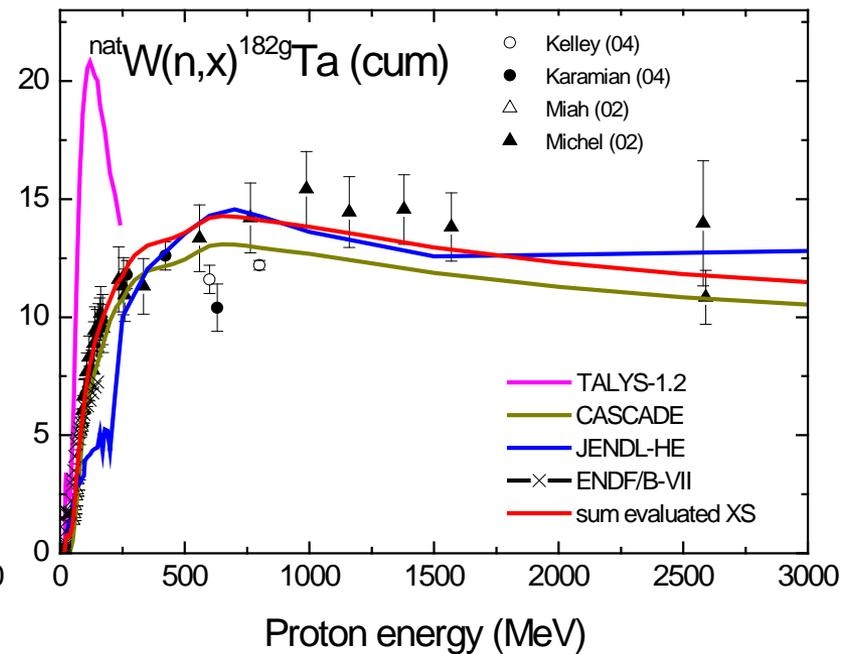
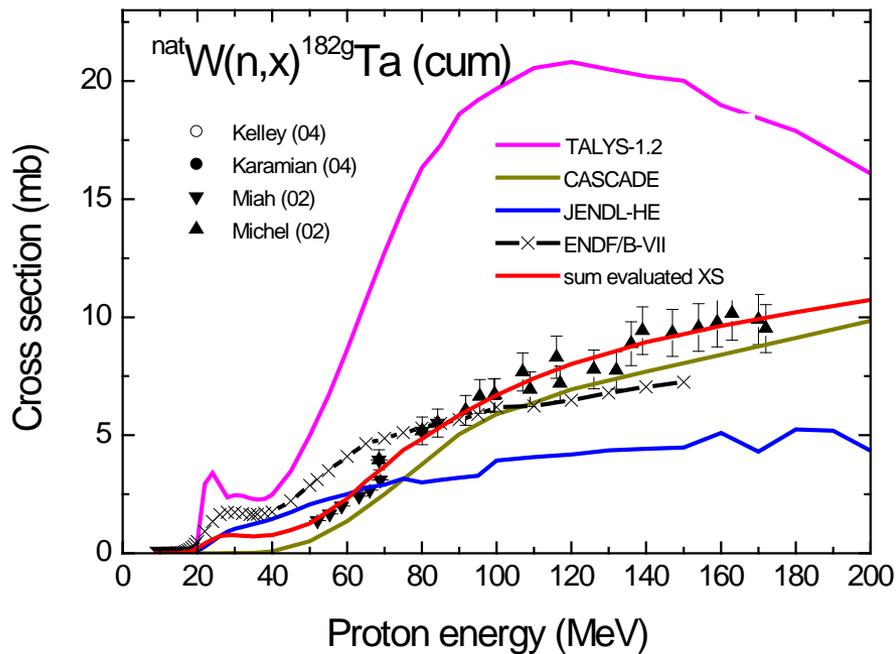
$W(p,x)^{148}\text{Gd}$



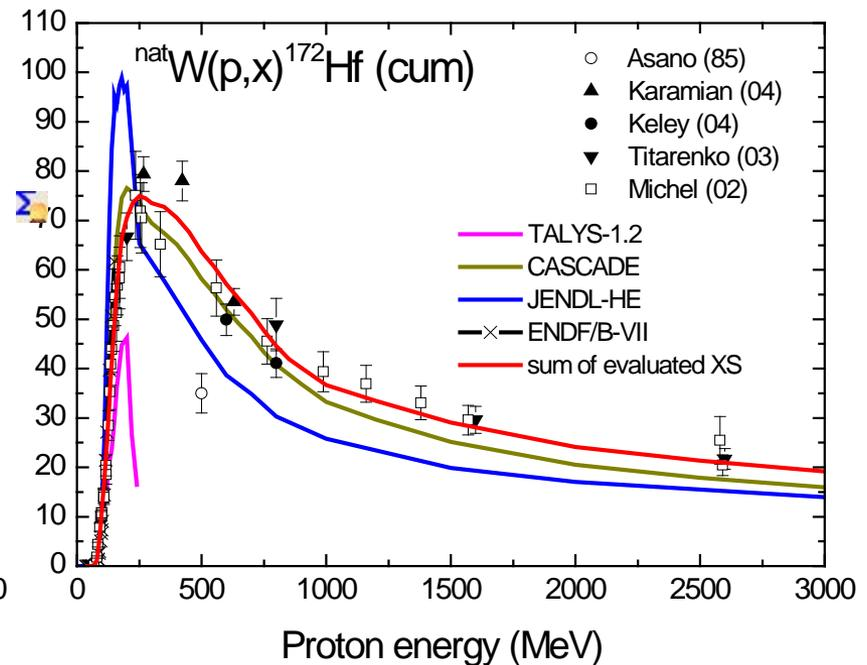
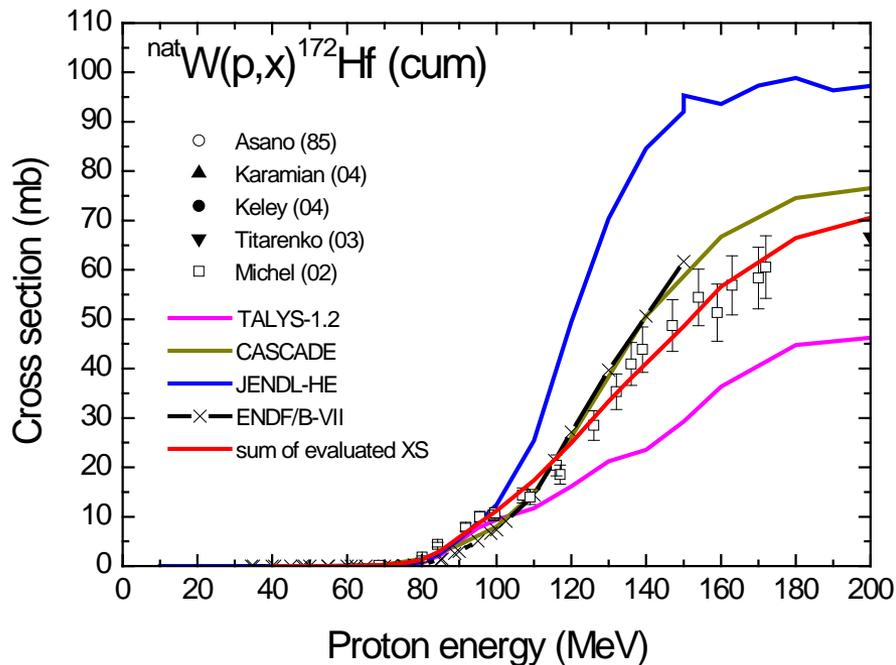
$W(p,x)^{186g}\text{Re}$



$W(p,x)^{182g}\text{Ta}$



$W(p,x)^{172}\text{Hf}$



Conclusion

Cross-sections for reactions resulting to hazardous nuclides by the nucleon irradiation of tungsten were evaluated using advanced nuclear models and experimental data at energies up to 3 GeV

The first step is made to prepare the evaluation tools for high energy applications