





Theoretical considerations on the energy balance closure

Frederik De Roo and Matthias Mauder

Karlsruhe Institute of Technology, Campus Alpin Atmospheric Environmental Research (KIT/IMK-IFU) Garmisch-Partenkirchen

◆□▶ ◆□▶ ◆三▶ ◆三▶ 三三 のへで

Overview

The energy balance closure problem

• Heterogeneity at the landscape scale

◆□▶ ◆□▶ ◆□▶ ◆□▶ ● ● ●

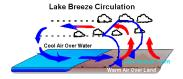
- Possible causes for the imbalance
- Secondary circulations

Heat fluxes and averages

Near-surface energy budget


Mesoscale circulations... what about smaller scales?

Lake breeze, valley wind Oasis effect, urban heat island Leading edge effect



◆□▶ ◆□▶ ◆□▶ ◆□▶ ● ● ●

In simulations, often idealized heterogeneities:

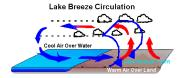




Chessboards and zebra patterns

Mesoscale circulations... what about smaller scales?

Lake breeze, valley wind Oasis effect, urban heat island Leading edge effect



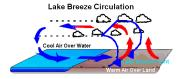




Why has a zebra stripes? (Ruxton, *Mammal Rev* 2002) Predator/parasite avoidance, social benefits, <u>thermoregulation</u> "rotary breezes could be created by differential heating"

Mesoscale circulations... what about smaller scales?

Lake breeze, valley wind Oasis effect, urban heat island Leading edge effect



ション ふゆ く 山 マ チャット しょうくしゃ

Of course, we aim for realistic simulations:






How do these patched heterogeneous landscapes influence the surface energy budget?

Mesoscale circulations... what about smaller scales?

Lake breeze, valley wind Oasis effect, urban heat island Leading edge effect



ション ふゆ く 山 マ チャット しょうくしゃ

Of course, we aim for realistic simulations:





How do these patched heterogeneous landscapes influence the surface energy budget?

Turbulent fluxes of latent and sensible heat often add up to only 70–90 % of the available energy

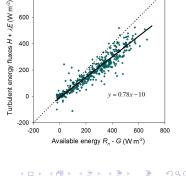
Surface energy budget:
$$R_n - G = LE + H$$

Turbulent fluxes measured by eddy covariance towers, scintillometry, aircraft data

Closure problem: eddy covariance underestimates turbulent fluxes

LSM etc. use surface fluxes as boundary conditions Partitioning of missing flux?

(Stoy and Mauder 2011)



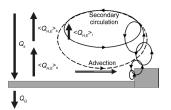
800



Possible causes for the underestimation of turbulent fluxes

Storage terms give phase lag (Leuning et al '12) Small remainder of nonclosure possibly from flux-divergence

Instrumental errors (Frank et al '12; Kochendorfer et al '13) for non-orthogonal sonic anemometers



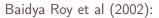
Advection effects (Foken 2008) quasi-stationary secondary circulations in heterogeneous terrain EC towers cannot capture mean flow

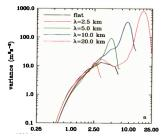
Correlation between terrain characteristics and air circulation creates systematic underestimation of the energy budget

Secondary circulations in heterogeneous terrain


Inagaki et al (2006) turbulent mesoscale circulations which carry part of the imbalance

Stoy et al (2013) correlation between non-closure and terrain heterogeneity





Shift from turbulent to mean transport:



Nonclosure issues:

• At measurement heights?

• Quantification

Overview

The energy balance closure problem

Heat fluxes and averages

• Webb, Pearman and Leuning (1980)

▲□▶ ▲□▶ ▲□▶ ▲□▶ ▲□ ● ● ●

Near-surface energy budget

Heat fluxes as defined by Webb, Pearman & Leuning (1980)

No net vertical transport of dry air: $\overline{\rho_d w} = 0$

Latent heat flux from mixing ratio: $\lambda E = \lambda \rho \overline{w'r'}$

$$H = c_{pd} \overline{\rho_d w (T - T_b)} + c_{pv} \overline{\rho_v w (T - T_b)} \approx c_p \, \overline{\rho} \, \overline{w' T'}$$

"Here T_b , taken as constant at any given height, represents roughly an assumed initial "base" temperature from which each element of air is warmed (or cooled) during the vertical transfer of heat supplied (or removed) at the underlying surface. Even though T_b is not amenable to precise specification, it is included because the heat imparted to and carried by each parcel of air is represented by the temperature change, $T - T_b$, not the temperature T itself."

 T_b drops out in homogeneous terrain, what when heterogeneous?

Overview

The energy balance closure problem

Heat fluxes and averages

Near-surface energy budget

- Expression from first principle
- Base temperature and base humidity

・ロト ・ 日 ・ ・ 日 ・ ・ 日 ・ ・ つ へ ()

Energy balance closure in a formula

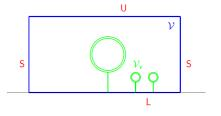
Commonly: $R_n - G = LE + H$

Yet experiments find $R_n - G \ge LE + H$

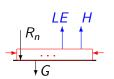
True expression above the surface

$$R_n - G = LE_{(t)} + H_{(t)} + \Delta$$

Additional advection and accumulation terms



Control volume (no air parcels!) Air + canopy Energy conservation Boussinesq approximation Surface layer (EC towers)





An expression for the (time-averaged) imbalance Δ

$$\begin{split} & H_m + \lambda E_m \\ & H_{\parallel} + \lambda E_{\parallel} \\ & \frac{1}{\delta t} \left[\int \rho c_v T \, \mathrm{dz} \right]_t^{t + \delta t} \\ & g z_v E_v \\ & \frac{1}{\delta t} \left[\left[K_v \right]_t^{t + \delta t} \\ & - \int \mathbf{v} \cdot \nabla p \, \mathrm{dz} \\ & L_p \left(F_{pg} - F_p - F_{p\parallel} \right) \\ & \frac{1}{\delta t} \left[\int \rho \left(\lambda q - L_p q_p \right) \mathrm{dz} \right]_t^{t + \delta t} \end{split}$$

mean upward fluxes laterally advected fluxes thermal energy accumulation potential energy accumulation kinetic energy accumulation minor rest term $\rm CO_2$ flux due to photosynthesis water and $\rm CO_2$ accumulation

Necessary to estimate magnitude of these terms, with:

$$ar{w} \sim 1 \,\mathrm{cm/s}$$
; $u \sim 4 \,\mathrm{m/s}$; $abla p \sim 0.1 \,\mathrm{Pa/m}$
 $z_m \sim 2 \,m$; $\delta T / \delta t \sim 2 \,\mathrm{K/hr}$; $ar{q} \sim 3 \,\mathrm{g/m^3}$

Advection terms largely cancel each other out but leave a remainder of the order of the imbalance

 $\frac{1}{\delta t} \left[\int \rho c_v T dz \right]_{t}^{t+\delta t}$ $gz_v E_v$ $\frac{1}{\delta t} [K_v]_t^{t+\delta t}$ $-\overline{\int \mathbf{v} \cdot \nabla p \, \mathrm{dz}}$ $L_p \Big(F_{pg} - F_p - F_{p\parallel} \Big)$ $-\frac{1}{\delta t} \left[\int \rho \boldsymbol{q}_{\boldsymbol{p}} \mathrm{dz} \right]_{t}^{t+\delta t} \right)$ $\frac{1}{\delta t} \left[\int \rho \lambda \boldsymbol{q} \mathrm{dz} \right]_{t}^{t+\delta t}$

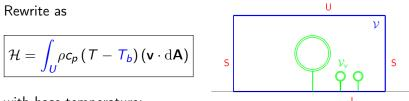
 $1 \,\mathrm{W/m^2}$ in air $\sim 50 \,\mathrm{W/m^2}$ (Leuning et al 2012) $10^{-5} \lambda E$ (cf Oncley et al 2007) same order as next term $1 \,\mathrm{W/m^2}$ 10% ($R_n - G$) under very productive circumstances (Meyers & Hollinger 2004) $0.6 \,\mathrm{W/m^2}$

 $H_m \sim 4000 \,\mathrm{W/m^2}$; $\lambda E_m \sim 80 \,\mathrm{W/m^2}$; $H_{\parallel} + \lambda E_{\parallel}$ Simulations: $H_{\rm e} \sim 10^4 \,\mathrm{W/m^2}$; $H_m + H_{\parallel} \sim 10 - 10^2 \,\mathrm{W/m^2}$

The base temperature incorporates advection effects

Sum of sensible heatflux through upper boundary and advected flux

$$\mathcal{H} = \int_{U} \rho c_{p} T \left(\mathbf{v} \cdot \mathrm{d} \mathbf{A} \right) + \int_{S} \rho c_{p} T \left(\mathbf{v} \cdot \mathrm{d} \mathbf{A} \right)$$



with base temperature:

$$T_{b} = -\frac{\int_{S} \rho c_{p} T \left(\mathbf{v} \cdot d\mathbf{A} \right)}{\int_{U} \rho c_{p} \left(\mathbf{v} \cdot d\mathbf{A} \right)}$$

- 日本 - (理本 - (日本 - (日本 - 日本

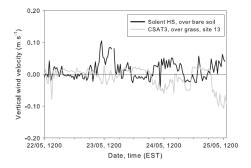
From conservation of air and incompressibility: $T_b \approx < T >_S$

Similar procedure for base humidity q_b

Advection effects important when secondary air circulation driven by local temperature differences

$$\mathcal{H} = \overline{\rho c_p w \left(T - T_b \right)} \qquad \text{means correlation of}$$

- vertical wind
- temperature difference between upward and advected air



Difficult in practice cf. Mauder et al ('08, '10)

- spatiotemporal average over nearby stations
- better results for sensible than for latent heat

From simulation: $\operatorname{Var}[q_b(t)]$ stronger than $\operatorname{Var}[T_b(t)]$ $T_b(t)$ different from constant T_b in WPL => $w'T'_b$ Theoretical considerations on the energy balance closure

Additional terms appearing in near-surface energy budget Importance of advection and storage

Interpretation to the base temperature of WPL (1980) Average temperature over lateral sides of control-volume Allows – in principle – to account for advection effects

Secondary circulations in heterogeneous terrain as a cause for the non-closure of the energy balance especially when storage/NPP is low

Overview

The energy balance closure problem

Heat fluxes and averages

Webb, Pearman and Leuning (1980)Kowalski (2012)

・ロト ・ 日 ・ ・ 日 ・ ・ 日 ・ ・ つ へ ()

Near-surface energy budget

Averaging procedures: a matter of taste?

Kowalski (2012) seeks alternative "correct" averages that satisfy physical laws without corrections

"Boundary layer meteorology [...] clearly suffers from a grave and persistent fault. The inability to close the surface energy budget [...] suggests possible errors in basic methodology, within which accurate averaging procedures are critical."

"For studies of eddy transport, and micrometeorology in particular, [...] imprecisely determined averages of state and flow variables bias the perturbation variables over the entire averaging domain and thereby skew estimates of mass, heat, and momentum exchange."

For example, ideal gas law (e.g. Stull '88): $\bar{p} = \mathcal{R}\bar{\rho}\bar{T} + \mathcal{R}\,\overline{\rho'T'}$

Define $\tilde{T} = \bar{T} + \overline{\rho' T'} / \bar{\rho}$ such that $\bar{p} = \mathcal{R} \bar{\rho} \tilde{T}$

Averaging procedures: a matter of taste?

Kowalski raises valid remarks about sample & ensemble means BUT

(1) Impossible to satisfy multiple laws/definitions at once

$$ilde{T} = ar{T} + rac{\overline{
ho'T'}}{ar{
ho}}
eq ar{T} + rac{\overline{(
ho c_{m{
ho}})'T'}}{(
ho c_{m{
ho}})}$$

=> corrections always needed

When corrections are taken into account traditional averages remain equally valid

(2) Necessary to go beyond Boussinesq approximation? Otherwise only triple correlation $H = c_p \overline{\rho' T' w'} + q$ -terms