# **Bio-Inspired Algorithms for Dynamic Resource Allocation in Cognitive Wireless Networks**

T. Renk · C. Kloeck · D. Burgkhardt · F. K. Jondral · D. Grandblaise · S. Gault · J.-C. Dunat

Published online: 30 June 2008 © Springer Science + Business Media, LLC 2008

Abstract Regulation will experience enormous changes in the near future resulting in seamless connectivity by spectrum borders. A promising approach in this context is dynamic spectrum allocation which leads to a more flexible access to spectral resources by employing intelligent radio devices called cognitive radios. This paper is concerned with bio-inspired approaches that exploit distribution in multi-radio environments where many users have to share a finite resource harmoniously. Three applications of bio-inspired techniques are described. The first one deals with the detection of spectrum holes whereas the second one describes resource allocation in orthogonal frequency division multiple access based systems. The third one is concerned with distributed resource auctioning.

T. Renk (⊠) · C. Kloeck · D. Burgkhardt · F. K. Jondral Institut für Nachrichtentechnik, Universität Karlsruhe (TH), Karlsruhe, Germany e-mail: renk@int.uni-karlsruhe.de

C. Kloeck e-mail: kloeck@int.uni-karlsruhe.de

D. Burgkhardt e-mail: burgkhardt@int.uni-karlsruhe.de

F. K. Jondral e-mail: fj@int.uni-karlsruhe.de

D. Grandblaise · S. Gault · J.-C. Dunat Motorola Labs Paris, Parc-les-Algorithmes, Paris, France

D. Grandblaise e-mail: david.grandblaise@motorola.com

S. Gault e-mail: sophie.gault@motorola.com

J.-C. Dunat e-mail: jcdunat@motorola.com **Keywords** cognitive radio • swarm intelligence • spectrum opportunities • dynamic resource allocation

# **1** Introduction

In the near future wireless communications will bear little similarities to currently used systems. The demand for multi-media communications and seamless access to heterogeneous mobile networks is extremely rising and this tendency is expected to continue in the next few years. Unfortunately, spectrum allocation today is very inflexible. A further drawback due to complicated and time-consuming regulatory issues is an inefficient utilization of spectral resources. In order to overcome these barriers, advanced resource access algorithms and sharing techniques must be employed [1, 2]. Here, resource is not only restricted to the most common terms of power and bandwidth, but also means timeslots in time division multiple access systems, (orthogonal) codes in code division multiple access systems, and different sub-carriers in orthogonal frequency-division multiple access (OFDMA) systems. Furthermore, all thinkable combinations of the above mentioned aspects can be envisaged.

Sharing processes can be seen as interaction between different individuals in a social community. This step creates the ability that a group of identical individuals (cognitive radios in this purpose) executes complex tasks which would not be possible if each cognitive radio acted as a stand-alone device. Consequently, collaboration among several radios within multi-user environments must be exploited. In addition, suitable sharing algorithms can only be employed if individual quality of service (QoS) constraints for multi-media applications are met in an efficient and accomplishable manner.

Distributed access and sharing algorithms work very well in single operator scenarios. With a growing number of mobile terminals, e.g., in a cell, it becomes computationally complex for a central entity such as a base station to make decisions with respect to adaptive resource allocation. Moreover, such an approach would surely be infeasible due to feedback and signalling efforts. In contrast to that, distribution transfers decision-making processes to individual terminals, thus reducing complexity and considerably increasing network scalability.

After highlighting the advantages swarm intelligence, the detection of spectrum holes and resource allocation in OFDMA based systems are described in Section 2. The next section deals with distributed resource auctioning, where a specific belief function is introduced that is an estimation of the cumulative distribution function. Finally, Section 4 concludes the paper.

# 2 Swarm intelligence

# 2.1 Advantages of swarm intelligence

Swarm intelligence based systems are very flexible and robust with respect to environmental constraints and disturbances which makes them very attractive for technical realizations [3, 4]. Moreover, swarm intelligence inherits some important advantages such as:

- *Scalability:* The number of individuals can be adapted to the network size.
- *Fault tolerance:* Since the behavior of a swarm is not controlled by a centralized entity, the loss of a few individuals does not cause catastrophic failure.
- *Adaptation:* The swarm can react to environmental changes due to the fact that each individual has the ability to adapt. This leads to a high value of flexibility.
- *Speed:* Changes in the network can be spread very quickly among network users.
- *Modularity:* Individuals act independently of other network layers.
- *Autonomy:* Little or no human control is required. This decentralized or agent-based aspect leads to a much faster speed of convergence.
- *Parallelism:* Operations of individuals are executed in a parallel manner.

The following subsections describe two examples where swarm intelligence can applicatively be used.

# 🖄 Springer

#### 2.2 Detection of spectrum holes

The detection of spectrum opportunities is one major task in the research area of dynamic spectrum allocation. This fact becomes even more important in the context of cognitive radio which is aware of environmental changes and has the ability to act accordingly. A wellknown method for the detection of occupied spectrum is energy detection where a decision on use/no use of spectrum is simply done by judging the strength of the detected signal within a predefined bandwidth. Another possibility is cyclostationary based detection. Here, inherent characteristics of modulated signals are exploited that can additionally be used in the receiver for parameter estimation [5].

This section describes the detection of spectrum holes with the intention to build up reliable communications by using swarm intelligence based systems. The motivation for this approach comes from fauna, i.e., foraging, where every bird sees through the eyes of all the other birds, thus increasing the detection probability of finding food. It is true that each mobile terminal may scan the whole frequency range, but this obviously is no proper solution as it takes too much time and is too power-consuming [5].

A schematic overview on the logical process is illustrated in Fig. 1. First, a number of cognitive radios in a network clusters to a swarm that is then sub-divided into several cognitive sub-networks. The sub-networks are afterwards scattered over the search space. Within each sub-network, two actions are performed. First, the scanning of the search space for spectrum opportunities

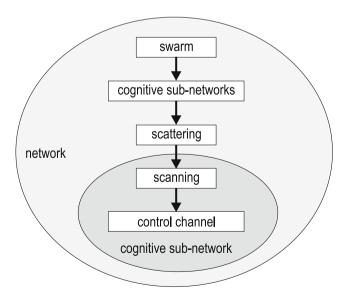


Figure 1 Logical process for the sub-division of a swarm into cognitive sub-networks and the search for spectrum opportunities

and second, communication on search results over a common control channel. This process is described in detail in the following paragraphs.

Consider a network consisting of K cognitive radios. These radios can then be merged into a swarm of K individuals. In order to meet scalability issues, this swarm will then be divided into N cognitive subnetworks where each sub-network consists of M < Kcognitive radios. With respect to interference issues, it becomes obvious that time, frequency, location, and QoS guarantees (this becomes more and more important due to an increasing demand for multi-media applications) must be considered for clustering. Clever clustering techniques help to reduce the search period enormously, whereas bad clustering not only enlarges the search period but can also lead to a higher and probably not acceptable degree of interference. For the sake of simplicity, each cognitive sub-network is meant to have the same number of cognitive radios (see Fig. 2). The cognitive sub-networks will then be scattered equidistantly over the frequency space. Let the overall bandwidth be denoted as B. Then, each cognitive sub-network is in charge of a bandwidth

$$B_i = \frac{B}{N}, \quad i \in \{1, 2, \dots, N\}.$$
 (1)

Eventually, each sub-network will be split up and each cognitive radio will scan a frequency range of

$$B_{ij} = \frac{B_i}{M} = \frac{B}{N \cdot M}, \quad j \in \{1, 2, \dots, M\},$$
 (2)

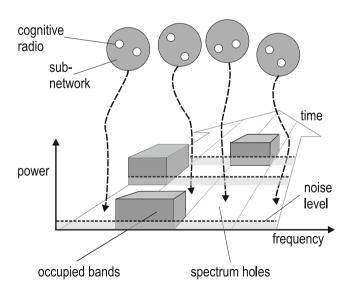


Figure 2 Schematic description of the process of spectrum holes detection with respect to the three dimensions of time, frequency, and power. A channel is considered to be allocated if the power level exceeds the noise level. Here, K = 8, N = 4, and M = 2

which is much smaller than it would be the case if a single mobile terminal had to scan the whole range. Say the time it takes a single radio to scan the whole bandwidth B is  $\tau$ , then this parallelizing process reduces scanning time for each mobile terminal to

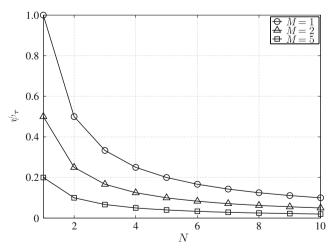
$$\tau_{ij} = \frac{1}{N \cdot M} \cdot \tau = \psi_{\tau} \cdot \tau, \tag{3}$$

where  $\psi_{\tau}$  is indicated as time saving factor. This factor is depicted versus the number of cognitive subnetworks, N, in Fig. 3. As parameter the number of cognitive radios in each sub-network, M, was used. For the simple scenario considered in this paper, it becomes clear that  $\psi_{\tau}$  is the reciprocal of the number of cognitive radios in the swarm. Furthermore, it can be stated that  $\psi_{\tau}|_{N=1} = 1/M$  and  $\lim_{N\to\infty} \psi_{\tau} = 0$ . Of course, these simple relations do not hold any longer if information bearing beacon channels are previously excluded from the overall bandwidth and experience values in terms of statistical expressions are included in the considerations.

After the scanning process each cognitive radio communicates its results to all other radios within its cognitive sub-network via a common control channel. The control channel can either be

- a dedicated frequency channel beyond the utilized frequencies or
- 2) a channel that is expanded over the whole utilized frequency range by applying code spreading techniques.

For the broadcasting of the information each cognitive radio has to write its results into its assigned row of the  $M \times L$  allocation matrix  $\mathbf{A}(\cdot)$ . The number of columns,



**Figure 3** Time saving factor  $\psi_{\tau}$  versus the number of cognitive sub-networks. Parameter is the number of cognitive radios within a sub-network

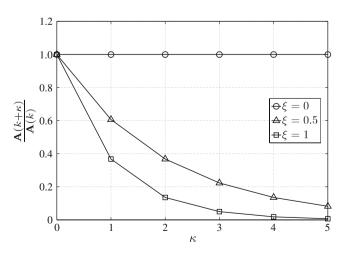
L, depends on the frequency resolution. Since most real-world problems change with time, the dynamic behavior of spectrum occupation must be taken into account. Therefore, a decay factor is introduced whose purpose can be compared to that of pheromones in ant colonies [3]. Pheromones enable ants to find the shortest path towards food and back. Each ant lays a trail of pheromone while walking towards the food and each ant prefers the path with the highest amount of pheromone. Because of the decay factor, allocation information decreases exponentially with time. This yields to

$$\mathbf{A}(k+\kappa) = \mathbf{A}(k) \cdot \exp\left(-\xi\right), \quad \xi \ge 0, \tag{4}$$

where k describes the time variable,  $\kappa$  is the decay period,  $\exp(-\xi)$  is the above mentioned decay factor, and  $\xi$  is the decay rate. Though the decay rate might be changed with time, it remains constant over one decay period thus leading to a linear decrease. Figure 4 illustrates the decay factor versus the decay rate  $\kappa$  for three different parameter values of  $\xi$ . It can easily be seen that

$$\lim_{\kappa \to \infty} \mathbf{A}(k+\kappa) = \begin{cases} \mathbf{A}(k) & : \quad \xi = 0\\ 0 & : \quad \xi > 0 \end{cases}.$$
 (5)

After each cognitive radio in a sub-network is satisfied, information on left spectrum opportunities can be communicated between the masters of each subnetwork. The master might be the first cognitive radio that claims this title via broadcasting a beacon. With this information it is possible for cognitive radios of other sub-networks that momentarily suffer from spectrum scarcity to connect properly. Another possibility after convergence is a principle that is similar to the anti-convergence principle introduced in [6]. All radios



**Figure 4** Decay factor versus decay period  $\kappa$ . Parameter is the decay rate  $\xi$ 

that did not have the chance to find proper spectrum opportunities to build up communications form a new swarm and the whole process starts again. This sounds logical since spectrum allocation is a highly variable and dynamic process that changes in time.

# 2.3 Resource allocation in OFDMA based systems

### 2.3.1 Background

One important challenge in the management of a population of cognitive radios is how the available radio resource can be assigned in an optimal way to each individual cognitive radio without a central controller [7]. With respect to that question, this paragraph addresses how a distributed allocation technique inspired from swarm intelligence can allocate uplink sub-carriers between cognitive radios using OFDMA as a multiple access method in a single cell. Purpose is to derive a distributed scheme which enables on one hand the optimization of the uplink sum channel capacity in that cell while minimizing the signaling overhead on the other. In the followed approach, related to the propagation conditions experienced on each sub-carrier, each cognitive radio can individually assess its own perceived channel capacity for each available sub-carrier. An efficient distributed allocation technique can be achieved if each cognitive radio can communicate its local knowledge about its own assessment of each subcarrier channel capacity to the other cognitive radios of the cell. Based on a WLAN like system, each cognitive radio can report this information to the access point. Then, the access point can broadcast the minimum and the maximum channel capacity experienced by all the users. Based on this information, each cognitive radio can individually run an iterative algorithm [8] to make its own decision about the sub-carriers it has to be assigned to. With this approach, although information sharing between cognitive radios is enabled with a central entity (i.e., access point), the final decisionmaking on the choice of the sub-carriers allocation for each cognitive radio is made individually by each cognitive radio. The implementation of such an approach requires the design of an appropriate medium access control structure to convey the shared information and to support the iterative negotiation process between the dispersed cognitive radios in the cell as well.

#### 2.3.2 Learning and forgetting capabilities

This part examines how far control parameters for learning and forgetting capabilities can have an impact on the performance of the radio resource allocation

Notation	Description	Values
β	Parameters controlling $f(x)$ function's shape	0.4
e	Parameter used to find out $x_l$ such that $f(x_l) = \varphi - \epsilon$ and $x_u$ such that $f(x_u) = -\varphi + \epsilon$	$10^{-3}$
$\Theta_{init}$	Initial threshold value after reset	0
$\Theta_{min}$	Minimum possible threshold value $\Theta_{ij}$	-50
$\Theta_{max}$	Maximum possible threshold value $\Theta_{ij}$	+50
n <sub>min</sub>	Minimum simultaneous number of sub-carriers used per active node	1
<i>n<sub>max</sub></i>	Maximum simultaneous number of sub-carriers used per active node	1
M	Number of nodes	[10:10:100]
N	Number of available sub-carriers to allocate	20

Table 1 Numerical values for the first simulation parameters (refers to Figs. 5 and 6)

algorithm [8]. The following results show how the system's learning and forgetting capabilities during the negotiation phase can be controlled.

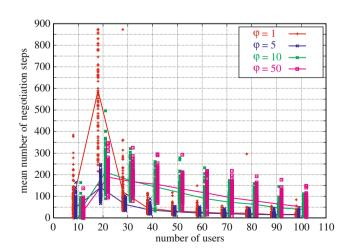
The system's memory (composed of all users) during a negotiation phase is controlled by the following parameters that require to be optimized together:  $\varphi$ ,  $\Theta_{min}$ , and  $\Theta_{max}$ . The scenario under consideration is depicted in Table 1.

Figure 5 shows the mean and live values for the number of negotiation steps as a function of  $\varphi$ . Note that for readability purposes, the results for each value of number of users has a small offset in the horizontal axis. The standard deviation reduces as the number of users increases. Best results (low number of negotiation steps and low dispersion of values) are obtained for  $\varphi = 5$ . Moreover, Fig. 5 shows that properly tuning of the system's learning and forgetting capabilities has an important impact on the system's negotiation duration. Especially when considering the system's negotiation duration, the difference between  $\varphi$  and the  $\Theta$  extreme limits ( $\Theta_{min}$  and  $\Theta_{max}$ ) should not be too small (users become instable deciders with almost no

memory of past experiences) and should not be too important (users become slow learners). The variable  $\varphi$  constraints the maximum  $\Delta \Theta_{ij}$  achievable value that is updated after each negotiation time slot which feeds  $\Theta_{ij}$ .

Figure 6 shows the mean and live values for the total sum capacity as a function of  $\varphi$ . Note that for readability purposes, the results of each value of the users have a small offset in the horizontal axis, too. The standard deviation reduces as the number of users increases. Furthermore, Fig. 6 shows that as far as the total sum capacity is concerned, there is almost no impact of the memory (no major difference in the standard deviation of values as M, i.e., the number of users, increases).

The second scenario we consider differs from the first one in the values for  $\Theta_{min}$  and  $\Theta_{max}$ . Here, both threshold values are not constant anymore but depend on  $\varphi$ . We set  $\Theta_{min} = -10\varphi$  and  $\Theta_{max} = 10\varphi$ . The results are presented in Figs. 7 and 8. Figure 7 shows a slight improvement in the speed of convergence when compared to Fig. 5 indicating that it is beneficial to have a sufficient system memory for a given  $\varphi$  value. The



**Figure 5** Number of negotiation steps as a function of  $\varphi$  for the first scenario

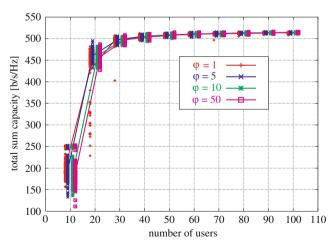
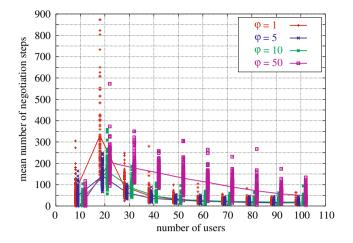


Figure 6 Total sum capacity as a function of  $\varphi$  for the first scenario

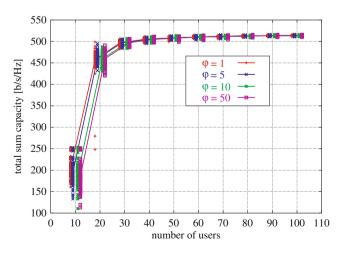


**Figure 7** Number of negotiation steps as a function of  $\varphi$  for the second scenario

amplitude of the dispersion of values is also reduced. Figure 8 shows almost no impact of the system memory on the final total uplink sum capacity. In addition, the total sum capacity values are less dispersed than in the first scenario [8].

#### **3 Distributed resource auctioning**

The wireless communication system which is designed for mobile users faces a dynamic and space-dependent demand. Besides the varying demand, the user's valuation of starting an application or service with a proper quality depends on the user's individual purchase power, urgency to communicate, and preference of the services running in parallel. According to these issues, the user will evaluate the required radio resource goods to satisfy its utility or, at least, maximize the utility to



**Figure 8** Total sum capacity as a function of  $\varphi$  for the second scenario

come as close as possible to a utility satisfaction. The required radio resource goods depend on the channel quality between the communicating parties. Summarizing all these aspects, radio resource goods allocation is a highly dynamic and local market.

Current communication systems bill the customer for providing services in cells where the capacity is not utilized completely by demanding for a fixed price in all cells. This kind of unfairness can be countered by a decentralized pricing mechanism. That is, the prices paid per cell should be used to cover the cell operational costs and the proportional core network costs. Besides, the radio resource goods market varies in time, e.g., rush hours. The operator should have the opportunity to assign the radio resource goods to the users which pay most in order to optimize the operator's profit. Currently, resources are allocated in the firstcome-first-serve manner, because everybody pays the fixed price. But if someone is willing to pay more for the radio resource goods, the operator should assign the radio resource goods to him. The request time should only be used as the second criterion if two users bid the same.

In order to find the users who are willing to pay the highest prices, negotiations have to take place. As discussed in [9], for each base station an economic manager allocates the radio resource goods to the user terminals by a discriminatory multi-unit auction sequence. This approach combines the radio resource good allocation with the economical aspects in the dynamic and distributed market. It can further be envisaged that base stations which are currently not cost-efficient can either be reconfigured to another radio access technology or their radio resource goods can be rented by another system (even of another operator).

In an auction, the reserve price is the leverage of the operator like the bids are for the users. Therefore, the user terminal needs a bidding strategy which uses the information about load, other bids, and own needs of radio resource goods for the different services. The goal of the bidding strategy is to win enough radio resource goods, so that the QoS of different service classes is not injured. The bidding strategy is a medium access protocol and thus is logically located in the second layer of the OSI model. In the following subsection, we propose a bidding strategy which can be used in the system concept presented in [9]. This bidding strategy combines two machine learning methods, Q-learning and swarm intelligence, in order to learn online and allow non-linear utility functions. For that purpose, a special kind of swarm intelligence which is called particle swarm optimization (PSO) [10] is used.

#### 3.1 Particle swarm optimization

PSO [10, 11] is an evolution of the evolutionary algorithm concept. In contrast to genetic algorithms [12] and evolutionary strategies [13], PSO does not imitate the mutations of the genome of a population, but orients itself on the information exchange of a swarm of birds, fishes, or insects. PSO behaves to the classical evolutionary algorithm in the same way as evolutionism to the memetics as defined by Dawkins [14]. Therefore, PSO is also called memetics-based algorithm. On the one hand, a gene is the atomic unit of a hereditary character, on the other hand, a mem is the atomic unit of a social construct like an idea or a gesture. The main difference between the classical evolutionary algorithm and PSO is the implemented memory for found values and orientation. Altogether, the implementation effort is less and the manageability is better.

The basic structure resembles the structure of a classical genetic algorithm for which individuals are represented by a vector of real values. The individuals of a PSO are called particles and are randomly initialized. Each particle represents a possible solution of the opimization problem. A particle contains the following information:

- The position of the particle,  $\vec{x}$ , in the variable space of the optimization problem.
- The evaluation of the fitness function based on the current position in the variable space.
- The velocity vector,  $\vec{v}$ , which indicates the movement of the particle in the variable space.
- The personal best evaluation of the fitness function during the journey through the variable space.
- The position of the personal best evaluation,  $\vec{x}_{pb}$ .
- The evaluation of the best fitness function value found from all particles up to this point in time.
- The position of the global best evaluation,  $\vec{x}_{gb}$ , up to this point in time.

The movement through the variable space proceeds similar to the one of the classical evolutionary algorithm by evaluating the current position with the fitness function. Each particle compares the current value with its personal best value and overwrites the personal best value if the current value is higher. Hereupon, all personal best values will be compared with the global best value. Again, if there is a global value which is higher than the personal best, the personal best will be overwritten by this value. Afterwards, the velocity in the variable space is calculated by

$$\vec{v} = \vec{v} + c_1 a_1 \left( \vec{x}_{gb} - \vec{x} \right) + c_2 a_2 \left( \vec{x}_{pb} - \vec{x} \right), \tag{6}$$

where  $a_1$  and  $a_2$  are uniformly distributed random variables in [0, 1] and  $c_1$  and  $c_2$  are learning variables which can be adapted by the user. The second addend in Eq. 6 tries to turn the particle to the direction of the global best position. The longer the distance between the global best location and the current location of the particle, the higher the incentive to go this direction. The same can be stated for the third addend. That is, the new velocity components will be in direction of the global best and its own best location. The variables  $a_1$ and  $a_2$  are used to randomly try another direction, e.g., if one addend dominates the other, because the global best does not mean that the absolute global best has been found. Based on the velocity,  $\vec{v}$ , the new location is determined by  $\vec{x} = \vec{x} + \vec{v}$ . The process starts again until a maximum number of runs is reached or the found value is higher than a given threshold.

### 3.2 Belief function

The market is an instationary process, therefore the more time has passed, the smaller the information importance of an observation is. The problem is to estimate the cumulative distribution function by using simple means. One solution is the belief function as proposed in [15]. This method is based on the evidence theory introduced in [16]. The belief function,  $b(x_0)$ , collects past results of the boolean evaluation of a hypotheses, f(x), of the process and stores them with the process excited value, x, and the point of time, t, in a limited list. The belief function approximates the cumulative distribution function that the next process result, f(x), will be true by dividing the number of all events,  $A(x_0)$ , for which  $x < x_0$  in the list by  $A(x_0)$ plus the number of all events,  $B(x_0)$ , for which f(x) =false and  $x < x_0$ . We get

$$b(x_0) = \frac{A(x_0)}{A(x_0) + B(x_0)}.$$
(7)

# 3.3 Bidding strategy

The bidding strategy mainly calculates the bids by applying Q-learning in conjunction with PSO. The learning task is to bid as low as possible for a certain amount of radio resource goods subject to win enough radio resource goods to fulfill the QoS. Furthermore, a decision is needed if the radio resource goods offered by the base station are enough to cover the current demand in this auction period. If this is the case, PSO tries to find a radio resource good selection for the different QoS classes in order to reduce the number of upcoming data which should necessarily be sent to fulfill the QoS. The next step of the learning algorithm is to quantize the range from the reserve price to the maximum costs that a bid for a proper QoS class is not allowed to exceed. Based on the belief function, an evidence value, e(p), will be calculated:

$$e(p) = 1 - (1 - b(p))^{N_{\text{RRG}}},$$
(8)

where  $N_{\text{RRG}}$  represents the amount of radio resource goods and all bids are assumed to be independent. This value is a component of the Q-function in combination with the reward function, r, which is the difference of the actual paid price to the maximum costs. Thus, the Q-function is defined as

$$Q = \sum_{i=1}^{N_n} b(p_n) + r, \quad i = 1, 2, \dots, N_n,$$
(9)

where it must be summed over all required goods  $N_n$ . After calculating the Q values, the algorithm chooses the highest value and sends the corresponding bid vector to the base station.

# 3.4 Simulation

One cell is considered for the simulation of the distributed resource auctioning system. A base station assigns radio resource goods based on a multi-unit sealed-bid discriminatory auction. The user terminal supports two QoS classes, where QoS 1 has a higher priority than QoS 2 in terms of maximum costs and utility. All user terminals bid with respect to the proposed bidding strategy. In Fig. 9 the absolute reward,  $r_{abs}$ , of one

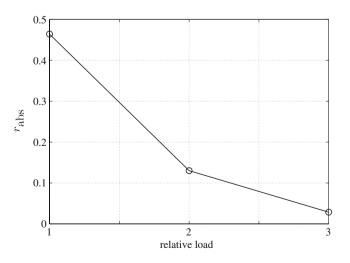
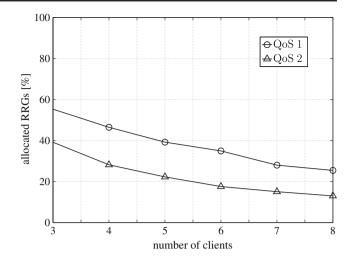


Figure 9 Bidding strategy behavior indicated by the reward



**Figure 10** Percentage of the radio resource goods (*RRGs*) sent divided by the number of required radio resource goods for each QoS class

user out of 5 users attending the cell is depicted. It shows that the reward will get the smaller, the higher the overall load is. In turn, based on the increased demand, the bidding strategy possesses the incentive to bid higher.

In Fig. 10 the percentage of the radio resource goods sent divided by the number of required radio resource goods for each QoS class depending on the number of users attending the cell is shown. It is assumed that each user has the same load. Based on the higher priority and the higher purchase power of QoS 1, the percentage of the sent radio resource goods is higher than for QoS 2. That is, the bidding strategy tries to prefer the QoS depending on the priority.

### **4** Conclusion

We presented bio-inspired approaches for distribution and sharing processes in wireless radio networks. The most important benefits of swarm intelligence at the detection of spectrum holes are time saving and the ability to face changing conditions in the environment. Distributed resource allocation between users in an OFDMA system in uplink in a single cell has shown that the standard deviation of the number of negotiations reduces as the number of the users increases and that a proper tuning of learning and forgetting capabilities has a great impact on the system's negotiation duration. For distributed resource auctioning it can be stated that the reward gets the smaller, the higher the overall load is. In turn, the bidding strategy possesses the incentive to bid a higher value. In addition to that, we have shown that the bidding strategy tries to prefer the QoS depending on the priority.

We have demonstrated that the use of swarm intelligence based systems in wireless networks has indeed the ability to achieve better performance results compared to usual communications systems.

**Acknowledgements** This work was performed in project  $E^2R$  II which has received research funding from the Community's Sixth Framework program. This paper reflects only the authors' views and the Community is not liable for any use that may be made of the information contained therein. The contributions of colleagues from  $E^2R$  II consortium are hereby acknowledged.

# References

- 1. Verdu S (2000) Wireless bandwidth in the making. IEEE Commun Mag 38:53–58
- Bi Q, Zysman GI, Menkes H (2001) Wireless mobile communications at the start of the 21st century. IEEE Commun Mag 39:110–116
- 3. Roth M, Wicker S (2003) Termite: ad-hoc networking with stigmergy. In: IEEE global telecommunications conference (GLOBECOM 03), San Francisco, 1–5 December 2003
- Roth M, Wicker S (2003) Termite: emergent ad-hoc networking. In: The second mediterranean workshop on ad-hoc networks, Medhia, 25–27 June 2003
- Renk T, Kloeck C, Jondral FK (2007) A cognitive approach to the detection of spectrum holes in wireless networks. In: IEEE consumer communications and networking conference (CCNC 07), Las Vegas, 11–13 January 2007
- Blackwell T, Branke J (2006) Multi-swarms, exclusion, and anti-convergence in dynamic environments. IEEE Trans Evol Comput 10:459–472
- Cicirello V, Smith S (2002) Distributed coordination resources via wasp-like agents. In: Workshop on Radical Agent Concepts
- Dunat J-C, Grandblaise D, Bonnet C (2006) Collaborative allocation of orthogonal frequency division multiplex sub carriers using swarm intelligence. J Commun 1:68–76
- Kloeck C, Jaekel H, Jondral FK (2005) Dynamic and local combined pricing, allocation and billing system with cognitive radios. In: IEEE symposium on new frontiers in dynamic spectrum access networks (DySPAN 05), Baltimore, 8–11 November 2005
- Branke J (2002) Evolutionary optimization in dynamic environments. Kluwer Academic, Boston
- Kennedy J, Eberhart RC, Shi Y (2001) Swarm intelligence. ISBN 1-55860-595-9. Morgan Kaufmann, San Francisco
- Holland JH (1975) Adaptation in natural and artificial systems. ISBN 0-472-08460-7. University of Michigan Press, Ann Arbor
- Rechenberg I (1994) Evolutionsstrategie '94. ISBN 3-7728-1642-8. Frommann-Holzboog, Stuttgart
- Dawkins R (1977) Evolutionsstrategie '94. ISBN 0-19-857519-X. Oxford University Press, Oxford

- 15. Gjerstad S, Dickhaut J (2001) Price formation in double auctions. Lecture notes in computer science. Springer, Heidelberg
- Shafer G (1976) Price formation in double auctions. ISBN 0-691-08175-1, 0-691-10042-X. Princeton University Press, Princeton




**T. Renk** received the Dipl.-Ing. (BA) degree and a B.Sc. of Honours in 2004 from the University of Cooperative Education Ravensburg (in cooperation with Rohde & Schwarz, Munich) and the Open University of London, respectively. In 2005 he joined, after one year of promotion qualification, the Institut für Nachrichtentechnik of the Universität Karlsruhe (TH), Germany, and is currently working towards his Ph.D. degree. He works within the End-to-End Reconfigurability (E2R) project in direction of relay networks and cognitive systems. His main interests are in the area of cooperating systems, information theory, and wireless communications. He received the ICST Student Registration Grant for CrownCom 2007.



**C. Kloeck** received the Dipl.-Ing. degree in electrical engineering from the Universität Karslruhe (TH), Germany, in 2002 and is currently working towards his Ph.D. degree in dynamic and distributed wireless communication systems at the Universität Karlsruhe (TH). He works within the End-to-End Reconfigurability (E2R) project in direction of cognitive radio, cognitive networks, and dynamic spectrum sharing.



**D. Burgkhardt** received his Dipl.-Ing. degree in electrical engineering and information technology from the Universität Karlsruhe (TH), Germany, in 2005. He has been with the Institut für Nachrichtentechnik since 2006 and is currently working towards his Dr.-Ing. (Ph.D.) degree in electrical engineering. His main research interests include cognitive radio and dynamic spectrum access.



**S. Gault** received the engineering degree and the M.Sc. degree from the Institut National des Sciences Appliquées (INSA), Rennes, in 2002. She first worked with Supélec and Ecole Nationale Supérieure des Télécommunications (ENST), Paris, in the field of design and optimization of multiuser OFDM systems to obtain her Ph.D. degree in 2005. She then joined Motorola Labs in the "Radio System Optimisation" group. Her present topics of interest include network design and resource allocation strategies for the future generation of broadband wireless access.



**F. K. Jondral** received Dipl. -Math. and Dr. rer. nat. degrees in mathematics from the Technische Universität Braunschweig, Germany, in 1975 and 1979, respectively. From 1979 to 1992 he was with AEG-Telefunken (now European Aeronautic Defence and Space Company, EADS), Ulm, Germany, where he held various research, development, and management positions. During this time he also lectured on courses in applied mathematics at the Universität Ulm, where he was appointed Professor in 1991. Since 1993 he has been Full Professor and Head of the Institut für Nachrichtentechnik at the Universität Karlsruhe (TH), Germany. His current research interests are in the fields of mobile communication, spread spectrum, signal analysis, pattern recognition, network capacity optimization, and dynamic channel allocation.



D. Grandblaise received his engineering degree in Electrical Engineering and M.Sc. degree in mobile radio communications from Ecole Spéciale de Mécanique et d'Electricté and Ecole Nationale Supérieure des Télécommunications (both in Paris, France) in 1998 and 1999, respectively. In 2000 he joined Motorola European Communications Research Lab, Paris, where he is currently Senior Research Engineer in the Seamless Radio Access Lab. After carrying out initial research activities on physical and system aspects of UMTS transmit diversity techniques, his current research activities focus on cognitive radio and reconfigurable radio communication systems. David is actively contributing to IEEE 802.16, 802.22, and P1900.4 standards. He is Motorola representative in 802.16h. He has also contributed in European IST research projects including TRUST, OverDRiVE, and E2R. David's research interests cover wireless system performance analysis for flexible spectrum management and radio resource management. He has several publications and patents pending in these areas.



**J.-C. Dunat** was born in 1976 in France. In 2000 he received his engineering degree in Electrical and Computer Science Engineering from Ecole Supérieure d'Ingénieurs en Electronique et Electrotechnique in Paris, France. He holds a Ph.D. from Ecole Nationale Supérieure des Télécommunications. He has worked for Motorola Labs and is now working for Motorola Mobile Division on the integration of Mobile TV standards and solutions in handsets. Also, Jean-Christophe has contributed to the End-to-End Reconfigurability (E2R) project on spectrum management. He has several publications and patents pending on spectrum management and cognitive radios.