Provided by MUCC (Crossref)

Hindawi Cardiology Research and Practice Volume 2017, Article ID 4690458, 12 pages https://doi.org/10.1155/2017/4690458



Research Article

Factors Affecting Health Related Quality of Life in Hospitalized Patients with Heart Failure

Georgia Audi, Aggeliki Korologou, Ioannis Koutelekos, Georgios Vasilopoulos, Kostas Karakostas, Kleanthi Makrygianaki, and Maria Polikandrioti

¹Faculty of Health and Caring Professions, Department of Nursing, Technological Educational Institute of Athens, Athens, Greece

Correspondence should be addressed to Maria Polikandrioti; mpolik2006@yahoo.com

Received 20 April 2017; Revised 1 August 2017; Accepted 14 August 2017; Published 1 November 2017

Academic Editor: Giuseppe Biondi-Zoccai

Copyright © 2017 Georgia Audi et al. This is an open access article distributed under the Creative Commons Attribution License, which permits unrestricted use, distribution, and reproduction in any medium, provided the original work is properly cited.

This study identified factors affecting health related quality of life (HRQOL) in 300 hospitalized patients with heart failure (HF). Data were collected by the completion of a questionnaire which included patients' characteristics and the Minnesota Living with Heart Failure Questionnaire (MLHFQ). Analysis of data showed that the median of the total score of MLHFQ was 46 and the median of the physical and mental state was 22 and 6, respectively. Also, participants who were householders or had "other" professions had lower score of 17 points and therefore better quality of life compared to patients who were civil/private employees (p < 0.001 and p < 0.001, resp.). Patients not receiving anxiolytics and antidepressants had lower quality of life scores of 6 and 15.5 points, respectively, compared to patients who received (p = 0.003 and p < 0.001, resp.). Patients with no prior hospitalization had lower score of 7 points compared to those with prior hospitalization (p = 0.002), whereas patients not retired due to the disease had higher score of 7 points (p = 0.034). Similar results were observed for the physical and mental state. Improvement of HF patients' quality of life should come to the forefront of clinical practice.

1. Introduction

Heart failure (HF) is a global public and clinical health problem that is expanding at an alarming rate due to the ageing of population and the improvement in diagnosis and treatment of cardiovascular disease [1–3].

More than 5.8 million in the United States and more than 23 million worldwide suffer from the disease [2, 3]. Each year, 550,000 new cases are diagnosed [2–4], while this number is predicted to reach 1.5 million annually by 2040 [4].

Disease prevalence is increasing with age; in more detail, it affects approximately 2–5% of adults aged 65–75 and >10% of adults aged 80 and older [5, 6]. HF is more frequent in men than in women [6].

This life-threatening disease is also associated with high morbidity, mortality, and rehospitalizations [2, 3]. After diagnosis of HF, survival estimates are 50% and 10% at 5 and 10 years, respectively [2]. In regard to severe HF, more than 50% of patients die within one year after diagnosis [2, 5].

Moreover, HF is responsible for 1 million hospitalizations, in the United States and Europe annually [7, 8]. After discharge, rates of rehospitalization approach 30% within 60 to 90 days [7]. Exacerbation of symptoms accounts for 50% of readmissions within six months [4].

Although HF may be caused by several medical states, the prevalent etiology is ischemic heart disease mainly in the western world. In more detail, approximately 36% of patients with myocardial infarction will develop heart failure after 7-8 years [9, 10].

HF imposes a tremendous burden on patients, care givers, society, and health care system of each country. Indeed, HF patients experience various physical and psychosocial problems that affect their health related quality of life (HRQOL) [1, 11]. HF patients' HRQOL is a valuable measure for the outcome of the disease [11].

To the best of our knowledge, little is known about determinants of HRQOL in the hospitalized HF population in Greece.

²Thriasio General Hospital, Elefsina, Athens, Greece

³Alexandra General Hospital, Athens, Greece

The aim of this study was to identify factors affecting health related quality of life (HRQOL) in hospitalized HF patients.

2. Methods

2.1. Study Population and Design. The sample of the study consisted of 300 hospitalized HF patients (167 men and 133 women) in cardiology clinics of 4 public hospitals in Attica between June 2015 and October 2015.

This patient sample was a convenience one (convenience sample).

Inclusion criteria were (a) an established diagnosis of HF, (b) at least 2 days' hospitalization in cardiology clinics because of HF, and (c) sufficient understanding of the Greek language. Participation was anonymous and voluntary; however, patients were able to withdraw from the study at any moment.

Patients were excluded if they had a concurrent diagnosis of other life-threatening diseases (e.g., cancer) or a chronic severe psychiatric condition (e.g., psychosis), had a history of alcohol abuse in the past six months, or were unable to communicate with the researcher or to give their written consent.

The process of filling out the questionnaires took between 15 and 30 minutes.

Ethical Considerations. All participants gave their written informed consent. The study was approved by the Ethics Committee for Medical Research in each participating hospital and was conducted in accordance with the Declaration of Helsinki (1989) of the World Medical Association.

Data collection was performed by the method of the interview using a questionnaire developed by the researchers of the study so as to fully serve its purposes.

The data collected for each patient included sociodemographic characteristics (e.g., gender, age, education level, job, and residency) and characteristics concerning the state of health: (a) clinical characteristics (e.g., medication, other diseases, years of having the problem, prior hospitalization, frequency, and days of hospitalization) and (b) other self-report characteristics (e.g., level of information about the state of health, relations with the medical and nursing staff, considering themselves as anxious, and retirement or absence from work due to the cardiac problem).

2.2. Health Related Quality of Life (HRQOL) in HF Patients. The "Minnesota Living with Heart Failure" questionnaire (MLHFQ) was used to evaluate the health related quality of life (HRQOL) in hospitalized HF patients. It is the most widely known and used disease-specific instrument and has been translated in at least 34 languages with proven reliability and validity [11, 12].

This scale which was proposed in 1986 by the University of Minnesota [12] consists of 21 questions asking about how much the disease and its treatment had affected the patient's life in the last month (4 weeks). Respondents are able to answer each question in a Likert type scale (scores from 0: no effect to 5: very much).

The Minnesota Living with Heart Failure Questionnaire (MLHFQ) measures the total score of HRQOL and two separate dimensions of HRQOL: (a) the physical state of the patient and (b) the mental state of the patient. In more detail, from MLHFQ, three scores were calculated: (a) the physical state of the patients (range: 0–40), (b) the mental state of patients (range: 0–25), and (c) the total score of quality of life from all 21 questions (range: 0–105).

The score assigned to the questions is summed separately to questions that assess physical state, for those that assess mental state and all 21 questions together to an aggregate score, the total quality of life.

Higher values of scores indicate poorer quality of life.

2.3. Statistical Analysis. Categorical data are presented in absolute and relative (%) frequencies, whereas continuous data are presented with a median (interquartile range) if normality is not followed (the criterion was tested with Kolmogorov-Smirnov). The Kruskal-Wallis test was used to test the existence of association between the quality of life and a factor with more than two categories, while the Mann-Whitney test for the existence of association between the quality of life and a factor with two categories. Moreover, multiple linear regression was performed to conclude which independent statistically significant factors affect the quality of life. Results are presented as regression coefficients b (b-coefficients) and 95% confidence interval (95% CI). The statistically significant level of 5% was observed. All statistical analyzes were performed using the SPSS version 20 package (SPSS Inc., Chicago, Il, USA).

3. Results

3.1. Descriptive Results. In total, 300 hospitalized HF patients were enrolled in the study, of whom men constitute 55.7%, while 90% of the sample was aged over 60 years.

37.3% had a high school education, while 65% were pensioners. The majority of patients were leaving in Attica (43.7%) (Table 1).

28.7% and 4.7% of participants were receiving medication with anxiolytics and antidepressants, respectively.

In 42.7%, other diseases coexisted. Only one person had not been informed at all about the health problem. The majority of patients (34.7%) had the disease for 6–10 years, while 55% were hospitalized once a year because of the problem.

66.7% of the participants characterized themselves as anxious and the vast majority of the patients reported that they had good or very good relations with both the medical and nursing staff.

The median duration of hospitalization in the clinic was 5 days (Table 2).

Table 3 presents the results relating to participants' quality of life. It is observed that at least 50% of the patients had scores below 46 (median) n in the total score of quality of life and 22 and 6 in physical and mental score, respectively. These values indicate moderate effects of heart failure in the quality of life of patients.

Table 1: Patients characteristics (N = 300).

	N (%)
Sex	
Male	167 (55.7%)
Female	133 (44.3%)
Age	
30-39	7 (2.3%)
40-49	7 (2.3%)
50-59	17 (5.7%)
60-69	98 (32.7%)
≥70	171 (57%)
Education	
Primary	124 (41.3%)
Secondary	112 (37.3%)
University	56 (18.7%)
M.S., Ph.D.	8 (2.7%)
Job	
Unemployed	4 (1.3%)
Civil servant	16 (5.3%)
Private employee	34 (11.3%)
Freelancer	6 (2%)
Household	44 (14.7%)
Pensioner	195 (65%)
Other	1 (0.3%)
Residency	
Attica	131 (43.7%)
County capital	94 (31.3%)
Small town	28 (9.3%)
Rural	47 (15.7%)

3.2. Association between Quality of Life and Patients' Characteristics. Tables 4 and 5 present the associations between quality of life and patients' characteristics.

The total score for quality of life was statistically significantly associated with educational level (p = 0.002), job (p < 0.001), and place of residence (p < 0.001) (Table 4). More specific, patients with a high school education level (median 54) scored higher meaning that they had a worse quality of life in relation to the remaining patients. Also, employees (civil/private employees) had a worse quality of life (median 58.5). Finally, patients who resided in a county capital had higher scores (worse quality of life, median 54) compared to patients living in Attica or a small town.

Physical state was statistically significantly associated with educational level (p=0.003) and job (p=0.007). Specifically, patients with secondary educational level (median 25) and employees (civil/private employees) (median 26) scored higher meaning that they were in worse physical state in relation to the remaining patients.

Mental state was statistically significantly associated with age (p < 0.001), educational level (p < 0.001), job (p < 0.001), and place of residence (p < 0.001). Patients aged under 60 years had higher scores of mental state (worse mental state, median 11) compared to patients older than 60. Patients with high school educational level scored higher

meaning that they were in worse mental state (median 12) compared to patients with a lower level of education. Similarly for patients who were employees (civil/private employees) and those who were living in a county capital, they were also in worse mental state (median 12 and 11, resp.).

Table 5 presents the association between quality of life and patients' characteristics (clinical and self-report characteristics).

The total score of patients' quality of life was statistically significantly associated with the following: the medication with anxiolytics (p < 0.001) and antidepressants (p < 0.001), years of having the problem (p < 0.001), if they had been hospitalized before (p = 0.005), if they considered themselves anxious (p < 0.001), and if they were retired or absent from work because of the problem (p < 0.001 and p < 0.001, resp.). More specifically, it was found that patients taking antidepressants and anxiolytics had a worse quality of life (median 54 and 64, resp.); patients suffering from 6 to 10 years had also worse quality of life (median 54) and similarly the ones that had been hospitalized before (median 46) and those who had not retired or were not absent from work because of the problem (median 46 and 46, resp.).

Physical state was statistically significantly associated with the following: the medication with anxiolytics (p < 0.001) and antidepressants (p < 0.001), whether suffering from another disease (p < 0.001), the degree of information (p = 0.031), years of having the problem (p < 0.001), if the patient had been hospitalized before (p = 0.001), the frequency of hospitalization (p = 0.035), if patients considered themselves anxious (p < 0.001), and if they were retired or absent from work because of the problem (p = 0.003 and p = 0.023, resp.).

Specifically, patients who were taking anxiolytics and antidepressants, were suffering from another disease, were "a little" aware of their problem, were suffering the disease for 6–10 years, were hospitalized before, were considering themselves anxious, and had not been retired or absent from work because of the problem were in a worse physical state than other patients.

Mental state was statistically significantly associated with the following: the medication with anxiolytics (p < 0.001) and antidepressants (p < 0.001), years of having the problem (p < 0.001), if a relative suffered from heart problems (p = 0.001), hospitalization frequency (p = 0.015), if patients considered themselves anxious (p < 0.001), if they were retired or absent from work because of the problem (p = 0.002 and p = 0.001, resp.), and the relations with the medical staff (p = 0.015) and the nursing staff (p < 0.001). Specifically, patients who were taking anxiolytics and antidepressants, were suffering for 6-10 years from the problem, were considering themselves anxious, and had not retired or were absent from work because of the problem and those who reported having substandard relations with the medical and nursing staff were in a worse mental state than other patients.

3.3. Assessing the Effect of the Factors on Quality of Life. Multivariate linear regression was performed to check which independent factors affect the quality of life of HF patients. As

TABLE 2: Characteristics concerning the state of health of patients.

	N (%)
Medication with anxiolytics	
Yes	86 (28.7%)
No	214 (71.3%)
Medication with antidepressants	
Yes	14 (4.7%)
No	286 (95.3%)
Other diseases	
Yes	128 (42.7%)
No	172 (57.3%)
Informed about the state of health	
Very	90 (30%)
Enough	190 (63.3%)
A little	19 (6.3%)
Not at all	1 (0.3%)
Years of having the problem	
<1 year	40 (13.3%)
2–5	45 (15%)
6–10	104 (34.7%)
11–15	55 (18.3%)
>15	56 (18.7%)
Any family member that suffers from a disease of the circulatory system	
Yes	200 (66.7%)
No	100 (33.3%)
Have you ever been hospitalized for the same reason?	
Yes	246 (82%)
No	54 (18%)
Frequency of hospitalization	
1 per year	165 (55%)
2 per year	47 (15.7%)
3 per year	18 (6%)
>3 per year	38 (12.7%)
Consider yourself anxious?	
Yes	200 (66.7%)
No	100 (33.3%)
Did you retire because of your cardiac problem?	
Yes	21 (7%)
No	279 (93%)
Are you absent from work because of your cardiac problem?	,
Yes	40 (13.3%)
No	260 (86.7%)
Relations with medical staff	(361776)
Very good	157 (52.3%)
Good	130 (43.3%)
Moderate	12 (4%)
Bad	0 (0%)
Very bad	1 (0.3%)

Table 2: Continued.

	$N\left(\% ight)$
Relations with nursing staff	
Very good	176 (58.7%)
Good	109 (36.3%)
Moderate	13 (4.3%)
Bad	1 (0.3%)
Very bad	1 (0.3%)
	Median (IQR)
Days of hospitalization	5 (4-6)

TABLE 3: Measuring impact of heart failure on quality of life.

	Median (IQR)
Total score MINNESOTA (range 0–105)	46 (35–54)
Physical state (range 0–40)	22 (17–26)
Mental state (range 0–25)	6 (4–11)

independent variables in the model were entered, the factors that were statistically significant associated with the quality of life in the univariate analysis.

From Table 6, it is concluded that patients who were householders or had "other" professions had lower score of 17 points and therefore better quality of life in relation to patients who were civil/private employees (p < 0.001 and p < 0.001, resp.). Patients who did not take anxiolytics and antidepressants had lower quality of life scores of 6 and 15.5 points, respectively, compared to patients who did (p = 0.003 and p < 0.001, resp.). In addition, patients who had not been hospitalized before had lower score of 7 points compared to patients that had been hospitalized before (p = 0.002), whereas patients that were not retired due to the problem had higher score of 7 points (p = 0.034).

From Table 7 we conclude that patients who were householders, were pensioners, or had "other" professions had lower scores of 6.4, 4.7, and 9.2 points, respectively, and hence better levels of physical state in relation to the patients who were civil/private employees (p < 0.001, p = 0.001, and p < 0.0010.001, resp.). Patients who did not take anxiolytics had lower score of physical state of 2.8 points than patients who did (p = 0.005). Patients who did not have other diseases had better physical state score of 3.6 points (p < 0.001). Patients who were enough or a little informed about their state of health had worse physical state score of 2.3 and 8.7 points, respectively, than those who were very informed (p = 0.011and p < 0.001, resp.). Patients suffering for 6 to 10 years and 11–15 years from the problem had worse physical state score of 4.4 and 5 points, respectively, than those who suffered for less than a year (p = 0.010 and p = 0.005, resp.). In addition, patients who had not been hospitalized before had better physical state score of 5 points (p = 0.001), whereas patients that were hospitalized more than three times a year had worse physical state score of 6 points in relation to those who were hospitalized once a year (p < 0.001). Finally, patients who

had not retired because of the problem had worse physical state score of 3.8 points (p = 0.024).

Regarding mental state, patients aged 60-69 years had lower score of 1.9 points and therefore better mental state than patients aged <60 years (p = 0.024). Patients with secondary educational level had worse mental state score of 1.2 points than patients with primary educational level (p = 0.042). Patients who were householders, were pensioners, or had "other" professions had lower scores 6, 3, and 4.7 points, respectively, and hence better mental state in relation to patients who were civil/private employees (p < 0.001, p =0.002, and p < 0.001, resp.). Patients living in a county capital had worse mental state score of 2.15 points than patients who lived in Attica (p = 0.008). Patients who did not take anxiolytics and antidepressants have lower mental state scores of 1.4 and 5.3 points, respectively, than patients who did (p =0.005 and p < 0.001, resp.). Patients suffering for 2–5 years and 6-10 years from the problem had worse mental state score of 2.3 and 2.7 points, respectively, than those suffering for less than a year (p = 0.008 and p = 0.002, resp.). In addition, patients who were hospitalized more than 3 times a year had worse mental state score of 1.7 points than those who were hospitalized once a year (p = 0.005). Patients who characterized themselves anxious had better mental state score of 1.15 points. Finally, patients who had good or below moderate relationship with the medical staff had worse mental state score of 1.8 and 5 points, respectively, than patients who had very good relationship (p = 0.013 and p < 0.001, resp.).

4. Discussion

The results of the present study showed that patients who had high school education level, were employees (civil/private employees), and were residents in a county capital had worse quality of life.

Education level and its close association with socioeconomic status are predictive of reduced quality of life [4, 13]. A possible explanation is that low financial sources along with inability to understand medical instructions imply lack of adherence to treatment and, therefore, reduced effectiveness of disease management.

The finding of the present study that living in county capital was associated with reduced total quality of life is

	Total median (IQR)	Physical state median (IQR)	Mental state median (IQR)
Age	p = 0.301	p = 0.167	p < 0.001
<60	53 (41–57)	20 (17–24)	11 (9–13)*
60-69	40 (35–64)	20,5 (17–28)	6 (4–12)
>69	46 (39–54)	23 (18–25)	6 (5–10)
Education	$\mathbf{p} = 0.002$	p = 0.003	p < 0.001
Primary	46 (35–53)	22 (17–27)	5 (4-8)
Secondary	54 (35–62)*	25 (17–28)*	10 (4–12)*
University, M.S., Ph.D.	42,5 (32,5–52)	20 (16–23)	6 (4–11)
Job	p < 0.001	p = 0.007	p < 0.001
Civil/private employee	58,5 (51–66)*	26 (20–28)**	12 (11-12)*
Householder	54 (35–54)	25 (17–25)	11 (4–11)
Pensioner	45 (34–51)	22 (17–26)	5 (4-8)
Other	36 (22–52)	17 (7–20)	4 (2–11)
Residency	p < 0.001	p = 0.096	p < 0.001
Attica	41 (35–49)	21 (17–26)	6 (3–8)
County capital	54 (35-66)*	25 (17–28)	11 (4–12)*
Small town/ rural	46 (31–55)	22 (15–27)	5 (5-9)

TABLE 4: Associations between patients' characteristics and quality of life.

possibly attributed to the stressful everyday living. However, place of residency needs further scrutiny as it seems to influence quality of life, indirectly. For example, rural patients may have limited access to health care services including cardiac rehabilitation interventions and are more likely to be readmitted due to the exacerbations of disease [4].

Regarding age, the results revealed that HF patients aged under 60 years had worse mental state. Based on the knowledge that HF incidence increases with age, researchers would anticipate that older patients who experience several limitations such as cognitive impairment, loss of personal autonomy, or anxiety and depression may have poor quality of life. However, Erceg et al. [14] who also explored hospitalized patients found no correlation between age, gender, and quality of life. Moreover, the same researches showed the depressive symptoms, the higher NYHA class, the lower income, and the longer duration of heart failure as independent predictors of poor quality of life.

The finding that participants taking anxiolytics and antidepressants were in both physical and mental worse state is attributed to adverse outcomes of depression in HF patients' life. In more detail, depression involves physical impairment, limited social functioning, role restrictions or emotional distress, and high risk of hospitalization [15–18]. On the other end of the spectrum, HF patients need this medication to alleviate the emotional burden of this unpredictable disease and the shortened lifespan.

Also associated with both physical and mental worse state were the years of suffering from the disease (6–10 years) which may reflect symptoms' severity. HF patients often experience loss of functional independence in daily activities such as feeding, dressing, housekeeping, bathing, and walking [19]. The most common symptoms affecting quality of life are dyspnea at rest or on exertion, paroxysmal nocturnal

dyspnea, orthopnea, and fatigue as well as lack of energy [20, 21].

It is noteworthy that evaluation is needed of all the changes that take place through years and that may exacerbate HF patients' quality of life such as inability to fulfill their prior role (social, professional, and family), diminished self-esteem, and distorted picture of themselves.

Data revealed that patients suffering from other diseases and those who had prior hospitalization were in a worse physical state. Comorbidities amongst HF patients, such as diabetes, peripheral vascular disease, and cerebrovascular disease, are responsible for poor performance in activities, for hospitalization, and for increased health care expenditures [20–23]. Unfortunately, in the present study, 42.7% suffered from another disease.

Interestingly, there is a high incidence of readmissions in HF patients with ≥50% of them to be readmitted to hospital within 6 months of discharge [24, 25]. Many reasons are held to be responsible for frequent rehospitalizations such as clinical and laboratory parameters, the overall disability, the inadequate self-monitoring, and treatment adherence failure [26–28]. Length of hospital stay is correlated inversely with overall quality of life [14]. In the present study, 82% of the participants had prior hospitalization due to the same reason.

Patients who considered themselves anxious were in a worse physical and mental state. Anxiety is characterized as a subjective unpleasant feeling emerging when anticipated events are experienced as a menace. Patients who characterize themselves as anxious usually perceive the disease and its inevitable consequences as a threat or as a loss of control on effects of the disease. Working individuals are socially active and do not easily accept the role of "patient." On the other hand, some individuals when performing occupational tasks may feel lack of energy or diminished level of functional

^{*}Statistically significant different score from other categories, after Bonferroni correction (multiple comparisons p < 0.05). **Statistically significant different score from category "other," after Bonferroni correction (multiple comparisons p < 0.05).

Table 5: Associations between patients characteristics concerning the state of health of patients and quality of life.

	Total median (IQR)	Physical state median (IQR)	Mental state median (IQR)
Medication with anxiolytics	p < 0.001	p < 0.001	p < 0.001
Yes	54 (50-66)	25 (24–28)	11 (9-12)
No	43 (35–50)	21 (17-24)	5 (4-8)
Medication with antidepressants	p < 0.001	p < 0.001	p < 0.001
Yes	64.5 (55–70)	28 (25-32)	14 (10–17)
No	46 (35–54)	22 (17–26)	6 (4–11)
Other diseases	p = 0.792	p < 0.001	p = 0.130
Yes	45 (37–55.5)	24 (19.5–28)	6 (5–9)
No	46 (35–54)	21.5 (17–25)	6.5 (4-12)
Informed about the state of health	p = 0.224	p = 0.031	p = 0.542
Very	46 (31–66)	24 (17–28)	6 (3–12)
Enough	46 (35–54)	22 (17–25)	6 (4–11)
A little/not at all	48 (43–57)	25 (18-31)*	10 (5–11)
Years of having the problem	p < 0.001	p < 0.001	p < 0.001
Less than two years	42.5 (28-53)	18.5 (14.5–30)	6 (3–8)
2–5	46 (36–54)	20 (17–22)	10 (5–12)
6–10	54 (41-64.5)*	25 (17-28)*	11 (4–12)*
11–15	46 (39-46)	22 (21–23)	5 (5-6)
>15	35 (29.5–52.5)	20.5 (16–26)	4 (3-6)
Any family member that suffers from a disease of the circulatory system	p = 0.064	p = 0.603	p < 0.001
Yes	46 (35–54.5)	22 (17–25)	7.5 (5–11)
No	44 (32.5–54)	23 (16–28)	5.5 (3-8)
Have you ever been hospitalized for the same reason?	p = 0.005	p < 0.001	p = 0.702
Yes	46 (35–56)	23 (17–27)	6 (4–11)
No	41.5 (31–50)	18 (15–22)	6 (4–10)
Frequency of hospitalization	p = 0.795	p = 0.035	p = 0.015
1 per year	48 (35–54)	23 (17–26)	8 (4–12)
2 per year	46 (35–50)	22 (20–22)*	5 (4-8)*
3 per year	41.5 (35–57)	23.5 (19–29)	6 (4–9)
>3 per year	45.5 (37–56)	24.5 (17–30)	6.5 (3-8)
Consider yourself anxious?	p < 0.001	p < 0.001	p < 0.001
Yes	46 (36.5–56.5)	23 (17–27)	7 (5–11)
No	41 (31–51)	20 (15.5–24)	5 (3–8)
Did you retire because of your cardiac problem?	p < 0.001	p = 0.003	p = 0.003
Yes	33 (25–37)	17 (15–20)	4 (3–6)
No	46 (35–55)	22 (17–27)	6 (4–11)
Are you absent from work because of your cardiac problem?	p < 0.001	p = 0.023	p < 0.001
Yes	35.5 (25–51)	19 (11.5–26)	4.5 (3-9)
No	46 (35–54.5)	22 (17–26.5)	6 (4–11)
Relations with medical staff	p = 0.588	p = 0.889	p = 0.015
Very good	46 (36–55)	22 (17–28)	6 (5–11)
Good	45 (35–54)	23 (17–25)	6.5 (4-11)
Below moderate	48 (46–57)	21 (18–23)	11 (10–13)*
Relations with nursing staff	p = 0.053	p = 0.321	p < 0.001

Table 5: Continued.

	Total median (IQR)	Physical state median (IQR)	Mental state median (IQR)
Very good	46 (37–54)	22.5 (18-26.5)	6 (5–11)
Good	41 (35–54)	20 (17-26)	5 (4-8)
Below moderate	52 (42–59)	22 (17–28)	11 (10–14)*
	Spearman's rho	Spearman's rho	Spearman's rho
Days of hospitalization	0.039 ($p = 0.497$)	0.059 ($p = 0.305$)	0.038 ($p = 0.513$)

^{*} Statistically significant different score from other categories, after Bonferroni correction (multiple comparisons p < 0.05).

TABLE 6: Assessment of the effect of the factors on quality of life.

	Total β coef. (95% CI)	<i>p</i> value
Job		
Civil/private employee	Ref. Cat	
Householder	-17.6 (-23.1512.04)	<0.001
Pensioner	-4.63 (-10.75-1.5)	0.138
Other	-17.37 (-25.669.08)	<0.001
Medication with anxiolytics		
Yes	Ref. Cat	
No	-5.93 (-9.822.04)	0.003
Medication with antidepressants		
Yes	Ref. Cat	
No	-15.58 (-22.58.66)	<0.001
Have you ever been hospitalized for the same reason?		
Yes	Ref. Cat	
No	-7.04 (-11.372.71)	0.002
Did you retire because of your cardiac problem?		
Yes	Ref. Cat	
No	7.02 (0.53–13.51)	0.034

ability due to the disease which partially explains their worse physical and mental state [1, 29].

Also in a worse physical and mental state were patients who were absent or retired from work because of the problem. Theories about association between work and chronic illness are contradictory. On the one hand, individuals who are working are socially active and do not easily accept the role of "patient," while, on the other hand, they may face difficulties during performing occupational tasks due to the lack of energy or the diminished level of functional ability [30]. Therefore, this finding raises concern about the appropriate time to retire from work.

Participants being "a little" aware of their health were in worse physical state. Patients with a knowledge deficit about the disease may underestimate its magnitude or fail to adhere to the therapeutic regimen [5]. Functional and cognitive limitations are the most common barriers in terms of disease knowledge, while only well-informed patients may take control for their own health [31, 32].

On the basis of these findings, we seek to determine the crucial role of health professionals to provide accurate information. Lack of awareness about the disease among HF patients and their families is not a rare issue since clinicians often (a) put more emphasis on therapy and have diminished available time for conversations with HF patients, (b) lack confidence to provide end life care, and (c) show reluctance to negotiate end-of-life issues or experience uncertainty whether patients wish to obtain an in-depth knowledge of the disease [33–36].

The key-factor in providing care of high quality to HF patients is constant assessment of their information needs which may vary in different stages of the disease. In more detail, elaborate information motivates individuals to seek help in the early stages of heart failure, whereas in advanced disease, patients' needs (physical, emotional, or practical) are frequently unmet as health professionals are unable to provide any further medical aid [37].

Clinical approaches will be most effective when tailored to patients' needs and preferences. Need for orientated approach is of fundamental importance, since, nowadays, it is widely acknowledged that the ultimate goal in HF treatment is not solely patients' survival but also improvement of their quality of life [38]. Other significant areas within the field of HF are to facilitate hospital to home transition by evaluating

Table 7: Assessment of the effect of the factors on quality of life (subscales).

	Physical State β coef. (95% CI)	p value	Mental state β coef. (95% CI)	p value
Age	,		•	
<60	_		Ref. Cat	
60–69	_		-1.91	0.024
00-07			(-3.570.26)	0.024
>69	_		0.26 (-1.54-2.07)	0.776
Education			(1.31 2.07)	
Primary	Ref. Cat		Ref. Cat	
•	1.86	0.129	1.22 (0.04–2.4)	0.042
Secondary	(-0.54-4.26)	0.129		0.042
University, M.S., Ph.D.	0.01 (-2.37-2.4)	0.990	0.14 (-0.97-1.24)	0.810
Job			(-0.57-1.24)	
Civil/private employee	Ref. Cat		Ref. Cat	
Householder	-6.43	<0.001	-6.06	<0.001
riousenoider	(-9.493.37)	<0.001	(-7.714.41)	<0.001
Pensioner	-4.74 (7.62 1.94)	0.001	-3.06	0.002
	(-7.631.84) -9.27		(-4.941.18) -4.73	
Other	(-13.415.12)	<0.001	(-6.832.63)	<0.001
Residency				
Attica	_		Ref. Cat	
County capital	_		2.15 (0.57-3.74)	0.008
Small town/rural	_		0.25 (-0.73-1.24)	0.615
Medication with anxiolytics			(-0.73-1.24)	
Yes	Ref. Cat		Ref. Cat	
	-2.86	0.005	-1.44	0.005
No	(-4.84 - 0.89)	0.005	(-2.450.44)	0.005
Medication with antidepressants				
Yes	Ref. Cat		Ref. Cat	
No	-2.8 (-6.58-0.98)	0.146	-5.28 (-7.133.43)	<0.001
Other diseases	(-0.38-0.38)		(-7.133.43)	
Yes	Ref. Cat		_	
	-3.61	.0.001		
No	(-5.511.71)	<0.001	_	
Informed about the state of health				
Very	Ref. Cat		_	
Enough	2.38 (0.55–4.22)	0.011	_	
A little/not at all	8.72 (5.37–12.06)	<0.001	_	
Years of having the problem	D 6 0		D (C)	
<1	Ref. Cat 0.06		Ref. Cat	
2–5	(-3.45-3.57)	0.972	2.34 (0.61–4.07)	0.008
6–10	4.43 (1.05–7.8)	0.010	2.69 (1.03-4.35)	0.002
11–15	5.06 (1.53-8.59)	0.005	0.97 (-0.76-2.7)	0.270
>15	-0.25	0.888	1.15	0.180
· 	(-3.69-3.19)		(-0.54-2.84)	3.100

Table 7: Continued.

	Physical State β coef. (95% CI)	p value	Mental state β coef. (95% CI)	p value
Have you ever been hospitalized for the same reason?				
Yes	Ref. Cat		_	
No	-4.9 (-7.811.98)	0.001	_	
Frequency of hospitalization				
1 per year	Ref. Cat		Ref. Cat	
2 per year	1.85 (-0.67-4.37)	0.149	0.49 (-0.77-1.74)	0.446
3 per year	3.16 (-0.09-6.4)	0.056	0.18 (-1.42-1.77)	0.828
>3 per year	6.16 (3.59-8.72)	< 0.001	1.72 (0.52-2.93)	0.005
Consider yourself anxious?				
Yes	Ref. Cat		Ref. Cat	
No	0.63 (-1.21-2.47)	0.501	-1.15 (-2.150.16)	0.023
Did you retire because of your cardiac problem?				
Yes	Ref. Cat		Ref. Cat	
No	3.8 (0.51–7.1)	0.024	-0.61 (-2.3-1.08)	0.479
Relations with medical staff				
Very good	_		Ref. Cat	
Good	_		1.79 (0.38-3.2)	0.013
Below moderate	_		5.01 (2.46-7.55)	< 0.001

and meeting their needs, through multidisciplinary team approach including involvement of palliative care [39].

What is more intriguing is that data highlighted worse mental state in participants who reported having substandard relations with the medical and nursing staff. Poor communication between health professionals and patients is an obstacle to patients' effective self-care [40]. However, positive and therapeutic relations demand great effort. Though contact with a HF nurse is not associated with quality of life, it increases patients' satisfaction with treatment [41].

5. Study Limitations

The present study was cross-sectional and collected data at one point in time, thus not allowing for inferences or changes over time. A cross-sectional study does not allow the determination of a causal relation between quality of life and the sociodemographic and clinical variables.

The sampling method of the present study was a convenience one, which is not representative of HF patients in Greece, thus limiting the generalizability of the results. The strengths of the study include (a) the use of a wide spread instrument, (b) the number of HF patients, and (c) "hospitalization" as most research is conducted either in community or in outpatient department of hospital when they come for regular monitoring and follow-up.

6. Conclusions

Measuring health related quality of life is increasingly important in both clinical practice and research and constitutes a challenge for clinicians involved in the care of HF. Given the high incidence of comorbidities in heart failure, it is essential to provide multidisciplinary care involving other specialties apart from cardiologists.

Early assessment of factors affecting quality of life would have a positive effect on disease management and outcomes. The study findings underscore the importance of individualized care for HF patients and suggest future directions for research in this important area. Finally, clinicians should maintain focus on treating disease, maximizing life expectancy, and optimizing quality of life for HF patients at all disease stages.

Conflicts of Interest

There are no conflicts of interest regarding the publication of this paper.

Authors' Contributions

Georgia Audi, Aggeliki Korologou, and Maria Polikandrioti designed and performed the research, analyzed the data, and wrote the manuscript. Ioannis Koutelekos provided support for data selection. Georgios Vasilopoulos, Kostas Karakostas, and Kleanthi Makrygianaki provided support for data selection. All authors contributed substantially to drafts and revisions of the manuscript. They also approved the current revised version.

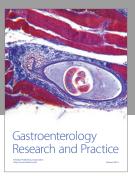
References

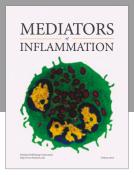
- [1] M. Polikandrioti, J. Goudevenos, L. K. Michalis et al., "Factors associated with depression and anxiety of hospitalized patients with heart failure," *Hellenic Journal of Cardiology*, vol. 56, no. 1, pp. 26–35, 2015.
- [2] V. L. Roger, "Heart Failure Compendium Epidemiology of Heart Failure," *Circulation Research*, vol. 113, no. 6, pp. 646–659, 2013.
- [3] E. Braunwald, "Research advances in heart failure: A compendium," *Circulation Research*, vol. 113, no. 6, pp. 633–645, 2013.
- [4] T. Nesbitt, S. Doctorvaladan, J. A. Southard et al., "Correlates of quality of life in rural patients with heart failure," *Circulation: Heart Failure*, vol. 7, no. 6, pp. 882–887, 2014.
- [5] K. Klindtworth, P. Oster, K. Hager, O. Krause, J. Bleidorn, and N. Schneider, "Living with and dying from advanced heart failure: Understanding the needs of older patients at the end of life," *BMC Geriatrics*, vol. 15, no. 1, article no. 125, 2015.
- [6] A. Mosterd and A. W. Hoes, "Clinical epidemiology of heart failure," *Heart*, vol. 93, no. 9, pp. 1137–1146, 2007.
- [7] M. Gheorghiade, M. Vaduganathan, G. C. Fonarow, and R. O. Bonow, "Rehospitalization for heart failure: problems and perspectives," *Journal of the American College of Cardiology*, vol. 61, no. 4, pp. 391–403, 2013.
- [8] A. P. Ambrosy, G. C. Fonarow, J. Butler et al., "The global health and economic burden of hospitalizations for heart failure," *Journal of the American College of Cardiology*, vol. 63, no. 12, pp. 1123–1133, 2014.
- [9] J. P. Hellermann, T. Y. Goraya, S. J. Jacobsen et al., "Incidence of heart failure after myocardial infarction: is it changing over time?" *American Journal of Epidemiology*, vol. 157, no. 12, pp. 1101–1107, 2003.
- [10] J. Coviello, "Heart failure: An update," *Home Healthcare Nurse*, vol. 27, no. 6, pp. 354–361, 2009.
- [11] A. Bilbao, A. Escobar, L. García-Perez, G. Navarro, and R. Quirós, "The Minnesota living with heart failure questionnaire: comparison of different factor structures," *Health and Quality of Life Outcomes*, vol. 14, no. 1, article no. 23, 2016.
- [12] T. S. Rector, S. H. Kubo, and J. N. Cohn, "Patients' self-assessment of their congestive heart failure. Part 2: Content, reliability and validity of a new measure, the Minnesota Living with Heart Failure Questionnaire," *Heart Failure*, vol. 3, no. 5, pp. 198–209, 1987.
- [13] B. Carlson, B. Pozehl, M. Hertzog, L. Zimmerman, and B. Riegel, "Predictors of overall perceived health in patients with heart failure," *Journal of Cardiovascular Nursing*, vol. 28, no. 3, pp. 206–215, 2013.
- [14] P. Erceg, N. Despotovic, D. P. Milosevic et al., "Health-related quality of life in elderly patients hospitalized with chronic heart failure," *Clinical Interventions in Aging*, vol. 8, pp. 1539–1546, 2013.
- [15] R. A. Carels, "The association between disease severity, functional status, depression and daily quality of life in congestive

- heart failure patients," *Quality of Life Research*, vol. 13, no. 1, pp. 63–72, 2004.
- [16] P. Johansson, U. Dahlström, and A. Broström, "Consequences and predictors of depression in patients with chronic heart failure: implications for nursing care and future research.," *Progress in cardiovascular nursing*, vol. 21, no. 4, pp. 202–211, 2006.
- [17] E. K. Song, T. A. Lennie, and D. K. Moser, "Depressive symptoms increase risk of rehospitalisation in heart failure patients with preserved systolic function," *Journal of Clinical Nursing*, vol. 18, no. 13, pp. 1871–1877, 2009.
- [18] A. Sherwood, J. A. Blumenthal, R. Trivedi et al., "Relationship of depression to death or hospitalization in patients with heart failure," *Archives of Internal Medicine*, vol. 167, no. 4, pp. 367– 373, 2007.
- [19] S. M. Dunlay, S. M. Manemann, A. M. Chamberlain et al., "Activities of daily living and outcomes in heart failure," *Circulation: Heart Failure*, vol. 8, no. 2, pp. 261–267, 2015.
- [20] T. S. Rector, I. S. Anand, and J. N. Cohn, "Relationships between clinical assessments and patients' perceptions of the effects of heart failure on their quality of life," *Journal of Cardiac Failure*, vol. 12, no. 2, pp. 87–92, 2006.
- [21] C. H. Zambroski, D. K. Moser, G. Bhat, and C. Ziegler, "Impact of symptom prevalence and symptom burden on quality of life in patients with heart failure," *European Journal of Cardiovascular Nursing*, vol. 4, no. 3, pp. 198–206, 2005.
- [22] J. P. Barile, W. W. Thompson, M. M. Zack, G. L. Krahn, W. Horner-Johnson, and S. E. Bowen, "Multiple chronic medical conditions and health- related quality of life in older adults, 2004-2006," *Preventing Chronic Disease*, vol. 10, no. 9, Article ID 120282, 2013.
- [23] M. Gott, S. Barnes, C. Parker et al., "Predictors of the quality of life of older people with heart failure recruited from primary care," *Age and Ageing*, vol. 35, no. 2, pp. 172–177, 2006.
- [24] S. Chun, J. V. Tu, H. C. Wijeysundera et al., "Lifetime analysis of hospitalizations and survival of patients newly admitted with heart failure," *Circulation: Heart Failure*, vol. 5, no. 4, pp. 414–421, 2012.
- [25] K. E. Joynt and A. K. Jha, "Who has higher readmission rates for heart failure, and why? implications for efforts to improve care using financial incentives," *Circulation: Cardiovascular Quality* and Outcomes, vol. 4, no. 1, pp. 53–59, 2011.
- [26] S. Heo, D. K. Moser, B. Riegel, L. A. Hall, and N. Christman, "Testing a published model of health-related quality of life in heart failure," *Journal of Cardiac Failure*, vol. 11, no. 5, pp. 372–379, 2005.
- [27] A. S. Desai and L. W. Stevenson, "Rehospitalization for heart failure: Predict or prevent?" *Circulation*, vol. 126, no. 4, pp. 501– 506, 2012.
- [28] S. R. Greysen, I. S. Cenzer, A. D. Auerbach, and K. E. Covinsky, "Functional impairment and hospital readmission in medicare seniors," *JAMA Internal Medicine*, vol. 175, no. 4, pp. 559–565, 2015.
- [29] K. S. Johnson, J. A. Tulsky, J. C. Hays et al., "Which domains of spirituality are associated with anxiety and depression in patients with advanced illness?" *Journal of General Internal Medicine*, vol. 26, no. 7, pp. 751–758, 2011.
- [30] L. A. Kaminsky and M. S. Tuttle, "Functional assessment of heart failure patients," *Heart Failure Clinics*, vol. 11, no. 1, pp. 29– 36, 2015.


- [31] A. Strömberg, "The crucial role of patient education in heart failure," European Journal of Heart Failure, vol. 7, no. 3, pp. 363– 369, 2005.
- [32] S. Unverzagt, G. Meyer, S. Mittmann, F.-A. Samos, M. Unverzagt, and R. Prondzinsky, "Improving treatment adherence in heart failure-a systematic review and meta-analysis of pharmacological and lifestyle interventions," *Deutsches Arzteblatt International*, vol. 113, no. 25, pp. 423–430, 2016.
- [33] K. Wotton, S. Borbasi, and M. Redden, "When all else has failed: Nurses' perception of factors influencing palliative care for patients with end-stage heart failure.," *The Journal of cardiovascular nursing*, vol. 20, no. 1, pp. 18–25, 2005.
- [34] E. L. Garland, A. Bruce, and K. Stajduhar, "Exposing barriers to end-of-life communication in heart failure: an integrative review," *Canadian Journal of Cardiovascular Nursing*, vol. 23, no. 1, pp. 12–18, 2013.
- [35] N. C. Momen and S. I. G. Barclay, "Addressing 'the elephant on the table': Barriers to end of life care conversations in heart failure - A literature review and narrative synthesis," *Current Opinion in Supportive and Palliative Care*, vol. 5, no. 4, pp. 312–316, 2011.
- [36] P. M. Davidson, "Difficult conversations and chronic heart failure: do you talk the talk or walk the walk?" *Current opinion in supportive and palliative care*, vol. 1, no. 4, pp. 274–278, 2007.
- [37] M. Polikandrioti, J. Goudevenos, L. K. Michalis et al., "Association between characteristics of hospitalized heart failure patients with their needs," *Global Journal of Health Science*, vol. 8, no. 6, p. 95, 2015.
- [38] M. Polikandrioti and M. Ntokou, "Needs of hopitalized patients," *Health Science Journal*, vol. 5, no. 1, pp. 15–22, 2011.
- [39] S. M. Dunlay, J. L. Foxen, T. Cole et al., "A survey of clinician attitudes and self-reported practices regarding end-of-life care in heart failure," *Palliative Medicine*, vol. 29, no. 3, pp. 260–267, 2015.
- [40] K. Currie, P. H. Strachan, M. Spaling, K. Harkness, D. Barber, and A. M. Clark, "The importance of interactions between patients and healthcare professionals for heart failure self-care: A systematic review of qualitative research into patient perspectives," European Journal of Cardiovascular Nursing, vol. 14, no. 6, pp. 1–11, 2014.
- [41] R. Lucas, J. P. Riley, P. A. Mehta et al., "The effect of heart failure nurse consultations on heart failure patients' illness beliefs, mood and quality of life over a six-month period," *Journal of Clinical Nursing*, vol. 24, no. 1-2, pp. 256–265, 2015.














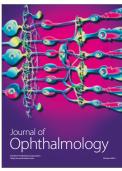





Submit your manuscripts at https://www.hindawi.com









Stem Cells

