University of Nebraska - Lincoln DigitalCommons@University of Nebraska - Lincoln

Faculty Publications from the Center for Plant Science Innovation

Plant Science Innovation, Center for

2017

PLANTS WITH USEFUL TRAITS AND RELATED METHODS

Sally Ann Mackenzie sam795@psu.edu

Roberto De la Rosa Santamaria

Follow this and additional works at: https://digitalcommons.unl.edu/plantscifacpub Part of the <u>Plant Biology Commons</u>, <u>Plant Breeding and Genetics Commons</u>, and the <u>Plant</u> <u>Pathology Commons</u>

Mackenzie, Sally Ann and Santamaria, Roberto De la Rosa, "PLANTS WITH USEFUL TRAITS AND RELATED METHODS" (2017). *Faculty Publications from the Center for Plant Science Innovation*. 197. https://digitalcommons.unl.edu/plantscifacpub/197

This Article is brought to you for free and open access by the Plant Science Innovation, Center for at DigitalCommons@University of Nebraska -Lincoln. It has been accepted for inclusion in Faculty Publications from the Center for Plant Science Innovation by an authorized administrator of DigitalCommons@University of Nebraska - Lincoln.



US 20170009308A1

(19) United States (12) Patent Application Publication (10) Pub. No.: US 2017/0009308 A1

Mackenzie et al.

Jan. 12, 2017 (43) **Pub. Date:**

(54) PLANTS WITH USEFUL TRAITS AND **RELATED METHODS**

- (71) Applicant: Board of Regents of the University of Nebraska, Lincoln, NE (US)
- (72) Inventors: Sally Ann Mackenzie, Lincoln, NE (US); Roberto De la Rosa Santamaria, Lincoln, NE (US)
- (21) Appl. No.: 15/274,097
- Sep. 23, 2016 (22) Filed:

Related U.S. Application Data

- (63) Continuation of application No. 13/462,216, filed on May 2, 2012, now Pat. No. 9,476,040.
- Provisional application No. 61/481,519, filed on May (60)2, 2011, provisional application No. 61/540,236, filed on Sep. 28, 2011.


Publication Classification


(2006.01)
(2006.01)
(2006.01)


(52) U.S. Cl. CPC C12Q 1/6895 (2013.01); C12N 15/8241 (2013.01); C12N 15/8261 (2013.01); C12N 15/8218 (2013.01); A01H 1/04 (2013.01); C12Q 2600/154 (2013.01); C12Q 2600/156 (2013.01); C12Q 2600/13 (2013.01); C12Q 2600/158 (2013.01)

(57)ABSTRACT

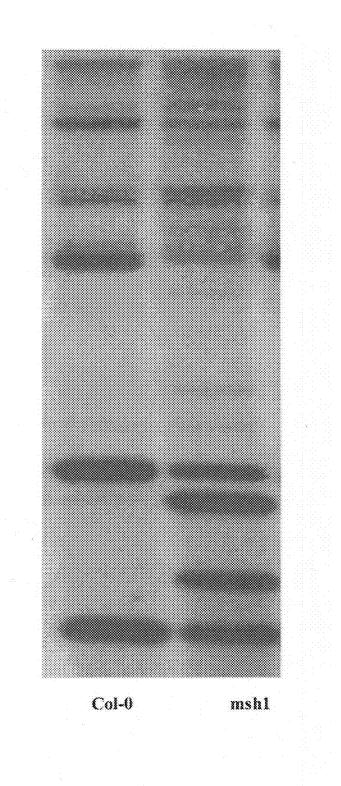
The present invention provides methods for obtaining plants that exhibit useful traits by transient suppression of the MSH1 gene of the plants. Methods for identifying genetic loci that provide for useful traits in plants and plants produced with those loci are also provided. In addition, plants that exhibit the useful traits, parts of the plants including seeds, and products of the plants are provided as well as methods of using the plants.



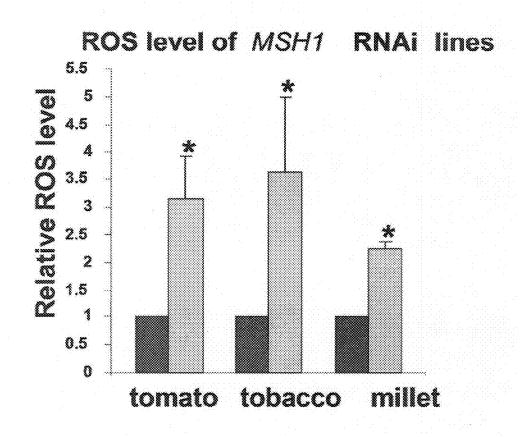


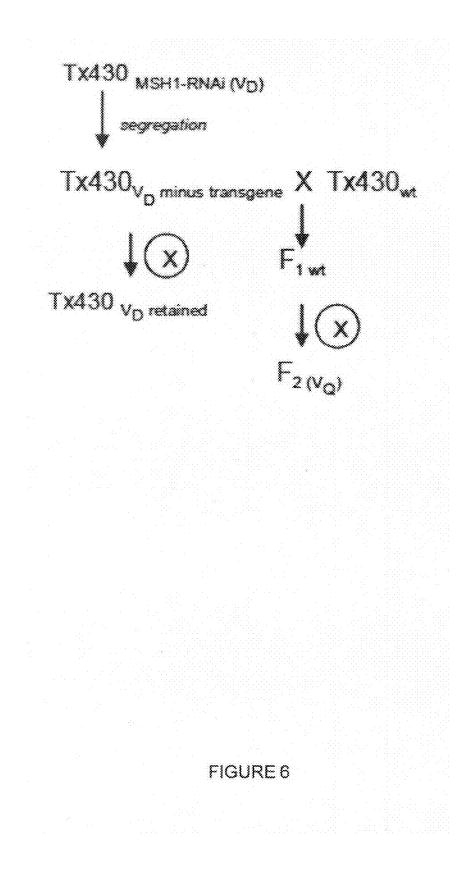


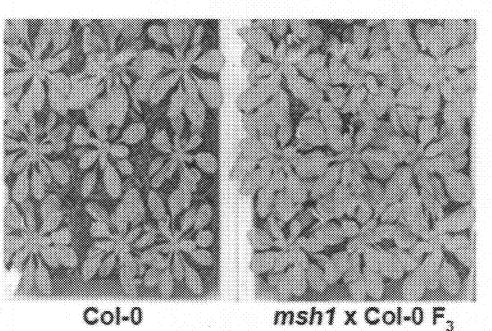
Tomato







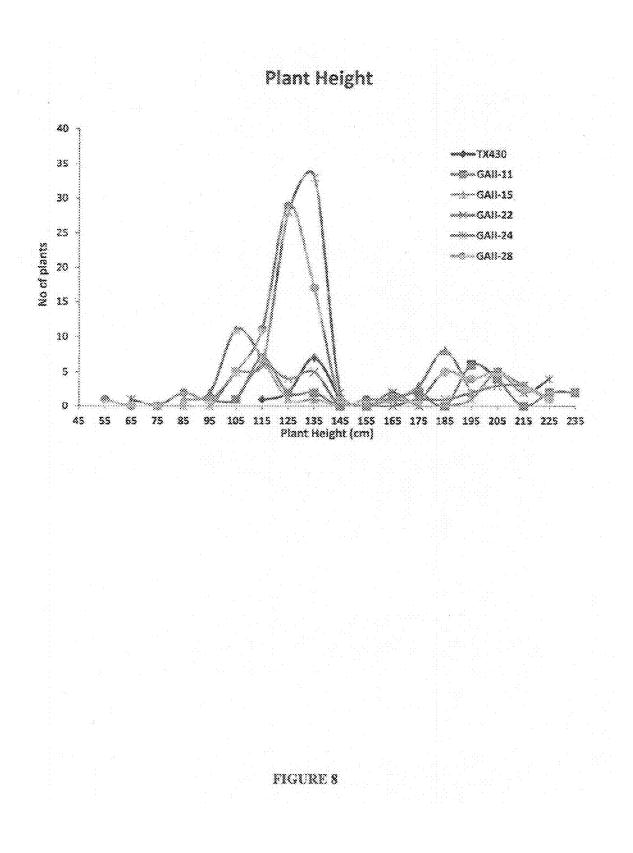


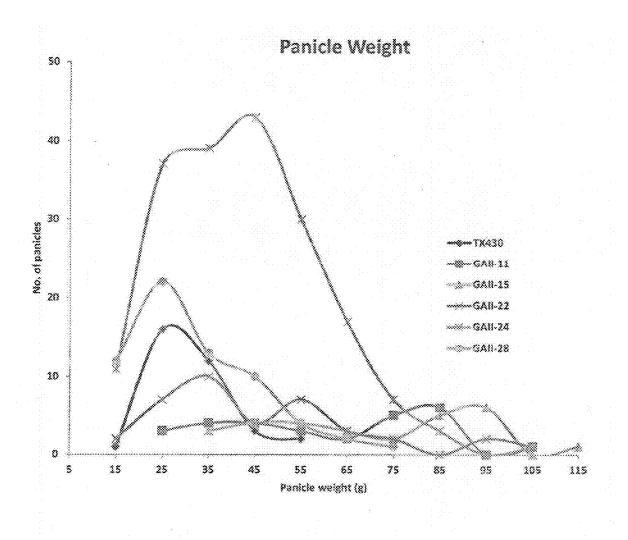


msh1 x Col-0 F₃

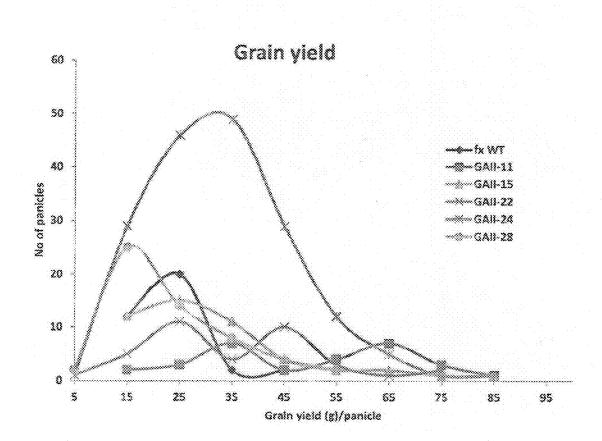
 Col-0 (wild-type parent)	msh1 x Col-0 F3 (MSH1 positive progeny)	
 4,9	6.3	Fresh biomass (g)
2.2	2.9	Base diameter (mm)
1,6	2.0	Stalk diameter (mm)

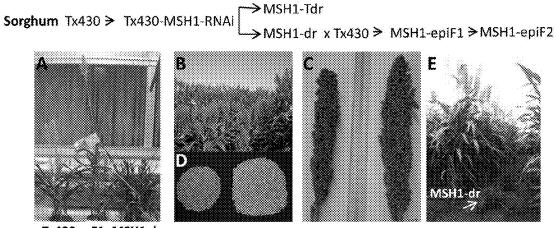
FIGURE 7

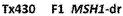














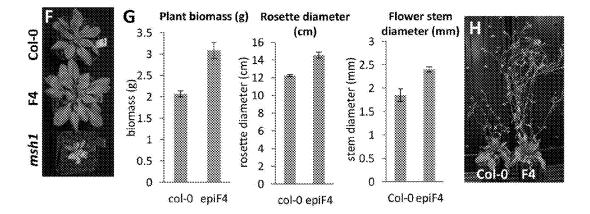


FIG. 11 A, B, C, D, E, F, G, H

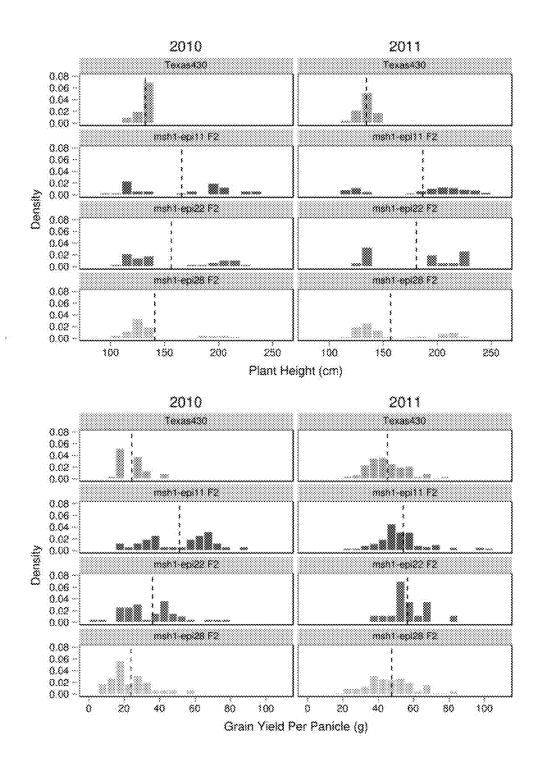


FIG. 12

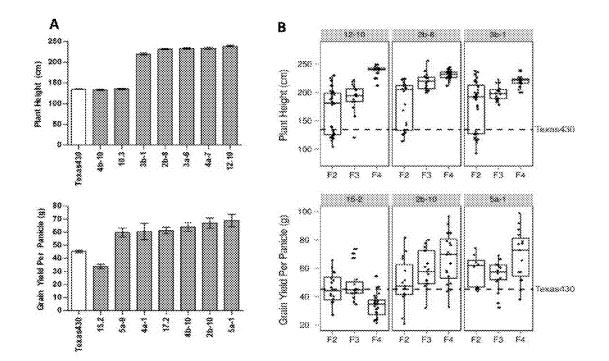


FIG. 13 A, B

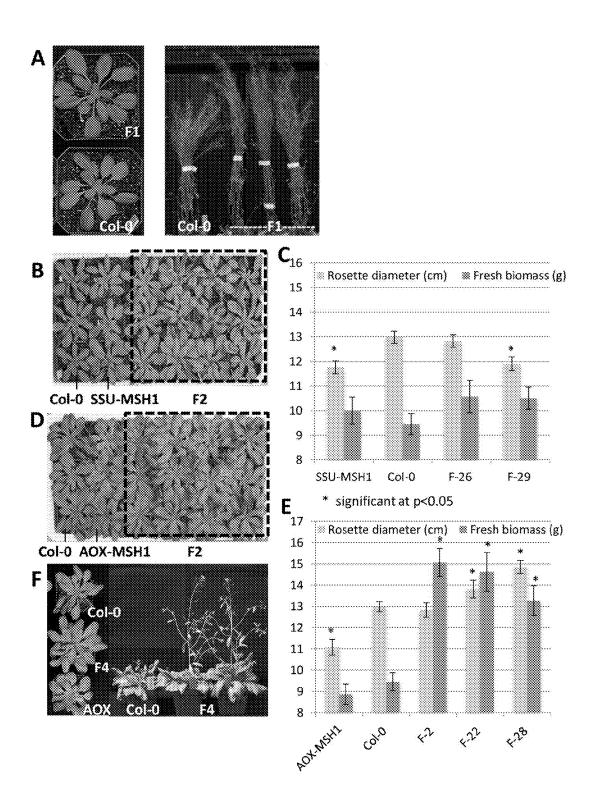


FIG. 14 A, B, C, D, E, F

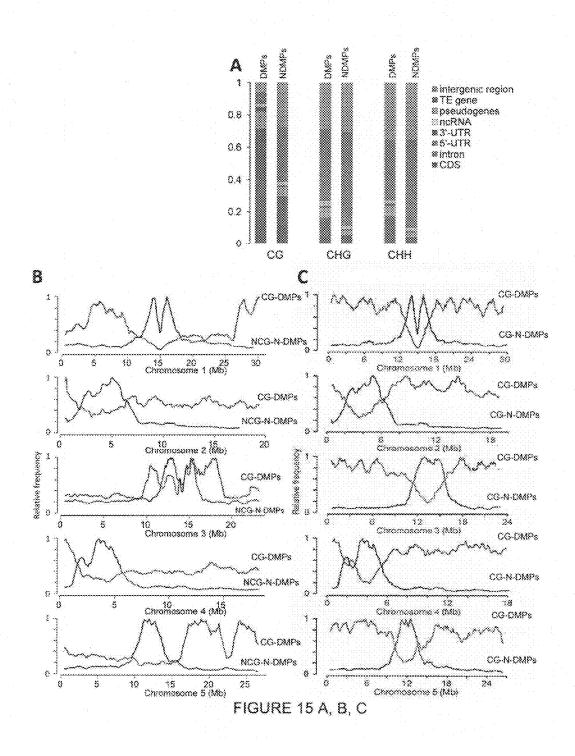
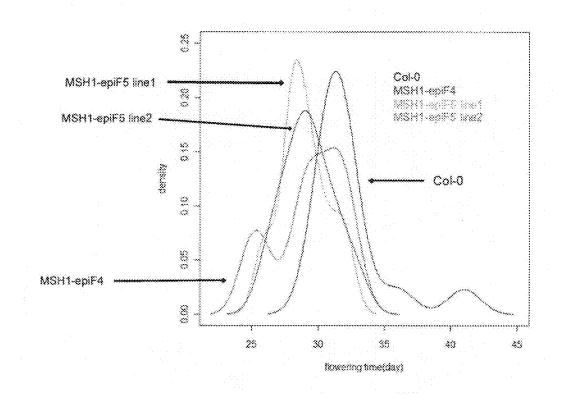




FIG. 16



AT3G27150	CAGTTECCAAAGCEETTGTEAAACATEGTEEAACAEGTATEACEAETEGA	\$3
Col0-MIN2-2	CAATTOCCAAAACCOUTATCAAACATCÃTCCAACACÃTATCACCACTCŐA	83
Cold-Mix3-3	CAAUTOCOAAAACOUTTATCAAACATCÃTCCAACACÃTATCACCACTCAA	83
Col0-MIR2-4	CAATTCCCAAAACCCTTATCAAACATCATCCAACACATATCACCAC	83
Col0-MIR2-S	CAATTCCCAARACCCTTATCAAACATVÄTCCAACACÄTATCACCACTCGA	83
Colo-MIR1-6	CAATTOCCAOGACCOTTATCAAACATCATCCAACACAA	80
Col0 · MIR2 · 10	CAATTOCCAAAACCCTVATCAAACATCÃTCCAACACÃTATCACCACTCÕA	83
Co10-MIR2-11	CAATTCCCAAAACCCTTATCAAACATCÃTCCAACACÃTATCACCACTCAA	83
Coiô-MIR2-12	CARTICOCAARACCUTTATCAAACATUÄTCCAACACÄTATCACCACTCÖA	83
Col0-MIR2-26	CAATTOCCAAAACCOTTATCAAACATCÃTCCAACACÃTATCACCACTOSA	83
Col0-MIR2-27	CAATTOCCAAAACOCTTATCAAACATCÃTCCAACACÃTATCACCACTCOA	83
Col0-MIR2-28	CARITECECAAAACCETTATEAAACATEÃTECAACACÃTATEACCACTE	83
Colo-MIR2-29	CARTTOCCARARCOCTTRTCARACATORTCCARCACRA	83
F3-Mi12-1	CAATTOCCAAAACCOTTATCAAACATUÕTCUAACAOÕTATUACCACTOUA	1.00
F3-Mir2-2	CAATTCCCAAAACCCTTATCAAACATCOTCCAACACOTATCACCACTCGA	83
P3-Mir2-4	CARTTCCCAARACCCTTATCAARCATCGTCCAACACOTATCACCACTCCA	83
F3-Mir2-5	CARTTOCCARAACCOTTATCARACATOGTCCARCACOTATCACCACTO3A	89
F3-Mir2-7	CAATTOCCAAAACCCTTATCAAACATOPTCCAACACATATCACCACTOBA	99
F3-Mir2-11	CANTYOCCARAACCCTTRTCARACATOFFCCAACACUTATCACCACTCOR	39
P3-Mir2-12	CAATTCCCAAAACCCTTATCAAACATCGTCCAACACGTATCACCACTCGA	99
P3-Mir2-15	CARTTCOCARRACCOTTATCARACATCOTCORACACOTATCACCACTOUR	\$3
F3-Mir2-16	CAATTOCCAARACCOTTATCAAACATOGTCCAACACGTATCACCACTOGA	99
F3-Mic2-27	CAATTECCAAAACCETTATEAAACATEGTECAACACATATEACCACTEGA	83
F3-Mir2-28	CAATTCCCAAAACCCTTATCAAACATCGTCCAACACGTATCACCACTCGA	83
AT3G27150	ALL (1.11.1.1.1.1.1.1.1.1.1.1.1.1.1.1.1.1.1	
Cole-MIR2-2	CAACATAAAGACAGACGGTTCAACTACACCGCGCTCGCGCCTCACCTTGA	
Col0-MIR2-3	CAACATAAAAACAAACAATTCAACTACACCACACTCACACCTCACCTTAA CAACATAAAAACAAAC	
Colo-MIR2-4	CARCATABABACABACÃATTCABCTACACCACACTORCACCTCACCTTAB	
Cold-MIR2-S	CARCATAAAAACAAACAAACAATTCAACTACACCACATTCACACTCACCTCACCTTAA	
Colt-MIR2-6	CAACATAAAAACAACAATTCAACTACACCACATTCACCTCACCTCACCTCACCTTAA	
Col0-MIR2-10	*** *** ***	
Colo-MIR2-11	CAACATAAAAACAAACAATTCAACTACACCACACTCACACCTCACCTTAA	
Col0-MIR2-11 Col0-MIR2-12	CAACATAAAAAACAAACAATTCAACTACACCACACTCACACACCTCACCTNRA CAACATAAAAAACAAACAATTCAACTACACCACCACCACC	
Col0-MIR2-12	CARCATAAAAAAAAAAAAAAAAAAAAAAAAAAAAAAAAA	
Col0-MIR2-27	CAACATAAAAACAAACÃATTCAACTACACCÃCACTCÃCÃCCTCACCTTAA	
Colo-MIR2-28	CARCATARARARCARACTACATTCARCTACACCACACTCACACCTCACCTTRA	133
Colo-MIR2-29		
P3-Mir2~1	CAACATAAAAACAAACAATTCAACTACACCACCACTCACCTCACCTTAA CAACATAAAAAACAAAC	150
F3-Mir2-2	CARCATAAAAACAAACSATTCAACTACACCUCACTCUCUCTCACCTTAA	
F3-Mir2-4	CAACATAAAAACAAACGATTCAACTACACCGCGCCTCGCGCTCACCTTAA	
F3-M1r2-5	CAACATAAAAACAAACGATTCAACTACACCGCGCCCCGCGCCTCACCTTAA	
F3-Mir2-7	CAACATAAAAACAAACGATTCAACTACACCGCGCGCGCGC	
F3-Mir2-11	CAACATAAAAAACAAACAATTCAACTACACCOCOCTCOCOCCTCACCTTAA	
F3-M172-12	CAACATAAAAACAAACAA TCAACTACACCOCOCTCOCOCTCACCTTAA	1.
F3-Mir2-15	CARCATAAAAAACAAACGATTCAACTACACCGCGCTTGCGCCTCACCTTAA	
F3-Mir2-16	CAACATAAAAACAAACGATTCAACTACACCGCGCTCGCGCGCCTCACCTTAA	
F3-Mix2-27	CAACATAAAAACAAACGATTCAACTACACCGCGCGCCTCGCGCCTCACCTTAA	133
P3-Mir2-28	CAACATAAAAACAAACGATTCAACTACACCGCCCTCGCGCCTCACCTTAA	
x x 134.5.4 ° 4.9	CONTRACTORY CONTRACTORY CONTRACTORY CONTRACTORY	-

FIGURE 18A

AT3627150	ANATOTOATCACTOTTTAGCAAACGOGAAAACCOOTTATTAAGTAACTTT	153	
Col0-MIR2-2	AAATOTCATCATTCTTTAACAAACÃCÃAAAACCCCTTATTAAATAATTT	183	
Colo-MIR2-3	AAATCTCATCACTCTTTAACAAACACAAAAAACCCCCTTATTA	183	
Col0-MIR2-4	AAATCTCATCACTCTTTAACAAACÃCÃAAAACCCCTTATTAAATAACTTT	183	
Col0-MIR2-5	AAATCTCATCACTCTTTAACAAACÃCÃAAAAACCCCCTTATTAAATAACTTT	183	
Col0-MIR2-6	AXATCTCATCACTCTTTAACAAACÃCÃAAAAACCCCTTATTAAATAACTTT	180	
Col9-MIR2-10	AAATUTUATCACTCTTTTAACAAACÃCÃAAAAACCCCUTTATTAAATAACTIT	183	
Cold-MIR2-11	AAATCTCATCACTCTTTAACAAACÃCÃAAAAACCCCTTATTAAATAACTTT	183	
Col0-MIR2-12	AAATCTCATCACTCTTTTAACAAACÃCÕAAAACCCCCTTATTAAATAACTTT	183	
Col0-MIR2-26	AAATOTCATCACTOTTTAACAAACÃCAAAAACCCCCTTATTAAATAACTTT	1.83	
Col0-MIR2-27	AAATCTCATCACTCTTTAACAAACÃCÃAAAAACCCCTTATTAAATAACTTT	183	
Col9-MTR2-28	ARATOTORTORTOTOTARCARACÃCÃRARACCOUTRATTRARTARCTTT	183	
Col0-MIR2-29	AANTCTCATCACTCTTTAACAAACÃCÃAAAAACCCCCTTATTAAATAACTTT	1.8.3	
F3-Mir2-1	AAATCTCATCGCTCTTTAACAAACÃCGAAAACCCCCTTATTAAATAACTTT	200	
¥3-Mir2-2	AAATCTCATCACTCTTTAACAAACGCGGAAACCCCTTATTAAATAACTTT	183	
73-Mix2-4	AAATCTCATCACTCTTTAACAAACGCGGAAAACCCCTTATTAAATAACTCT	183	
P3-Mix2-5	AAATUTCATCACTCTTTTAACAAACACGAAAACCCCCTTATTAAATAACTTT	3.9.9	
73-Mir2-7	AAATCTCATCACTCTTTAACAAACOCCAAAAACCCCTTATTAAATAACTTT	199	
F3-Mir2-11	AAATCTCATCACTCTTTAACAAACGCGAAAACCCCTTATTAAATAACTTT	199	
¥3-81r2-12	ABATCTCATCACTCTTTAACAAACGCGGAAAACCCCCTTATTAAATAACTTT	199	
P3-Mir2-15	AAATCTCATCACTCTTTAACAAACGCGGAAAACCCCCTTATTAAATAACTTT	1.83	
F3-Mir2-16	AAATOTCATCACTOTTTAACAAAOBOGAAAAOCOOTTATTAAATAACTTT	199	
23-Mir2-27	AAATCTCATCACTCTTTUACAAACACAAAAACCCCCTTATTAAATAACTTT	183	
F3-Mir2-28	алатстиатсяститталсаласбозалалиссстваттальталитт	183	
AT3G27150	AUTTICCANTACTCGAAACCCCCGCACGCCTGCGAGTATCTCCCACCTCTAA	209	
Col0-MIR2-2	АЛТТТССАЛТАСТСЯАЛАСЯСЯСАСАСАТАСЯЛАТАТСТСЯАССТСТАА		
Col0-MIR2-3	латитссальастобласасасасасатаславитстся асстства	233	
Colo-MIR2-4	AATTTCCAATACTCAAAACÃCAACACACÃTACÃAATATUTUÃACUTUTAA	233	
Cole-MIR2-S	АЛТТИСАЛТАСТСААЛСКАСАСАСАСАТАСАЛАТАТСТСААССТСТАЛ	233	
Col0-MIR2-6	AATTTOCAATACTCÄAAACÄCÄACACACÄTACÄAATATCTCÄACCTCTAA	230	
Col0-MIN2-10	AATTTCCANTACTCÄAAACÄCÄACACACÄTACÄAATATCTCÄACCTCTAA	233	
Cold-MIR2-11	ANTTICCAATACICAAAACACACACACACAAAATAICICAACCICITAA		
Co10-MIR2-12	латттисалтастийаласйсйлслогайтасйлататетейлестотал	233	
Со10-мія2-26	алтттссаатастсйаласйсйасьсасйтасйаататетсйасстстаа	233	
Col0-MIR2-27	AATTTECAATACTCÄAAACÄCÄACACACÄTACÄAATATETEÄACETETAA	233	
Col0-MIR2-28	ААТРТССААТАСТСААААСАСАСАСАСАТАСАААТАТСТСААССТСТАА	233	
Col0-MIR2-29	аатттосаатастсяааасасаасасасатасяаататстсяасстстаа	233	
F3-Mir2-1	AATTTCCAATACTCGAAACGCGACACOCOTACGAATATCTCGACCTCTAA		
F3-Mir2-2	AATTTCCAATACTCAAAAACGCGACACGCGTACAAATATCTCCACCTCTAA	233	
83-Mir2-4	AATTTCCAATACTOJAAACACGACACGCATACJAATATCTCAACCTCTAA	233	
F3-Mir2-5	AATTTOCAATACTOSAAACÕCGACAOSOŠTACSAATATOTOÕACOTOTAA	243	
¥3-Mir2-7	AATTTCCAATACTCGAAACGCGACACGCGACGACGAATATCTCGACCTCTAA	249	
F3-Mir2-11	AATTTCCAATACTCGAAACACGACACGCGTACGAATATCTCGACCTCTAA	849	
F3-Mir2-13	AATTTOCAATACTOGAAACÕCGACACAOGTACAAATATCTOGACCTOTAA	243	
F3-Mir2-15	AATTTUCAATACTUGAAACGCGACACOCUTACGAATATCTUGACCTUTAA		
P3-Mir2-16	AATTTCCAATACTCGAAACGCGACACGCGTACGAATATCTCGACCTCTAA	249	
¥3-Mir2-27	AATTTCCAATACTCAAAACGCGACACSCSTACSAATATCTCAACCTCTAA	233	
F3-Mir2-28	AATTTCCAATACTCGAAACGCGACACGCGTACGAATATCTCGACCTCTAA	233	

FIGURE 18B

50 CTEGTATAEGAGETGAGGAACATTTAGTAAACAATAATETGEATEETTAG	259	
R2—2 СТСЙТАТАСЙААСТААААААСАТТТААТАААСАА	267	
R2-3 CTCATATACAAACTAAAAAACATTIAATAAACAA	267	
к2-4 СТСАТАТАСАААСТААААААСАТТТААТАААСАА	267	
R2-5 CTCATATACAAACTAAAAAACATTTAATAAACAA	267	
R3-6 СТСАТАТАСАААСТААВАААСАТТТААТАААСАА	264	
R2-10 CTCÄTATACÄBACTBABABACAITTBATBABCBA	287	
R2-11 CTUÄTATACÄAACTAAAAAACATTTAATAAACAA	267	
R2-12 CTUÄTATAUÄAACTAAAAAACATTTAATAAACAA	267	
82-26 CTCÄTATACÄAACTAAAAAACATTTAATAAACAA	267	
R2-27 CTCÄTATACÄAACTAAAAAACATTTAATAAACAA	287	
R2-28 CYTÄTATACÄAACTAAAAAACATTTAATAAACAA	267	
R2-29 CTCÄTATACÄAACTAAAAAACATTTAATAAACAA	267	
-1 CTOUTATACUAACTAAAAAACATTTAATAAACAA	284	
-2 CTUATATACGAACTAAAAAACATTTAATAAACAA	267	
-4 СТСОТАТАСОЛАСТАЛАЛААСАТТТАЛТАЛААСАА	267	
-s ctcstatacgaactaaaaacatttaataacaa	283	
-7 CTOWTATACWAACTAAAAAACATTTAATAAACAA	283	
-11 CTOUTATACGAACTAAAAAACATTTAATAAACAA	283	
-12 CTCGTATACGAACTAAAAAACATTTAATAAACAA	283	
-15 CTCATATACUAACTAAAAAACATTTAATAAACAA	267	
-16 CTOYTATACUAACTAAAAAACATTTAATAAACAA	283	
-27 CTCUTATACUAACTAAAAAACATTTAATAAACAA	267	
-28 CTCATATACAAACTAAAAAACATTTAATAAACAA	267	
-27 CTCUTATACUAACTAAAAAACATTTAATAAACAA		

FIGURE 18C

PLANTS WITH USEFUL TRAITS AND RELATED METHODS

CROSS-REFERENCE TO RELATED APPLICATIONS

[0001] This application claims the benefit under 35 U.S.C. §119(e) of U.S. Provisional Application No. 61/540,236, filed Sep. 28, 2011 and incorporated herein by reference in its entirety, and the benefit under 35 U.S.C. §119(e) of U.S. Provisional Application No. 61/481,519, filed May 2, 2011 and incorporated herein by reference in its entirety.

STATEMENT REGARDING FEDERALLY SPONSORED RESEARCH OR DEVELOPMENT

[0002] This invention was made with Government Support under a grant from the Department of Energy (DE-FG02-07ER15564 and DE-FG02-10ER16189) and the National Science Foundation (IOS 0820668 and IOS 1126935). The government has certain rights to this invention.

INCORPORATION OF SEQUENCE LISTING

[0003] The sequence listing contained in the file named "46589_103288_SEQ_LST_ST25.txt", which is 75,938 bytes in size (measured in operating system MS-Windows) and was created on May 1, 2012, is contemporaneously filed with this specification by electronic submission (using the United States Patent Office EFS-Web filing system) and is incorporated herein by reference in its entirety.

BACKGROUND OF INVENTION

[0004] The MSH1 gene represents a MutS homolog that has undergone at least two important changes in gene structure within land plants (Abdelnoor et al. 2003). MutS is a prokaryotic gene that participates in mismatch repair and suppression of homologous recombination. Consistent with a model of direct protein-DNA interaction, MSH1 encodes not only DNA binding (Domain I) and ATPase (Domain V) domains, but has undergone gene fusion early in its evolution to acquire a carboxy-terminal GIY-YIG type endonuclease domain (Domain VI) (Abdelnoor et al. 2006). The protein has also gained domains II, III, and IV, appearing well-conserved among all land plants. This complexity of gene structure suggests that MSH1 has acquired new functions in plants. While numerous MutS homologs are characterized in eukaryotic lineages, no gene outside of land plants has been found to display the unusual features of MSH1.

[0005] MSH1 function has been studied in *Arabidopsis* with MSH1 null (EMS and T-DNA insertion) mutants (i.e. msh1 mutants) and in other plant species by MSH1 RNAi suppression (Sandhu et al. 2007; Xu et al. 2011). What emerged from these studies is that the phenotypic consequences of RNAi suppression are quite similar among species, including leaf variegation, cytoplasmic male sterility (CMS), a reduced growth-rate phenotype, delayed or non-flowering phenotype, and enhanced susceptibility to pathogens. Exposure to heat (Shedge et al. 2010), high light stress (Xu et al. 2011) and other environmental stress conditions (Hruz et al. 2008) result in markedly reduced MSH1 transcript levels.

[0006] Initial MSH1 investigations suggested its direct influence on plant mitochondrial genome stability. Null

msh1 mutants in Arabidopsis display enhanced recombination activity at 47 mitochondrial repeats that, over multiple generations, creates significant genomic rearrangement. A genomic consequence of MSH1 disruption is the process of substoichiometric shifting (SSS) (Arrieta-Montiel et al. 2009). SSS activity produces dramatic changes in relative copy number of parts of the mitochondrial genome, causing selective amplification or suppression of genes residing on affected subgenomes. There are phenotypic consequences to these genomic changes; the SSS process participates in expression of cytoplasmic male sterility (Sandhu et al. 2007), as well as its spontaneous reversion to fertility in natural populations (Janska et al. 1998; Bellaoui et al. 1998; Davila et al. 2011; Mackenzie, 2011). In fact, MSH1 may have played a role in the evolution of gynodioecy as a reproductive strategy in plants (McCauley and Olson, 2008). [0007] Prior to its cloning and identification as a MutS homolog, the MSH1 gene was first named Chloroplast Mutator (CHM) by G. Redei, because its mutation resulted in variegation and altered growth that appeared to derive from chloroplast dysfunction (Redei 1973). In fact, MSH1 encodes a dual targeted protein. A MSH1-GFP transgene fusion protein localizes to both mitochondrial and plastid nucleoids (Xu et al. 2011). The nucleoid is a small, dense protein-RNA-DNA complex that envelopes the organellar genomes. Unlike the mitochondrion however, where recombination is prevalent, no evidence of enhanced chloroplast repeat-mediated recombination is observed in the msh1 mutant. It is possible that MSH1 disruption affects replication features of the plastid genome.

[0008] In summary, the effects of MSH1 suppression that have been disclosed in the aforementioned references are limited to effects on plant mitochondria and plastids.

[0009] Evidence exists in support of a link between environmental sensing and epigenetic changes in both plants and animals (Bonasio et al., Science 330, 612, 2010). Transgenerational heritability of these changes remains a subject of active investigation (Youngson et al. Annu. Rev. Genom. Human Genet. 9, 233, 2008). Previous studies have shown that altered methylation patterns are highly heritable over multiple generations and can be incorporated into a quantitative analysis of variation (Vaughn et al. 2007; Zhang et al. 2008; Johannes et al. 2009). Earlier studies of methylation changes in Arabidopsis suggest amenability of the epigenome to recurrent selection and also suggest that it is feasible to establish new and stable epigenetic states (F. Johannes et al. PLoS Genet. 5, e1000530 (2009); F. Roux et al. Genetics 188, 1015 (2011). Manipulation of the Arabidopsis met1 and ddmt mutants has allowed the creation of epi-RIL populations that show both heritability of novel methylation patterning and epiallelic segregation, underscoring the likely influence of epigenomic variation in plant adaptation (F. Roux et al. Genetics 188, 1015 (2011)). In natural populations, a large proportion of the epiallelic variation detected in Arabidopsis is found as CpG methylation within generich regions of the genome (C. Becker et al. Nature 480, 245 (2011), R. J. Schmitz et al. Science 334, 369 (2011).

SUMMARY OF INVENTION

[0010] Methods for producing a plant exhibiting useful traits, methods for identifying one or more altered chromosomal loci in a plant that can confer a useful trait, methods for obtaining plants comprising modified chromosomal loci that can confer a useful trait, plants exhibiting the useful

traits, parts of those plants including cells, leafs, stems, flowers and seeds, methods of using the plants and plant parts, and products of those plants and plant parts, including processed products such as a feed or a meal are provided herein.

[0011] In certain embodiments, methods for producing a plant exhibiting a useful trait comprising the steps of: a). suppressing expression of MSH1 gene(s) in a first parental plant or plant cell; b). outcrossing the parental plant of step (a), progeny of the parental plant of step (a), a plant obtained from the plant cell of step (a), or progeny of a plant obtained from the plant cell of step (a) to a second plant wherein MSH1 had not been suppressed; c). screening a population of progeny plants obtained from the outcross of step (b) for at least one useful trait, wherein a portion of the population of progeny plants express MSH1; and, d). selecting a progeny plant comprising the trait that expresses MSH1. wherein the trait is heritable and reversible, are provided. In certain embodiments of the methods, the trait is associated with one or more altered chromosomal loci. In certain embodiments, such altered chromosomal loci can comprise loci that are methylated. In certain embodiments, methods for producing a plant exhibiting a useful trait comprising the steps of: a). suppressing expression of MSH1 gene(s) in a first parental plant or plant cell; b). outcrossing the parental plant of step (a), progeny of the parental plant of step (a), a plant obtained from the plant cell of step (a), or progeny of a plant obtained from the plant cell of step (a) to a second plant wherein MSH1 had not been suppressed; c). screening a population of progeny plants obtained from the outcross of step (b) for at least one useful trait, wherein a portion of the population of progeny plants express MSH1; and, d). selecting a progeny plant comprising the trait that expresses MSH1, wherein the trait is associated with one or more mutated chromosomal loci, are provided. In certain embodiments, the mutated chromosomal loci comprise nucleotide inversions, insertions, deletions, substitutions, or combinations thereof. In certain embodiments, the chromosomal loci comprise mutations are reversible. In certain embodiments, the chromosomal loci comprise mutations are irreversible. In certain embodiments of any of the preceding methods, the method further comprises the step of producing seed from: i) a selfed progeny plant of step (d), ii) an out-crossed progeny plant of step (d), or, iii) from both of a selfed and an out-crossed progeny plant of step (d). In certain embodiments, the methods can further comprise the step of assaying seed or plants grown from the seed for the presence of the trait. In certain embodiments of any of the preceding methods, the first parental plant or plant cell comprises a transgene that can suppress expression of MSH1. In certain embodiments of the methods, the transgene is selected from the group of transgenes that suppress expression of MSH1 by producing a small inhibitory RNA (siRNA), a microRNA (miRNA), a co-suppressing sense RNA, and/or an anti-sense RNA. In certain embodiments of any of the preceding methods, the first parental plant or plant cell can be obtained by crossing a female plant with a distinct male plant, wherein at least one of the female or male plants comprise a transgene that suppresses expression of the endogenous MSH1 gene of the parental plant(s), and wherein the plants were isogenic inbred lines prior to introduction of the transgene. In certain embodiments of any of the preceding methods, the first parental plant or plant cell was isogenic to the second parental plant prior to suppression of MSH1 in the first parental plant or plant cell. In certain embodiments of any of the preceding methods the trait is selected from the group consisting of yield, male sterility, non-flowering, resistance to biotic stress, and resistance to abiotic stress. In certain embodiments, abiotic stress can be selected from the group consisting of drought stress, osmotic stress, nitrogen stress, phosphorous stress, mineral stress, heat stress, cold stress, and/or light stress. In certain embodiments, resistance to abiotic stress can include drought tolerance, high light tolerance, heat tolerance, cold tolerance, and salt tolerance. In certain embodiments of the methods, biotic stress can be selected from the group consisting of plant fungal pathogens, plant bacterial pathogens, plant viral pathogens, insects, nematodes, and herbivores, and any combination thereof. In certain embodiments of any of the preceding methods, the trait is not caused by substoichiometric shifting (SSS) in mitochondria of the progeny plant. In certain embodiments of any of the preceding methods, the trait is male sterility and is not caused by substoichiometric shifting (SSS) in mitochondria of the progeny plant. In certain embodiments of any of the preceding methods, the progeny plant in step (d) or progeny thereof exhibit an improvement in the trait in comparison to a plant that had not been subjected to suppression of MSH1 expression but was otherwise isogenic to the first parental plant or plant cell parental plants. In certain embodiments of any of the preceding methods, the plant is a crop plant. In certain embodiments of any of the preceding methods, the crop plant is selected from the group consisting of cotton, canola, wheat, barley, flax, oat, rye, turf grass, sugarcane, alfalfa, banana, broccoli, cabbage, carrot, cassava, cauliflower, celery, citrus, a cucurbit, eucalyptus, garlic, grape, onion, lettuce, pea, peanut, pepper, potato, poplar, pine, sunflower, safflower, soybean, strawberry, sugar beet, sweet potato, tobacco, cassava, cauliflower, celery, citrus, cotton, a cucurbit, eucalyptus, garlic, grape, onion, lettuce, pea, peanut, pepper, potato, poplar, pine, sunflower, safflower, strawberry, sugar beet, sweet potato, tobacco, cassava, cauliflower, celery, citrus, cucurbits, eucalyptus, garlic, grape, onion, lettuce, pea, peanut, pepper, poplar, pine, sunflower, safflower, soybean, strawberry, sugar beet, tobacco, Jatropha, Camelina, and Agave. In certain embodiments of any of the preceding methods, the crop plant is selected from the group consisting of corn, soybean, cotton, canola, wheat, rice, tomato, tobacco, millet, and sorghum. In certain embodiments of any of the preceding methods, the crop is sorghum. In certain embodiments of any of the preceding methods, the crop is sorghum and the trait is selected from the group consisting of panicle length, panicle weight, dry biomass, and combinations thereof.

[0012] Also provided herein are plants, plant parts including seeds, or products of the plants or seeds, that exhibit useful traits caused by alterations and/or mutations in chromosomal loci resulting from suppression of MSH1. In certain embodiments, the plant seed, or products thereof that exhibit useful traits caused by alterations and/or mutations in chromosomal loci resulting from suppression of MSH1 exhibits an improvement in at least one useful trait in comparison to a plant, plant parts including seeds, or products of the plants or seeds, that had not been subjected to suppression of MSH1 expression but was otherwise isogenic to the first parental plant or plant cell. In certain embodiments, such plants, seeds or products of the invention that exhibit useful traits caused by alterations and/or mutations in chromosomal loci resulting from suppression of MSH1 can comprise one or more alterations and/or mutations in one or more chromosomal loci that were induced by MSH1 suppression. In certain embodiments, a plant or a crop plant produced by any of the preceding methods, wherein the crop plant exhibits an improvement in at least one useful trait in comparison to a plant that had not been subjected to suppression of MSH1 expression but was otherwise isogenic to the first parental plant or plant cell is provided. In certain embodiments, any of the aforementioned plants or crop plants is inbred and exhibits an improvement in at least one useful trait in comparison to the parental plant or parental plants. Also provided herein are seed obtained from any of the aforementioned plants or crop plants. Also provided herein are processed products from any of the aforementioned plants, crop plants or seeds, wherein the product comprises a detectable amount of a chromosomal DNA, a mitochondrial DNA, a plastid DNA, plastid and mitochondrial DNA, or any combination thereof. In certain embodiments, the product can comprises a detectable amount of a chromosomal DNA that comprise one or more alterations and/or mutations in one or more chromosomal loci that were induced by MSH1 suppression. In certain embodiments of any of the aforementioned processed products, the product can be oil, meal, lint, hulls, or a pressed cake.

[0013] Also provided herein are methods for producing seed that comprise harvesting seed from any of the aforementioned plants or crop plants of the invention. In certain embodiments, methods for producing a lot of seed comprising the steps of selfing a population of plants or crop plants of the invention, growing the selfed plants, and harvesting seed therefrom are provided. In certain embodiments, the harvested seed or a plant obtained therefrom exhibits the improvement in at least one useful trait.

[0014] Also provided herewith are methods of using any of the aforementioned plants or crop plants of the invention that comprise any of the improved traits, where the methods comprise growing, propagating, or cultivating the plants or crop plants of the invention that exhibit the improved trait. Methods of obtaining improved yields that comprise harvesting any plant part including a seed of any of the aforementioned plants or crop plants of the invention are also provided. In certain embodiments, the harvested seed or a plant obtained therefrom exhibits the improvement in at least one useful trait.

[0015] In certain embodiments, methods for identifying one or more altered chromosomal loci in a plant that can confer a useful trait are provided. In one embodiment, methods comprising the steps of: a. comparing one or more chromosomal regions in a reference plant that does not exhibit the useful trait to one or more corresponding chromosomal regions in a test plant that does exhibit the useful trait, wherein the test plant expresses MSH1 and was obtained from a parental plant or plant cell wherein MSH1 had been suppressed; and, b. selecting for one or more altered chromosomal loci present in the test plant that are absent in the reference plant and that are associated with the useful trait are provided. In certain embodiments, an altered chromosomal locus comprises a chromosomal DNA methylation state, a post-translation modification of a histone protein associated with a chromosomal locus, or any combination thereof. In certain embodiments, the selection comprises isolating a plant or progeny plant comprising the altered chromosomal locus or obtaining a nucleic acid associated with the altered chromosomal locus. In certain embodiments, both the reference plant and the test plant are obtained from a population of progeny plants obtained from a parental plant or plant cell wherein MSH1 had been suppressed. In certain embodiments, both the reference plant and the parental plant or plant cell were isogenic prior to suppression of MSH1 in the parental plant or plant cell. In certain embodiments, the useful trait is selected from the group consisting of yield, male sterility, non-flowering, biotic stress resistance, and abiotic stress resistance. In certain embodiments, abiotic stress can be selected from the group consisting of drought stress, osmotic stress, nitrogen stress, phosphorous stress, mineral stress, heat stress, cold stress, and/or light stress. In certain embodiments, resistance to abiotic stress can include drought tolerance, high light tolerance, heat tolerance, cold tolerance, and salt tolerance. In certain embodiments of the methods, the biotic stress resistance can be selected from the group consisting of plant fungal pathogen resistance, plant bacterial pathogen resistance, plant viral pathogen resistance, insect resistance, nematode resistance, and herbivore resistance, and any combination thereof. In certain embodiments, the useful trait is selected from the group consisting of enhanced lodging resistance, enhanced growth rate, enhanced biomass, enhanced tillering, enhanced branching, delayed flowering time, and delayed senescence. Also provided herein are altered chromosomal loci identified by any of the preceding methods. Such altered chromosomal loci can comprise a chromosomal DNA methylation state, a post-translation modification of a histone protein associated with a chromosomal locus, or any combination thereof.

[0016] Also provided herein are plants comprising any of the altered chromosomal loci identified by any of the preceding methods.

[0017] Also provided herein are methods for producing a plant exhibiting a useful trait. In certain embodiments, these methods can comprise the steps of: a. introducing a chromosomal modification associated with a useful trait into a plant, wherein the chromosomal modification comprises an altered chromosomal locus induced by MSH1 suppression associated with the useful trait, a transgene that provides for the same genetic effect as an altered chromosomal locus induced by MSH1 suppression associated with the useful trait, or a chromosomal mutation that provides for the same genetic effect as an altered chromosomal locus induced by MSH1 suppression associated with the useful trait; and, b. selecting for a plant that comprises the chromosomal modification and exhibits the useful trait. In certain embodiments, the methods can further comprise the step of producing seed from: i) a selfed progeny plant of the selected plant of step (b), ii) an out-crossed progeny plant of the selected plant of step (b), or, iii) from both of a selfed and an out-crossed progeny plant of the selected plant of step (b). In certain embodiments of the methods, the chromosomal modification can comprise an altered chromosomal locus and the plant is selected by assaying for the presence of a chromosomal DNA methylation state, a post-translation modification of a histone protein associated with a chromosomal locus, or any combination thereof, that is associated with the altered chromosomal locus. In certain embodiments, the chromosomal modification comprises the transgene or the chromosomal mutation and the plant is selected by assaying for the presence of the transgene or the chromosomal mutation. In other embodiments, the plant is selected by assaying for the

presence of the useful trait. In certain embodiments, the chromosomal modification comprises an altered chromosomal locus and the altered chromosomal locus comprises a chromosomal DNA methylation state, a post-translation modification of a histone protein associated with a chromosomal locus, or any combination thereof. In certain embodiments, the altered chromosomal locus has a genetic effect that comprises a reduction in expression of a gene and the chromosomal modification comprises a transgene or a chromosomal mutation that provides for a reduction in expression of the gene. In certain embodiments where the altered chromosomal locus has a genetic effect that comprises a reduction in expression of a gene and the chromosomal modification comprises a transgene, the transgene reduces expression of the gene by producing a small inhibitory RNA (siRNA), a microRNA (miRNA), a co-suppressing sense RNA, and/or an anti-sense RNA directed to the gene. In certain embodiments, the altered chromosomal locus has a genetic effect that comprises an increase in expression of a gene and the chromosomal modification comprises a transgene or a chromosomal mutation that provides for an increase in expression of the gene. In certain embodiments of any of the preceding methods, the useful trait is selected from the group consisting of yield, male sterility, nonflowering, biotic stress resistance, and abiotic stress resistance. In certain embodiments, abiotic stress can be selected from the group consisting of drought stress, osmotic stress, nitrogen stress, phosphorous stress, mineral stress, heat stress, cold stress, and/or light stress. In certain embodiments, resistance to abiotic stress can include drought tolerance, high light tolerance, heat tolerance, cold tolerance, and salt tolerance. In certain embodiments of the methods. biotic stress can be selected from the group consisting of plant fungal pathogens, plant bacterial pathogens, plant viral pathogens, insects, nematodes, and herbivores, and any combination thereof. In certain embodiments of the methods, the useful trait is selected from the group consisting of enhanced lodging resistance, enhanced growth rate, enhanced biomass, enhanced tillering, enhanced branching, delayed flowering time, and delayed senescence. Also provided herein are plants made by any of the preceding methods. In certain embodiments of any of the preceding methods, the plant is a crop plant. In certain embodiments of any of the preceding methods, the crop plant is selected from the group consisting of cotton, canola, wheat, barley, flax, oat, rye, turf grass, sugarcane, alfalfa, banana, broccoli, cabbage, carrot, cassava, cauliflower, celery, citrus, a cucurbit, eucalyptus, garlic, grape, onion, lettuce, pea, peanut, pepper, potato, poplar, pine, sunflower, safflower, soybean, strawberry, sugar beet, sweet potato, tobacco, cassava, cauliflower, celery, citrus, cotton, a cucurbit, eucalyptus, garlic, grape, onion, lettuce, pea, peanut, pepper, potato, poplar, pine, sunflower, safflower, strawberry, sugar beet, sweet potato, tobacco, cassava, cauliflower, celery, citrus, cucurbits, eucalyptus, garlic, grape, onion, lettuce, pea, peanut, pepper, poplar, pine, sunflower, safflower, soybean, strawberry, sugar beet, tobacco, Jatropha, Camelina, and Agave. In certain embodiments of any of the preceding methods, the crop plant is selected from the group consisting of corn, soybean, cotton, canola, wheat, rice, tomato, tobacco, millet, and sorghum. In certain embodiments of any of the preceding methods, the crop is sorghum. In certain embodiments of any of the preceding methods, the crop is sorghum and the trait is selected from the group consisting of panicle length, panicle weight, dry biomass, and combinations thereof.

[0018] Also provided herein are plants, plant parts, including but not limited to, seeds, leaves, stems roots, and flowers, or products of the plants, or plant parts including but not limited to seeds, that comprise a chromosomal modification associated with a useful trait or a chromosomal alteration associated with a useful trait. In certain embodiments, the plant part can comprise a non-regenerable plant part or non-regenerable portion of a plant part. In certain embodiments, the products can be processed products that include, but are not limited to, a feed or a meal obtained from a plant part. In certain embodiments, the plants seed, or products thereof that exhibit useful traits caused by a chromosomal modification exhibits an improvement in at least one useful trait in comparison to a plant, plant parts including seeds, or products of the plants or seeds, that do not comprise the chromosomal modification. In certain embodiments, such plants, seeds or products that that exhibit useful traits, can comprise a chromosomal modification that comprises a altered chromosomal locus induced by MSH1 suppression associated with the useful trait, a transgene that provides for the same genetic effect as an altered chromosomal locus induced by MSH1 suppression associated with the useful trait, or a chromosomal mutation that provides for the same genetic effect as an altered chromosomal locus induced by MSH1 suppression associated with the useful trait. In certain embodiments, such plants, plant parts, seeds or products that exhibit useful traits can comprise an altered chromosomal locus that comprises a chromosomal DNA methylation state, a post-translation modification of a histone protein associated with a chromosomal locus, or any combination thereof. In certain embodiments, the altered chromosomal locus that comprises a chromosomal DNA methylation state can comprise a distinguishing portion of the altered chromosomal locus that is not found in plants, plant parts, or plant products that have not been subject to MSH1 suppression. In certain embodiments, the distinguishing portion of the altered chromosomal locus can comprise a methylated DNA molecule of at least about 25 nucleotides, 50 nucleotides, 100 nucleotides, 200 nucleotides, 500 nucleotides, or more. In certain embodiments, a plant, plant cell, or plant product produced by any of the preceding methods, wherein the plant exhibits an improvement in at least one useful trait in comparison to a plant that does not comprise the chromosomal alteration but was otherwise isogenic to the first parental plant or plant cell is provided. In certain embodiments, any of the aforementioned plants is inbred and exhibits an improvement in at least one useful trait in comparison to the parental plant or parental plants. Also provided herein are seed obtained from any of the aforementioned plants, plant cells, or crop plants. Also provided herein are processed products from any of the aforementioned plants, crop plants or plant parts including, but not limited to seeds, wherein the product comprises a detectable amount of a chromosomal DNA comprising any of the aforementioned chromosomal modifications that include, but are not limited to, an altered chromosomal locus, a transgene that provides for the same genetic effect as an altered chromosomal locus induced by MSH1 suppression associated with the useful trait, or a chromosomal mutation that provides for the same genetic effect as an altered chromosomal locus induced by MSH1 suppression associated with the useful trait. In certain embodiments of any of the aforementioned processed products, the product can be oil, meal, lint, hulls, or a pressed cake.

[0019] Also provided herein are methods for producing seed that comprise harvesting seed from any of the aforementioned plants or crop plants of the invention. In certain embodiments, methods for producing a lot of seed comprising the steps of selfing a population of plants or crop plants of the invention, growing the selfed plants, and harvesting seed therefrom are provided.

[0020] Also provided herewith are methods of using any of the aforementioned plants or crop plants of the invention that comprise any of the improved traits, where the methods comprise growing, propagating, or cultivating the plants or crop plants of the invention that exhibit the improved trait. Methods of obtaining improved yields that comprise harvesting any plant part including a seed of any of the aforementioned plants or crop plants of the invention are also provided.

[0021] Use in any process of any of the plants, plant parts or portions thereof including but not limited to plant cells, non-regenerable plant parts or portions thereof including but not limited to plant cells, or processed plant products is also provided herein. Processes for which the plants, plant parts or portions thereof, non-regenerable plant parts or portions thereof, or processed plant products provided herein can be used include, but are not limited to, use in breeding, use as biofuel, use as animal feed, use in human food products, and use in any industrial, food, or feed manufacturing processes.

[0022] Also provided herein are seed that exhibit the useful trait(s) and plants obtained from the seed that exhibit the improvement in the useful trait(s). In certain embodiments, the seed can comprise an altered chromosomal loci that is associated with the useful trait(s) or that impart the useful trait(s).

[0023] In certain embodiments, the plants, plant parts, non-regenerable plant parts, plant cells, non-regenerable plant cells, plant products or processed plant product provided herein can comprise a detectable amount of a chromosomal DNA that comprises an altered chromosomal locus induced by MSH1 suppression associated with the useful trait, a transgene that provides for the same genetic effect as an altered chromosomal locus induced by MSH1 suppression associated with the useful trait, or a chromosomal mutation that provides for the same genetic effect as an altered chromosomal locus induced by MSH1 suppression associated with the useful trait. In certain embodiments, the altered chromosomal locus that comprises a chromosomal DNA methylation state can comprise a distinguishing portion of the altered chromosomal locus that is not found in plants, plant cells, non-regenerable plant cells, plant parts, non-regenerable plant parts, plant products, or processed plant products that have not been subject to MSH1 suppression. In certain embodiments, the distinguishing portion of the altered chromosomal locus can comprise a methylated DNA molecule of at least about 25 nucleotides, 50 nucleotides, 100 nucleotides, 200 nucleotides, 500 nucleotides, or more. Processed products provided herein comprising the chromosomal DNA or distinguishing portions thereof include, but are not limited to, products that comprise oil, meal, lint, hulls, or a pressed cake.

BRIEF DESCRIPTION OF THE DRAWINGS

[0024] The accompanying drawings, which are incorporated in and form a part of the specification, illustrate certain embodiments of the present invention. In the drawings:

[0025] FIG. 1 illustrates various phenotypes that are observed in various plants subjected to MSH1 suppression such as cytoplasmic male sterility, variegation and altered chloroplast development, reduced growth rate and dwarfing, altered flowering time or non-flowering, reduced flavonoid biosynthesis and lack of anthocyanins, enhanced pathogen susceptibility, altered leaf morphologies, and high light tolerance.

[0026] FIG. **2** illustrates leaf variegation in *Arabidopsis* (top), tomato (middle), and *sorghum* (bottom panel) plants that had been subjected to MSH1 suppression.

[0027] FIG. **3** illustrates dwarfing in Sorghum (top) and tomato (bottom panel) plants that had been subjected to MSH1 suppression.

[0028] FIG. **4** illustrates mitochondrial DNA rearrangements in *Arabidopsis* that had been subjected to MSH1 suppression.

[0029] FIG. **5** illustrates increases in Reactive Oxygen Species (ROS) that are observed in tomato, tobacco, and millet plants subjected to MSH1 suppression.

[0030] FIG. **6** illustrates an exemplary and non-limiting scheme for obtaining plants that exhibit various types of heritable phenotypic variation referred to herein as "discrete variation" (V_D) as a result of having been subjected to MSH1 suppression and for obtaining plant lines that can exhibit "quantitative variation" or " V_Q " and various useful traits.

[0031] FIG. 7 illustrates an *Arabidopsis* plant line ($msh1 \times Col-0 F_3$) that exhibits increases in biomass relative to an otherwise isogenic parental plant that had not been subjected to MSH1 suppression (Col-0).

[0032] FIG. **8** illustrates the distribution of plant heights (in cM) that are obtained in distinct *sorghum* lines GAII-11 (squares), GA11-15 (triangles), GAII-22 (opposing brackets), GAII-24, and GAII-28 (circles) derived from outcrosses of plants where MSH1 expression was suppressed. The wild type reference line is fx WT (diamonds).

[0033] FIG. 9 illustrates the distribution of panicle weights (in grams) that are obtained in distinct *sorghum* lines GAII-11 (squares), GAII-15 (triangles), GAII-22 (opposing brackets), GAII-24, and GAII-28 (circles) derived from outcrosses of plants where MSH1 expression was suppressed. The wild type reference line is fx WT (diamonds). [0034] FIG. 10 illustrates the distribution of grain yield (in grams) that are obtained in distinct *sorghum* lines GAII-11 (squares), GAI1-15 (triangles), GAII-22 (opposing brackets), GAII-24, and GAII-28 (circles) derived from outcrosses of plants where MSH1 expression was suppressed. The wild type reference line is fx WT (diamonds).

[0035] FIG. **11** A-H illustrates the enhanced growth phenotype of MSH1-epi lines in *Arabidopsis* and *sorghum*. The transgene and crossing procedures used to derive *sorghum* and *Arabidopsis* epi-populations are indicated. (A) The phenotype of the F1 progeny derived from crossing Tx430x MSH1-dr. (B) Field grown epiF2, F3 and F4 *sorghum* lines show variation in plant architecture and height. (C) Panicles from Tx430 (on left, 66 gm, 8 mm stem) versus epi-F2 individual (on right, 112 gm, 11 mm stem). (D) seed yield from the panicles shown in C. (E) The MSH1-dr *sorghum* phenotype under field conditions. (F) Evidence of enhanced

rosette growth in an epi-F4 line of *Arabidopsis*. (G) *Arabidopsis* epi-F4 plants shown enhanced plant biomass, rosette diameter and flower stem diameter relative to Col-0. Data shown as mean±SE from >6. (H) The *Arabidopsis* epiF4 phenotype at flowering.

[0036] FIG. 12 illustrates enhanced phenotypic variation in sorghum MSH1-epiF2 lines. Phenotypic distributions are shown for plant height and grain yield from three independent sorghum epiF2 populations grown in two field plantings. Population means are shown by dashed vertical lines. [0037] FIG. 13 A, B illustrate phenotypic variation in sorghum MSH1-epiF2, F3 and F4 lines. (A) MSH1-epiF4 lines selected for plant height and grain yield per panicle. For plant height, lines 4b-10, 10.3 and 3a.2 were selected for low plant height, all others were selected for tall. For grain yield, line 15.2 was selected for low yield, all others were selected for high. (B) Box plots showing individual population response to selection for four independent populations. Horizontal dashed line represents mean for Tx430 wildtype. In the case of grain yield, F3 selection was carried out in the greenhouse.

[0038] FIG. **14** A-E illustrates that MSH1-epi enhanced growth in *Arabidopsis* is associated with chloroplast effects. (A) Mitochondrial hemi-complementation line AOX-MSH1×Col-0 F1; (B) Plastid-complemented SSU-MSH1×Col-0 F2 appears identical to Col-0 wildtype, (C) Rosette diameter and fresh biomass of SSU-MSH1-derived F2 lines relative to Col-0; (D) Mitochondrial-complemented AOX-MSH1×Col-0 F2 showing enhanced growth; (E) Rosette diameter and fresh biomass of AOX-MSH1-derived F2 lines is significantly greater (P<0.05) than Col-0. (F) Enhanced growth phenotype in the F4 generation of AOX-MSH1×Col-0.

[0039] FIG. **15** A-C illustrates Genome-wide 5-methylcytosine patterns in *Arabidopsis* Col-0 wildtype and MSH1epiF3 lines. (A) Relative contributions of CG, CHG and CHH methylation to differential and non-differential methylation of the genome. Note that the intergenic region is at the top of the bar, followed in order by TE gene, pseudogenes, ncRNA, 3'-UTR, 5'-UTR, intron, and CDS. (B) Distribution of CG-DMPs and CG-N-DMPs along each chromosome, with data normalized to the highest value for each chromosome in parallel to the analysis procedure used by Becker et al. *Nature* 480, 245 (2011). (C) Col-0 methylation analysis taken from FIG. 1*c* in Becker et al. (Ibid) to demonstrate the similarity of NDMP patterns and the dissimilarity of DMP.

[0040] FIG. **16** illustrates *Arabidopsis* F1 plants resulting from crosses of the msh1 chloroplast hemi-complementation linexCol-0 wildtype. Transgene-mediated chloroplast hemi-complementation of msh1 restores the wildtype phenotype. However, crosses of these hemicomplemented lines to Col-0 results in ca. 25% of the plants displaying leaf curl to varying intensities in the F1. The cause of this phenotype is not yet known, but it is no longer visible in derived F2 populations.

[0041] FIG. **17** illustrates the distribution of flowering time in *Arabidopsis* Col-0, epiF4 and epiF5 lines. Each distribution is plotted based on a minimum of 50 plants.

[0042] FIG. **18** A, B, C illustrates the validation of differentially methylated regions between *arabidopsis* lines col-0 and msh1-epif3 using bisulfite sequencing. Alignment of DMR region within AT3G27150 (Target gene of MIR2111-5p). Highlighted Gs (i.e. underlined in the figure) are pre-

dicted to be unmethylated in Col-0 and methylated in MSH1-epiF3. The sequences of FIGS. 18A, B, and C are provided in the sequence listing as follows: AT3G27150 (SEQ ID NO:27), Col0-MIR2-2 (SEQ ID NO:28), Col0-MIR2-3 (SEQ ID NO:29), Col0-MIR2-4 (SEQ ID NO:30), Col0-MIR2-5 (SEQ ID NO:31), Col0-MIR2-6 (SEQ ID NO:32), Col0-MIR2-10 (SEQ ID NO:33), Col0-MIR2-11 (SEQ ID NO:34), Col0-MIR2-12 (SEQ ID NO:35), Col0-MIR2-26 (SEQ ID NO:36), Col0-MIR2-27 (SEQ ID NO:37), Col0-MIR2-28 (SEQ ID NO:38), Col0-MIR2-29 (SEQ ID NO:39), F3-Mir2-1 (SEQ ID NO:40), F3-Mir2-2 (SEQ ID NO:41), F3-Mir2-4 (SEQ ID NO:42), F3-Mir2-5 (SEQ ID NO:43), F3-Mir2-7 (SEQ ID NO:44), F3-Mir2-11 (SEQ ID NO:45), F3-Mir2-12 (SEQ ID NO:46), F3-Mir2-15 (SEQ ID NO:47), F3-Mir2-16 (SEQ ID NO:48), F3-Mir2-27 (SEQ ID NO:49), and F3-Mir2-28 (SEQ ID NO:50).

DETAILED DESCRIPTION

I. Definitions

[0043] As used herein, the phrase "chromosomal modification" refers to any of: a) an "altered chromosomal loci" and an "altered chromosomal locus"; b) "mutated chromosomal locus", a "mutated chromosomal locus", "chromosomal mutations" and a "chromosomal mutation"; or c) a transgene.

[0044] As used herein, the phrases "altered chromosomal loci" (plural) or "altered chromosomal locus (singular) refer to portions of a chromosome that have undergone a heritable and reversible epigenetic change relative to the corresponding parental chromosomal loci. Heritable and reversible genetic changes in altered chromosomal loci include, but are not limited to, methylation of chromosomal DNA, and in particular, methylation of cytosine residues to 5-methylcytosine residues, and/or post-translational modification of histone proteins, and in particular, histone modifications that include, but are not limited to, acetylation, methylation, ubiquitinylation, phosphorylation, and sumoylation (covalent attachment of small ubiquitin-like modifier proteins). As used herein, "chromosomal loci" refer to loci in chromosomes located in the nucleus of a cell.

[0045] As used herein, the term "comprising" means "including but not limited to".

[0046] As used herein, the phrases "mutated chromosomal loci" (plural) (plural), "mutated chromosomal locus" (singular), "chromosomal mutations" and "chromosomal mutation" refer to portions of a chromosome that have undergone a heritable genetic change in a nucleotide sequence relative to the nucleotide sequence in the corresponding parental chromosomal loci. Mutated chromosomal loci comprise mutations that include, but are not limited to, nucleotide sequence inversions, insertions, deletions, substitutions, or combinations thereof. In certain embodiments, the mutated chromosomal loci can comprise mutations that are reversible. In this context, reversible mutations in the chromosome can include, but are not limited to, insertions of transposable elements, defective transposable elements, and certain inversions. In certain embodiments, the chromosomal loci comprise mutations are irreversible. In this context, irreversible mutations in the chromosome can include, but are not limited to, deletions.

[0047] As used herein, the term "discrete variation" or " V_D " refers to distinct, heritable phenotypic variation that

includes traits of male sterility, dwarfing, variegation, and/or delayed flowering time that can be observed either in any combination or in isolation.

[0048] As used herein, the term "MSH-dr" refers to changes in plant tillering, height, internode elongation and stomatal density that are observed in plants subjected to MSH1 suppression.

[0049] As used herein, the phrase "quantitative variation" or " V_Q " refers to phenotypic variation that is observed in individual progeny lines derived from outcrosses of plants where MSH1 expression was suppressed and that exhibit discrete variation to other plants.

[0050] As used herein the terms "microRNA" or "miRNA" refers to both a miRNA that is substantially similar to a native miRNA that occurs in a plant as well as to an artificial miRNA. In certain embodiments, a transgene can be used to produce either a miRNA that is substantially similar to a native miRNA that occurs in a plant or an artificial miRNA.

[0051] As used herein, the phrase "obtaining a nucleic acid associated with the altered chromosomal locus" refers to any method that provides for the physical separation or enrichment of the nucleic acid associated with the altered chromosomal locus from covalently linked nucleic that has not been altered. In this context, the nucleic acid does not necessarily comprise the alteration (i.e. such as methylation) but at least comprises one or more of the nucleotide base or bases that are altered. Nucleic acids associated with an altered chromosomal locus can thus be obtained by methods including, but not limited to, molecular cloning, PCR, or direct synthesis based on sequence data.

[0052] The phrase "operably linked" as used herein refers to the joining of nucleic acid sequences such that one sequence can provide a required function to a linked sequence. In the context of a promoter, "operably linked" means that the promoter is connected to a sequence of interest such that the transcription of that sequence of interest is controlled and regulated by that promoter. When the sequence of interest encodes a protein and when expression of that protein is desired, "operably linked" means that the promoter is linked to the sequence in such a way that the resulting transcript will be efficiently translated. If the linkage of the promoter to the coding sequence is a transcriptional fusion and expression of the encoded protein is desired, the linkage is made so that the first translational initiation codon in the resulting transcript is the initiation codon of the coding sequence. Alternatively, if the linkage of the promoter to the coding sequence is a translational fusion and expression of the encoded protein is desired, the linkage is made so that the first translational initiation codon contained in the 5' untranslated sequence associated with the promoter is linked such that the resulting translation product is in frame with the translational open reading frame that encodes the protein desired. Nucleic acid sequences that can be operably linked include, but are not limited to, sequences that provide gene expression functions (i.e., gene expression elements such as promoters, 5' untranslated regions, introns, protein coding regions, 3' untranslated regions, polyadenylation sites, and/or transcriptional terminators), sequences that provide DNA transfer and/or integration functions (i.e., site specific recombinase recognition sites, integrase recognition sites), sequences that provide for selective functions (i.e., antibiotic resistance markers, biosynthetic genes), sequences that provide scoreable marker functions (i.e.,

reporter genes), sequences that facilitate in vitro or in vivo manipulations of the sequences (i.e., polylinker sequences, site specific recombination sequences, homologous recombination sequences), and sequences that provide replication functions (i.e., bacterial origins of replication, autonomous replication sequences, centromeric sequences).

[0053] As used herein, the phrase "suppressing expression of MSH1 gene(s)" refers to any genetic or environmental manipulation that provides for decreased levels of functional MSH1 activity in a plant or plant cell relative to the levels of functional MSH1 activity that occur in an otherwise isogenic plant or plant cell that had not been subjected to this genetic or environmental manipulation.

[0054] As used herein, the term "transgene", in the context of a chromosomal modification, refers to any DNA from a heterologous source that has been integrated into a chromosome that is stably maintained in a host cell. In this context, heterologous sources for the DNA include, but are not limited to, DNAs from an organism distinct from the host cell organism, species distinct from the host cell species, varieties of the same species that are either distinct varieties or identical varieties, DNA that has been subjected to any in vitro modification, recombinant DNA, and any combination thereof.

[0055] As used herein, the term "non-regenerable" refers to a plant part or plant cell that can not give rise to a whole plant.

II. Description Overview

[0056] Methods for introducing heritable and epigenetic and/or genetic variation that result in plants that exhibit useful traits are provided herewith along with plants, plant seeds, plant parts, plant cells, and processed plant products obtainable by these methods. In certain embodiments, methods provided herewith can be used to introduce epigenetic and/or genetic variation into varietal or non-hybrid plants that result in useful traits as well as useful plants, plant parts including, but not limited to, seeds, plant cells, and processed plant products that exhibit, carry, or otherwise reflect benefits conferred by the useful traits. In other embodiments, methods provided herewith can be used to introduce epigenetic and/or genetic variation into plants that are also amenable to hybridization.

[0057] In most embodiments, methods provided herewith involve suppressing expression of the plant MSH1 gene, restoring expression of a functional plant MSH1 gene, and selecting progeny plants that exhibit one or more useful traits. In certain embodiments, these useful traits are associated with either one or more altered chromosomal loci that have undergone a heritable and reversible epigenetic change, with one or more mutated chromosomal loci that have undergone a heritable genetic change, or combinations thereof.

III. Suppression of MSH1 Expression in Plants or Plant Cells

[0058] In general, methods provided herewith for introducing epigenetic and/or genetic variation plants simply require that MSH1 expression be suppressed for a time sufficient to introduce the variation. As such, a wide variety of MSH1 suppression methods can be employed to practice the methods provided herewith and the methods are not limited to a particular suppression technique.

[0059] Since both the MSH1 gene and the effects of MSH1 gene depletion appear to be highly conserved in plants, it is further anticipated that the methods provided herein can be applied to a variety of different plants or plant cells. Sequences of MSH1 genes or fragments thereof from Arabidopsis, soybean, Zea mays, Sorghum, rice, Brachypodium, Vitis vinifera, cotton, and cucumber are provided herewith. In certain embodiments, such genes may be used directly in either the homologous or a heterologous plant species to provide for suppression of the endogenous MSH1 gene in either the homologous or heterologous plant species. A non-limiting, exemplary demonstration where a MSH1 gene from one species was shown to be effective in suppressing the endogenous MSH1 gene in both a homologous and a heterologous species is provided by Sandhu et al. 2007, where a transgene that provides for an MSH1 inhibitory RNA (RNAi) with tomato MSH1 sequences was shown to inhibit the endogenous MSH1 genes of both tomato and tobacco. A transgene that provides for an MSH1 inhibitory RNA (RNAi) with maize MSH1 sequences can inhibit the endogenous MSH1 genes of millet, sorghum, and maize. MSH1 genes from other plants including, but not limited to, cotton, canola, wheat, barley, flax, oat, rye, turf grass, sugarcane, alfalfa, banana, broccoli, cabbage, carrot, cassava, cauliflower, celery, citrus, a cucurbit, eucalyptus, garlic, grape, onion, lettuce, pea, peanut, pepper, potato, poplar, pine, sunflower, safflower, soybean, strawberry, sugar beet, sweet potato, tobacco, cassava, cauliflower, celery, citrus, cotton, a cucurbit, eucalyptus, garlic, grape, onion, lettuce, pea, peanut, pepper, potato, poplar, pine, sunflower, safflower, strawberry, sugar beet, sweet potato, tobacco, cassava, cauliflower, celery, citrus, cucurbits, eucalyptus, garlic, grape, onion, lettuce, pea, peanut, pepper, poplar, pine, sunflower, safflower, soybean, strawberry, sugar beet, tobacco, Jatropha, Camelina, and Agave can be obtained by a variety of techniques and used to suppress expression of either the corresponding MSH1 gene in those plants or the MSH1 gene in a distinct plant. Methods for obtaining MSH1 genes for various plants include, but are not limited to, techniques such as: i) searching amino acid and/or nucleotide sequence databases comprising sequences from the plant species to identify the MSH1 gene by sequence identity comparisons; ii) cloning the MSH1 gene by either PCR from genomic sequences or RT-PCR from expressed RNA; iii) cloning the MSH1 gene from a genomic or cDNA library using PCR and/or hybridization based techniques; iv) cloning the MSH1 gene from an expression library where an antibody directed to the MSH1 protein is used to identify the MSH1 containing clone; v) cloning the MSH1 gene by complementation of an msh1 mutant or MSH1 deficient plant; or vi) any combination of (i), (ii), (iii), (iv), and/or (v). Recovery of the MSH1 gene from the plant can be readily determined or confirmed by constructing a plant transformation vector that provides for suppression of the gene, transforming the plants with the vector, and determining if plants transformed with the vector exhibit the characteristic responses that are typically observed in various plant species when MSH1 expression is suppressed that include leaf variegation, cytoplasmic male sterility (CMS), a reduced growth-rate phenotype, delayed or non-flowering phenotype, and enhanced susceptibility to pathogens.

[0060] In certain embodiments, MSH1 genes or fragments thereof used in the methods provided herein will have nucleotide sequences with at least 50%, 60%, 70%, 80%,

90%, 95%, 98%, 99%, or 100% nucleotide sequence identity to one or more of the MSH1 genes or fragments thereof provided herein that include, but are not limited to, SEO ID NO:1, SEQ ID NO: 3-10, and SEQ ID NO:14. In certain embodiments, MSH1 genes or fragments thereof used in the methods provided herein encode MSH1 proteins or portions thereof will have amino acid sequences with at least 50%, 60%, 70%, 80%, 90%, 95%, 98%, 99%, or 100% amino acid sequence identity to one or more of the MSH1 proteins provided herein that include, but are not limited to, SEQ ID NO:2, and the MSH1 proteins encoded by SEQ ID NO: 3-10. In certain embodiments, MSH1 genes or fragments thereof used in the methods provided herein will have nucleotide sequences with at least 50%, 60%, 70%, 80%, 90%, 95%, 98%, 99%, or 100% nucleotide sequence identity to one or more of the MSH1 genes fragments thereof, orthologs thereof, or homologs thereof, provided herein that include, but are not limited to, SEQ ID NO:51 and SEQ ID NO:52. In certain embodiments, MSH1 genes or fragments thereof used in the methods provided herein encode MSH1 proteins or portions thereof will have amino acid sequences with at least 50%, 60%, 70%, 80%, 90%, 95%, 98%, 99%, or 100% amino acid sequence identity to one or more of the MSH1 proteins or MSH1 homologs provided herein that include, but are not limited to, the proteins encoded by SEQ ID NO:51 and SEQ ID NO:52. MSH1 genes from plants other than those provided herein can also be identified by the encoded DNA binding (Domain I), ATPase (Domain V), and carboxy-terminal GIY-YIG type endonuclease (Domain VI) domains that characterize many MSH1 genes (Abdelnoor et al. 2006). In this regard, it is anticipated that MSH1 nucleic acid fragments of 18 to 20 nucleotides, but more preferably 21 nucleotides or more, can be used to effect suppression of the endogenous MSH1 gene. In certain embodiments, MSH1 nucleic acid fragments of at least 18, 19, 20, or 21 nucleotides to about 50, 100, 200, 500, or more nucleotides can be used to effect suppression of the endogenous MSH1 gene.

[0061] In certain embodiments, suppression of MSH1 in a plant is effected with a transgene. Transgenes that can be used to suppress expression of MSH1 include, but are not limited to, transgenes that produce dominant-negative mutants of MSH1, a small inhibitory RNA (siRNA), a microRNA (miRNA), a co-suppressing sense RNA, and/or an anti-sense RNA that provide for inhibition of the endogenous MSH1 gene. US patents incorporated herein by reference in their entireties that describe suppression of endogenous plant genes by transgenes include U.S. Pat. No. 7,109,393, U.S. Pat. No. 5,231,020 and U.S. Pat. No. 5,283,184 (co-suppression methods); and U.S. Pat. No. 5,107,065 and U.S. Pat. No. 5,759,829 (antisense methods). In certain embodiments, transgenes specifically designed to produce double-stranded RNA (dsRNA) molecules with homology to the MSH1 gene can be used to decrease expression of the endogenous MSH1 gene. In such embodiments, the sense strand sequences of the dsRNA can be separated from the antisense sequences by a spacer sequence, preferably one that promotes the formation of a dsRNA (double-stranded RNA) molecule. Examples of such spacer sequences include, but are not limited to, those set forth in Wesley et al., Plant J., 27(6):581-90 (2001), and Hamilton et al., Plant J., 15:737-746 (1998). One exemplary and non-limiting vector that has been shown to provide for suppression of MSH1 in tobacco and tomato has been described by Sandhu et al., 2007 where an intron sequence separates the sense and antisense strands of the MSH1 sequence.

[0062] In certain embodiments, transgenes that provide for MSH1 suppression can comprise regulated promoters that provide for either induction or down-regulation of operably linked MSH1 inhibitory sequences. In this context, MSH1 inhibitory sequences can include, but are not limited to, dominant-negative mutants of MSH1, a small inhibitory RNA (siRNA), a microRNA (miRNA), a co-suppressing sense RNA, and/or an anti-sense RNA that provide for inhibition of the endogenous MSH1 gene of a plant. Such promoters can provide for suppression of MSH1 during controlled time periods by either providing or withholding the inducer or down regulator. Inducible promoters include, but are not limited to, a PR-1a promoter (US Patent Application Publication Number 20020062502) or a GST II promoter (WO 1990/008826 A1). In other embodiments, both a transcription factor that can be induced or repressed as well as a promoter recognized by that transcription factor and operably linked to the MSH1 inhibitory sequences are provided. Such transcription factor/promoter systems include, but are not limited to: i) RF2a acidic domainecdysone receptor transcription factors/cognate promoters that can be induced by methoxyfenozide, tebufenozide, and other compounds (US Patent Application Publication Number 20070298499); ii) chimeric tetracycline repressor transcription factors/cognate chimeric promoters that can be repressed or de-repressed with tetracycline (Gatz, C., et al. (1992). Plant J. 2, 397-404), and the like.

[0063] In still other embodiments, transgenic plants are provided where the transgene that provides for MSH1 suppression is flanked by sequences that provide for removal for the transgene. Such sequences include, but are not limited to, transposable element sequences that are acted on by a cognate transposase. Non-limiting examples of such systems that have been used in transgenic plants include the cre-lox and FLP-FRT systems.

[0064] MSH1 suppression can be readily identified or monitored by molecular techniques. In certain embodiments where the endogenous MSH1 is intact but its expression is inhibited, production or accumulation of the RNA encoding MSH1 can be monitored. Molecular methods for monitoring MSH1 RNA expression levels include, but are not limited to, use of semi-quantitive or quantitative reverse transcriptase polymerase chain reaction (qRT-PCR) techniques. The use of semi-quantitive PCR techniques to monitor MSH1 suppression resulting from RNAi mediated suppression of MSH1 has been described (Sandhu et al. 2007). Various quantitative RT-PCR procedures including, but not limited to, TaqMan[™] reactions (Applied Biosystems, Foster City, Calif. US), use of Scorpion[™] or Molecular Beacon[™] probes, or any of the methods disclosed in Bustin, S. A. (Journal of Molecular Endocrinology (2002) 29, 23-39) can be used. It is also possible to use other RNA quantitation techniques such as Quantitative Nucleic Acid Sequence Based Amplification (Q-NASBA™) or the Invader[™] technology (Third Wave Technologies, Madison, Wis.).

[0065] In certain embodiments where MSH1 suppression is achieved by use of a mutation in the endogenous MSH1 gene of a plant, the presence or absence of that mutation in the genomic DNA can be readily determined by a variety of techniques. Certain techniques can also be used that provide for identification of the mutation in a hemizygous state (i.e. where one chromosome carries the mutated msh1 gene and the other chromosome carries the wild type MSH1 gene). Mutations in MSH1 DNA sequences that include insertions, deletions, nucleotide substitutions, and combinations thereof can be detected by a variety of effective methods including, but not limited to, those disclosed in U.S. Pat. Nos. 5,468, 613, 5,217,863; 5,210,015; 5,876,930; 6,030,787; 6,004, 744; 6,013,431; 5,595,890; 5,762,876; 5,945,283; 5,468, 613; 6,090,558; 5,800,944; 5,616,464; 7,312,039; 7,238, 476; 7,297,485; 7,282,355; 7,270,981 and 7,250,252 all of which are incorporated herein by reference in their entireties. For example, mutations can be detected by hybridization to allele-specific oligonucleotide (ASO) probes as disclosed in U.S. Pat. Nos. 5,468,613 and 5,217,863. U.S. Pat. No. 5,210,015 discloses detection of annealed oligonucleotides where a 5' labelled nucleotide that is not annealed is released by the 5'-3' exonuclease activity. U.S. Pat. No. 6,004,744 discloses detection of the presence or absence of mutations in DNA through a DNA primer extension reaction. U.S. Pat. No. 5,468,613 discloses allele specific oligonucleotide hybridizations where single or multiple nucleotide variations in nucleic acid sequence can be detected by a process in which the sequence containing the nucleotide variation is amplified, affixed to a support and exposed to a labeled sequence-specific oligonucleotide probe. Mutations can also be detected by probe ligation methods as disclosed in U.S. Pat. No. 5,800,944 where sequence of interest is amplified and hybridized to probes followed by ligation to detect a labeled part of the probe. U.S. Pat. Nos. 6,613,509 and 6,503,710, and references found therein provide methods for identifying mutations with mass spectroscopy. These various methods of identifying mutations are intended to be exemplary rather than limiting as the methods of the present invention can be used in conjunction with any polymorphism typing method to identify the presence of absence of mutations in an MSH1 gene in genomic DNA samples. Furthermore, genomic DNA samples used can include, but are not limited to, genomic DNA isolated directly from a plant, cloned genomic DNA, or amplified genomic DNA.

[0066] Mutations in endogenous plant MSH1 genes can be obtained from a variety of sources and by a variety of techniques. A homologous replacement sequence containing one or more loss of function mutations in the MSH1 gene and homologous sequences at both ends of the double stranded break can provide for homologous recombination and substitution of the resident wild-type MSH1 sequence in the chromosome with a msh1 replacement sequence with the loss of function mutation(s). Such loss of function mutations include, but are not limited to, insertions, deletions, and substitutions of sequences within an MSH1 gene that result in either a complete loss of MSH1 function or a loss of MSH1 function sufficient to elicit alterations (i.e. heritable and reversible epigenetic changes) in other chromosomal loci or mutations in other chromosomal loci. Loss-of-function mutations in MSH1 include, but are not limited to, frameshift mutations, pre-mature translational stop codon insertions, deletions of one or more functional domains that include, but are not limited to, a DNA binding (Domain I), an ATPase (Domain V) domain, and/or a carboxy-terminal GIY-YIG type endonuclease domain, and the like. Also provided herein are mutations analogous the Arabidopsis msh1 mutation that are engineered into endogenous MSH1 plant gene to obtain similar effects. Methods for substituting endogenous chromosomal sequences by homologous double

stranded break repair have been reported in tobacco and maize (Wright et al., Plant J. 44, 693, 2005; D'Halluin, et al., Plant Biotech. J. 6:93, 2008). A homologous replacement msh1 sequence (i.e. which provides a loss of function mutation in an MSH1 sequence) can also be introduced into a targeted nuclease cleavage site by non-homologous end joining or a combination of non-homologous end joining and homologous recombination (reviewed in Puchta, J. Exp. Bot. 56, 1, 2005; Wright et al., Plant J. 44, 693, 2005). In certain embodiments, at least one site specific double stranded break can be introduced into the endogenous MSH1 gene by a meganuclease. Genetic modification of meganucleases can provide for meganucleases that cut within a recognition sequence that exactly matches or is closely related to specific endogenous MSH1 target sequence (WO/06097853A1, WO/06097784A1, WO/04067736A2, U.S. 20070117128A1). It is thus anticipated that one can select or design a nuclease that will cut within a target MSH1 sequence. In other embodiments, at least one site specific double stranded break can be introduced in the endogenous MSH1 target sequence with a zinc finger nuclease. The use of engineered zinc finger nuclease to provide homologous recombination in plants has also been disclosed (WO 03/080809, WO 05/014791, WO 07014275, WO 08/021207). In still other embodiments, mutations in endogenous MSH1 genes can be identified through use of the TILLING technology (Targeting Induced Local Lesions in Genomes) as described by Henikoff et al. where traditional chemical mutagenesis would be followed by high-throughput screening to identify plants comprising point mutations or other mutations in the endogenous MSH1 gene (Henikoff et al., Plant Physiol. 2004, 135:630-636).

[0067] In certain embodiments, MSH1 suppression can be effected by exposing whole plants, or reproductive structures of plants, to stress conditions that result in suppression of endogenous MSH1 gene. Such stress conditions include, but are not limited to, high light stress, and heat stress. Exemplary and non-limiting high light stress conditions include continuous exposure to about 300 to about 1200 µmol photons/m2.s for about 24 to about 120 hours. Exemplary and non-limiting heat stress conditions include continuous exposure to temperatures of about 32° C. to about 37° C. for about 2 hours to about 24 hours. Exemplary and non-limiting heat, light, and other environmental stress conditions also that can provide for MSH1 suppression are also disclosed for heat (Shedge et al. 2010), high light stress (Xu et al. 2011) and other environmental stress conditions (Hruz et al. 2008).

[0068] Methods where MSH1 suppression is effected in cultured plant cells are also provided herein. In certain embodiments, MSH1 suppression can be effected by culturing plant cells under stress conditions that result in suppression of endogenous MSH1 gene. Such stress conditions include, but are not limited to, high light stress. Exemplary and non-limiting high light stress conditions include continuous exposure to about 300 to about 1200 µmol photons/ m2.s for about 24 to about 120 hours. Exemplary and non-limiting heat stress conditions include continuous exposure to temperatures of about 32° C. to about 37° C. for about 2 hours to about 24 hours. Exemplary and nonlimiting heat, light, and other environmental stress conditions also that can provide for MSH1 suppression are also disclosed for heat (Shedge et al. 2010), high light stress (Xu et al. 2011) and other environmental stress conditions (Hruz et al. 2008). In certain embodiments, MSH1 suppression is effected in cultured plant cells by introducing a nucleic acid that provides for such suppression into the plant cells. Nucleic acids that can be used to provide for suppression of MSH1 in cultured plant cells include, but are not limited to, transgenes that produce a small inhibitory RNA (siRNA), a microRNA (miRNA), a co-suppressing sense RNA, and/or an anti-sense RNA directed to the MSH1 gene. Nucleic acids that can be used to provide for suppression of MSH1 in cultured plant cells include, but are not limited to, a small inhibitory RNA (siRNA) or a microRNA (miRNA) directed against the endogenous MSH1 gene. RNA molecules that provide for inhibition of MSH1 can be introduced by electroporation. Introduction of inhibitory RNAs to cultured plant cells to inhibit target genes can in certain embodiments be accomplished as disclosed in Vanitharani et al. (Proc Natl Acad Sci USA., 2003, 100(16):9632-6), Qi et al. (Nucleic Acids Res. 2004 Dec. 15; 32(22):e179), or J. Cheon et al. (Microbiol. Biotechnol. (2009), 19(8), 781-786).

[0069] MSH1 suppression can also be readily identified or monitored by traditional methods where plant phenotypes are observed. For example, MSH1 suppression can be identified or monitored by observing organellar effects that include leaf variegation, cytoplasmic male sterility (CMS), a reduced growth-rate phenotype, delayed or non-flowering phenotype, and/or enhanced susceptibility to pathogens. Phenotypes indicative of MSH1 suppression in various plants are shown in FIGS. 1, 2, and 3. These phenotypes that are associated with MSH1 suppression are referred to herein as "discrete variation" (V_D) . MSH1 suppression can also produce changes in plant tillering, height, internode elongation and stomatal density (referred to herein as "MSH1dr") that can be used to identify or monitor MSH1 suppression in plants. Other biochemical and molecular traits can also be used to identify or monitor MSH1 suppression in plants MSH1 suppression. Such molecular traits can include, but are not limited to, changes in expression of genes involved in cell cycle regulation, Giberrellic acid catabolism, auxin biosynthesis, auxin receptor expression, flower and vernalization regulators (i.e. increased FLC and decreased SOC1 expression), as well as increased miR156 and decreased miR172 levels. Such biochemical traits can include, but are not limited to, up-regulation of most compounds of the TCA, NAD and carbohydrate metabolic pathways, down-regulation of amino acid biosynthesis, depletion of sucrose in certain plants, increases in sugars or sugar alcohols in certain plants, as well as increases in ascorbate, alphatocopherols, and stress-responsive flavones apigenin, and apigenin-7-oglucoside. isovitexin, kaempferol 3-O-beta-glucoside, luteolin-7-O-glucoside, and vitexin. It is further contemplated that in certain embodiments, a combination of both molecular, biochemical, and traditional methods can be used to identify or monitor MSH1 suppression in plants.

IV. Recovery, Selfing, and Outcrossing of Progeny of MSH1 Suppressed Plants

[0070] A variety of methods that provide for suppression of MSH1 in a plant followed by recovery of progeny plants where MSH1 function is restored are provided herein. In certain embodiments, such progeny plants can be recovered by downregulating expression of an MSH1-inhibiting transgene or by removing the MSH1-inhibiting transgene with a transposase. In certain embodiments of the methods provided herein, MSH1 is suppressed in a target plant or plant cell and progeny plants that express MSH1 are recovered by traditional genetic techniques. In one exemplary and nonlimiting embodiment, progeny plants can be obtained by selfing a plant that is heterozygous for the transgene that provides for MSH1 segregation. Selfing of such heterozygous plants (or selfing of heterozygous plants regenerated from plant cells) provides for the transgene to segregate out of a subset of the progeny plant population. Where MSH1 is suppressed by use of a recessive mutation in an endogenous MSH1 gene (i.e. an msh1 plant), msh1/msh1 plants can, in vet another exemplary and non-limiting embodiment, be crossed to MSH1 plants and then selfed to obtain progeny plants that are homozygous for a functional, wild-type MSH1 allele. In other embodiments, MSH1 is suppressed in a target plant or plant cell and progeny plants that express MSH1 are recovered by molecular genetic techniques. Non limiting and exemplary embodiments of such molecular genetic techniques include: i) downregulation of an MSH1 suppressing transgene under the control of a regulated promoter by withdrawal of an inducer required for activity of that promoter or introduction of a repressor of that promoter; or, ii) exposure of the an MSH1 suppressing transgene flanked by transposase recognition sites to the cognate transposase that provides for removal of that transgene.

[0071] In certain embodiments of the methods provided herein, progeny plants derived from plants where MSH1 expression was suppressed that exhibit male sterility, dwarfing, variegation, and/or delayed flowering time and express functional MSH1 are obtained and maintained as independent breeding lines. It has been found that such phenotypes appear to sort, so that it is feasible to select a cytoplasmic male sterile plant displaying normal growth rate and no variegation, for example, or a stunted, male fertile plant that is highly variegated. We refer to this phenomenon herein as discrete variation (V_D) . An exemplary and non-limiting illustration of this phenomenon as it occurs in selfed plant populations that have lost an MSH1-inhibiting transgene by segregation is provided in FIG. 6. It is further contemplated that such individual lines that exhibit discrete variation (V_{D}) can be obtained by any of the aforementioned traditional genetic techniques, molecular genetic techniques, or combinations thereof.

[0072] Individual lines obtained from plants where MSH1 expression was suppressed that exhibit discrete variation (V_D) can be crossed to other plants to obtain progeny plants that lack the phenotypes associated with discrete variation (V_D) (i.e. male sterility, dwarfing, variegation, and/or delayed flowering time). It has surprisingly been found that progeny of such outcrosses can be selfed to obtain individual progeny lines that exhibit significant phenotypic variation. Such phenotypic variation that is observed in these individual progeny lines derived from outcrosses of plants where MSH1 expression was suppressed and that exhibit discrete variation to other plants is herein referred to as "quantitative variation" (V_Q) . Certain individual progeny plant lines obtained from the outcrosses of plants where MSH1 expression was suppressed to other plants can exhibit useful phenotypic variation where one or more traits are improved relative to either parental line and can be selected. Useful phenotypic variation that can be selected in such individual progeny lines includes, but is not limited to, increases in fresh and dry weight biomass relative to either parental line. An exemplary and non-limiting illustration of this phenomenon as it occurs in F2 progeny of outcrosses of plants that exhibit discrete variation to plants that do not exhibit discrete variation is provided in FIG. 6.

[0073] In certain embodiments, an outcross of an individual line exhibiting discrete variability can be to a plant that has not been subjected to MSH1 suppression but is otherwise isogenic to the individual line exhibiting discrete variation. In certain exemplary embodiments, a line exhibiting discrete variation is obtained by suppressing MSH1 in a given germplasm and can outcrossed to a plant having that same germplasm that was not subjected to MSH1 suppression. In other embodiments, an outcross of an individual line exhibiting discrete variability can be to a plant that has not been subjected to MSH1 suppression but is not isogenic to the individual line exhibiting discrete variation. Thus, in certain embodiments, an outcross of an individual line exhibiting discrete variability can also be to a plant that comprises one or more chromosomal polymorphisms that do not occur in the individual line exhibiting discrete variability, to a plant derived from partially or wholly different germplasm, or to a plant of a different heterotic group (in instances where such distinct heterotic groups exist). It is also recognized that such an outcross can be made in either direction. Thus, an individual line exhibiting discrete variability can be used as either a pollen donor or a pollen recipient to a plant that has not been subjected to MSH1 suppression in such outcrosses. In certain embodiments, the progeny of the outcross are then selfed to establish individual lines that can be separately screened to identify lines with improved traits relative to parental lines. Such individual lines that exhibit the improved traits are then selected and can be propagated by further selfing. An exemplary and non-limiting illustration of this procedure where F2 progeny of outcrosses of plants that exhibit discrete variation to plants that do not exhibit discrete variation are obtained is provided in FIG. 6. Such F2 progeny lines are screened for desired trait improvements relative to the parental plants and lines exhibiting such improvements are selected.

V. Comparing and Selecting Altered Chromosomal Loci in Plants that can Confer a Useful Trait

[0074] Altered chromosomal loci that can confer useful traits can also be identified and selected by performing appropriate comparative analyses of reference plants that do not exhibit the useful traits and test plants obtained from a parental plant or plant cell that had been subjected to MSH1 suppression and obtaining either the altered loci or plants comprising the altered loci. It is anticipated that a variety of reference plants and test plants can be used in such comparisons and selections. In certain embodiments, the reference plants that do not exhibit the useful trait include, but are not limited to, any of: a) a wild-type plant; b) a distinct subpopulation of plants within a given F2 population of plants of a given plant line (where the F2 population is any applicable plant type or variety obtained in the manner shown in FIG. 6); c) an F1 population exhibiting a wild type phenotype (where the F1 population is any applicable plant type or variety obtained in the manner shown in FIG. 6); and/or, d) a plant that is isogenic to the parent plants or parental cells of the test plants prior to suppression of MSH1 in those parental plants or plant cells (i.e. the reference plant is isogenic to the plants or plant cells that were later subjected to MSH1 suppression to obtain the test plants). In certain embodiments, the test plants that exhibit the useful trait include, but are not limited to, any of: a) any nontransgenic segregants that exhibit the useful trait and that were derived from parental plants or plant cells that had been subjected to transgene mediated MSH1 suppression, b) a distinct subpopulation of plants within a given F2 population of plants of a given plant line that exhibit the useful trait (where the F2 population is any applicable plant type or variety obtained in the manner shown in FIG. 6); (c) any progeny plants obtained from the plants of (a) or (b) that exhibit the useful trait; or d) a plant or plant cell that had been subjected to MSH1 suppression that exhibit the useful trait.

[0075] In general, an objective of these comparisons is to identify differences in the small RNA profiles and/or methylation of certain chromosomal DNA loci between test plants that exhibit the useful traits and reference plants that do not exhibit the useful traits. Altered loci thus identified can then be isolated or selected in plants to obtain plants exhibiting the useful traits.

[0076] In certain embodiments, altered chromosomal loci can be identified by identifying small RNAs that are up or down regulated in the test plants (in comparison to reference plants). This method is based in part on identification of altered chromosomal loci where small interfering RNAs direct the methylation of specific gene targets by RNAdirected DNA methylation (RdDM). The RNA-directed DNA methylation (RdDM) process has been described (Chinnusamy V et al. Sci China Ser C-Life Sci. (2009) 52(4): 331-343). Any applicable technology platform can be used to compare small RNAs in the test and reference plants, including, but not limited to, microarray-based methods (Franco-Zorilla et al. Plant J. 2009 59(5):840-50), deep sequencing based methods (Wang et al. The Plant Cell 21:1053-1069 (2009)), and the like.

[0077] In certain embodiments, altered chromosomal loci can be identified by identifying histone proteins associated with a locus and that are methylated or acylated in the test plants (in comparison to reference plants). The analysis of chromosomal loci associated with methylated or acylated histones can be accomplished by enriching and sequencing those loci using antibodies that recognize methylated or acylated histones. Identification of chromosomal regions associated with methylation or acetylation of specific lysine residues of histone H3 by using antibodies specific for H3K4me3, H3K9ac, H3K27me3, and H3K36me3 has been described (Li et al., Plant Cell 20:259-276, 2008; Wang et al. The Plant Cell 21:1053-1069 (2009).

[0078] In certain embodiments, altered chromosomal loci can be identified by identifying chromosomal regions (genomic DNA) that has an altered methylation status in the test plants (in comparison to reference plants). An altered methylation status can comprise either the presence or absence of methylation in one or more chromosomal loci of a test plant comparison to a reference plant. Any applicable technology platform can be used to compare the methylation status of chromosomal loci in the test and reference plants. Applicable technologies for identifying chromosomal loci with changes in their methylation status include, but not limited to, methods based on immunoprecipitation of DNA with antibodies that recognize 5-methylcytidine, methods based on use of methylation dependent restriction endonucleases and PCR such as McrBC-PCR methods (Rabinowicz, et al. Genome Res. 13: 2658-2664 2003; Li et al., Plant Cell 20:259-276, 2008), sequencing of bisulfite-converted DNA (Frommer et al. Proc. Natl. Acad. Sci. U.S.A. 89 (5): 1827-31; Tost et al. BioTechniques 35 (1): 152-156, 2003), methylation-specific PCR analysis of bisulfite treated DNA (Herman et al. Proc. Natl. Acad. Sci. U.S.A. 93 (18): 9821-6, 1996), deep sequencing based methods (Wang et al. The Plant Cell 21:1053-1069 (2009)), methylation sensitive single nucleotide primer extension (MsSnuPE; Gonzalgo and Jones Nucleic Acids Res. 25 (12): 2529-2531, 1997), fluorescence correlation spectroscopy (Umezu et al. Anal Biochem. 415(2):145-50, 2011), single molecule real time sequencing methods (Flusberg et al. Nature Methods 7, 461-465), high resolution melting analysis (Wojdacz and Dobrovic (2007) Nucleic Acids Res. 35 (6): e41), and the like.

VI. Introducing a Chromosomal Modification Associated with a Useful Trait into a Plant

[0079] Methods for introducing various chromosomal modifications that can confer a useful trait into a plant, as well as the plants, plant parts, and products of those plant parts are also provided herein. Chromosomal alterations and/or chromosomal mutations induced by suppression of MSH1 can be identified as described herein. Once identified, chromosomal modifications including, but not limited to, chromosomal alterations, chromosomal mutations, or transgenes that provide for the same genetic effect as the chromosomal alterations and/or chromosomal mutations induced by suppression of MSH1 can be introduced into host plants to obtain plants that exhibit the desired trait. In this context, the "same genetic effect" means that the introduced chromosomal modification provides for an increase and/or a reduction in expression of one or more endogenous plant genes that is similar to that observed in a plant that has been subjected to MSH1 suppression and exhibits the useful trait. In certain embodiments where an endogenous gene is methylated in a plant subjected to MSH1 suppression and exhibits both reduced expression of that gene and a useful trait, chromosomal modifications in other plants that also result in reduced expression of that gene and the useful trait are provided. In certain embodiments where an endogenous gene is demethylated in a plant subjected to MSH1 suppression and exhibits both increased expression of that gene and a useful trait, chromosomal modifications in other plants that also result in increased expression of that gene and that useful trait are provided.

[0080] In certain embodiments, the chromosomal modification that is introduced is a chromosomal alteration. Chromosomal alterations including, but not limited to, a difference in a methylation state can be introduced by crossing a plant comprising the chromosomal alteration to a plant that lacks the chromosomal alteration and selecting for the presence of the alteration in F1, F2, or any subsequent generation progeny plants of the cross. In still other embodiments, the chromosomal alterations in specific target genes can be introduced by expression of a siRNA or hairpin RNA targeted to that gene by RNA directed DNA methylation (Chinnusamy V et al. Sci China Ser C-Life Sci. (2009) 52(4): 331-343; Cigan et al. Plant J 43 929-940, 2005; Heilersig et al. (2006) Mol Genet Genomics 275 437-449; Miki and Shimamoto, Plant Journal 56(4):539-49; Okano et al. Plant Journal 53(1):65-77, 2008).

[0081] In certain embodiments, the chromosomal modification is a chromosomal mutation. Chromosomal mutations that provide for reductions or increases in expression of an endogenous gene of a chromosomal locus can include, but are not limited to, insertions, deletions, and/or substitutions of nucleotide sequences in a gene. Chromosomal mutations can result in decreased expression of a gene by a variety of mechanisms that include, but are not limited to, introduction of missense codons, frame-shift mutations, premature translational stop codons, promoter deletions, mutations that disrupt mRNA processing, and the like. Chromosomal mutations that result in increased expression of a gene include, but are not limited to, promoter substitutions, removal of negative regulatory elements from the gene, and the like. Chromosomal mutations can be introduced into specific loci of a plant by any applicable method. Applicable methods for introducing chromosomal mutations in endogenous plant chromosomal loci include, but are not limited to, homologous double stranded break repair (Wright et al., Plant J. 44, 693, 2005; D'Halluin, et al., Plant Biotech. J. 6:93, 2008), non-homologous end joining or a combination of nonhomologous end joining and homologous recombination (reviewed in Puchta, J. Exp. Bot. 56, 1, 2005; Wright et al., Plant J. 44, 693, 2005), meganuclease-induced, site specific double stranded break repair (WO/06097853A1, WO/04067736A2, WO/06097784A1, US. 20070117128A1), and zinc finger nuclease mediated homologous recombination (WO 03/080809, WO 05/014791, WO 07014275, WO 08/021207). In still other embodiments, desired mutations in endogenous plant chromosomal loci can be identified through use of the TILLING technology (Targeting Induced Local Lesions in Genomes) as described (Henikoff et al., Plant Physiol. 2004, 135:630-636).

[0082] In other embodiments, chromosomal modifications that provide for the desired genetic effect can comprise a transgene. Transgenes that can result in decreased expression of an gene by a variety of mechanisms that include, but are not limited to, dominant-negative mutants, a small inhibitory RNA (siRNA), a microRNA (miRNA), a cosuppressing sense RNA, and/or an anti-sense RNA and the like. US patents incorporated herein by reference in their entireties that describe suppression of endogenous plant genes by transgenes include U.S. Pat. No. 7,109,393, U.S. Pat. No. 5,231,020 and U.S. Pat. No. 5,283,184 (co-suppression methods); and U.S. Pat. No. 5,107,065 and U.S. Pat. No. 5,759,829 (antisense methods). In certain embodiments, transgenes specifically designed to produce doublestranded RNA (dsRNA) molecules with homology to the endogenous gene of a chromosomal locus can be used to decrease expression of that endogenous gene. In such embodiments, the sense strand sequences of the dsRNA can be separated from the antisense sequences by a spacer sequence, preferably one that promotes the formation of a dsRNA (double-stranded RNA) molecule. Examples of such spacer sequences include, but are not limited to, those set forth in Wesley et al., Plant J., 27(6):581-90 (2001), and Hamilton et al., Plant J., 15:737-746 (1998). Vectors for inhibiting endogenous plant genes with transgene-mediated expression of hairpin RNAs are disclosed in U.S. Patent Application Nos. 20050164394, 20050160490, and 20040231016, each of which is incorporated herein by reference in their entirety.

[0083] Transgenes that result in increased expression of a gene of a chromosomal locus include, but are not limited to, a recombinant gene fused to heterologous promoters that are stronger than the native promoter, a recombinant gene comprising elements such as heterologous introns, 5' untranslated regions, 3' untranslated regions that provide for increased expression, and combinations thereof. Such promoter, intron, 5' untranslated, 3' untranslated regions, and any necessary polyadenylation regions can be operably linked to the DNA of interest in recombinant DNA molecules that comprise parts of transgenes useful for making chromosomal modifications as provided herein.

[0084] Exemplary promoters useful for expression of transgenes include, but are not limited to, enhanced or duplicate versions of the viral CaMV35S and FMV35S promoters (U.S. Pat. No. 5,378,619, incorporated herein by reference in its entirety), the cauliflower mosaic virus

(CaMV) 19S promoters, the rice Act1 promoter and the Figwort Mosaic Virus (FMV) 35S promoter (U.S. Pat. No. 5,463,175; incorporated herein by reference in its entirety). Exemplary introns useful for transgene expression include, but are not limited to, the maize hsp70 intron (U.S. Pat. No. 5,424,412; incorporated by reference herein in its entirety), the rice Act1 intron (McElroy et al., 1990, The Plant Cell, Vol. 2, 163-171), the CAT-1 intron (Cazzonnelli and Velten, Plant Molecular Biology Reporter 21: 271-280, September 2003), the pKANNIBAL intron (Wesley et al., Plant J. 2001 27(6):581-90; Collier et al., 2005, Plant J 43: 449-457), the PIV2 intron (Mankin et al. (1997) Plant Mol. Biol. Rep. 15(2): 186-196) and the "Super Ubiquitin" intron (U.S. Pat. No. 6,596,925, incorporated herein by reference in its entirety; Collier et al., 2005, Plant J 43: 449-457). Exemplary polyadenylation sequences include, but are not limited to, and Agrobacterium tumor-inducing (Ti) plasmid nopaline synthase (NOS) gene and the pea ssRUBISCO E9 gene polyadenylation sequences.

VII. Screening and Selection of Outcrossed Progeny of MSH1 Suppressed Plants or Plants Comprising Modified Chromosomal Loci that Exhibit Improved or Useful Traits

[0085] Plant lines obtained by the methods provided herein can be screened and selected for a variety of useful traits by using a wide variety of techniques. In particular embodiments provided herein, individual progeny plant lines obtained from the outcrosses of plants where MSH1 expression was suppressed to other plants are screened and selected for the desired useful traits.

[0086] In certain embodiments, the screened and selected trait is improved plant yield. In certain embodiments, such yield improvements are improvements in the yield of a plant line relative to one or more parental line(s) under non-stress conditions. Non-stress conditions comprise conditions where water, temperature, nutrients, minerals, and light fall within typical ranges for cultivation of the plant species. Such typical ranges for cultivation comprise amounts or values of water, temperature, nutrients, minerals, and/or light that are neither insufficient nor excessive. In certain embodiments, such yield improvements are improvements in the yield of a plant line relative to parental line(s) under abiotic stress conditions. Such abiotic stress conditions include, but are not limited to, conditions where water, temperature, nutrients, minerals, and/or light that are either insufficient or excessive. Abiotic stress conditions would thus include, but are not limited to, drought stress, osmotic stress, nitrogen stress, phosphorous stress, mineral stress, heat stress, cold stress, and/or light stress. In this context, mineral stress includes, but is not limited to, stress due to insufficient or excessive potassium, calcium, magnesium, iron, manganese, copper, zinc, boron, aluminum, or silicon. In this context, mineral stress includes, but is not limited to, stress due to excessive amounts of heavy metals including, but not limited to, cadmium, copper, nickel, zinc, lead, and chromium.

[0087] Improvements in yield in plant lines obtained by the methods provided herein can be identified by direct measurements of wet or dry biomass including, but not limited to, grain, lint, leaves, stems, or seed. Improvements in yield can also be assessed by measuring yield related traits that include, but are not limited to, 100 seed weight, a harvest index, and seed weight. In certain embodiments, such yield improvements are improvements in the yield of a plant line relative to one or more parental line(s) and can be readily determined by growing plant lines obtained by the methods provided herein in parallel with the parental plants. In certain embodiments, field trials to determine differences in yield whereby plots of test and control plants are replicated, randomized, and controlled for variation can be employed (Giesbrecht F G and Gumpertz M L. 2004. Planning, Construction, and Statistical Analysis of Comparative Experiments. Wiley. New York; Mead, R. 1997. Design of plant breeding trials. In Statistical Methods for Plant Variety Evaluation. eds. Kempton and Fox. Chapman and Hall. London.). Methods for spacing of the test plants (i.e. plants obtained with the methods of this invention) with check plants (parental or other controls) to obtain yield data suitable for comparisons are provided in references that include, but are not limited to, any of Cullis, B. et al. J. Agric. Biol. Env. Stat. 11:381-393; and Besag, J. and Kempton, R A. 1986. Biometrics 42: 231-251.).

[0088] In certain embodiments, the screened and selected trait is improved resistance to biotic plant stress relative to the parental lines. Biotic plant stress includes, but is not limited to, stress imposed by plant fungal pathogens, plant bacterial pathogens, plant viral pathogens, insects, nematodes, and herbivores. In certain embodiments, screening and selection of plant lines that exhibit resistance to fungal pathogens including, but not limited to, an Alternaria sp., an Ascochyta sp., a Botrytis sp.; a Cercospora sp., a Colletotrichum sp., a Diaporthe sp., a Diplodia sp., an Erysiphe sp., a Fusarium sp., Gaeumanomyces sp., Helminthosporium sp., Macrophomina sp., a Nectria sp., a Peronospora sp., a Phakopsora sp., Phialophora sp., a Phoma sp., a Phymatotrichum sp., a Phytophthora sp., a Plasmopara sp., a Puccinia sp., a Podosphaera sp., a Pyrenophora sp., a Pyricularia sp, a Pythium sp., a Rhizoctonia sp., a Scerotium sp., a Sclerotinia sp., a Septoria sp., a Thielaviopsis sp., an Uncinula sp, a Venturia sp., and a Verticillium sp. is provided. In certain embodiments, screening and selection of plant lines that exhibit resistance to bacterial pathogens including, but not limited to, an Envinia sp., a Pseudomonas sp., and a Xanthamonas sp. is provided. In certain embodiments, screening and selection of plant lines that exhibit resistance to insects including, but not limited to, aphids and other piercing/sucking insects such as Lygus sp., lepidoteran insects such as Armigera sp., Helicoverpa sp., Heliothis sp., and Pseudoplusia sp., and coleopteran insects such as Diabroticus sp. is provided. In certain embodiments, screening and selection of plant lines that exhibit resistance to nematodes including, but not limited to, Meloidogvne sp., Heterodera sp., Belonolaimus sp., Ditylenchus sp., Globodera sp., Naccobbus sp., and Xiphinema sp. is provided.

[0089] Other useful traits that can be obtained by the methods provided herein include various seed quality traits including, but not limited to, improvements in either the compositions or amounts of oil, protein, or starch in the seed. Still other useful traits that can be obtained by methods provided herein include, but are not limited to, increased biomass, non-flowering, male sterility, digestability, seed filling period, maturity (either earlier or later as desired), reduced lodging, and plant height (either increased or decreased as desired).

[0090] In addition to any of the aforementioned traits, particularly useful traits for *sorghum* that can be obtained by the methods provided herein also include, but are not limited to: i) agronomic traits (flowering time, days to flower, days to flower-post rainy, days to flower-rainy; ii) fungal disease resistance (*sorghum* downy mildew resistance-glasshouse, *sorghum* downy mildew resistance-field, *sorghum* grain mold, *sorghum* leaf blight resistance, *sorghum* rust resistance; iii) grain related trait: (Grain dry weight, grain num-

ber, grain number per square meter, Grain weight over panicle. seed color, seed luster, seed size); iv) growth and development stage related traits (basal tillers number, days to harvest, days to maturity, nodal tillering, plant height, plant height-postrainy); v) infloresence anatomy and morphology trait (threshability); vi) Insect damage resistance (sorghum shoot fly resistance-post-rainy, sorghum shoot fly resistance-rainy, sorghum stem borer resistance); vii) leaf related traits (leaf color, leaf midrib color, leaf vein color, flag leaf weight, leaf weight, rest of leaves weight); viii) mineral and ion content related traits (shoot potassium content, shoot sodium content); ix) panicle related traits (number of panicles, panicle compactness and shape, panicle exertion, panicle harvest index, panicle length, panicle weight, panicle weight without grain, panicle width); x) phytochemical compound content (plant pigmentation); xii) spikelet anatomy and morphology traits (glume color, glume covering); xiii) stem related trait (stem over leaf weight, stem weight); and xiv) miscellaneous traits (stover related traits, metabolised energy, nitrogen digestibility, organic matter digestibility, stover dry weight).

EXAMPLES

[0091] The following examples are included to demonstrate preferred embodiments of the invention. It should be appreciated by those of skill in the art that the techniques disclosed in the examples which follow represent techniques discovered by the inventor to function well in the practice of the invention, and thus can be considered to constitute preferred modes for its practice. However, those of skill in the art should, in light of the present disclosure, appreciate that many changes can be made in the specific embodiments which are disclosed and still obtain a like or similar result without departing from the spirit and scope of the invention.

Example 1

Construction of Transgenic Plants that Provide for Suppression of MSH1

[0092] A vector that provides for suppression of MSH1 in tomato and tobacco was constructed as follows. A segment encoding amino acids 651-870 of the MSH1 protein was derived from a tomato EST sequence (SEQ ID NO:5) by using the primer sequences TOM-CD1F (5'-CGCAGGTAT-CACGAGGCAAGTGCTAAGG-3; SEQ ID NO:11) and TOM-CD1R (5'-ATCCCCAAACAGCCAATTTCGTCCA-GGATCCCCAAACAGCCAATTTCGTCCAGG-3; SEQ ID NO:12) and cloned in forward and reverse orientation, separated by an intron sequence. The base vector, pUCR-NAi-intron harbors the second intron of the Arabidopsis small nuclear riboprotein (At4g02840; SEQ ID NO: 13). The CaMV35S promoter and transcription terminator regulate expression of the construction and the neomycin phosphotransferase II (nptII) reporter gene, and the insert is flanked by right border and left border integration sequences. Agrobacterium tumefaciens strain C58C1/ pMP90 (28) was used for transformation in tobacco (Horsch R B, et al. (1985) Science 227:1229-1231) and tomato (McCormick et al. 1986) Plant Cell Rep 5:81-84).

[0093] Millet and *sorghum* RNAi lines were derived by similar procedures and materials, with transformations and plant regeneration carried out according to the procedures of Howe et al. (Plant Cell Rep 25:784-91, 2006). The RNAi vector for millet was directed against the millet MSH1 gene whereas the RNAi vector for *sorghum* was directed against the *sorghum* MSH1 gene (SEQ ID NO: 6). Segments encod-

ing 157 amino acids from the MSH1 C-terminal were amplified from total cDNA of pearl millet and sorghum primers: zm-msf8 (5'-GGTTGAGGAGCCTusing GAATCTCTGAAGAAC-3'; SEQ ID NO:15) and zm-msr8 (5'-CTCGCCAGAGATTCGAGATATACCGAAG-3'; SEQ ID NO:16). PCR products were cloned in forward and reverse orientation, separated by an intron sequence. The base vector, pUCRNAi-intron, which harbors the second intron of the Arabidopsis small nuclear riboprotein (At4g02840; SEQ ID NO: 13), was provided by H. Cerutti (University of Nebraska, Lincoln, Nebr.). The vector pPTN290, a derivative of pPZP212 (Hajdukiewicz et al. 1994, Plant Mol Biol.; 25(6):989-94), was used to introduce the Msh1-RNAi cassettes under the control of the maize ubiquitin 1 promoter coupled with its first intron, and its transcription is terminated by CaMV 35S terminator. The CaMV 35S promoter and terminator regulate the expression of the neomycin phosphotransferase II (nptII) reporter gene, and the insert is flanked by right border and left border integration sequences. The Agrobacterium tumefaciens strain NTL4 (Luo Z-Q et al., 2001, Mol Plant Microbe Interact., 14(1):98-103) was used for inoculating embryos from pearl millet maintainer Tift23 DBE1 and sorghum Tx430 lines. Detailed transformation procedures used for pearl millet are the same as for sorghum (Howe et al., 2006, Plant Cell Rep 25:784-91).

Example 2

Phenotypic Effects of MSH1 Suppression

[0094] MSH1 expression suppressed transgenically by use of RNAi in five plant species: soybean (*Glycine max* (L.)

Men), tomato (Solanum lycopersicum L), tobacco (Nicotiana tabacum L.), millet (Pennisetum glaucum (L.) R. Br.) and sorghum (Sorghum bicolor (L.) Moench). In each case, similar changes were observed, including cytoplasmic male sterility, evidence of variegation and altered chloroplast development, reduced growth rate and dwarfing, altered flowering time or non-flowering, enhanced branching, reduced flavonoid biosynthesis and lack of anthocyanins, enhanced pathogen susceptibility, and altered leaf morphologies (see FIG. 1). Variegation, dwarfing, and mitochondrial DNA rearrangements are also observed in various plants subjected to MSH1 suppression as shown in FIGS. 2, 3, and 4, respectively. Physiologically, plants show reduced ATP and enhanced ROS levels, reduced mitochondrial motility, enhanced mitophagy, expression of stress response pathways, and altered cytokinin and GA metabolism (ROS data in FIG. 5).

[0095] The striking phenotypic similarities among plant species indicate that many of the msh1-associated changes are programmed responses. Transcript and metabolic analyses have identified several pathways associated with the emerging phenotypes (Table 1). *Sorghum* and *Arabidopsis* transcript profiling experiments show reduced expression of cell cycle genes, altered flowering gene expression (FLC), and enhanced GA catabolism (GA20-ox2 and GA20-ox6) in the reduced growth phenotypes. Plants are restored in growth rate and flower induction with the application of gibberellic acid.

TABLE 1

Sample transcript/metabolic profiling results in *Arabidopsis* showing correspondence in pathway changes.

Transcript Profiling		Metabolic Pr	Metabolic Profiling			
A. Redox/oxidative st	tress response					
AGI	Gene	msh1*	metabolite	<u>Col-0</u>	msh1	
AT3G22370	AOX1A	2.2	Glutathione†	22,520	33,322	
AT5G20230	ATBCB	10.9	Ascorbate †	289,996	460,261	
AT2G21640	Oxid Stress Response	2.9	phosphate	12.3M	32.1M	
AT4G20830	FAD-binding domain protein	2.6				
B. Photosynthesis ger	nes					
AT5G66570	PSBO-1	-1.3	Sucroset	26,969.4	N.D.	
AT3G50820	PSBO-2	-1.4	Raffinose [†]	49,427.8	N.D.	
AT4G02770	PSAD-1	-1.6				
AT2G30790	PSBP-2	-2				
C. GA response						
AT1G30040	ATGA20X2 (GA catabolism)	1.7	GA53	11 ng/g DW	N.D.	
AT1G02400	ATGA20X6 (GA catbolism)	9.3	GA19	7 ng/g DW	N.D.	
AT2G14900	GA-regulated protein	-3.3				

*Fold change of levels in msh1 relative to Col-0.

†values are normalized raw area count from mass spectrometer analysis.

N.D. non detectable

[0096] A limited dataset is shown. Shading indicates downregulation in msh1.

Example 3

Genetic Analysis of Tx430 *Sorghum* Lines Following Exposure to and Loss of the MSH1 RNAi Transgene by Segregation

[0097] A non-transgenic, highly dwarfed, delayed flowering and variegated TX430 sorghum plant was obtained from a segregation population of progeny plants from a parental Tx430 sorghum plant that was heterozygous for a transgene that inhibits MSH1 expression by RNA interference (RNAi). Tx430 was the original genotype used to obtain the transgenic sorghum plant comprising the transgene that inhibits MSH1 expression. Crossing of this non-transgenic, highly dwarfed, delayed flowering and variegated TX430 sorghum plant by isogenic TX430 wildtype as pollen parent, produced a wildtype F1 phenotype that showed no evidence of the original dwarfing, delay in flowering or variegation phenotypes (FIG. 6). This was a surprising result, since we had assumed the RNAi-induced changes to be organellar, and anticipated maternal transmission of the phenotypes. Introduction of the wildtype genome neutralized the original RNAi-induced effects. The F2 population, derived by selfpollination of these F1 plants, produced a broad distribution of phenotypic variation, referred to as quantitative variation (VQ), some of which is described in Table 2. SAS PROC MIXED was used for all analyses in Table 2. Each trait was analyzed with the fixed effect of line in the model and heterogeneous variances among the lines were assumed and estimated, along with standard errors of the estimates. A chi-square test of the heterogeneous variance model against the homogeneous variance model was performed. A significant chi-square value indicates statistically significant differences among line variances. While a small proportion (ca.1/50 plants) shows the dwarfed, variegated phenotype, and about 50% show cytoplasmic male sterility as a likely mitochondrial genetic lesion (Hanson and Bentolila, 2004), a large proportion of the population shows significant quantitative variation in aboveground fresh and dry weight biomass, panicle weight, and other useful agronomic features. Particularly intriguing in these data is the observed capacity within the population to out-perform either parent for several traits. The range of diversity cannot reasonably be accounted for by nuclear genetic variation, since the original cross is TX430×TX430 (made in the greenhouse with bagged panicles).

TABLE 2

	Assessment of phenotypic variation in Sorghum								
	Line	\mathbf{N}^{1}	Lsmean	Variance	SE variance	Chi- Square ²	P-value		
Plant Height (cm)	F1	31	156.65	1195.5	308.68	156.98	<0.0001		
Plant Height	F2	274	143.63	1400.33	119.86				
(cm) Plant Height (cm)	Dwarf	55	48.29	61.17	11.77				
Plant Height (cm)	Wildtype	18	131.11	32.58	11.17				
Panicle Length (cm)	F1	13	27.154	11.81	4.82	4.75	0.0931		
Panicle Length (cm)	F2	275	27.171	17.20	1.47				
Panicle Length (cm)	Wild Type	11	26.636	5.85	2.61				
Panicle Weight (grams)	F1	16	46.63	252.65	92.25	14.49	0.0007		
Panicle Weight (grams)	F2	368	45.26	365.78	27.00				
Panicle Weight (grams)	Wild Type	17	33.53	67.51	23.87				
Dry Biomass (grams)	F1	3	294.7	12258 ³	12258	16.46	0.0009		
(grams) Dry Biomass (grams)	F2	52	224.8	3023.4	598.7				
(grams) Dry Biomass (grams)	Dwarf	11	195.8	2696.6	1205.9				

Assessment of phenotypic variation in Sorghum								
	Line	N^1	Lsmean	Variance	SE variance	Chi- Square ²	P-value	
Dry Biomass (grams)	Wild Type	10	193.6	283.1	133.5			

 ^{1}N = number of observations in a line

²Chi-square test is test for differences among line variances

³The unusually high variance is the consequence of small sample size for this trait.

Example 4

Analysis of *Arabidopsis* MSH1/MSH1 F3 Progeny of a Msh1/Msh1×MSH1/MSH1 Cross

[0098] In these experiments, the recessive msh1 mutation was removed by segregation. The recessive msh1/msh1 Columbia ecotype parent was first crossed to wild type Columbia ecotype plants as pollen donor (Col-0 msh1 \times Col-0 wt) to obtain an F1 population of msh1/MSH1 plants. The F1 progeny were (selfed to obtain an F2 population segregating for the msh1 locus. MSH1/MSH1 F2 progeny were selected from the F2 population and selfed to obtain MSH1/MSH1 F3 progeny of the selected MSH1/MSH1 F2 parent.

[0099] To assess phenotypic variation in the selected F3 MSH1/MSH1 Arabidopsis lines, measurements were averaged from four plants each of wildtype Col-0 and the selected F3 progeny line as shown in Table 3. Fresh biomass was total aboveground leaf tissue, base diameter was the diameter of root-stem transition zone, and stalk diameter was the diameter of the floral stalk. Each parameter showed a 20-24% increase in the selected F3 progeny line, even though the two plant populations (i.e. Col-O and MSH1/ MSH1 F3) progeny should be genetically identical. Plants from each group were selected to represent the same stage of development and same number of leaves (average of 48 leaves per plant in each group). The data of Table 3 and plants shown in FIG. 7 represent one selected F3 population. Other selected F3 populations (not shown) demonstrated uniformly lower average growth relative to wildtype.

[0100] One MSH1/MSH1 F3 progeny derived from the Col-0 msh1×Col-0 wt cross showed markedly enhanced growth as shown in FIG. 7 and Table 3. Such markedly enhanced growth resembles hybrid vigor in that the F3 progeny of the cross exhibit increased growth relative to the Col-0 parental germplasm. However, these experiments can be distinguished from instances where hybrid vigor is obtained by crossing parental lines of two distinct heterotic genetic backgrounds since the two parental lines used here both had Columbia ecotype genetic backgrounds and differed only in the presence of the recessive msh1 mutation in one of the Columbia ecotype parents.

TABLE 3

Assessment of phenotypic variation in Arabidopsis.					
	Col-0 (wild-type parent)	msh1 × Col-0 F ₃ (MSH1 positive progeny)			
Fresh biomass (g)	4.9	6.3			
Base diameter (mm)	2.2	2.9			
Stalk diameter (mm)	1.6	2.0			

Example 5

Variation in Plant Height, Panicle Weight, and Grain Yield in Individual *Sorghum* Plants in an F2 Population Obtained from an Outcross to MSH1-Suppressed *Sorghum*

[0101] F2 populations of *sorghum* plants derived from parental Tx430 *sorghum* plants that had been subjected to MSH1 suppression as describe in FIG. **6** and Example 3 were assayed for variation in plant height (FIG. **8**), panicle weight (FIG. **9**), and grain yield (FIG. **10**) by comparing the values for individual plants in the population.

[0102] Significant variation was observed between individual plants within the F2 population. More specifically, certain sorghum lines exhibited distinctive bi-phasic distributions of plants within the F2 populations with respect to these traits. For example, the F2 population of *sorghum* line GAII-11 exhibited one subpopulation of plants with plant height between about 105 and 125 cM and another subpopulation of plants with a plant height between about 185 to 215 cM. These subpopulations were represented by "peaks" in the FIG. 8 plot. Similar distributions of subpopulations are also observed for *sorghum* lines GA11-15, GA11-28 and GA11-24 in the FIG. **8** plot. For the GA11-11, GA11-15, GA11-28 and GA11-24 F2 populations, one set of sub-populations either overlapped or had a value less than that of the wild-type TA430 control plant heights while another sub-population had a value that was clearly greater than that of the wild-type PA430 control plants (FIG. 8). Subpopulations and/or individual plants in the GA11-11, GA11-15, GA11-28 and GA11-24 F2 populations also exhibited panicle weights and grain yields that either overlapped or had a value less than that of the wild-type TA430 control plant heights while other sub-populations or plants had a value that was clearly greater than that of the wild-type PA430 control plants (FIGS. 9 and 10).

[0103] It is concluded that differences in sorghum plant height, panicle weight, and grain yield are observed between: a) distinct subpopulations of plants within a given F2 population of sorghum plants of a given sorghum line; and/or: b) a distinct sub-populations of plants within a given F2 population of sorghum plants of a given sorghum line and the wild-type parental control line. It is further contemplated that those sub-populations of sorghum plants that exhibit desirable increases in plant height, panicle number, and/or grain yield may comprise certain differences in their chromosomal DNA methylation state, their chromosomal DNA sequence, post-translation modifications of a histone protein associated with a chromosomal locus, or any combination thereof that either contribute directly to such useful traits (i.e. have a direct causal relationship to the useful trait) or are associated by either genetic or epigenetic linkage(s) to loci that contribute directly to such desirable traits.

Example 6

Characterization of Small RNA Profiles and DNA Methylation State in Plants Exhibiting Useful Traits Associated with MSH1 Suppression

[0104] A comparison of small RNA profiles and DNA methylation states in reference plants that do not exhibit a useful phenotype and test plants comprising an altered chromosomal locus associated with a useful trait can be used to identify altered chromosomal loci. Methods for making such comparisons that can be generalized to a variety of plants are provided in this example.

[0105] In a particular exemplary embodiment, the small RNA profiles and DNA methylation states of various chromosomal loci in: a) distinct subpopulations of plants within a given F2 population of sorghum plants of a given sorghum line; and/or: b) a distinct sub-populations of plants within a given F2 population of sorghum plants of a given sorghum line and the wild-type parental control line; are compared. The objective of these comparisons is to identify differences in the small RNA profiles and/or methylation of certain chromosomal DNA loci between those sorghum plants that exhibit the useful traits and sorghum plants that do not exhibit the useful traits. Such differences can then be used to identify sRNAs or chromosomal loci that either contribute directly to such useful traits or are associated by either genetic linkage(s) or through an epigenetic mechanism to loci that contribute directly to such useful traits. Sorghum plants that will be examined can include wild type plants, plants from distinct sub-populations and/or individual plants in the GA11-11, GA11-15, GA11-28 and GA11-24 or other sorghum line F2 populations that exhibit plant heights, panicle weights, and/or grain yields that either overlap or have a value less than that of the wildtype TA430 control plant heights as well as plants from distinct sub-populations and/or individual plants in the GA11-11, GA11-15, GA11-28 and GA11-24 or other sorghum line F2 populations that exhibit plant heights, panicle weights, and/or grain yields that are clearly greater than that of the wild-type TA430 control plants. Such plants and such sub-populations are exemplarily described in the preceding Example 5 and in FIGS. 8, 9, and 10.

[0106] The small RNA (sRNA) profiles of wild type sorghum (Tx430), F1 sorghum, and selected F2 sorghum plants derived from different sub-populations are determined. Sorghum sub-populations or plants that will be examined can include wild type plants, and subpopulations and/or individual plants in the GA11-11, GA11-15, GA11-28 and GA11-24 or other sorghum F2 populations as described above. For example, certain sorghum populations subjected to MSH1 suppression can exhibit panicle weights and grain yields that either overlap or have a value less than that of the wild-type TA430 control plant heights while other sorghum sub-populations or plants can a value that was clearly greater than that of the wild-type TA430 control plants as shown in FIGS. 9 and 10 can be subjected to deep sequencing to identify the types (qualitative analysis) and relative amounts (quantitative analysis) of sRNAs present in these various plant lines. Such qualitative and quantitative analyses can then be used to establish correlations between the presence or absence of a given phenotype and the presence, absence, or relative abundance of a given sRNA. [0107] Deep sequencing techniques to characterize sRNA populations can be determined as described by methods including but not limited to those described by Zhou et al. PLoS One. 2010; 5(12): e15224; or Glazov et al. PLoS One. 2009 Jul. 27; 4(7):e6349. In certain embodiments, three biological replicates can be sequenced for each sample and sRNA libraries can be prepared and sequenced according to an IlluminaTM protocol. Briefly, low-molecular weight sRNAs (17-27 nt in length) can be isolated from total RNA by size fractionation. Following ligation of 3' and 5' adaptors to sRNAs, RT-PCR will be performed to construct the sRNA library. The library will be purified and validated according to the IlluminaTM protocol and IlluminaTM-based deep sequencing of the library can be performed

[0108] Following removal of common sequences (rRNA, tRNA, snRNA, and snoRNA), the remaining sRNA sequences will be subjected to several analyses. The first analysis is to assess distribution of sRNAs in the genome, with the expectation of identifying altered sRNA distribution by disruption of MSH1 function. Analysis of genomic clustering will be used to examine the distribution of sRNAgenerating loci in the genome. An sRNA cluster will be defined as a group of sRNAs, in which each small RNA is <100 nt from its nearest neighbor as described in Johnson et al. (2009). Based on this definition, sRNAs at the ends of a cluster are >100 nt away from the next nearest small RNA outside the cluster (Johnson et al., 2009). The differential expression of siRNA signatures among different plant lines can be compared to gain insight into their relationship with disrupted MSH1 function. This will be accomplished by comparing the relative abundance of miRNAs or siRNAs in each library derived from each plant line. The SAMseq method can be used to perform statistical analysis of significant levels of differential expression. Several sRNAs that exhibit differential expression patterns in deep-sequencing analysis can be selected for validation using RNA gel blot analysis.

[0109] To gain information on the relationship between alterations in DNA methylation and sRNAs levels in various samples, regions containing DNA methylation (described below) can be mapped against the sRNAs obtained from this study and other publicly available databases, to identify regions containing DNA methylation that are potentially targeted by sRNA.

[0110] The sRNA and DNA methylation profiles obtained from different lines can be compared to determine whether alterations in DNA methylation content correlate with changes in sRNA abundance in various plant samples that exhibit different MSH-1 induced phenotypes. One concern in such analyses is that sRNAs may be too short to be detected. sRNAs are typically generated from much longer transcripts in plants. Therefore, one can expand analyses of DNA methylation to 500 bp on either side of the chromosomal locus containing sRNAs as reported (Wang et al., 2009). This analysis would indicate whether DNA methylation could potentially be induced by sRNAs. Such studies can be used to identify detectable alterations in the sRNA population that alter genome methylation patterning that can result from MSH1 suppression. Any of the sRNAs and/or genomic regions identified in such studies can then be suppressed and/or up-regulated using transgenic or other genomic alteration-based approaches to obtain desirable phenotypes that can result from MSH1 suppression.

[0111] Association of useful phenotypes induced by MSH1 suppression in various plants and plant lines with chromosomal alterations can also be determined by methyl C detection in whole genome bisulfite sequencing experiments. The genomic bisulfite deep sequencing method (Lister 2009) can be used to obtain a whole-genome view of all possible methylated cytosines in the genomes of plants subjected to MSH1 suppression including, but not limited to,

those plants exhibiting desirable phenotypes or undesirable phenotypes, and suitable control plants including, but not limited to, parental lines that have not been subjected to MSH1 suppression. In an exemplary method, about five micrograms of genomic DNA can be isolated and spiked with 25 nanograms of unmethylated lambda DNA that serves as an internal control for the efficiency of bisulfite conversion of non-methylated cytosine nucleotides to uracils. The DNA can be sonicated to an average length of about 300 bp and a DNA library can be constructed. An exemplary method that follows an Illumina[™] Paired End protocol comprising modifications where the end repair cocktail do not contain dCTP and the adapters contain methylated cytosines (Illumina[™]) can be used. Bisulfite conversion of the adapter-ligated DNA can be followed by limited cycles of PCR with a uracil insensitive PfuTurboCx DNA polymerase (Stratagene[™]) Gel-isolated 200-300 bp products will be sequenced to a length of 110 bases on the Illumina[™] GA II system. The standard Illumina[™] image analysis, base calling and processing pipeline will be used to obtain the initial processed sequences. In certain embodiments, only those sequences that pass internal IlluminaTM filters (Chastity>0.6) will be stored together with the PHRED-like sequence quality scores in FastQ files. Sequence reads will be trimmed to before the first Project Description 12 occurrence of a low quality base (PHRED score $<\hat{2}$). Any remaining cytosine bases in the sequences can be converted to thymine and the genomic position of this retained in a methyl C coverage file. In certain embodiments, two reference genomes can be generated. In the first reference genome, corresponding to the "Watson" strand, the cytosines can be converted to thymines. In the second, corresponding to the Crick strand, guanines can be converted to adenines. The same conversion can be done for the internal control Lambda DNA, which will be analyzed as separate reference genomes for the efficiency of conversion of nonmethylated cytosines. The Illumina sequences will be aligned to the two reference genomes with Bowtie (Langmead et al., 2009). In certain embodiments, only sequencing reads with unique starting positions will be scored (a second sequence starting at the same position will be discarded to minimize unequal PCR amplification distortion of the data). For the Lambda internal control, a conversion rate of nonmethylated cytosines to thymines of greater than 99% is expected and will be confirmed in pilot studies and a single lane analysis of each library (prior to further sequencing of the library), as determined using the internal Lambda DNA control sequences. The occurrence of cytosines in the bisulfite-treated Lambda DNA can be computed as a function of the sequence coverage (each sequence read counts as coverage of 1). Threshold values will be established to have a p-value of <0.01 for a cytosine occurring by sequencing error or incomplete conversion to uracil.

[0112] Two biological replicates can be used for each type of genome analyzed. The coverage can be $10\times$ for each strand. This should be sufficient coverage to compare the individual biological replicates at most positions for individual variation. The combined sequence data from the two individuals will be combined for $20\times$ coverage of each strand when comparing different genotype samples. The individual biological replicates can be used to establish coverage and methylation percentage thresholds to have a False Discovery Rate (FDR) of <0.05 for differences at specific positions. Selected regions showing methyl C dif-

ferences can be analyzed by the traditional bisulfite-PCRcloning method to validate the whole genome data and FDR predictions.

Example 7

Quantitative Analysis of Methylation and Phenotypic Variation in Response to MSH1 Suppression

[0113] It is possible to exploit the quantitative phenotypic variation that emerges in an F2 population derived by crossing a MSH1 RNAi-derived phenotypic variant×wild type. The heritability and quantitative variation in various sorghum populations subjected to MSH1 suppression and control sorghum plants described herein can be determined to identify chromosomal alterations conferring useful traits. In certain embodiments, these methods can entail use of use bisulfite-derived DNA SNP polymorphisms identified by sorghum shotgun sequencing experiments in SNP development and detection. The sorghum genome is about 1628 cM, and we will aim for a SNP marker density of about 1 SNP/10 cM (centimorgans). Therefore, 163 Me-C sites for QTL analysis will be selected on the basis of their differential methylation in the whole genome analysis of up to five samples types (i.e. (1) wild type, (2) transgenic MSH1 knockdown plants showing dramatically reduced growth rate and delayed flowering, (3) nontransgenic segregants that retain the altered growth phenotype, (4) F1 plants (as shown in FIG. 6) and (5) selected F2 plants exhibiting quantitative variation (FIG. 6)), and for an even 10-cM spacing across the sorghum genome.

[0114] DNA from 200 F2 individuals can be bisulfitetreated to create a C/T SNP in the subsequent PCR product. The ratio of C/T will depend on the degree of Me-C at each methylation site. PCR primers designed to the C-depleted sequences will be used to amplify targeted Me-C SNP regions in the bisulfite-treated DNA. The C/T polymorphism will be detected on a LightCycler 480 PCR system using Hybprobes[™] (Roche, Indianapolis, Ind., USA). Hybprobes[™] use fluorescence resonance energy transfer (FRET) between adjacent probes hybridized to the PCR product and differential melting to determine the C/T frequency at the Me-C SNP position. LightCycler[™] Probe Design Software (Roche) will be used to design the Hyb-Probes, with the C/T polymorphism in the middle of the sensor probe. The ratio of PCR primers to obtain optimal asymmetric PCR of the Me-C strand for hybridization to the HybProbes[™] will be experimentally determined for each SNP.

[0115] Heritability analysis. Up to about two hundred or more F3 families can be developed in *sorghum*. DNA can be extracted from each F2 individual giving rise to each F3 family. A replicated field trial of the F3 families can be conducted to perform heritability analysis of the putative epigenetic variation generated by the trans-generational effects of the MSH1 RNAi transgene (i.e. MSH1 suppression). For each species, single three meter rows will be arranged in a randomized complete block design with two replications. Populations will be grown in experimental fields.

[0116] QTL analysis. Along with the marker data on the 200 F2 individuals, the phenotypic data will be used in a QTL analysis to locate genomic regions affected by MSH1 in previous generations that are generating the observed

variation for total biomass and seed yield. A genetic map will be constructed using segregation data on methylation site changes, followed by standard composite interval mapping.

Example 8

Use of Msh1 Suppression to Alter the Epigenome to Produce Dramatic and Heritable Changes in Plant Growth

[0117] Msh1 suppression was used to induce phenotypic and epigenetic variation, and to select derived phenotypes in the crop species *Sorghum bicolor* (L.) Moench and the model plant *Arabidopsis thaliana* (L.) Heynh.

[0118] FIG. 11 shows the transgene and crossing process that was used in this study for both Arabidopsis and sorghum. In sorghum, all experiments were conducted with the inbred line Tx430 (F. R. Miller, Crop Sci. 24, 1224, 1984), whereas Arabidopsis experiments were carried out in the inbred ecotype Columbia-0. MSH1-dr sorghum plants that no longer contain the MSH1-RNAi transgene are restored to normal MSH1 transcript levels; nevertheless, they maintain the altered growth phenotype through multiple generations of self-pollination. When crossed reciprocally to the wildtype inbred Tx430 line, progeny are restored to a normal phenotype. The derived F1 progeny, designated MSH1epiF1, no longer show the dwarfed, tillering, late flowering phenotype. In fact, the plants grow taller and generally set more seed than the wildtype (FIG. 11A). Self-pollination of the MSH1-epiF1 plants produced an F2 population (MSH1epiF2) that was strikingly variable in plant phenotype but showed no MSH1-dr phenotype (FIG. 11B-D). A proportion of greenhouse-grown MSH1-epiF3 families did show the MSH1-dr phenotype at a frequency of ca. 8% (Table 4), and no dwarf phenotype appeared in the epi-F4 lines.

TABLE 4

		II IDEE	-						
M	Frequency of MSH1-dr phenotype (8.4%) in epi-F3 families derived from sorghum Tx430 MSH1-dr × Tx430 and grown in the greenhouse. Derived epi-F4 families showed no evidence of the MSH1-dr phenotype (not shown).								
F3 family	N	Mean plant height (cm)	Tall or wildtype	Dwarf					
1	10	160	10	0					
2	9	208	9	0					
3	10	167	10	0					
4	10	189	10	0					
5	8	186	7	1					
6	10	114	10	0					
7	9	203	9	0					
8	7	102	6	1					
9	2	107	2	0					
10	9	116	9	0					
11	4	89	3	1					
12	6	118	6	0					
13	10	187	10	0					
14	8	150	6	2					
15	7	81	3	4					
16	10	143	7	3					
17	5	122	5	0					

TABLE 4-continued

Frequency of MSH1-dr phenotype (8.4%) in epi-F3 families derived from sorghum Tx430 MSH1-dr × Tx430 and grown in the greenhouse. Derived epi-F4 families showed no evidence of the MSH1-dr phenotype (not shown).							
F3 family	N	Mean plant height (cm)	Tall or wildtype	Dwarf			
18 19	10 10	137 98	9 10	1 0			
19	154		141	13			

[0119] The F2 plants, and subsequent populations derived by self-pollinating, showed variation for agronomic performance traits, including panicle and plant architecture, tillering time and number, plant height and above-ground biomass, and yield components of panicle and seed weight (Table 5 for plant height and grain yield). Similarly dramatic changes in growth were observed in *Arabidopsis* populations derived from crossing the msh1 mutant with wildtype, followed by selection for the homozygous MSH1/MSH1 F2 plants and serial self-pollination (FIG. **11**F-H).

[0120] Sorghum MSH1-epiF2, MSH1-epiF3, and MSH1-epiF4 populations grown under field conditions in 2010 and 2011 permitted larger-scale evaluations of plant growth changes (Tables 5, 6, 7). Phenotypic distributions were developed from results of two sorghum field experiments, demonstrating patterns in the MSH1-epiF2 approaching bimodality (FIG. 12). All traits showed quantitative patterns of variation. F3 and F4 progenies were tested under both field and greenhouse conditions, displaying heritability for plant height with increasing uniformity among plants each generation, and response to selection for grain yield, although this trait was subjected to less rigorous selection during growth in the greenhouse (FIG. 13). These results suggest a high degree of heritability and selection response for the variation observed.

[0121] Altered plant development in sorghum MSH1-dr and Arabidopsis msh1 mutant lines, including variation in growth rate, branching, maturation and flowering, was conditioned by chloroplast changes (see following Example 9). We were interested in assessing the relationship of MSH1epiF2 variation to these organellar influences. Arabidopsis MSH1 hemi-complementation lines, derived by introducing a mitochondrial-versus chloroplast-targeted MSH1 transgene to the msh1 mutant line (Y.-Z. Xu et al. Plant Cell 239:3428, 2011), distinguish mitochondrial and chloroplast contributions to the phenomenon. Both mitochondrial and chloroplast hemi-complementation lines were crossed as females to wildtype (Col-0) to produce F1 and F2 progeny. F1 plants from crosses to the chloroplast-complemented line produced phenotypes similar to wildtype, although about 25% of the F1 plants showed altered leaf curling and delayed flowering (FIG. 16). This curling phenotype may be a consequence of MSH1 overexpression, since F1 plants contain both the wildtype MSH1 allele and the transgene. The phenotype resembles effects of altered salicylic acid pathway regulation, an epigenetically regulated process (T. L. Stokes et al. Genes Dev 16, 171, 2002). F1 progeny from crosses to the mitochondrial complemented line displayed phenotypic variation in plant growth, with over 30% of the plants showing enhanced growth, larger rosette diameter, thicker floral stems and earlier flowering time, similar to MSH1-epiF3 phenotypes (FIGS. **14**A & **17**; Table 8). These results were further confirmed in the mitochondrial vs. chloroplast-complemented F2 populations (FIG. **14**B-E), and suggest that the MSH1-epiF3 enhanced growth changes derive from restoring MSH1 function to plants that have undergone the MSH1-dr developmental reprogramming phenomenon.

[0122] *Arabidopsis* wildtype and MSH1-epiF3 plants, both Col-0 background, were investigated for evidence of methylome changes that might accompany heritable MSH1-derived phenotypes. Experiments used sodium bisulfite

ylation spanning each chromosome, whereas the MSH1epiF3 lines revealed irregular patterns of differential methylation that concentrated in discrete regions of the genome (FIG. **5**B, red line). Several DMRs showing changes in methylation were confirmed by targeted PCR amplification and sequencing of bisulfite-treated DNA intervals (FIG. **18**, Table 9). From these results we infer that the developmental variation that accompanies MSH1 disruption involves pronounced changes in the methylation architecture of the plant. The inheritance pattern of the MSH1-dr phenotype, showing independence from the transgene and involvement of numerous developmental pathways, also indicates that epigenetic changes occur in the MSH1-dr lines.

TABLE 5

The majority of sorghum F ₂ epi-line families consistently show a statistically significant increase in
variation (p-value < 0.05) in plant height and grain yield compared to wild-type Tx430. Data were collected
from plants grown under field conditions in 2010 and 2011

					Grain Yield Per Panicle			
		Plant H	eight		Mean	Std. Error	Variance	
Year Family	Mean (cm)	Std. Error (cm)	Variance (cm ²)	p-value†	(g)	(g)	(g ²)	p-value†
2010 Tx430	132.10	2.42	58.54	_	24.19	0.93	27.11	_
2010 msh1-epi11 F2	165.77	8.40	2116.67	< 0.001	51.29	3.45	368.88	< 0.001
2010 msh1-epi15 F2	135.30	5.02	1182.95	< 0.001	33.69	2.47	293.54	< 0.001
2010 msh1-epi22 F2	155.96	8.13	1783.50	< 0.001	35.84	2.77	290.84	< 0.001
2010 msh1-epi24 F2	140.04	3.40	1031.38	< 0.05	34.35	1.04	185.51	< 0.001
2010 msh1-epi28 F2	140.87	3.61	1130.67	< 0.01	23.75	1.58	141.69	< 0.001
2011 Tx430	134.50	0.55	64.95	_	45.20	0.89	146.49	_
2011 msh1-epi11 F2	186.57	3.93	1912.00	< 0.001	53.96	1.55	272.73	< 0.05
2011 msh1-epi15 F2	177.04	2.41	1532.86	< 0.001	53.66	0.94	184.36	< 0.05
2011 msh1-epi22 F2	180.73	10.62	1691.50	< 0.001	56.62	2.59	114.08	NS
2011 msh1-epi24 F2	154.78	1.98	1196.96	< 0.001	47.92	1.12	266.97	< 0.001
2011 msh1-epi28 F2	156.91	3.57	1238.75	< 0.001	47.49	1.27	222.84	< 0.05

*p-values based on Levene's test for homogeneity of variance in comparison to wild-type Tx430.

NS = not significant

treated genomic DNA and genome-wide next-gen sequence analysis (Lister et al. Cell 133, 523, 2008). Methylation changes were extensive, with differentially methylated positions involving predominantly CpG sites, with over 91,000 differentially methylated positions in over 1700 regions (Table 11, FIG. 15A). The pattern of methylation changes were consistent with observed heritability of altered phenotypes, with the large proportion of changes in gene coding regions of the genome, resembling data from studies of natural epigenetic variation (C. Becker et al. Nature 480, 245, 2011; R. J. Schmitz et al. Science 334, 369, 2011). Comparison of the non-differential methylation patterns in wildtype and MSH1-epiF3 lines in this study against patterns reported by a recent Arabidopsis study of natural methylation variation (C. Becker et al. Nature 480, 245, 2011), showed remarkable correspondence of pattern (FIG. 15B, MSH1-epiF5 line2), confirming consistency of the Col-0 genome methylation analysis between the two studies. Striking differences were evident between the two studies for the regions of the chromosomes enriched for differentially methylated positions; the Becker et al. analysis of natural variation, shown for illustration purposes in FIG. 15C, showed fairly uniform distribution of differential meth-

TABLE 6

Three of five sorghum epi-F2 line families measured for dry biomass
show a statistically significant increase in variation (p-value <0.05)
compared to wildtype Tx430. Data were collected
from plants grown under field conditions in 2011.

	Dry Biomass Yield					
Family	Mean (g)	Std. Error (g)	Variance (g ²)	p-value†		
Tx430	53.11	1.94	79.35	_		
msh1-epi11 F2	85.49	2.77	99.53	NS		
msh1-epi15 F2	75.08	3.24	252.04	< 0.05		
msh1-epi22 F2	92.33	7.90	311.83	NS		
msh1-epi24 F2	68.26	3.54	363.73	< 0.001		
msh1-epi28 F2	66.93	5.79	503.32	< 0.001		

[†]p-values based on Levene's test for homogeneity of variance in comparison to wildtype Tx430. NS = not significant

TADI	D.	7
TABL	.E.	1

Sorghum F₄ generation data showing significant differences (p-value <0.05) for many epi-F4 families in plant height (37 of 39 lines) and grain yield (11 of 39 lines) compared to wildtype Tx430. Data were collected from plants grown under field conditions in 2011.

						Grain Yield Per Panicle				
		Plant H	eight		Mean	Std. Error	Std. Dev.			
Line	Mean (cm)	Std. Error (cm)	Std. Dev. (cm)	p-value*	(g)	(g)	(g)	p-value*		
Tx430	134.45	0.56	8.08	_	45.44	0.88	11.95	_		
10.3	135.29	1.42	6.515	NS	40.71	2.17	9.71	\mathbf{NS}		
12.1	186.24	8.77	47.23	< 0.001	44.33	2.73	11.60	NS		
12.10	238.85	2.01	9.00	< 0.001	51.84	2.68	11.99	NS		
12.3	220.00	2.55	11.11	< 0.001	54.86	3.15	13.72	NS		
14.1	187.20	5.72	25.59	< 0.001	56.59	3.50	14.87	< 0.05		
15.2	222.75	1.76	8.63	< 0.001	33.88	1.74	8.52	< 0.001		
17.2	174.52	6.55	36.49	< 0.001	61.25	2.54	11.05	< 0.001		
17.3	192.54	5.66	27.72	< 0.001	47.02	1.74	8.16	NS		
2a-9	216.00	4.44	19.34	< 0.001	48.12	3.40	14.41	NS		
2b-1	217.83	3.41	14.49	< 0.001	43.88	4.29	17.69	NS		
2b-3	221.24	2.10	8.67	< 0.001	54.82	3.94	16.25	NS		
2b-4	217.44	2.65	10.60	< 0.001	44.75	3.36	12.08	NS		
2b-5	231.32	3.46	15.07	< 0.001	53.40	3.00	12.70	NS		
2b-6	229.90	1.49	6.67	< 0.001	50.52	2.43	10.87	NS		
2b-8	231.21	1.61	7.89	< 0.001	39.95	2.71	13.27	NS		
26-0 2b-10	207.80	4.01	17.94	< 0.001	66.94	3.99	17.84	< 0.001		
3a-1	226.79	2.74	11.93	< 0.001	44.39	3.09	12.73	NS		
3a-2	141.10	1.78	7.97	< 0.05	46.61	2.61	11.96	NS		
3a-6	233.14	1.63	7.48	< 0.001	44.35	2.24	10.27	NS		
3a-7	190.29	9.58	43.89	< 0.001	40.30	3.91	15.15	NS		
3b-1	219.44	2.51	10.68	< 0.001	41.47	3.69	13.82	NS		
3b-2	219.44	2.49	11.12	<0.001	52.14	1.96	8.77	<0.05		
3b-3	210.03	3.34	14.17	< 0.001	39.99	3.69	11.08	NS		
3b-3 3b-4	210.28	4.72927	22.18	<0.001	51.17	2.27	10.39	NS		
36-4 36-7	223.41	2.353125	9.70	< 0.001	53.10	3.45	14.22	NS		
3b-10	223.41	2.170879	8.12	< 0.001	43.04	3.22	9.10	NS		
30-10 4a-1	234.14	3.164821	8.12 11.84	<0.001	60.54	6.29	22.66	< 0.01		
4a-1 4a-2	213.07 217.67	7.862307	30.45	<0.001	52.33	3.40	10.77	<0.01 NS		
4a-2 4a-4	225.56		21.34	< 0.001	52.55	3.58		NS		
4a-4 4a-7	223.30	5.02882		<0.001	41.28		14.78	NS		
		2.471809	10.49			2.15	8.87	NS		
4a-8	200.31	7.515885	38.32	<0.001	48.04	2.60	11.05			
4b-10	133.06	1.403771	5.62	NS	63.96	3.39	13.55	< 0.001		
5a-1	216.48	4.470243	17.88	<0.001	68.90	4.72	18.28	<0.001		
5a-2	219.05	2.415699	11.07	< 0.001	43.20	1.64	7.49	NS		
5a-3	220.58	2.359566	8.17	< 0.001	58.30	2.66	9.58	<0.001		
5a-5	214.67	3.178769	13.49	< 0.001	52.16	2.60	11.02	NS		
5a-6	216.94	3.335935	13.75	< 0.001	53.35	2.80	11.21	NS		
5a-8	212.90	3.568814	19.55	< 0.001	52.74	1.41	7.74	< 0.001		
5a-9	227.29	2.318808	10.63	< 0.001	59.80	3.36	15.38	< 0.01		

*p-values based on max-t test for multiple comparison of means (Dunnett contrasts) using heteroscedastic consistent covariance estimation (É. Herberich et al. PLoS One. 5(3): e9788 (2010)), against wildtype Tx430. NS = not significant

TABLE	8
-------	---

Analysis of phenotype data from individual *Arabidopsis* F₂ families derived by crossing hemi-complementation lines × Col-0 wildtype. SSU-MSH1 refers to lines transformed with the plastid-targeted form of MSH1; AOX-MSH1 refers to lines containing the mitochondrial-targeted form of the MSH1 transgene. In all genetic experiments using hemi-complementation, presence of the transgene was confirmed with a PCR-based assay.

		Ros	ette diameter					Fresh biom	ass	
Population	Mean (cm)	Ν	Std Error	Std Dev	p-value	Mean (g)	Ν	Std Error	Std Dev	p-value
AOX-MSH1	11.07	36	0.37	2.23	< 0.001	8.86	10	0.47	1.33	NS
SSU-MSH1	11.76	18	0.26	1.10	< 0.001	10	10	0.55	1.55	NS
Col-0	12.98	42	0.24	1.59	_	9.45	10	0.43	1.36	_
F-2	12.83	21	0.34	1.57	NS	15.07	10	0.66	2.07	< 0.001
$(AOX-MSH1 \times Col-0)F-22$	13.82	21	0.42	1.92	< 0.10	14.62	10	0.92	2.24	< 0.001
(AOX-MSH1 × Col-0)F-28	14.85	21	0.31	1.42	< 0.001	13.27	10	0.70	1.99	< 0.001

TABLE 8-continued

Analysis of phenotype data from individual *Arabidopsis* F₂ families derived by crossing hemi-complementation lines × Col-0 wildtype. SSU-MSH1 refers to lines transformed with the plastid-targeted form of MSH1; AOX-MSH1 refers to lines containing the mitochondrial-targeted form of the MSH1 transgene. In all genetic experiments using hemi-complementation, presence of the transgene was confirmed with a PCR-based assay.

	Rosette diameter				Fresh biomass					
Population	Mean (cm)	Ν	Std Error	Std Dev	p-value	Mean (g)	Ν	Std Error	Std Dev	p-value
(AOX-MSH1 × Col-0)F-26 (SSU-MSH1 × Col-0)F-29	12.82 11.9	20 21	0.25 0.27	1.12 1.25	NS <0.001	10.57 10.5	10 10	0.66 0.45	1.74 1.19	NS NS

P values are based on two-tailed Student t-test comparing to Col-0

NS = Not Significant

TABLE 9

AGI	Gene	Region size (bp)	No. DMP in region	Site	% methylation in Col-0	% methylation in F3
ATSG67120	RING/U-box superfamily protein	200	8	1	20%	86%
	protein			2	30%	86%
				3	20%	100%
				4	30%	100%
				5	30%	100%
				6	30%	100%
				7	30%	86%
				8	20%	100%
AT1G20690	SWI-SNF related protein	100	6	1	27%	75%
	relaced protein			2	27%	83%
				3	18%	100%
				4	18%	92%
				5	18%	83%
				6	63%	92%
AT3G27150	Target of MIR2111-5p			-		
	region 1	200	9	1	0	58%
				2	0	67%
				3	0	92%
				4	0	100%
				5	0	83%
				6	0	92%
				7	0	67%
				8	0	92%
				9	0	75%
	region 2	250	17	1	0	100%
	-			2	0	100%
				3	58%	100%
				4	0	100%
				5	0	100%
				6	0	100%
				7	0	100%
				8	0	73%
				9	8%	100%
				10	8%	82%
				11	0	82%
				12	8%	100%
				13	0	91%
				14	õ	82%
				15	ŏ	82%
				16	õ	73%
				17	Ő	91%

	Primers used in the study
	For bisulfite sequencing:
Primer name	Sequence (SEQ ID NO:)
AT5G67120RING-F	5'-TTTTTAGGAATTATTGAGTATTATTGA-3' (SEQ ID NO: 17)
AT5G67120RING-R	5'-AAATAAAAATCATACCCACATCCC-3' (SEQ ID NO: 18)
AT1G20690SWI-F	5'-TGTTGAATTATTAAGATATTTAAGAT-3' (SEQ ID NO: 19)
AT1G20690SWI-R	5'-TCAACCAATAAAAATTACCATCTAC-3' (SEQ ID NO: 20)
AT3g271501stMir2-F	5'-TAAGTTTTTTTTTTTTTTTTTTTTTTTTTTTTTTTTTT
AT3g271501stMir2-R	5'-TAAAAATAATCAAAACCTAACTTAC-3' (SEQ ID NO: 22)
AT3g271502ndMir2-F	5'-ATTGTTTATTAAATGTTTTTAGTT-3' (SEQ ID NO: 23)
AT3g271502ndMir2-R	5'-CTAACAATTCCCAAAACCCTTATC-3' (SEQ ID NO: 24)
F	or PCR assay of MSH1-RNAi transgene:
RNAi-F	5'-GTGTACTCATCTGGATCTGTATTG-3' (SEQ ID NO: 25)
RNAi-R	5'-GGTTGAGGAGCCTGAATCTCTGAAC-3' (SEQ ID NO: 26)

TABLE 10

TABLE 11

		iylcytosine analy d MSH1-epiF3 p	
Background	CpG	CHG	CHH
Mapped	4,382,312	4,749,451	19,727,351
Methylated	950,806	589,084	1,062,553
DMPs	91,150	10,324	1,789
DMRs	1,770	93	15

[0123] Plant phenotypes derived from crossing the MSH1dr selections to wildtype did not appear to resemble those reported from other types of induced methylation changes, even though methylome changes were evident in the resulting populations. EpiRIL populations produced from crosses involving the *Arabidopsis* met1 mutant give rise to a variety of variant phenotypes (J. Reinders et al., Genes Dev. 23, 939 (2009). These earlier studies do not, however, report the enhanced vigor, markedly larger plant and stem size, or greater seed production that is seen with MSH1 manipulation.

[0124] The materials and methods used in this Example are as described below.

[0125] Plant Materials and Growth Conditions

[0126] Arabidopsis Col-0 and msh1 mutant lines were obtained from the Arabidopsis stock center and grown in metro mix with 12 hr daylight at 22° C. MSH1-epi lines were derived by crossing MSH1-dr lines with wild type plants. Arabidopsis plant biomass and rosette diameter were measured for 4-week-old plants. Arabidopsis flowering time was measured as date of first visible flower bud appearance. For hemi-complementation crosses, mitochondrial (AOX-MSH1) and plastid (SSU-MSH1) complemented homozy-gous lines were crossed to Columbia-0 wildtype plants. Each F1 plant was genotyped for transgene and the wildtype MSH1 allele and harvested separately. Three F2 families from AOX-MSH1×Col-0 and two F2 families from SSU-MSH1×Col-0 were evaluated for growth parameters. All

families were grown under the same conditions, and biomass, rosette diameter and flowering time were measured. Two-tailed Student t-test was used to calculate p-values.

[0127] The *sorghum* germplasm used in these experiments was derived from Tx430, an inbred *sorghum* line (Miller, 1984). Several T3 *sorghum* siblings were derived from a single MSH1-dr plant, grown under greenhouse conditions and designated GAII1-GAII30. Each of the lines were confirmed to be transgene nulls. Six of them, GAII11, GAII15, GAII22, GAII24, GAII25, and GAII28 were used as females in crosses to wild type inbred Tx430 to derive F1 seed. Three additional plants, GAII22, GAII23, and GAII27 were used as males in reciprocal crosses. Day temperature in the greenhouse was 79 to 83° F., and night was 69 to 73° F. Plants were grown under short (10-hr) daylength.

[0128] F1 progenies were grown under the same greenhouse conditions, with progenies ranging in size from 5-19 individuals. Derived T4 progenies were grown from the six maternal msh1-dr plants used to derive F1s (GAII11, GAII15, GAII22, GAII24, GAII25, and GAII28), with populations ranging in size from 15-19 individuals. Self-pollinated seed of every F1 plant was harvested individually to derive the corresponding F2 families.

[0129] Field Experiments

[0130] During the summers of 2010 and 2011, F2 families were grown in two field experiments established under rainfed conditions at the Havelock Experiment Station of University of Nebraska in Lincoln. Experiments were arranged in an incomplete block design, with the 2010 experiment consisting of one replication with 15 blocks and 30 entries per block (30×15 alpha lattice). Individual lines were planted in a single panicle-per-row plan, with a single row plot of 5-m length and 0.75-m between-row spacing. The F3 seed was harvested from individual plants.

[0131] The 2011 experiment comprised seven blocks of 28 entries each $(28 \times 7 \text{ alpha lattice})$, with two replications fertilized with supplemental nitrogen at a dosage of 100 kg/ha. Forty eight samples from the 2010 experiment were

selected to comprise the F3. These samples were derived from all six original crosses and included high and low F2 grain yield values. In addition, a greenhouse-grown subgroup of 17 F3 samples were selected, based on dry panicle weight, to derive F4 seed. Thus, the 2011 field experiment comprised 48, 77, and 42 entries corresponding to the F2, F3 and F4 generations, respectively, with wildtype Tx430 as control.

[0132] Sorghum Phenotypic Assessment

[0133] In 2010 and 2011 field experiments, the *sorghum* phenotypic traits recorded included plant height (PH), in cm from ground to panicle tip, panicle length (PL), in cm from panicle base to tip, fresh and dry panicle weight (FPW and DPW) (g), fresh and dry biomass yield (FBY and DBY) (g), and net grain yield (NGY) (g). Sample size for PH, PL, FPW, DPW and NGY varied from five to ten random, inner-row plants per row. Healthy, well-shaped heads were bagged before anthesis for selfing, and harvested after physiological maturity, when FPW was measured. The samples were dried at 80° F. for 30 days prior to measuring DPW and NGY. Biomass samples consisted of a three-plant sample, bagged and weighed after cutting to obtain FBW. Plants were random, inner-row selections, and samples were completely dried at 160° F. over 15 days for DBW.

[0134] PCR Assay for RNAi Transgene.

[0135] PCR assay for MSH1-RNAi transgene presence in *sorghum* materials used primers listed in Table S7. The reaction conditions were: 95° C. 5 min, 30 cycles of 95° C. 30 s, 55° C. 1 min, 72° C. 2 min; final extension was at 72° C. 10 min. Positive and negative controls were included from a confirmed transgenic line and wildtype Tx430, respectively.

[0136] Bisulfite Treated Genomic Library Construction and Sequencing

[0137] Arabidopsis genomic DNA (ca 15 ug) prepared from Col-0 and epi-F3 plants was sonicated to a peak range of 200 bp to 600 bp, phenol/chloroform purified and ethanol precipitated. Sonicated DNA (ca 12 ug) was treated with Mung Bean Nuclease (New England Biolabs), phenol/chloroform extracted and ethanol precipitated. Mung Bean Nuclease-treated genomic DNA (ca 3 ug) was end-repaired and 3' end-adenylated with Illumina Genomic DNA Samples Prep Kit (Illumina, San Diego Calif.). The adenylated DNA fragment was then ligated to methylation adapters (Illumina, San Diego, Calif.). Samples were then column purified and fractionated in agarose. A fraction of 280 bp to 400 bp was gel purified with the QIAquick Gel Purification kit (Qiagen, Valencia, Calif.). Another 3 ug of Mung Bean Nuclease treated genomic DNA was used to repeat the process, and the two fractions were pooled and subjected to sodium bisulfite treatment with the MethylEasy Xceed kit (Human Genetic Signatures Pty Ltd, North Ryde, Australia) according to manufacturer's instructions. Three independent library PCR enrichments were carried out with 10 ul from a total of 30 ul bisulfate treated DNA as input template. The PCR reaction mixture was 10 ul DNA, 5 ul of 10× pfuTurbo Cx buffer, 0.7 ul of PE1.0 primer, 0.7 ul PE2.0 primer, 0.5 ul of dNTP (25 mM), 1 ul of PfuTurbo Cx Hotstart DNA Polymerase (Stratagene, Santa Clara, Calif.), and water to a total volume of 50 ul. The PCR parameters were 950 C for 2 min, followed by 12 cycles of 950 C 30 sec, 650 C 30 sec and 720 C 1 min, then 720 C for 5 min. PCR product was column-purified and an equal volume from each PCR reaction was pooled together to a final concentration of 10 nM.

[0138] Libraries were DNA sequenced on the Illumina Genome Analyzer II with three 36-cycle TrueSeq sequencing kits v5 to read 116 nucleotides of sequence from a single end of each insert (V8 protocol).

[0139] Bisulfite Treatment of DNA for PCR Analysis

[0140] *Arabidopsis* genomic DNA was bisulfite treated using the MethylEasy Xceed kit according to manufacturer's instructions. PCR was performed using primers listed in Table S7, and the PCR products were cloned (Topo TA cloning kit, Invitrogen) and DNA-sequenced. Sequence alignment was performed using the T-Coffee multiple sequence alignment server (C Notredame, et al., J Mol Biol. 302:205-217, 2000).

[0141] DNA Sequence analysis and identification of differentially methylated cytosines (DMCs).

[0142] Fastq files were aligned to the TAIR10 reference genome using Bismark (F Krueger, S R Andrews. Bioinformatics 27:1571-1572 (2011), which was also used to determine the methylation state of cytosines. One mismatch was allowed in the first 50 nucleotides of the read. Bismark only retains reads that can be uniquely mapped to a location in the genome.

[0143] Only cytosine positions identified as methylated in at least two reads for at least one of the genotypes and sequenced at least four times in each of the genotypes were used for the identification of DMCs. For these cytosine positions, the number of reads indicating methylation or non-methylation for each genotype was tabulated using R (http://www.r-project.org). Fisher's exact test was carried out for testing differential methylation at each position. Adjustment for multiple testing over the entire genome was done as suggested in Storey and Tibshirani (JD Storey, R Tibshirani. Proc. Natl. Acad. Sci. USA 100:9440-9445 (2003) and a false discovery rate (FDR) of 0.05 was used for identifying differentially methylated cytosines. Methylome sequence data have been uploaded to the Gene Expression Omnibus with accession number GSE36783.

[0144] Mapping DMCs to genomic context and identifying differentially methylated regions (DMRs).

[0145] TAIR10 annotation (available on the internet ftp site "ftp.arabidopsis.org/home/tair/Genes/TAIR10_genome_release/TAIR10_gff3") was used to determine the counts for DMCs or nondifferentially methylated cytosines in gene coding regions, 5'-UTRs, 3'-UTRs, introns, pseudogenes, non-coding RNAs, transposable element genes, and intergenic regions. Intergenic regions were defined as regions not corresponding to any annotated feature.

[0146] For each methylation context (CpG, CHG, CHH), the genome was scanned for regions enriched in DMCs using a 1-kb window in 100-bp increments. Windows with at least four DMCs were retained and overlapping windows were merged into regions. Regions with at least 10 DMCs were retained with the boundary trimmed to the furthest DMCs in the region. Fisher's exact test was then performed for each region by merging all methylated/non-methylated read counts at all cytosine positions in the region. Adjusting for all tested regions, the FDR is controlled at 0.1.

Example 10 Summary Table of Nucleic Acid Sequences and SEQ ID NO

[0147]

TABLE 12

26

Internet Accession	SEQ	
Information	ID NO	Comments
The Arabidopsis Information Resource	1	Arabidopsis
(TAIR)		MSH1
1009043787		Full length cDNA (DNA
on the internet (world wide web) at arabidopsis.		sequence)
org The <i>Arabidopsis</i> Information Resource	2	Arabidopsis
(TAIR)		MSH1 Protein (amino acid
1009118392		sequence)
on the internet (world wide web) at <i>arabidopsis</i> .		
org NCBI AY856369	3	Soybean MSH1
on the world wide web at	5	>gi 61696668 gb AY856369.1
ncbi.nlm.nih.gov/nuccore		Glycine max DNA mismatch
		repair protein (MSH1) complete
		cds; (DNA sequence)
NCBI Accession	4	Zea mays MSH1
AY856370 on the world wide web at		gi 61696670 gb AY856370.1 Zea mays DNA mismatch repair
ncbi.nlm.nih.gov/nuccore		protein (MSH1), complete cds;
		(DNA sequence)
NCBI Accession	5	Tomato MSH1
AY866434.1		>gi 61696672 gb AY866434.1
on the world wide web at		Lycopersicon esculentum DNA
ncbi.nlm.nih.gov/nuccore		mismatch repair protein (MSH1 partial cds; (DNA sequence)
NCBI	6	Sorghum MSH1
XM002448093.1	v	>gi 242076403: 1-3180 Sorghum
on the world wide web at		bicolor hypothetical protein;
ncbi.nlm.nih.gov/nuccore		(DNA sequence)
Os04g42784.1	7	Rice (Oryza sativa) MSH1
Rice Genome Annotation Project - MSU		coding sequence (DNA
Rice Genome Annotation (Osa1) Release 6.1		sequence)
Internet address		
rice.plantbiology.msu.edu/index.shtml		
Brachypodium	8	Brachypodium
Bradi5g15120.1		MSH1 coding region (DNA
On the world wide web at		sequence)
gramene.org/Brachypodium_distachyon/Gene/ Summary?db=core;g=BRADI5G15120;r=5:18500245-18518223;t=BRADI5G15120.1		
GSVIVT01027931001	9	Vitis Vinifera
On the world wide web at		MSH1 cDNA (DNA sequence)
genoscope.cns.fr/spip/Vitis-vinifera-e.html		
Cucsa.255860.1	10	Cucumber (<i>Cucumis sativa</i>)
On the internet (world wide web) at phytozome.net/		MSH1 coding sequence; (DNA sequence)
TOM-CD1F	11	Primer (DNA sequence)
TOM-CD1R	12	
At4g02840	13	second intron of the Arabidopsi.
The Arabidopsis Information Resource		small nuclear riboprotein
(TAIR)		(At4g02840); (DNA sequence)
on the internet (world wide web) at		
arabidopsis.		
org		0 11 12 11 11
GenBank Accession	14	Cotton (Gossypium hirsutum)
ES831813.1		MSH1 partial cDNA sequence
on the world wide web at ncbi.nlm.nih.gov/nucest		(EST); (DNA sequence)
Primer	15	Primer (DNA sequence)
zm-msf8	15	rinner (Britz Bequence)
Primer	16	primer(DNA sequence)
zm-msr8	10	r

TABLE 12-continued

Nucleotide Sequences provided in t	he Sequence Listing	
nternet Accession nformation	SEQ ID NO	Comments
AT5G67120RING-F	17	primer(DNA sequence)
AT5G67120RING-R	18	primer(DNA sequence)
AT1G20690SWI-F	19	primer(DNA sequence)
AT1G20690SWI-R	20	primer(DNA sequence)
AT3g271501stMir2-F	21	primer(DNA sequence)
AT3g271501stMir2-R	22	primer(DNA sequence)
AT3g271502ndMir2-F	23	primer(DNA sequence)
AT3g271502ndMir2-R NAi-F	24	primer(DNA sequence)
NAI-F NAI-R	25 26	primer(DNA sequence) primer(DNA sequence)
AT3G27150	20	DNA sequence
'he Arabidopsis Information Resource		Diar of anot
TAIR)		
n the internet (world wide web) at		
rabidopsis.org		
Col0-MIR2-2	28	DNA sequence (bisulfite
NID 2	20	sequencing)
Col0-MIR2-3	29	DNA sequence (bisulfite
Col0-MIR2-4	30	sequencing) DNA sequence (bisulfite
VIV MILL 4	30	sequencing)
Col0-MIR2-5	31	DNA sequence (bisulfite
		sequencing)
Col0-MIR2-6	32	DNA sequence (bisulfite
		sequencing)
Col0-MIR2-10	33	DNA sequence (bisulfite
		sequencing)
Col0-MIR2-11	34	DNA sequence (bisulfite
	25	sequencing)
Col0-MIR2-12	35	DNA sequence (bisulfite
Col0-MIR2-26	26	sequencing) DNA sequence (bisulfite
_010-M1R2-20	50	sequencing)
Col0-MIR2-27	37	DNA sequence (bisulfite
	57	sequencing)
Col0-MIR2-28	38	DNA sequence (bisulfite
		sequencing)
Col0-MIR2-29	39	DNA sequence (bisulfite
		sequencing)
3-Mir2-1	40	DNA sequence (bisulfite
	41	sequencing)
3-Mir2-2	41	DNA sequence (bisulfite
⁷ 3-Mir2-4	12	sequencing) DNA sequence (bisulfite
5-Mii2-4	72	sequencing)
73-Mir2-5	43	DNA sequence (bisulfite
	15	sequencing)
73-Mir2-7	44	DNA sequence (bisulfite
		sequencing)
⁷³ -Mir2-11	45	DNA sequence (bisulfite
		sequencing)
73-Mir2-12	46	DNA sequence (bisulfite
		sequencing)
F3-Mir2-15	47	DNA sequence (bisulfite
73 Mi+2 16	40	sequencing)
⁷³ -Mir2-16	48	DNA sequence (bisulfite sequencing)
⁷ 3-Mir2-27	49	DNA sequence (bisulfite
S MARE ET	+2	sequencing)
⁷ 3-Mir2-28	50	DNA sequence (bisulfite
	20	sequencing)
Brassica Locus Bra015033 (Msh1 ortholog)	51	DNA sequence of the <i>Brassica</i>
Available on the internet (world wide web)		rapa Msh1 ortholog
t		- 0
hibba.agtec.uga.edu/duplication/index/details?lc=Bra015033		
Vheat Locus Q8RVT1	52	WHEAT MutS homolog 7
BenBank Accession No.: AF354709.1		(Fragment)
Partial coding sequence		
wailable on the internet (world wide web)		

REFERENCES

- **[0148]** Abdelnoor, R. V., Christensen, A. C., Mohammed, S., Munoz-Castillo, B., Moriyama, H. and Mackenzie, S. A. 2006. Mitochondrial genome dynamics in plants and animals: Convergent gene fusions of a MutS homolog. J. Molec. Evol. 63(2):165-73.
- **[0149]** Abdelnoor, R. V., Yule, R., Elo, A., Christensen, A., Meyer-Gauen, G. and Mackenzie, S. 2003. Substoichiometric shifting in the plant mitochondrial genome is influenced by a gene homologous to MutS. Proc. Natl Acad. Sci. USA 100:5968-5973.
- **[0150]** Arrieta-Montiel M P, Shedge V, Davila J, Christensen A C, Mackenzie S A. 2009. Diversity of the *Arabidopsis* mitochondrial genome occurs via nuclear-controlled recombination activity. Genetics 183:1261-8 et al
- **[0151]** Bellaoui M, Martin-Canadell A, Pelletier G, Budar F. 1998. Low-copy-number molecules are produced by recombination, actively maintained and can be amplified in the mitochondrialgenome of Brassicaceae: relationship to reversion of the male sterile phenotype in some cybrids. Mol Gen Genet. 257:177-85
- **[0152]** Buchanan B B, Balmer Y (2005). Redox Regulation: A Broadening Horizon. Annu Rev Plant Biol 56: 187-220.
- **[0153]** Cokus, S J, Feng S, Zhang X, Chen Z, Merriman B, Haudenschild C D, Pradhan S, Nelson S F, Pellegrini M and Jacobsen S E (2008) Shotgun bisulphate sequencing of the *Arabidopsis* genome reveals DNA methylation patterning. Nature 452:215-219.
- [0154] Davila, J., Arrieta-Montiel, M., Wamboldt, Y., Xu, Y.-Z., Mackenzie, S A. 2011. Double-strandbreak repair processes drive evolution of the mitochondrial genome in *Arabidopsis*. Theor Appl Genet. 2012 Mar. 18. [Epub ahead of print].
- **[0155]** De Gara L, Locato V, Dipierro S, de Pinto M C (2010) Redox homeostasis in plants. The challenge of living with endogenous oxygen production. Respir Physiol Neurobiol. 173 Suppl:S13-9.
- **[0156]** Fu J, Keurentjes J J B, Bouwmeester H, American T, Verstappen F W A, Ward J L, Beale M H, de Vos R C H, Dijkstra M, Scheltema R A, Johannes F, Koornneef M, Vreugdenhil D, Breitling R, Jansen R C (2009) Systemwide molecular evidence for phenotypic buffering in *Arabidopsis*. Nature Genet 41:166-167.
- [0157] Hanson, M. and Bentolila, S. 2004. Interactions of mitochondrial and nuclear genes that affect male gametophyte development. Plant Cell 16 (suppl.): S154-S169.
- **[0158]** Hawes S M, Sapienza C, Latham K E (2002) Ooplasmic donation in humans: the potential for epigenic modifications. Hum Reprod 17:850-2.
- [0159] Hauben M, Haesendonckx B, Standaert E, Van Der Kelen K, Azmi A, Akpo H, Ven Breusegem F, Guisez Y, Bots M, Lambert B, Laga B, De Block M (2009) Energy use efficiency is characterized by an epigenetic component that can be directed through artificial selection to increase yield. Proc Natl Acad Sci USA 106:20109-20114.
- [0160] Hruz T, Laule O, Szabo G, Wessendorp F, Bleuler S, Oertle L, Widmayer P, Gruissem W, Zimmermann P. (2008) Genevestigator v3: a reference expression database for the metaanalysis of transcriptomes. Adv Bioinformatics. 2008;420747.

- **[0161]** Ifuku K, Ishihara S, Sato F (2010). Molecular functions of oxygen-evolving complex family proteins in photosynthetic electron flow. J Integr. Plant Biol 52:723-734.
- **[0162]** Jablonka E, Oborny B, Molnar I, Kisdi E, Holbauer J, et al. (1995) The adaptive advantage of phenotypic memory in changing environments. Philos Trans R Soc Lond B Biol Sci 350:133-141.
- **[0163]** Janska, H., Sarria, R., Woloszynska, M., Arrieta-Montiel, M. and Mackenzie, S. 1998. Stoichiometric shifts in the common bean mitochondrial genome leading to male sterility and spontaneous reversion to fertility. Plant Cell 10:1163-1180.
- [0164] Johannes F, Porcher E, Teixeira F K, Saliba-Colombani V, Simon M, Agier N, Bulski A, Albuisson J, Heredia F, Audigier P, Bouchez D, Dillmann C, Guerche P, Hospital F, Colot V (2009) Assessing the impact of transgenerational epigenetic variation on complex traits. PLoS Genet 5:1-11.
- [0165] Johnson, C., Kasprzewska, A., Tennessen, K., Fernandes, J., Nan, G. L., Walbot, V., Sundaresan, V., Vance, V., and Bowman, L. H. (2009). Clusters and superclusters of phased small RNAs in the developing inflorescence of rice. Genome Res 19, 1429-1440.
- **[0166]** Langmead B, Trapnell C, Pop M, Salzberg S L (2009) Ultrafast and memory-efficient alignment of short DNA sequences to the human genome. Genome Biol 10:R25.
- [0167] Lister R, Pelizzola M, Dowen R H, Hawkins R D, Hon G, Tonti-Filippini J, Nery J R, Lee L, Ye Z, Ngo Q-M, Edsall L, Antosiewicz-Bourget J, Stewart R, Ruotti V, Millar A H, Thomson J A, Ren B, Echer J R (2009). Human DNA methylomes at base resolution show widespread epigenomic differences. Nature 462:315-322.
- **[0168]** Llorente B, Smith C E, Symington L S 2008. Break-induced replication: What is it and what is it for? Cell Cycle 7:859-864.
- **[0169]** Mackenzie, S A. 2011. Male sterility and hybrid seed production. In A. Altman and P. M. Hasegawa (eds). Plant Biotechnology and Agriculture: Prospects for the 21st Century, Elsevier Publ, in press.
- **[0170]** McCauley D E and Olson M S 2008 Do recent findings in plant mitochondrial molecular and population genetics have implications for the study of gynodioecy and cytonuclear conflict? Evolution 62:1013-1025.
- **[0171]** Pfannschmidt, T. (2010) Plastidial retrograde signaling—a true "plastid factor" or just metabolite signatures? Trends Plant Sci 15:427-435.
- **[0172]** Redei, G. P. 1973. Extra-chromosomal mutability determined by a nuclear gene locus in *Arabidopsis*. Mutat. Res. 18, 149-162.
- **[0173]** Reik, W., Walter J (2000) Genomic imprinting: parental influence on the genome. Nature Rev Genet 2: 21-32.
- [0174] Sandhu, A. S., Abdelnoor, R. V. and Mackenzie, S. A. 2007. Transgenic induction of mitochondrial rearrangements for cytoplasmic male sterility in crop plants. Proc Natl Acad Sci USA. 104:1766-70.
- [0175] Shedge, V., Arrieta-Montiel, M., Christensen, A. C. and Mackenzie, S. A. 2007. Plant mitochondrial recombination surveillance requires novel RecA and MutS homologs. Plant Cell 19:1251-1264.
- [0176] Shedge V, Davila J, Arrieta-Montiel M P, Mohammed S, Mackenzie S A. 2010. Extensive rearrangement of

the *Arabidopsis* mitochondrial genome elicits cellular conditions for thermotolerance. Plant Physiol. 152:1960-70.

- **[0177]** Smiraglia D J, Kulawiec M, Bistulfi G L, Gupta S G, Singh K K (2008) A novel role for mitochondria in regulating epigenetic modification in the nucleus. Cancer Biol Ther. 7: 1182-1190.
- [0178] Vaughn, M W, Tanurd IcM, Lippman Z, Jiang H, Carrasquillo R, et al. (2007) Epigenetic natural variation in *Arabidopsis thaliana*. PLoS Biol 5:e174.
- [0179] Xu Y-Z, Arrieta-Montiel M P, Wamboldt Y J, Virdi K, De Paula W B M, Widhalm J R, Basset G J, Davila J I, Elthon T E, Elowsky C G, Sato S J, Clemente T E and Mackenzie S A, (2011). MSH1 is a multi-functional protein in plants that alters mitochondrial and plastid properties and response to high light. Manuscript submitted.
- **[0180]** Wang, X., Elling, A. A., Li, X., Li, N., Peng, Z., He, G., Sun, H., Qi, Y., Liu, X. S., and Deng, X. W. (2009). Genome-wide and organ-specific landscapes of epigenetic modifications and their relationships to mRNA and small RNA transcriptomes in maize. Plant Cell 21, 1053-1069.

- [0181] Waters M T, Wang P, Korkaric M, Capper R G, Saunders N J, Langdale J A. (2009) Plant Cell. 21:1109-28.
- **[0182]** Zhang, X, Shiu S, Cal A, Borevitz J O (2008) Global analysis of genetic, epigenetic and transcriptional polymorphisms in *Arabidopsis thaliana* using whole genome tiling arrays. PLoS Genet 4: e1000032.

[0183] Having illustrated and described the principles of the present invention, it should be apparent to persons skilled in the art that the invention can be modified in arrangement and detail without departing from such principles.

[0184] Although the materials and methods of this invention have been described in terms of various embodiments and illustrative examples, it will be apparent to those of skill in the art that variations can be applied to the materials and methods described herein without departing from the concept, spirit and scope of the invention. All such similar substitutes and modifications apparent to those skilled in the art are deemed to be within the spirit, scope and concept of the invention as defined by the appended claims.

SEQUENCE LISTING

```
<160> NUMBER OF SEQ ID NOS: 52
```

<210> SEQ ID NO 1 <211> LENGTH: 3730 <212> TYPE: DNA

<213> ORGANISM: Arabidopsis thaliana

<400> SEQUENCE: 1

agaggactgt	gagattgtga	attgcatagt	cgtcgtcttc	tggcgggaaa	agaagcccta	60
gaaaaagggt	gaaaggtgaa	aactctactt	cttcttcttc	ttcttcttca	gagtgtgaga	120
gagatgcatt	ggattgctac	cagaaacgcc	gtcgtttcat	tcccaaaatg	gcggttcttc	180
ttccgctcct	catatcgcac	ttactcttcc	ctcaaaccct	cctccccaat	tctacttaat	240
agaaggtact	ctgaggggat	atcttgtctc	agagatggaa	agtctttgaa	aagaatcaca	300
acggcttcta	agaaagtgaa	gacgtcaagt	gatgttctca	ctgacaaaga	tctctctcat	360
ttggtttggt	ggaaggagag	attgcagaca	tgtaagaaac	catctactct	tcagcttatt	420
gaaaggctta	tgtacaccaa	tttacttggt	ttggacccta	gcttgaggaa	tggaagttta	480
aaagatggaa	acctcaactg	ggagatgttg	cagtttaagt	caaggtttcc	acgcgaagtt	540
ttgctctgca	gagtaggaga	attttatgag	gctattggaa	tagatgcttg	tatacttgtt	600
gaatatgctg	gtctcaatcc	ttttggtggt	cttcgatcag	atagtattcc	aaaggctggc	660
tgcccaatta	tgaatcttcg	acagactttg	gatgacctga	cacgcaatgg	ttattcagtg	720
tgtattgtgg	aggaagttca	ggggccaaca	ccagcacgct	cccgtaaagg	tcgatttatt	780
tcagggcatg	cacatccagg	aagtccttat	gtatatgggc	ttgtcggtgt	tgaccatgat	840
cttgactttc	ctgatcctat	gcctgttgtt	gggatatctc	gttcagcaag	ggggtattgt	900
atgatatcta	ttttcgagac	tatgaaagca	tattcgctag	atgatggtct	aacagaagaa	960
gccttagtta	ccaagctccg	cactcgtcgc	tgtcatcatc	ttttcttaca	tgcatcgttg	1020
aggcacaatg	catcagggac	gtgccgctgg	ggagagtttg	gggaaggggg	tctactctgg	1080

30

				-0011011	lued	
ggagaatgca	gtagcaggaa	ttttgaatgg	tttgaaggag	atactctttc	cgagctctta	1140
tcaagggtca	aagatgttta	tggtcttgat	gatgaagttt	cctttagaaa	tgtcaatgta	1200
ccttcaaaaa	atcggccacg	tccgttgcat	cttggaacgg	ctacacaaat	tggtgcctta	1260
cctactgaag	gaataccttg	tttgttgaag	gtgttacttc	catctacgtg	cagtggtctg	1320
ccttctttgt	atgttaggga	tcttcttctg	aaccctcctg	cttacgatat	tgctctgaaa	1380
attcaagaaa	cgtgcaagct	catgagcaca	gtaacatgtt	caattccaga	gtttacctgc	1440
gtctcttctg	ctaagcttgt	gaagcttctt	gagcaacggg	aagccaacta	cattgagttc	1500
tgtcgaataa	aaaatgtgct	tgatgatgta	ttacatatgc	atagacatgc	tgagettgtg	1560
gaaatcctga	aattattgat	ggatcctacc	tgggtggcta	ctggtttgaa	aattgacttt	1620
gacacttttg	tcaacgaatg	tcattgggcg	tctgatacaa	ttggtgaaat	gatctcttta	1680
gatgagaatg	aaagtcatca	gaatgtaagt	aaatgtgaca	atgtcccgaa	cgaattcttt	1740
tatgatatgg	agtcttcatg	gcgaggtcgc	gttaagggaa	ttcatataga	ggaagaaatc	1800
actcaagtag	aaaaatcagc	tgaggcttta	tctttagcag	tagctgagga	ttttcaccct	1860
attatatcaa	gaattaaggc	caccactgct	tcacttggtg	gcccgaaagg	cgaaatcgca	1920
tatgcaagag	agcatgagtc	tgtttggttc	aaggggaaac	ggtttacgcc	atctatctgg	1980
gctggtactg	caggggaaga	ccaaataaaa	cagctgaaac	ctgccttaga	ctcgaaagga	2040
aaaaaggttg	gagaagaatg	gtttacgacc	ccaaaggtgg	aaattgcttt	agtcagatac	2100
catgaagcta	gtgagaatgc	aaaagctcgg	gtgttggaac	tgttgcgcga	gttatccgtt	2160
aaattgcaaa	caaaaataaa	tgttcttgtc	tttgcatcta	tgcttctggt	catttcaaaa	2220
gcattattt	cccatgcttg	tgaagggaga	aggcgaaagt	gggtttttcc	aacgcttgtc	2280
ggattcagtt	tagatgaggg	cgcaaaacca	ttagatggtg	ccagtcgaat	gaagetgaca	2340
ggcctgtcac	cttattggtt	tgatgtatct	tctggaaccg	ctgttcacaa	taccgttgac	2400
atgcaatcac	tgtttcttct	aactggacct	aacggtggtg	gtaaatcgag	tttgctcaga	2460
tcaatatgcg	cagctgctct	acttggaatt	tccggtttaa	tggttccagc	tgaatcagct	2520
tgtattcctc	actttgattc	catcatgett	cacatgaaat	catatgacag	ccctgtagac	2580
ggaaaaagtt	ctttccaggt	agaaatgtcg	gaaatacgat	ctattgtaag	ccaggctact	2640
tcgagaagcc	tagtgcttat	agatgagata	tgccgaggga	cagagacagc	aaaaggcacc	2700
tgtatcgctg	gtagtgtggt	agagagtctt	gacacaagtg	gttgtttggg	tattgtatct	2760
actcatctcc	atggaatctt	cagtttacct	cttacagcga	aaaacatcac	atataaagca	2820
atgggagccg	aaaatgtcga	agggcaaacc	aagccaactt	ggaaattgac	agatggagtc	2880
tgcagagaga	gtcttgcgtt	tgaaacagct	aagagggaag	gtgttcccga	gtcagttatc	2940
caaagagctg	aagctcttta	cctctcggtc	tatgcaaaag	acgcatcagc	tgaagttgtc	3000
aaacccgacc	aaatcataac	ttcatccaac	aatgaccagc	agatccaaaa	accagtcagc	3060
tctgagagaa	gtttggagaa	ggacttagca	aaagctatcg	tcaaaatctg	tgggaaaaag	3120
atgattgagc	ctgaagcaat	agaatgtctt	tcaattggtg	ctcgtgagct	tccacctcca	3180
tctacagttg	gttcttcatg	cgtgtatgtg	atgcggagac	ccgataagag	attgtacatt	3240
ggacagaccg	atgatcttga	aggacgaata	cgtgcgcatc	gagcaaagga	aggactgcaa	3300
gggtcaagtt	ttctatacct	tatggttcaa	ggtaagagca	tggcttgtca	gttagagact	3360
		55				

-continued	
ctattgatta atcaactcca tgaacaaggc tactctctgg ctaacctagc cgatggaaag	3420
caccgtaatt toggaaogto otcaagottg agtacatoag aogtagtoag catottatag	3480
tttgaaacat tagctgtgtt tgtagttgat catctctatg tgcaattgaa caagtcagtt	3540
tgctagaact agagtagatt actaagaaac catgccgttt ttcattttga gattttgcaa	3600
aacggcatgc agttcgggta agtcggatgc cgcaattacc aattttgggt cagtctgtgt	3660
aattgtcgtt tcataaatcc gattaacgtg tactttgaac aaaactcagc agtaaacttc	3720
tttattcatc	3730
<210> SEQ ID NO 2 <211> LENGTH: 1118 <212> TYPE: PRT <213> ORGANISM: Arabidopsis thaliana	
<400> SEQUENCE: 2	
Met His Trp Ile Ala Thr Arg Asn Ala Val Val Ser Phe Pro Lys Trp 1 5 10 15	
Arg Phe Phe Arg Ser Ser Tyr Arg Thr Tyr Ser Ser Leu Lys Pro 20 25 30	
Ser Ser Pro Ile Leu Leu Asn Arg Arg Tyr Ser Glu Gly Ile Ser Cys 35 40 45	
Leu Arg Asp Gly Lys Ser Leu Lys Arg Ile Thr Thr Ala Ser Lys Lys 50 55 60	
Val Lys Thr Ser Ser Asp Val Leu Thr Asp Lys Asp Leu Ser His Leu 65 70 75 80	
Val Trp Trp Lys Glu Arg Leu Gln Thr Cys Lys Lys Pro Ser Thr Leu 85 90 95	
Gln Leu Ile Glu Arg Leu Met Tyr Thr Asn Leu Leu Gly Leu Asp Pro 100 105 110	
Ser Leu Arg Asn Gly Ser Leu Lys Asp Gly Asn Leu Asn Trp Glu Met 115 120 125	
Leu Gln Phe Lys Ser Arg Phe Pro Arg Glu Val Leu Leu Cys Arg Val 130 135 140	
Gly Glu Phe Tyr Glu Ala Ile Gly Ile Asp Ala Cys Ile Leu Val Glu 145 150 155 160	
Tyr Ala Gly Leu Asn Pro Phe Gly Gly Leu Arg Ser Asp Ser Ile Pro 165 170 175	
Lys Ala Gly Cys Pro Ile Met Asn Leu Arg Gln Thr Leu Asp Asp Leu 180 185 190	
Thr Arg Asn Gly Tyr Ser Val Cys Ile Val Glu Glu Val Gln Gly Pro 195 200 205	
Thr Pro Ala Arg Ser Arg Lys Gly Arg Phe Ile Ser Gly His Ala His 210 215 220	
Pro Gly Ser Pro Tyr Val Tyr Gly Leu Val Gly Val Asp His Asp Leu 225 230 235 240	
Asp Phe Pro Asp Pro Met Pro Val Val Gly Ile Ser Arg Ser Ala Arg 245 250 255	
Gly Tyr Cys Met Ile Ser Ile Phe Glu Thr Met Lys Ala Tyr Ser Leu 260 265 270	
Asp Asp Gly Leu Thr Glu Glu Ala Leu Val Thr Lys Leu Arg Thr Arg 275 280 285	

-continued

_												COII		<u>u</u>	eu
rg	Сув 290	His	His	Leu	Phe	Leu 295	His	Ala	Ser	Leu	Arg 300	His	Asn	Ala	Se:
Gly 305	Thr	Cys	Arg	Trp	Gly 310	Glu	Phe	Gly	Glu	Gly 315	Gly	Leu	Leu	Trp	G1 32
Glu	Суз	Ser	Ser	Arg 325	Asn	Phe	Glu	Trp	Phe 330	Glu	Gly	Asp	Thr	Leu 335	Ser
Glu	Leu	Leu	Ser 340	Arg	Val	Lys	Asp	Val 345		Gly	Leu	Asp	Asp 350	Glu	Val
Ser	Phe	Arg 355	Asn	Val	Asn	Val	Pro 360	Ser	Lys	Asn	Arg	Pro 365	Arg	Pro	Leu
His	Leu 370	Gly	Thr	Ala	Thr	Gln 375	Ile	Gly	Ala	Leu	Pro 380	Thr	Glu	Gly	Ile
Pro 385	Суз	Leu	Leu	Lys	Val 390	Leu	Leu	Pro	Ser	Thr 395	Сүз	Ser	Gly	Leu	Pro 400
Ser	Leu	Tyr	Val	Arg 405	Asp	Leu	Leu	Leu	Asn 410	Pro	Pro	Ala	Tyr	Asp 415	Ile
Ala	Leu	Lys	Ile 420	Gln	Glu	Thr	Суа	Lys 425	Leu	Met	Ser	Thr	Val 430	Thr	Суз
Ser	Ile	Pro 435	Glu	Phe	Thr	Суз	Val 440	Ser	Ser	Ala	Lys	Leu 445	Val	Lys	Leu
Leu	Glu 450	Gln	Arg	Glu	Ala	Asn 455	Tyr	Ile	Glu	Phe	Cys 460	Arg	Ile	Lys	Asn
Val 465	Leu	Asp	Asp	Val	Leu 470		Met	His	Arg	His 475		Glu	Leu	Val	Glu 480
	Leu	Lys	Leu	Leu 485		Asp	Pro	Thr	Trp 490		Ala	Thr	Gly	Leu 495	
Ile	Asp	Phe	Asp 500	Thr	Phe	Val	Asn	Glu 505		His	Trp	Ala	Ser 510		Thr
Ile	Gly	Glu 515			Ser	Leu	Asp 520		Asn	Glu	Ser	His 525		Asn	Val
Ser	Lys		Asp	Asn	Val			Glu	Phe	Phe	-		Met	Glu	Ser
	530 Trp	Arg	Gly	Arg		535 Lys	Gly	Ile	His		540 Glu	Glu	Glu	Ile	
545 Gln	Val	Glu	Lys		550 Ala	Glu	Ala	Leu		555 Leu	Ala	Val	Ala		560 Asp
Phe	His	Pro	Ile	565 Ile	Ser	Arg	Ile	Lys	570 Ala	Thr	Thr	Ala	Ser	575 Leu	Gly
Gly	Pro	Lys	580 Gly	Glu	Ile	Ala	Tyr	585 Ala	Arg	Glu	His	Glu	590 Ser	Val	Trp
Phe	Lys	595 Glv	Lvs	Arq	Phe	Thr	600 Pro	Ser	Ile	Trp	Ala	605 Glv	Thr	Ala	Glv
	610	-	-	-		615				_	620	-			-
Glu 625	Aab	GIN	цте	гда	G1n 630	ьeu	гЛа	Pro	AIA	Leu 635	Asb	ser	гла	чтλ	Lys 640
ГЛа	Val	Gly	Glu	Glu 645	Trp	Phe	Thr	Thr	Pro 650	Lys	Val	Glu	Ile	Ala 655	Leu
Val	Arg	Tyr	His 660	Glu	Ala	Ser	Glu	Asn 665	Ala	Lys	Ala	Arg	Val 670	Leu	Glu
Leu	Leu	Arg 675	Glu	Leu	Ser	Val	Lys 680	Leu	Gln	Thr	Lys	Ile 685	Asn	Val	Leu
Val	Phe	Ala	Ser	Met	Leu	Leu	Val	Ile	Ser	Lys	Ala	Leu	Phe	Ser	His

	- 1	СС	nt	iı	าน	e	d
--	-----	----	----	----	----	---	---

	690					695					700				
Ala 705	Суз	Glu	Gly	Arg	Arg 710	Arg	Гла	Trp	Val	Phe 715	Pro	Thr	Leu	Val	Gly 720
Phe	Ser	Leu	Asp	Glu 725	Gly	Ala	Lys	Pro	Leu 730	Asp	Gly	Ala	Ser	Arg 735	Met
Lys	Leu	Thr	Gly 740	Leu	Ser	Pro	Tyr	Trp 745	Phe	Asp	Val	Ser	Ser 750	Gly	Thr
Ala	Val	His 755	Asn	Thr	Val	Asp	Met 760	Gln	Ser	Leu	Phe	Leu 765	Leu	Thr	Gly
Pro	Asn 770	Gly	Gly	Gly	Lys	Ser 775	Ser	Leu	Leu	Arg	Ser 780	Ile	Суз	Ala	Ala
Ala 785	Leu	Leu	Gly	Ile	Ser 790	Gly	Leu	Met	Val	Pro 795	Ala	Glu	Ser	Ala	CYa 800
Ile	Pro	His	Phe	Asp 805	Ser	Ile	Met	Leu	His 810	Met	Lys	Ser	Tyr	Asp 815	Ser
Pro	Val	Asp	Gly 820	Lys	Ser	Ser	Phe	Gln 825	Val	Glu	Met	Ser	Glu 830	Ile	Arg
Ser	Ile	Val 835	Ser	Gln	Ala	Thr	Ser 840	Arg	Ser	Leu	Val	Leu 845	Ile	Asp	Glu
Ile	Суз 850	Arg	Gly	Thr	Glu	Thr 855	Ala	Lys	Gly	Thr	Cys 860	Ile	Ala	Gly	Ser
Val 865	Val	Glu	Ser	Leu	Asp 870	Thr	Ser	Gly	Cys	Leu 875	Gly	Ile	Val	Ser	Thr 880
His	Leu	His	Gly	Ile 885	Phe	Ser	Leu	Pro	Leu 890	Thr	Ala	Lys	Asn	Ile 895	Thr
Tyr	Lys	Ala	Met 900	Gly	Ala	Glu	Asn	Val 905	Glu	Gly	Gln	Thr	Lys 910	Pro	Thr
Trp	Lys	Leu 915	Thr	Asp	Gly	Val	Суз 920	Arg	Glu	Ser	Leu	Ala 925	Phe	Glu	Thr
Ala	Lys 930	Arg	Glu	Gly	Val	Pro 935	Glu	Ser	Val	Ile	Gln 940	Arg	Ala	Glu	Ala
Leu 945	Tyr	Leu	Ser	Val	Tyr 950	Ala	Гла	Asp	Ala	Ser 955	Ala	Glu	Val	Val	Lys 960
Pro	Asp	Gln	Ile	Ile 965	Thr	Ser	Ser	Asn	Asn 970	Asp	Gln	Gln	Ile	Gln 975	Lys
Pro	Val	Ser	Ser 980	Glu	Arg	Ser	Leu	Glu 985	Lys	Asp	Leu	Ala	Lys 990	Ala	Ile
Val	Lys	Ile 995	Cys	Gly	Lys	Lys	Met 1000		e Gl≀	ı Pro	Gl	u Al 10		le G	lu Cys
Leu	Ser 1010		e Gly	/ Ala	a Arç	g Glu 10:		eu Pi	ro Pi	ro P:		er 020	Thr '	Val (Gly
Ser	Ser 1025	-	a Val	l Tyı	Val	L Met 103		rg Ai	rg Pi	ro Ai	-	ув . 035	Arg :	Leu '	Fyr
Ile	Gly 1040		n Thi	r Asp	o Asl	Lei 104		Lu G	ly Ai	rg I		rg . 050	Ala 1	His 2	Arg
Ala	Lys 1055		ı Gly	/ Leu	ı Glr	n Gly 100		er Se	∋r Pł	ne Le		yr 065	Leu l	Met V	Val
Gln	Gly 1070	-	s Sei	r Met	: Ala	a Cy: 107		ln L€	eu Gl	lu Tl		eu 080	Leu	Ile 2	Asn
Gln	Leu 1085		s Glu	ı Glr	n Gly	7 Ty: 109		er Le	eu Al	la A:		eu . 095	Ala 2	Asp (Gly

```
-continued
```

Lys His Arg Asn Phe Gly Thr Ser Ser Leu Ser Thr Ser Asp 1100 1105 1110 Val Val Ser Ile Leu 1115 <210> SEQ ID NO 3 <211> LENGTH: 3765 <212> TYPE: DNA <213> ORGANISM: Glycine max <400> SEQUENCE: 3 gtcagataca gagtccttcc ctcctcgtgt gtggactgtg gcgggaactc attttgctag 60 tttgetteet etetetet egtteecatt caaegeaatg taeagggtag eeacaagaaa 120 cgtcgccgtt ttetteecte gttgctgtte ectegegeae tacacteett etetatttee 180 cattttcact tcattcgctc cctctcgttt ccttagaata aatggatgtg taaagaatgt 240 gtcgagttat acggataaga aggtttcaag ggggagtagt agggccacca agaagcccaa 300 aataccaaat aacgttttag atgataaaga ccttcctcac atactgtggt ggaaggagag 360 gttgcaaatg tgcagaaagt tttcaactgt ccagttaatt gaaagacttg aattttctaa 420 tttgcttggc ctgaattcca acttgaaaaa tggaagtctg aaggaaggaa cactcaactg 480 ggaaatgttg caattcaagt caaaatttcc acgtcaagta ttgctttgca gagttgggga 540 attetatgaa gettggggaa tagatgettg tattettgtt gaatatgtgg gtttaaatee 600 cattggtggt ctgcgatcag atagtatccc aagagctagt tgtcctgtcg tgaatcttcg 660 gcagacttta gatgatctga caacaaatgg ttattcagtg tgcattgtgg aggaggctca 720 gggcccaagt caagctcgat ccaggaaacg tcgctttata tctgggcatg ctcatcctgg 780 aaatcoctat gtatatggac ttgctacagt tgatcatgat cttaactttc cagaaccaat 840 gcctgtagta ggaatatete attetgegag gggttattge attaatatgg taetagagae 900 catgaagaca tattettetg aagattgett gacagaagaa geagttgtta egaagetteg 960 tacttgccaa tatcattact tatttttgca tacatccttg aggcggaatt cttgtggaac 1020 1080 ctgcaactgg ggagaatttg gtgagggagg gctattatgg ggagaatgta gttctagaca ttttgattgg tttgatggca accctgtctc cgatcttttg gccaaggtaa aggaacttta 1140 tagtattgat gatgaggtta cctttcggaa cacaactgtg tcttcaggac atagggctcg 1200 accattaact cttggaacat ctactcaaat tggtgccatt ccaacagaag gaataccttc 1260 tttgttgaag gttttacttc catcaaattg caatggatta ccagtattgt acataaggga 1320 acttettttg aateeteett catatgagat tgeateeaaa atteaageaa catgeaaact 1380 tatgagcagt gtaacgtgtt caattccaga atttacatgt gtttcgtcag caaagcttgt 1440 aaagctactt gaatggaggg aggtcaatca tatggaattt tgtagaataa agaatgtact 1500 ggatgaaatt ttgcagatgt atagtacctc tgagctcaat gaaatattga aacatttaat 1560 cgagcccaca tgggtggcaa ctgggttaga aattgacttt gaaaccttgg ttgcaggatg 1620 tgagatcgca tctagtaaga ttggtgaaat agtatctctg gatgatgaga atgatcagaa 1680 aatcaactcg ttctctttta ttcctcacga attttttgag gatatggagt ctaaatggaa 1740 aggtcgaata aaaagaatcc acatagatga tgtattcact gcagtggaaa aagcagctga 1800 ggccttacat atagcagtca ctgaagattt tgttcctgtt gtttctagaa taaaggctat 1860

-continued

tgtagcccct ctcggaggt	c ctaagggaga	aatatcttat	gctcgggagc	aagaagcagt	1920
ttggttcaaa ggcaaacgc	t ttacaccgaa	tttgtgggct	ggtagccctg	gagaggaaca	1980
aattaaacag cttaggcat	g ctttagattc	taaaggtaga	aaggtagggg	aggaatggtt	2040
taccacacca aaggtcgag	g ctgcattaac	aaggtaccat	gaagcaaatg	ccaaggcaaa	2100
agaaagagtt ttggaaatt	t taaggggact	cgctgctgag	ttgcaataca	gtataaacat	2160
tettgtettt tettecatg	t tgcttgttat	tgccaaagct	ttatttgctc	atgcaagtga	2220
agggagaaga aggagatgg	g tettteecae	gcttgtagaa	tcccatgggt	ttgaggatgt	2280
gaagtcattg gacaaaacc	c atgggatgaa	gataagtggt	ttattgccat	attggttcca	2340
catagcagaa ggtgttgtg	c gtaatgatgt	tgatatgcaa	tcattatttc	tgttgacagg	2400
accgaatggt ggtgggaaa	t caagttttct	taggtcaatt	tgtgctgctg	cactacttgg	2460
gatatgtgga ctcatggtt	c ctgcagaatc	agccctaatt	ccttattttg	actccatcac	2520
gcttcatatg aagtcatat	g atagtccagc	tgataaaaag	agttcctttc	aggttgaaat	2580
gtcagaactt cgatccatc	a ttggcggaac	aaccaacagg	agccttgtac	ttgttgatga	2640
aatatgccga ggaacagaa	a ctgcaaaagg	gacttgcatt	gctggtagca	tcattgaaac	2700
ccttgatgga attgggtgt	c tgggtattgt	atccactcac	ttgcatggaa	tatttacttt	2760
gcccctaaac aaaaaaaac	a ctgtgcacaa	agcaatgggc	acaacatcca	ttgatggaca	2820
aataatgcct acatggaag	t tgacagatgg	agtttgtaaa	gaaagtcttg	cttttgaaac	2880
ggctaagagg gaaggaatt	c ctgagcatat	tgttagaaga	gctgaatatc	tttatcagtt	2940
ggtttatgct aaggaaatg	c tttttgcaga	aaatttccca	aatgaagaaa	agttttctac	3000
ctgcatcaat gttaataat	t tgaatggaac	acatcttcat	tcaaaaaggt	tcctatcagg	3060
agctaatcaa atggaagtt	t tacgcgagga	agttgagaga	gctgtcactg	tgatttgcca	3120
ggatcatata aaggaccta	a aatgcaaaaa	gattgcattg	gagcttactg	agataaaatg	3180
tctcataatt ggtacaagg	g agctaccacc	tccatcggtt	gtaggttctt	caagcgtcta	3240
tgtgatgttc agaccagat	a agaaactcta	tgtaggagag	actgatgatc	tcgagggacg	3300
ggtccgaaga catcgatta	a aggaaggaat	gcatgatgca	tcattccttt	attttcttgt	3360
cccaggtaaa agcttggca	t gccaatttga	atctctgctc	atcaaccaac	tttctggtca	3420
aggettecaa etgageaat	a tagctgatgg	taaacatagg	aattttggca	cttccaacct	3480
gtatacataa ctagtctat	a gacattgata	ttatctacct	caatcgcgta	tttttgcctc	3540
ttttaaatgg ctcaaagac	t tcaatcatcg	atgttaagtt	taggaaacaa	tgtctgcagc	3600
atttttgtta gaattagtt	g ctgcagctgc	atttatgtcc	acatcttcaa	gtgtggaaat	3660
tettgtteat tagettgta	a gtacaaaagt	gtttgtgtac	gtttggagtc	ccgagagaat	3720
atacaagtac aaatgaaca	a atatattagt	aatgaatgca	ctaga		3765
<210> SEQ ID NO 4 <211> LENGTH: 3642 <212> TYPE: DNA <213> ORGANISM: Zea	mays				

<400> SEQUENCE: 4

 gcgcactacc ccgagaaacg tgcgacggga acctccgcgg ttccccaagt tcgcctcctt
 60

 cactactctc gcgccccggc acgcctgaaa aaccccaccc ctcctgccgc tccgcctctc
 120

ccatcacttc	ccacgcccct	cgccgcctcc	cattccagcg	tggacacgac	gccactcgcc	180	
agcacggaga	cgcgcgcctc	gaagcactac	tgcactagcc	agccgtcgtt	cttccgcgcc	240	
ggcgccatgc	accgggtgct	cgtgagctcg	cttgtggccg	ccacgccgcg	atggctgccc	300	
ctcgccgact	ccatcctccg	gcgccgccgg	ccgcgctgct	cccctcttcc	cgtgctgatg	360	
ttcgatcgga	gggcttggtc	caagccaagg	aaggtctcac	gaggcatttc	agtggcgtcc	420	
aggaaagcta	acaaacaggg	agaatactgt	gatgaaagta	tgctgtcgca	tatcatgtgg	480	
tggaaagaga	aaatggagag	gtgcagaaaa	ccatcatcca	tacaattgac	tcagaggctt	540	
gtgtattcaa	atatattagg	gttggatccg	aatttaagaa	acggaagctt	gaaagatgga	600	
accctgaaca	tggagatttt	ggtatttaaa	tcaaaatttc	ctcgtgaggt	tctactttgc	660	
agagtaggag	atttctatga	agctatcggt	tttgatgcct	gtattctcgt	agagcatgca	720	
ggcttaaatc	cttttggagg	tttgcgttcc	gacagtattc	ctaaagctgg	gtgtccagtc	780	
gtgaatttac	ggcagacatt	ggatgatttg	actcgatgtg	gttattccgt	gtgcatagtc	840	
gaggaaattc	aaggcccaac	tcaagcccgt	gctcggaaaa	gtcgatttat	ttctgggcat	900	
gcccatcctg	gtagtcctta	tgtatttggt	cttgctgaag	tagaccatga	tgtagagttc	960	
cctgatccga	tgcctgttgt	tgggatttca	cattctgcaa	aaggttattg	cttgatatct	1020	
gtgctagaga	caatgaaaac	ttattcagct	gaggagggct	taacagagga	ggctattgtt	1080	
actaagctcc	gcatatgtcg	ttatcaccat	ctataccttc	acaattcttt	gaagaataat	1140	
tcttcaggga	catcacgctg	gggtgaattc	ggtgaaggtg	ggctcttgtg	gggagagtgc	1200	
agtgggaagt	cctttgagtg	gtttgacggt	tcacctattc	aagaactttt	atgcaaggta	1260	
cgggaaatat	atggccttga	tgagaaaacg	gtttttcgcg	atgtcaccgt	ctcattggaa	1320	
ggcaggcccc	aacctcttca	tcttgggact	gctactcaaa	ttggagtcat	accaactgag	1380	
ggaataccga	gtttgttaag	aatggtgctt	ccttcaaatt	gtggcgggct	tccatcaatg	1440	
tatattagag	atcttcttct	taatcctcca	tcatttgagg	ttgcagcagc	gatccaagag	1500	
gcttgcaggc	ttatgggcaa	cataacctgc	tccattcctg	aatttacatg	catatcagca	1560	
gcaaagcttg	tgaaactact	tgagtcgaaa	ggggtcaatc	acattgaatt	ttgtagaata	1620	
aaaaatgtcc	ttgatgagat	tatgctcatg	aacagggatg	ctgagctttc	tgcaatcctg	1680	
catgaattac	tggtacctgc	ttctgtggct	actggtttca	aagttgaagc	tgatatgcta	1740	
atgaacggat	gtagcattat	ttcacaacga	atagctgaag	tgatttcttt	aggtgttgaa	1800	
agtgatcagg	caataacttc	attggaatat	attccaaagg	agttcttcaa	tgatatggag	1860	
tcatcttgga	aggggcgcgt	gaaaaggatc	catgctgaag	aagagtttgc	aaatgttgat	1920	
agggctgctg	aggcattatc	aattgcggtc	attgaagatt	ttatgccaat	tatttcgagg	1980	
gtgaaatctg	tagtgtcctc	gaatggaggt	ttgaaaggag	aaatcggtta	tgcaaaagaa	2040	
catgaagctg	tttggtttaa	aggaaagaga	ttcataccaa	atgtatgggc	taacacacct	2100	
ggtgagcagc	aaataaaaca	actgaagcct	gcaattgatt	caaaaggcag	aaaggttggg	2160	
gaggaatggt	ttacaacaag	caaagttgag	aatgctttag	ccaggtacca	tgaagcttgt	2220	
gataatgcaa	gaaataaagt	tcttgagctg	ttgagaggcc	tttctagtga	attgcaggac	2280	
aaaattaaca	tacttgtctt	ttgctcaaca	ctgctcatca	ttgcaaaagc	actttttggt	2340	
catgttagtg	aggetegaag	aagaggttgg	atgetteeta	ctatatctcc	cttatcaaag	2400	
		00	-		0		

-continued

gactgtgttg tggaggaaag ttcaagtgca atggatttag taggactatt tccttactgg 2460 cttgatgtta atcaaggaaa tgcaatattg aatgatgtcc acatgcactc tttatttgtt 2520 cttactggcc caaatggtgg tggtaaatct agcatgttgc gatcagtctg tgcagctgtg 2580 cttcttggaa tatgtggcct gatggtacct tcaacttcag ctgtaatccc acattttgat 2640 2700 tccattatgc tgcatatgaa agcctatgat agcccagcag atgggaaaag ttcatttcag attgaaatgt cggagatacg tgctttagtc agccgagcta ctgctaggag tcttgttctg 2760 attgatgaaa tatgtagagg cacagaaact gcaaaaggaa catgtatagc tggtagcatc 2820 attgaaagac ttgataatgt tggctgccta ggcatcatat caactcacct gcatgggatt 2880 ttcgacctgc ctctctcact tagcaacact gatttcaaag ctatgggaac tgaagtggtc 2940 gatggatgca ttcatccaac atggaaactg attgatggca tatgtagaga aagccttgct 3000 tttcaaacaq caaqqaqqqa aqqcatqcct qacttqataa tcaccaqqqc tqaqqaqcta 3060 3120 tatttgagta tgagtacaaa taacaagcag ggagcatcag tggcgcacaa tgagcctcct 3180 aatggcagcc ccagtgtaaa tggcttggtt gaggagcctg aatctctgaa gaacagacta gaaatgetge etggtacett tgageegetg eggaaggaag ttgagagtge tgttactaeg 3240 atgtqtaaqa aaatactgtc qqacctttac aacaaaaqta qcatcccaqa actqqtcqaq 3300 gtggtctgcg ttgctgtagg tgctagagag caaccaccgc cttccactgt tggcagatct 3360 3420 agcatctacg tgattatcag aagcgacaac aggctctatg ttggacagac ggacgatctt ctggggcgct tgaacgccca cagatcgaag gaaggcatgc gggacgctac ggtattatac 3480 gtcttggtcc ctggcaagag cgttgcctgc cagctggaaa cccttctcat aaaccagctc 3540 ccttcgaggg gcttcaagct catcaacaag gcagacggga agcacaggaa cttcggtata 3600 tetegaatet etggegagge agttgetaet ggaeggaaet ag 3642 <210> SEQ ID NO 5 <211> LENGTH: 3373 <212> TYPE: DNA <213> ORGANISM: Lycopersicon esculentum <400> SEQUENCE: 5 atgtattggg ttacggcaaa aaacgtcgtc gtttcagttc cccgttggcg ttcactgtcc 60 cttttcctcc gtccaccact tcgccggcgt ttcttatctt tctctccaca tactctgtgc 120 cgagagcaga tacgttgcgt gaaggagcgg aagttttttg ccacaacggc aaaaaaactc 180 aaacaaccaa aaagtattcc agaggaaaaa gactatgtta atattatgtg gtggaaagag 240 agaatggaat tettgagaaa geettettee getettetgg etaagagget tacatattgt 300 aacttqctqq qtqtqqatcc qaqtttqaqa aatqqaaqtc ttaaaqaqqq aacacttaac 360 toggagatgt tgoagttoaa gtoaaaattt coacgtgaag ttttgototg tagagtaggt 420 gatttttatg aagctattgg attcgatgct tgtattcttg tggaatatgc tggtttaaat 480 ccatttggtg gcctgcactc agatagtata ccaaaagctg gttgtccagt tgtgaatcta 540 agacagacgc ttgatgatct cacacgtaat ggtttctctg tgtgcgtcgt ggaggaagtt 600 cagggtccaa ctcaagctcg tgctcgtaag agtcgattta tatcagggca tgcacatcca 660 ggcagtccct atgtttttgg ccttgttgga gatgatcaag atcttgattt tccagaacca 720 atgcctgttg ttggaatatc ccgttcagcg aaggggtatt gcattatctc tgtttacgag 780

actatgaaga	cttactctgt	ggaagatggc	ctaactgaag	aagccgtagt	caccaaactt	840	
cgtacttgtc	gatgccatca	tttttttg	cataattcat	tgaagaacaa	ttcctcagga	900	
acatcgcgtt	ggggagagtt	tggtgaaggt	ggacttttgt	ggggagaatg	taatgctaga	960	
cagcaggaat	ggttggatgg	caatcctatc	gatgagettt	tgttcaaggt	aaaagagctt	1020	
tatggtctca	atgatgacat	tccattcaga	aatgtcactg	ttgtttcaga	aaataggccc	1080	
cgtcctttac	accttggaac	tgccacacaa	attggtgcta	ttccaaccga	agggattcca	1140	
tgtttgttaa	aggtgttgct	tcctcctcat	tgcagtggtc	taccagtcct	gtatattagg	1200	
gatettett	taaatccacc	agcctatgag	atttcttcag	acattcaaga	ggcatgcaga	1260	
cttatgatga	gtgtcacatg	ttcaattcct	gattttacct	gtatttcatc	tgcaaagctg	1320	
gtcaagctgc	ttgagttgag	ggaggcaaat	cacgttgagt	tctgcaaaat	aaagagcatg	1380	
gtcgaagaga	tactgcagtt	gtatagaaat	tcagagette	gtgctattgt	agagttactg	1440	
atggatccta	cttgggtggc	aactgggttg	aaagttgatt	ttgatacact	agtaaatgaa	1500	
tgtggaaaga	tttcttgtag	aatcagtgaa	ataatatccg	tacatggtga	aaatgatcaa	1560	
aagattagtt	cctatcctat	catcccaaat	gatttctttg	aagatatgga	gttgttgtgg	1620	
aaaggccgtg	tcaagaggat	ccatttggag	gaagcatatg	cagaagtaga	aaaggctgcg	1680	
gatgctttat	ctttagccat	aacagaagat	ttcctaccta	ttatttcaag	aataagggcc	1740	
acgatggccc	cacttggagg	aactaaaggg	gagattttgt	atgcccgtga	gcatggagct	1800	
gtatggttta	agggaaagag	atttgtacca	actgtttggg	ctggaaccgc	tggagaagaa	1860	
caaattaagc	aactcagacc	tgctctagat	tcaaagggga	agaaggttgg	agaagaatgg	1920	
ttcactacaa	tgagggtgga	agatgcaata	gctaggtatc	acgaggcaag	tgctaaggca	1980	
aagtcaaggg	tcttggaatt	gctaagggga	ctttcttctg	aattactatc	taagatcaat	2040	
atccttatct	ttgcatctgt	cttgaatgtg	atagcaaaat	cattattttc	tcatgtgagt	2100	
gaaggaagaa	gaagaaattg	gattttccca	acaatcacac	aatttaacaa	atgtcaggac	2160	
acagaggcac	ttaatggaac	tgatggaatg	aagataattg	gtctatctcc	ttattggttt	2220	
gatgcagcac	gagggactgg	tgtacagaat	acagtagata	tgcagtccat	gtttctttta	2280	
acaggtccaa	atggtggggg	caaatcaagc	ttgctgcgtt	cgttgtgtgc	agctgcattg	2340	
ctaggaatgt	gtgggttcat	ggttccagct	gaatcagctg	tcattcctca	ttttgactca	2400	
attatgctgc	atatgaaatc	atatgatagt	cctgttgatg	gaaaaagttc	atttcagatt	2460	
gaaatgtctg	aaattcggtc	tctgattact	ggtgccactt	caagaagtct	tgtacttata	2520	
gatgaaatat	gtcgaggaac	agaaacagca	aaagggacat	gtattgctgg	aagtgtcata	2580	
gaaaccctgg	acgaaattgg	ctgtttggga	attgtatcaa	cccacttgca	tggaatattt	2640	
gatttacccc	tgaaaatcaa	gaagaccgtg	tataaagcaa	tgggagctga	atatgttgac	2700	
ggtcaaccaa	taccaacttg	gaaactcatt	gatgggatct	gtaaagagag	tctagcattt	2760	
gaaacagctc	agagagaagg	aattccagaa	atattaatcc	aaagagcaga	agaattgtat	2820	
aattcagctt	acgggaatca	gataccaagg	aagatagacc	aaataagacc	tctttgttca	2880	
gatattgacc	tcaatagcac	agataacagt	tctgaccaat	taaatggtac	aagacaaata	2940	
gctttggatt	ctagcacaaa	gttaatgcat	cgaatgggaa	tttcaagcaa	gaaacttgaa	3000	
gatgctatct	gtettatetg	tgagaagaag	ttaattgagc	tgtataaaat	gaaaaatccg	3060	
-	5			-	5		

tcagaaatgc caatggtgaa ttgcgttctt attgctgcca gggaacagcc ggctccatca	3120
acaattggtg cttcaagtgt ctatataatg ctaagacctg acaaaaagtt gtatgttgga	3180
cagactgatg atcttgaggg cagagtacgt gctcatcgct tgaaggaggg aatggaaaac	3240
gcgtcattcc tatatttctt agtctctggc aagagcatcg cctgccaatt ggaaactctt	3300
ctaataaatc aactteetaa teatggtttt eagetaacaa aegttgetga tggtaageat	3360
cgtaattttg gca	3373
<210> SEQ ID NO 6 <211> LENGTH: 3180 <212> TYPE: DNA <213> ORGANISM: Sorghum bicolor	
<400> SEQUENCE: 6	
atgeaceggg tgetegtgag etegetegtg geegeeaege egeggtgget ecceetegee	60
gactecatec teeggegeeg eegeeegege tgeteteete tteeeatget getattegae	120
cggagggctt ggtccaagcc aaggaaggtc tcacgaggca tctcagtggc gtctaggaaa	180
gctaacaaac agggagaata ttgtgatgaa agcatgctat cgcatatcat gtggtggaaa	240
gagaaaatgg agaagtgcag aaaaccatca tccgtacaat tgactcagag gcttgtgtat	300
tcaaatatat tagggttgga tccaaatcta agaaatggaa gcttgaaaga tggaaccctg	360
aacatggaga ttttgctatt taaatcaaaa tttcctcgtg aggttctact ttgcagagta	420
ggagacttet atgaagetat tggttttgat geetgtatte tegtagagea tgeaggetta	480
aatccttttg gaggtttgcg ttctgacagt atccctaaag ctgggtgtcc agtcgtgaat	540
ttacggcaga cattggatga tttgactcga tgtggttatt ctgtgtgcat agttgaggaa	600
attcaaggcc caacacaagc ccgttcccgg aaaagtcgat ttatttctgg gcatgcccat	660
cctggtagtc cttatgtatt tggtcttgct gaagtagacc atgatgtaga gttccctgat	720
ccgatgcctg ttgttgggat ttcacattct gcaaaaggtt attgcttgat atctgtgcta	780
gagacaatga aaacttattc agctgaggag ggcttaacag aagaggctat tgttactaag	840
ctccgcatat gtcgttatca tcatctatac cttcacaatt ctttgaagaa taattcttca	900
gggacatcac gctggggtga attcggtgaa ggagggctct tgtgggggaga gtgcagtggg	960
aagteetttg agtggtttga tggtttacet attgaagaae ttttatgeaa ggtaegggaa	1020
atatatggcc ttgatgagaa aactgttttt cgcaatgtca ccgtctcatt ggaaggcagg	1080
ccccaacctc tttatcttgg aactgctact caaattggag tcataccaac tgagggaata	1140
ccgagtttgc taaaaatggc actcccttca agttgtggcg ggcttccatc aatgtatatt	1200
	1200
agagatette ttettaatee teeateattt gatgttgegg cageggteea agaggettge	
aggettatgg ggageataae ttgttetgtt eetgaattta ettgeatate aettgtgaag	1320
ctacttgagt ctaaagaggt caatcacatt gaattttgta gaataaaaaa tgtccttgat	1380
gagattatgc tcatgaacag gaatgctgag ctttctgcaa tcctgaacaa attgctggta	1440
cctggttctg tggctactgg tttgaaagtt gaagctgata tgctagtcat tgaagatttt	1500
atgccaatta tttcaagggt gaaatctgta gtgtcctcaa atggaggttc gaaaggagaa	1560
atctgttatg caaaagaaca tgaagctgtt tggtttaaag gaaagcgatt cacaccaact	1620
gtatgggcta acacacctgg tgagcagcaa ataaaacaac tgaagcctgc aattgattcg	1680

aaaggcagaa	aggttgggga	ggaatggttt	acaacaagca	aagttgagaa	tgctttagcc	1740
aggtaccatg	aagcttgtga	taatgcaaga	aataaagttg	ttgagctgtt	gagagggctt	1800
tcaagtgaat	tgcaggacaa	aattaacata	cttgtctttt	gctcaacact	gctcatcatt	1860
gcaaaagcac	tttttggtca	tgttagtgag	gctcggagaa	gaggctggat	gcttcctact	1920
atatttccct	tgtcaaagga	ctgtgttgca	gaggaaagtt	caaatgcaat	ggatttagta	1980
ggactettte	cttactggct	tgatgttaat	caaggaaatg	caatattgaa	tgatgtccac	2040
atgcactctt	tatttgttct	tactggtcca	aatggtggtg	gtaaatctag	tatgttgcga	2100
tcagtctgtg	cagctgcgct	gcttggaata	tgtggcctga	tggtaccttc	aacttcagct	2160
gtaateeege	attttgattc	cattatgctg	catatgaaag	cctacgatag	cccagccgat	2220
gggaaaagtt	catttcagat	tgaaatgtcg	gagatacgtg	ctttagtcag	ccgagctact	2280
gctaggagtc	ttgtcctgat	tgatgaaata	tgtaggggca	cagaaactgc	aaaaggaacc	2340
tgtattgctg	gtagcatcat	cgaaaggctg	gataatgttg	gctgcctagg	catcatatca	2400
actcacctgc	atgggatttt	tgacttgcct	ctctcactca	gcactactga	tttcaaagct	2460
atgggaactg	aagtggtcga	cgggtgcatt	catccaacat	ggaaactgat	ggatggcatc	2520
tgtagagaaa	gccttgcttt	tcaaacagcc	aggagggaag	gcatgcctga	gttcataatc	2580
agaagggctg	aggagctata	tttgactatg	agtacaaata	acaagcagac	cgcatcaatg	2640
gtccacaatg	agcctcgtaa	tgacagcccc	agtgtaaatg	gcttggttga	gaagcctgaa	2700
tatctgaaat	acagactaga	aattctgcct	ggtacctttg	agccgttgcg	gagggaagtt	2760
gagagtgctg	ttactatgat	atgcaagaaa	aaactgttgg	atctttacaa	taaaagtagc	2820
atcccagaac	tggttgaggt	ggtctgtgtt	gctgtaggtg	ctagagagca	accaccacct	2880
tccactgttg	gcaggtctag	catctatgtg	attatcagaa	gcgacaacaa	gctttatgtt	2940
ggacagacgg	atgatettet	ggggcgcctt	cacgcccaca	gatcgaagga	aggcatgcag	3000
gatgctacga	tattatacat	cttggttcct	ggcaagagcg	ttgcctgcca	gctggaaacc	3060
cttctcataa	atcagettee	ttcgaggggc	ttcaagctca	tcaacaaggc	agacggaaag	3120
cataggaact	tcggtatatc	tcgaatctct	ggagaggcaa	tcgccaccca	gctaaactaa	3180
<210> SEQ I <211> LENGT <212> TYPE: <213> ORGAN	TH: 3399 DNA	sativa				
<400> SEQUE	ENCE: 7					
atggccattc	agcggctgct	cgcgagctcg	ctcgtggccg	ccacgccgcg	gtggcttccc	60
gtcgccgccg	actcgtttct	ccggcgccgc	caccgccctc	gctgctcccc	gctccccgcg	120
ctgctattta	acaggaggtc	ctggtctaaa	ccaaggaaag	tctcacgaag	catttccatt	180
gtgtctagga	agatgaacaa	acaaggagat	ctctgtaatg	aaggcatgct	gccacatatt	240
ctgtggtgga	aagagaaaat	ggagaggtgc	aggaaaccat	catcaatgca	attgactcag	300
agacttgtgt	attcaaatat	tttaggattg	gatccaactt	taagaaatgg	aagcttgaag	360
gatggaagcc	tgaacacgga	aatgttgcaa	ttcaaatcga	agtttcctcg	tgaagttcta	420
ctttgcagag	tgggagattt	ctacgaggct	gttgggtttg	atgcatgtat	ccttgtggag	480
catgcaggct	taaatccttt	tggaggcttg	cgttctgata	gtattccaaa	agctggatgt	540

ccagtcatga	atttgcggca	gacattggat	gatttgactc	gatgtggtta	ctctgtgtgc	600	
atagttgaag	aaattcaagg	cccaacccaa	gctcgtgcta	ggaaaggccg	atttatttct	660	
ggccatgcac	atcctggtag	tccttatgta	tttggtcttg	ctgaagtaga	ccatgatgtt	720	
gagttccctg	atccaatgcc	tgtagttggg	atttcacgat	ctgcaaaagg	ctattgcctg	780	
atttctgtgc	tagagacaat	gaaaacatat	tcagctgagg	agggcttaac	agaggaagca	840	
gttgttacta	agettegeat	atgccgttat	catcatctat	accttcatag	ttctttgagg	900	
aacaattctt	caggcacatc	acgctgggga	gaatttggcg	aaggtgggct	attgtgggga	960	
gagtgcagtg	gaaaatcttt	tgagtggttt	gatggtaatc	ctattgaaga	actgttatgc	1020	
aaggtaaggg	aaatatatgg	gcttgaagag	aagactgttt	tccgtaatgt	cagtgtctca	1080	
ttggaaggga	ggcctcaacc	cttgtatctt	ggaacagcta	ctcaaattgg	ggtgatacca	1140	
actgagggaa	tacccagttt	gctaaaaatt	gttctccctc	caaactttgg	tggccttcca	1200	
tcattgtata	ttagagatct	tcttcttaac	cctccatctt	ttgatgttgc	atcatcagtt	1260	
caagaggctt	gcaggcttat	gggtagcata	acttgctcga	ttcctgaatt	tacatgcata	1320	
ccggcagcaa	agcttgtgaa	attactcgag	tcaaaagagg	ttaatcacat	cgaattttgt	1380	
agaataaaga	atgtcctcga	tgaggtgttg	ttcatgggta	gcaatgctga	gctttctgct	1440	
atcctgaata	aattgettga	teetgeegee	atagttactg	ggttcaaagt	tgaagccgat	1500	
atactagtga	atgaatgtag	ctttatttca	caacgtatag	ctgaagtaat	ctctttaggt	1560	
ggtgaaagtg	accaggcaat	aacttcatct	gaatatattc	cgaaagagtt	cttcaatgat	1620	
atggagtcat	cttggaaggg	acgtgtaaaa	agggtgcatg	ctgaagagga	gttctcaaat	1680	
gttgatatag	ctgctgaggc	actgtcaaca	gcggtcattg	aagattttct	gccaattatt	1740	
tcaagagtaa	aatctgtgat	gtcctcaaat	ggaagttcga	agggagaaat	cagttatgca	1800	
aaagagcatg	aatctgtttg	gtttaaaggg	aggcgattca	caccaaatgt	gtgggccaac	1860	
actcctggtg	aactacagat	aaagcaattg	aagcctgcaa	ttgactcaaa	aggtagaaag	1920	
gtcggagaag	aatggttcac	cactatcaaa	gttgagaatg	ctttaaccag	gtaccatgaa	1980	
gcttgtgata	atgcaaaacg	taaagttett	gagttgttga	gaggactttc	aagtgaattg	2040	
caggacaaga	ttaatgtcct	tgtcttttgc	tcaacgatgc	tcatcataac	aaaagcactt	2100	
tttggtcatg	ttagtgaagg	acgaagaagg	ggttgggtgc	ttcctactat	atctcccttg	2160	
tgtaaggata	atgttacaga	ggaaatctca	agtgaaatgg	aattgtcagg	aacttttcct	2220	
tactggcttg	atactaacca	agggaatgca	atactgaatg	atgtccatat	gcactctttg	2280	
tttattctta	ctggtccaaa	cggtggtggt	aaatccagta	tgctgagatc	agtctgtgct	2340	
gctgcattac	ttggaatatg	tggcctgatg	gtgccagctg	cttcagctgt	catcccacat	2400	
ttcgattcca	tcatgctgca	tatgaaagca	tatgatagcc	cagctgatgg	taaaagttcg	2460	
tttcagattg	aaatgtcaga	gatacgatct	ttagtctgcc	gagctacagc	taggagtett	2520	
gttctaattg	atgaaatatg	taggggcaca	gaaacagcaa	aaggaacatg	tatagctggt	2580	
agcatcattg	aaagactcga	taatgttggc	tgcataggca	tcatatcaac	tcatttgcat	2640	
ggcatttttg	accttccact	gtcactccac	aatactgatt	tcaaagctat	gggaaccgaa	2700	
atcatcgata	ggtgcattca	gccaacatgg	aaattaatgg	atggcatctg	tagagagagt	2760	
				tgataattag		2820	
J	5 5	_ 0 00-		- 5			

gaactatatt tggctatgag cacaaacagc aagcagacat catcagctgt ccaccatgaa	2880
atatecatag ecaactetae tgtaaatage ttggttgaga ageetaatta eetgagaaat	2940
ggactagagc ttcaatctgg ttccttcgga ttactaagaa aagaaattga gagtgttgtt	3000
accacaatat gcaagaagaa actgttggat ctctacaaca aaaggagcat ctcagaactg	3060
attgaggtgg tetgtgttge tgtgggtget agggageaae eeeeette aaetgttgge	3120
aggtccagca tttatgtaat tatcagacgt gacagcaagc tctatattgg acagacggat	3180
gatettgtgg gtegaettag tgeteacaga tegaaggaag gtatgeagga tgeeacgata	3240
ttatatattt tggtacctgg gaagagcatt gcatgccaac tggaaactct tctcataaat	3300
cagctacctt tgaaaggttt caagctcatc aacaaggcag atggcaagca tcgaaatttc	3360
ggtatatete ttgteecagg agaggeaatt geegeatag	3399
<210> SEQ ID NO 8 <211> LENGTH: 3381 <212> TYPE: DNA <213> ORGANISM: Brachypodium distachyon	
<400> SEQUENCE: 8	<u> </u>
atgeagegge ttetggegag caegategtg geogecaege egegttgget ecceetegee	60
gactetateg teeggegeeg eegeeegege egtteeeege teeeegtet getatteeae	120
agatcattgt acaaaccaag gaaggtttca cgaggcatta caatggtgtc taataaggtg	180
aacaaacagg gagatetetg caatgaagge atgetgteac atattatgtg gtggaaagag	240 300
aaaatggaga gotgoaggaa accatoatot gtgoagttga otoagagaot tgtgtactot	300
aatatattag ggttggatoc aactttaagg aatggaagot taaaagatgg aacoctgaac	420
atggagatgt tacaatttaa atcaaagttt ccacgtgagg tcctactttg cagagtagga	420
gatttetatg aageeattgg gtttgatgee tgeattettg tagageatge aggeetaaat	540
cggcaaacat tggatgattt gactcggtct ggttattctg tgtgcatagt tgaggaaatt	600
caaggeecaa etcaageecg tgeteggaaa ggtegattta tetetggeea tgegeateet	660
ggcagtcott atgtatttgg tottgctgaa gtagatcatg atcttgagtt toctgaccca	720
atgeetgtag ttgggattte acgetetgea aaaggetatt gettgattte tgtgetagag	780
acgatgaaaa cttattcagc tgaggagggc ctaacagaag aagctgtagt gactaagctg	840
cgcatatgcc gttatcatca tctatacctt cacagttctt tgaggaataa ttcttcaggg	900
acatcacgct ggggggaatt cggagaggga ggactcttgt ggggagagtg cagtggaaag	960
tgttttgaat ggtttgatgg ttctcctatt gaggaacttt tatgcaaggt aagggagata	1020
tatgggetgg atgagaaaac taattteege aatgteactg teteattgga agggaggeet	1080
caacctttat atcttggaac tgctactcaa attggagtga tacaaacgga gggaattccc	1140
agtttactaa aaatgctact ccctccaaac tatggcgggc ttccatcaat gtatatcaga	1200
gatettette ttaateetee atettttgat gtegegtetg caatteagga ggettgeagg	1260
cttatgggca gcataacttg ttcgattcct gaatttactt gcataccatc agcgaagctt	1320
gtgaaattac tcgagtcaaa agaggttaat cacattgaat tttgtagaat aaagaatgtc	1380
cttgatgaca ttatattaat gaatggaaac actgagcttt ctgctatcat ggacaaattg	1440

-continued

ctcgaacctg cttcggtggt tactggtttg aaagttgatg ctgatatact aattagagaa	1500
tgtagcetta teteacaaeg tataggtgaa gteatetett taggtggggga aagegateag	1560
gcaataactt catcggaata tattcccaag gagttcttta atgatatgga gtcatcttgg	1620
aaggggcgtg tgaaaagggt tcatgctgaa gaagagttca caaatgtcga tgtagctgct	1680
gaagcattat caaccgcggt aactgaagat tttctgccaa ttattgtaag agttaaatct	1740
gtgatatett cacatggagg ttetaaaggg gaaatetett atgeaaaaga acaegaaget	1800
gtttggttta aagggaagcg attcacacca aatgtctggg cgaacacacc tggtgaacaa	1860
cagataaaac aactaaagcc tgcgattgat tcaaaaggta gaaaagttgg ggaggaatgg	1920
tttacaacaa tcaaagttga gaatgcttta gccaggtatc atgaagcttg tgatagtgca	1980
aaaggcaaag ttcttgagct gttgagaggt ctttcaagtg aattgcagga caagattaat	2040
atacttgtct tctgctcgac gctgctcatc atagcaaaag cactttttgg tcatgttagc	2100
gagggtetta gaaggggttg ggtgetteet gecatatete eestataa ggaetatagt	2160
actgaagaag gctcaagtga aatggattta ttgagactct ttccttactg gcttgacagt	2220
aatcaaggga atgcaatact gaatgatgtc aatatgcact ctttgtttat tctgactggc	2280
ccaaatggtg gaggtaaatc cagtatgttg cgatcagtct gtgcagctgc attgcttgga	2340
atatgtggtc tgatggtgcc agctgcttca gctgtcatcc cacactttga ttccatcatg	2400
ctgcatatga aggcctatga tagcccagct gatgggaaaa gttcgtttca gattgaaatg	2460
tcagagatcc gatctttagt cagccgtgct actggtagga gtcttgttct cattgatgaa	2520
atatgtaggg gcacagaaac tgcaaaagga acttgtatag ctggtagcat catcgaaagg	2580
ctcgacgatg ttggctgcct aggcatcata tcaacccatt tgcatggcat ttttgacttg	2640
cctctgtcac tcggcaatac tgatttcaaa gctatgggaa cagaagttgt caatgggtgc	2700
attcagccaa catggagatt aatggatggt atctgtagag aaagccttgc ttttcaaaca	2760
gcaaggaagg aaggtatgcc tgacttgata attaaaagag cagaggagct atacagtact	2820
atgggcagaa gcaagacgtc atcaacagtc caccatggtc catccgttgc taagtctaaa	2880
gcaagtggat tggttgatat gcctgatggt ctgggaaatg gattagaact tccatctggt	2940
gcttttgcac tgctgcgaaa ggatgtcgaa ataattgtga ccgcaatatg caaggataaa	3000
ttgttggatc tctacaacaa aagaagcatc tcagagctgg ttgaggtggt ttgtgttact	3060
gtaggtgcta gggagcaacc gccaccttca actgttggca ggtccagcat ctacatagtt	3120
atcaggcgtg acaacaagct ctatgttgga cagacggatg atcttgttgg ccgtcttgct	3180
gttcatagat ccaaggaagg tatgcagggt gccacaatat tatatatcgt ggttcctggc	3240
aagagcgttg cgtgccagct ggagacactt ctcataaacc agcttccctc gaaaggtttt	3300
aageteaega acaaggeaga tggeaageat eggaaetteg geatgtetgt tatetetgga	3360
gaagccattg ctgcacactg a	3381
<210> SEO ID NO 9	

<210> SEQ ID NO 9 <211> LENGTH: 3520 <212> TYPE: DNA <213> ORGANISM: Vitis vinifera

<400> SEQUENCE: 9

atgtactggc tgtcaaccaa aaacgtcgtc gtttcattcc ctcgattcta ctctctcgct 60

	100
cttcttctcc gttcccctgc ctgcaaatac acttcatttc gttcttctac acttctactc	120
caacagtttg agaagagccg atgtctcaac gaaaggaggg ttttgaaagg agctggaaga	180
atgacaaaaa atgttatagg attgcaaaat gagctagatg aaaaggatct ttctcacata	240
atgtggtgga aggagaggat gcaaatgtgt aaaaagccgt ccactgtcca ccttgttaaa	300
aggettatat atteeaattt getaggagtg gateetaaet tgaaaaatgg gaatetaaaa	360
gaaggaacgc tgaactggga gatgttgcag ttcaagtcaa agtttcctcg tgaagtttta	420
ctctgcagag taggggattt ttatgaagcc atcggaattg atgcttgtat tcttgttgaa	480
tatgetggtt tgaateettt tggtggtttg egeteagaea gtataceaag agetggetge	540
ccagtcatga atctacgaca aactttggat gacctgacac gtagcgggta ttcagtttgc	600
atagtggagg aagttcaggg tccaactcaa gctcgttctc gtaaaggtcg ttttatctct	660
gggcatgcgc atccgggtag tccttatgta tttggacttg ttggggttga tcatgatctt	720
gattttccag aaccaatgcc tgtagttgga atttctcgtt ctgcgaaggg ttattctata	780
attttagtcc ttgagactat gaagacgttt tcagtagagg atggtctgac agaagaggct	840
ttagttacca agettegeae ttgteactae cateatttat tgetgeatae atetetgaga	900
cgcaactcct caggtacttg tcgttgggga gaatttggtg agggaggact attatgggga	960
gaatgtagtg ctagacactt tgaatggttt gaaggggatc ctgtatctca acttttgttt	1020
aaggtgaagg agctctatgg ttttgatgat caagttacat ttagaaatgt cactgtgtct	1080
tcagagaaaa gaccccgttc tttacacctt ggcacagcta cacaaattgg tgccatacca	1140
acagagggca taccgtgttt gttaaaggtg ttgcttccat caaattgcac tggtctacct	1200
cttttgtatg ttagagatct tcttctcaac cctcctgctt atgagattgc atccataatt	1260
caagcaacat gcagactcat gaacaatgta acgtgctcga ttcctgagtt tacttgtgtt	1320
tcccctgcaa agcttgtgaa gctacttgag cttagggagg ctaatcatat tgagttctgc	1380
agaataaaaa gtgtacttga tgaaatattg cagatgcata gaaactctga tcttaacaaa	1440
atccttaaat tattgatgga tcctacctgg gtggcaactg gattgaagat tgactttgac	1500
acattggtga acgaatgtga atggatttca gctagaattg gtaaaatgat ctttcttgat	1560
ggtgaaaatg atcaaaagat aagttaccat cctatcattc caaatgactt ttttgaggac	1620
atggaatctc cttggaaggg tcgtgtgaag aggatccatg tagaagaagc atttgctgaa	1680
gtggaaagag cagetgagge attatettta getateteeg aagattttet acetattatt	1740
tcaagaataa aagctaccac agccccactt ggaggtccaa aaggagaagt tgtatatgct	1800
cgagagcatg aagctgtttg gttcaaggga aaacgttttg caccagttgc atgggcaggt	1860
actccagggg aagaacaaat taagcagctt agacctgcta tagattcaaa aggtagaaag	1920
gttggattgg aatggtttac cacagtgaag gtggaggatg cactaacaag gtaccatgag	1980
gctggggaca aggcaaaagc aagggtcttg gaattgttga ggggactttc tgcggagtta	2040
caaactaaaa ttaacatcct tatctttgct tccatgttgc ttgtcattgc aaaggcatta	2100
tttgctcatg tgagtgaagg gagaagaagg aaatgggttt tcccctctct tgtagagttg	2160
	2220
cataggteta aggacatgga acetetggat ggagetaatt ggatgaagat aaetggttta	
tcaccatatt ggttggacgt ggcacaaggc agtgctgtgc ataatacagt tgatatgaaa	2280
tcattgtttc ttttgacagg acctaatggg ggtggtaaat caagtttgct tcgatcaatt	2340

-continued

tgtgcagccg cattacttgg aatatgtgga tttatggtgc ctgcagaatc ggccttgatt 2400 cctcattttg attctattat gcttcacatg aaatcttatg atagcccagc tgatggaaaa 2460 agttcatttc agattgaaat gtcagagatg cgatccataa tcactggagc cacttcaaga 2520 agcctggtgc tgatagatga aatctgccga ggaacagaaa cagcaaaggg gacatgtatt 2580 gctggtagca tagttgaaac tcttgataag attggttgtc tgggtattgt atccactcac 2640 ttgcatggta tatttacctt gggactgaat actaagaatg ctatttgtaa agcaatggga 2700 actgaatatg ttgatggcaa aacaaaaccg acctggaagt tgatagatgg aatctgtaga 2760 gaaagcettg cetttgaaac ageteagaag gagggaatte etgaaacaat tateegaaga 2820 gcagaagagc tgtatctttc aatccattca aaagacttaa ttacaggggg aactatttgt 2880 2940 cctaaaattg agtcaacaaa tgaaatggaa gtcttacata agaaagttga gagtgcagtc accattqttt qccaaaaqaa qctqaaqqaq ctctataaqc aqaaaaacac qtcaaaactt 3000 ccagagataa actgtgtggc cattttgcca ggggaacagc cgccgccatc aacaattggt 3060 gcttcaagtg tgtatgtgtt gtttagcact gataagaaac tttatgttgg agagacagat 3120 gatettgaag geagagteeg tgegeatega teaaaggaag gaatgeagaa ggeeteatte 3180 ctttattttg tggtcccagg gaagagettg gcatgccaac tcgaaacget teteatcaac 3240 cageteectg tecaggggtt ceaactggte aatagagetg atggtaaaca tegaaatttt 3300 ggcacattgg atcactccgt ggaagttgtg accttgcatc aatgageetg egeteettge 3360 cacccatttt gtagaatggt tccatctttg aaatatgtac ttgaatgaca aaaaccagat 3420 gaaagtggct gcagcaattt tggttttttg atgtacgttg ctccacttgc attagtatta 3480 tctacctgat gaaatatgca ttgatattgc ttgctctaca 3520 <210> SEQ ID NO 10 <211> LENGTH: 3615 <212> TYPE: DNA <213> ORGANISM: Cucumis sativus <400> SEQUENCE: 10 atggaaatat ccatctatgt cgatgtggca ttgtggcggg aagtatcgga aaccaagggt 60 tttctgttcc ggcgacgacg agttacaaac accctcctca tttcaaacca aaacgcttta 120 aaacttccaa tcacaacaag attgaagctc acaaaccatc catttttatc caccgccatg 180 tactgggcgg caacacgaac cgttgtttct gcttcccggt ggcgttttct ggctcttttg 240 attegettee etcegegtaa etteacetea gttaeteatt egeeggeatt tatagaaagg 300 caacagettg aaaagttgca etgttggaaa agcagaaaag gttcaagagg aagcatcaaa 360 gctgctaaga agtttaagga taataatatt ctccaagaca ataagtttct ttctcacatt 420 ttatggtgga aagagacggt ggaatcatgc aagaagccgt catctgtcca gctggttaag 480 aggettgact tttccaactt getaggttta gatacaaace tgaaaaatgg gagtettaaa 540 gaaggaactc ttaactgtga gattctacag ttcaaggcaa agtttcctcg agaagttttg 600 ctctgtagag ttggagattt ttatgaagca attggaatag atgcttgcat acttgtggaa 660 tatgctggtt taaatccttt tggaggtcag cgtatggata gtattccaaa agctggttgc 720 cccgttgtga atcttcgtca aactttggat gatctgacac gcaatgggtt ctcagtgtgc 780 atagtggaag aagttcaggg cccaattcaa gctcgttctc gcaaaggacg ttttatatct 840

gggcatgcac	acccaggcag	tccctatgtt	tttgggcttg	tcggggttga	tcacgatctt	900	
gactttccag	aaccgatgcc	tgtgattgga	atatctcgat	ccgcaagggg	ctattgcatg	960	
agcettgtea	tagagaccat	gaagacatat	tcatcagagg	atggtttgac	agaagaggcc	1020	
ttagttacta	aactgcgcac	ttgtcaatac	catcatttat	ttetteacae	gtcattaagg	1080	
aacaactcct	caggcacttg	ccgctggggt	gaatttggtg	agggtggccg	gctatggggg	1140	
gaatgtaatc	ccagacattt	tgagtggttc	gatggaaagc	ctcttgataa	tcttatttct	1200	
aaggttaaag	agctttatgg	tcttgatgat	gaagttacat	ttagaaatgt	tacaatatcg	1260	
tcagaaaata	ggccacatcc	gttaactcta	ggaactgcaa	cacagattgg	tgccatacca	1320	
acagagggaa	taccttgttt	gctgaaggtt	ttgcttccat	ccaattgtgc	tggcetteet	1380	
gcattgtata	tgagggatct	tcttctcaat	cctcctgctt	atgagactgc	atcgactatt	1440	
caagctatat	gcaggcttat	gagcaatgtc	acatgtgcaa	ttccagactt	cacttgcttt	1500	
cccccagcca	agcttgtgaa	gttattggaa	acgagggagg	cgaatcatat	tgaattctgt	1560	
agaatgaaga	atgtacttga	cgaaatatta	caaatgcaca	aaaattgcaa	gctaaacaat	1620	
atcctgaaat	tgctgatgga	tcctgcatct	gtggcaactg	ggttgaaaat	tgactatgat	1680	
acatttgtca	acgaatgtga	atgggcttcc	agtagagttg	atgaaatgat	ttttcttggt	1740	
agtgaaagtg	aaagtgatca	gaaaatcagt	tcttatccta	ttattcctaa	tggtttttc	1800	
gaggacatgg	aattttcttg	gaaaggtcgt	gtgaagagga	ttcacattga	agaatcttgt	1860	
acagaagttg	aacgggcagc	tgaagcactc	tcccttgcag	ttactgaaga	ttttgtccca	1920	
atcatttcta	gaatcagggc	tactaatgca	ccactaggag	gtccaaaggg	agaaatatta	1980	
tatgctcggg	accatcaatc	tgtctggttc	aaaggaaaac	ggtttgcacc	atctgtatgg	2040	
gctggaagcc	ctggagaagc	agaaattaaa	caactgaaac	ctgctcttga	ttcaaaggga	2100	
aaaaagttg	gggaggagtg	gtttaccacg	aagaaggtgg	aggattettt	aacaaggtac	2160	
caagaggcca	ataccaaagc	aaaagcaaaa	gtagtagatc	tgctgaggga	actttcttct	2220	
gaattgttag	ctaaaattaa	cgtcctaata	tttgcttcca	tgctactcat	aattgccaag	2280	
gcgttatttg	ctcatgtgag	tgaagggagg	aggaggaaat	gggtttttcc	caccettget	2340	
gcacccagtg	ataggtccaa	ggggaaagtt	gcgatgaagc	tggttggtct	atctccctat	2400	
tggtttgatg	ttgtcgaagg	caatgctgtg	cagaatacta	ttgagatgga	atcattattt	2460	
cttttgactg	gtccaaatgg	gggtggaaaa	tctagtttgc	ttcgatcgat	ttgtgctgct	2520	
actttgcttg	ggatatgtgg	atttatggta	ccggcagagt	ccgccctgat	tccccacttc	2580	
gactcaatta	tgcttcatat	gaaatctttt	gatagtcctg	ctgatggaaa	aagttctttt	2640	
caggtggaaa	tgtcagagat	gagatccatt	gtcaatagag	taacggagag	aagtettgta	2700	
cttatcgatg	aaatctgtcg	tggaacagaa	acagcaaaag	gaacttgtat	tgccgggagc	2760	
attattgaag	ctcttgataa	agcaggttgt	cttggcattg	tctccactca	cttgcatgga	2820	
atatttgatt	tgcctttaga	tacccaaaac	attgtgtaca	aagcaatggg	aactgtttct	2880	
gcggaaggac	gcacggttcc	cacttggaag	ttgattagtg	gaatatgtcg	agagagcctt	2940	
gcctttgaaa	cagcaaagaa	tgaaggaatc	tctgaagcta	taattcaaag	ggctgaagat	3000	
ttgtatctct	caaattatgc	taaagaaggg	atttcaggaa	aagagacgac	agatctgaac	3060	
tttttgttt	cttctcatcc	aagccttaat	ggtaatggca	ctggaaaatc	caatctcaag	3120	

	3180
gtottgtgga agaaacttga gagggotato acaaagatat gocaaaagaa gttgatagag	3240
tttcatagag ataaaaacac attgacacct gctgaaattc aatgtgttct aattgatgca	3300
agagagaagc cacctccatc aacaataggt gcttcgagcg tatatgtgat tcttagaccg	3360
gatggcaaat tctatgttgg acagactgat gatctggatg gtagggtcca atcacatcgt	3420
ttaaaggaag gaatgoggga tgotgoatto otttatotta tggtgootgg gaagagotta	3480
gcttgccaac ttgaaactct tctcatcaat cgacttcctg atcacgggtt ccagctaact	3540
aacgttgctg atggaaagca tcggaatttt ggcacagcca atctcttatc cgacaatgtg	3600
actgtttgct catga	3615
<210> SEQ ID NO 11 <211> LENGTH: 28 <212> TYPE: DNA <213> ORGANISM: Artificial <220> FEATURE: <223> OTHER INFORMATION: synthetic	
<400> SEQUENCE: 11	
cgcaggtatc acgaggcaag tgctaagg	28
<210> SEQ ID NO 12 <211> LENGTH: 54 <212> TYPE: DNA <213> ORGANISM: Artificial <220> FEATURE: <223> OTHER INFORMATION: synthetic	
<400> SEQUENCE: 12	
atecceaaac agecaattte gtecaggate eecaaacage caatttegte cagg	54
<210> SEQ ID NO 13 <211> LENGTH: 961 <212> TYPE: DNA <213> ORGANISM: Arabidopsis thaliana	
<400> SEQUENCE: 13	
gtacgcttct cttaaaaacc cagctctatt cgctgtttag ggttttgtgt aaaatctacg	60
atgettaeet gtaategatg gttaetegeg tatteacaaa ttetgatggt gtagtttgag	120
tttagctagt gtctttcccc taataatgct ttgttggtat taaccctagt gacactggtc	180
aagtcagatg cagatgagta cactagattt tacttgaatc gaggtttatg agatagttta	240
gttettette aaaetttgat caeceatgag gtagtttaet tteteetttg atggttgtaa	300
ccaatggagc tctcgaattt actaattctg atgtgtaatt ctgttaatag acctagaaat	360
gcattgtggg tgttgaatct ctcttgtttg caataagtga atgataatgg tggtctagtc	420
agatggagat gatacatttt attttgcttt atagttgggt gtatgagaat gcttagttct	480
tetgggagtg agtttageae atgattatat atgagatagt ttaetttagt tteeetett	540
atcattgtgg acctctcttg ttaacaaatc ctgaggctta attctgttat tagtgatagt	600
atetgaagaa gttagagttt agetgagtet taattatttt tttaeetega aatgetttgt	660
tggtaaccct cttgttagca agaactgagt gatacttgtc gagtcagatg cagatgatta	720
gatttagcac atgaaagtca ctcttatctc tttccttgta aagaaaatct ctgatttttc	780

acagaacagt taccgtgtgg cttcttgttt caacttctct tttagtctga ttgatctaat	840
acaagtggtc tctgctgtta atgtttggtt tggtttcctt tttctgccat catcttgttt	900
agaatgcaat tatcaatcaa ctcactgact ggtactatct acttgtgatg acttaatgca	960
g	961
<210> SEQ ID NO 14 <211> LENGTH: 660 <212> TYPE: DNA <213> ORGANISM: Gossypium hirsutum	
<400> SEQUENCE: 14	
ggcacgaggt tgctattgct gcaagggaac agccacctcc atcaactatc ggtgcttctt	60
gcgtatatgt catgttcaga cctgataaga aactatacat tggagagacg gatgatcttg	120
atggtcgaat tcgttcgcat cgttcaaagg acgggatgga aaatgcttct ttcctatatt	180
tcacagttcc agggaagagt attgctcgcc aactcgaaac tcttctaatc aaccaactct	240
taagtcaagg cttcccgatc gccaacttgg ctgacggtaa gcatcagaat tttggcacat	300
ccagtctctc atttgacggc ataaccgtag cctaacgagt taaaatgtat atcaatacgt	360
aatttatatc gaaattgaca tagaagtggc ggcagcaatt ttgcctttga tctcggttgc	420
tccacttgct ttgtacatgc atcacccttt taaccaaggg taaagttttc tagtcataat	480
ttaatagcat gtatctatta agtccatttt gaggtttata tgaatcaggt tttcatcatt	540
aattggttaa attetgttat tageteetet aetttaetaa agttgtagat ttagttetta	600
tactttaatt agattatttt tactctatac ttttcgaatg ataaaatttt agtcttcatt	660
<210> SEQ ID NO 15 <211> LENGTH: 28 <212> TYPE: DNA <213> ORGANISM: Artificial <220> FEATURE: <223> OTHER INFORMATION: synthetic <400> SEQUENCE: 15	
ggttgaggag cctgaatctc tgaagaac	28
<pre><210> SEQ ID NO 16 <211> LENGTH: 28 <212> TYPE: DNA <213> ORGANISM: Artificial <220> FEATURE: <223> OTHER INFORMATION: synthetic</pre>	
<400> SEQUENCE: 16	
ctcgccagag attcgagata taccgaag	28
<210> SEQ ID NO 17 <211> LENGTH: 27 <212> TYPE: DNA <213> ORGANISM: Artificial <220> FEATURE: <223> OTHER INFORMATION: synthetic	
<400> SEQUENCE: 17	
tttttaggaa ttattgagta ttattga	27

	-continued
<210> SEQ ID NO 18	
<211> LENGTH: 24	
<212> TYPE: DNA	
<213> ORGANISM: Artificial	
<220> FEATURE:	
<223> OTHER INFORMATION: synthetic	
<400> SEQUENCE: 18	
aaataaaaat catacccaca tccc	24
<210> SEQ ID NO 19	
<211> LENGTH: 26	
<212> TYPE: DNA	
<213> ORGANISM: Artificial	
<220> FEATURE:	
<223> OTHER INFORMATION: synthetic	
<400> SEQUENCE: 19	
tgttgaatta ttaagatatt taagat	26
<210> SEQ ID NO 20	
<211> LENGTH: 25	
<212> TYPE: DNA	
<213> ORGANISM: Artificial <220> FEATURE:	
<223> OTHER INFORMATION: synthetic	
<400> SEQUENCE: 20	
tcaaccaata aaaattacca tctac	25
	25
<210> SEQ ID NO 21	
<211> LENGTH: 30	
<212> TYPE: DNA	
<213> ORGANISM: Artificial	
<220> FEATURE:	
<223> OTHER INFORMATION: synthetic	
<400> SEQUENCE: 21	
taagtttttt ttaagagttt gtatttgtat	30
<210> SEQ ID NO 22	
<211> LENGTH: 25	
<212> TYPE: DNA <213> ORGANISM: Artificial	
<220> FEATURE:	
<223> OTHER INFORMATION: synthetic	
<400> SEQUENCE: 22	
taaaaataat caaaacctaa cttac	25
<210> SEQ ID NO 23	
<211> LENGTH: 25	
<212> TYPE: DNA	
<213> ORGANISM: Artificial	
<220> FEATURE:	
<223> OTHER INFORMATION: synthetic	
<400> SEQUENCE: 23	
attgtttatt aaatgttttt tagtt	25
<210> SEQ ID NO 24	
<211> LENGTH: 24	
<212> TYPE: DNA	
<213> ORGANISM: Artificial	

-concinued	
<pre><220> FEATURE: <223> OTHER INFORMATION: synthetic</pre>	
<400> SEQUENCE: 24	
ctaacaattc ccaaaaccct tatc	24
<210> SEQ ID NO 25 <211> LENGTH: 24	
<212> TYPE: DNA <213> ORGANISM: Artificial	
<pre><220> FEATURE: <223> OTHER INFORMATION: synthetic</pre>	
<400> SEQUENCE: 25	
-	24
gtgtactcat ctggatctgt attg	24
<210> SEQ ID NO 26 <211> LENGTH: 25	
<212> TYPE: DNA	
<213> ORGANISM: Artificial <220> FEATURE:	
<223> OTHER INFORMATION: synthetic	
<400> SEQUENCE: 26	
ggttgaggag cctgaatctc tgaac	25
<210> SEQ ID NO 27	
<211> LENGTH: 250 <212> TYPE: DNA	
<213> ORGANISM: Arabidopsis thaliana	
<400> SEQUENCE: 27	
cagtteecaa ageeettgte aaacategte caacaegtat caceaetega caacataaag	60
acagacggtt caactacacc gegetegege etcacettga aaateteate actetttage	120
aaacgcgaaa accccttatt aagtaacttt agtttccaat actcgaaacg cggcacgcgt	180
gcgagtatet egacetetaa etegtataeg agetgaggaa eatttagtaa acaataatet	240
gcatccttag	250
<210> SEQ ID NO 28	
<211> LENGTH: 234 <212> TYPE: DNA	
<213> ORGANISM: Arabidopsis thaliana	
<400> SEQUENCE: 28	
caatteecaa aaceettate aaacateate caacatat caecaetega caacataaaa	60
acaaacaatt caactacacc acactcacac ctcaccttaa aaatctcatc attctttaac	120
aaacacaaaa accccttatt aaataacttt aatttccaat actcaaaaca caacacacat	180
acaaatatet caacetetaa eteatataea aactaaaaaa eatttaataa acaa	234
<210> SEQ ID NO 29	
<211> LENGTH: 234 <212> TYPE: DNA	
<212> TYPE: DNA <213> ORGANISM: Arabidopsis thaliana	
<400> SEQUENCE: 29	
caatteecaa aaceettate aaacateate caacacatat caecaeteaa caacataaaa	60
acaaacaatt caactacacc acactcacac ctcaccttaa aaatctcatc actctttaac	120

aaacacaaaa accccttatt aaataacttt aatttccaat actcgaaaca cgacacacat	180
acaaatatet caacetetaa eteatataca aactaaaaaa catttaataa acaa	234
<210> SEQ ID NO 30 <211> LENGTH: 233 <212> TYPE: DNA <213> ORGANISM: Arabidopsis thaliana	
<400> SEQUENCE: 30	
caattoocaa aaccottato aaacatcato caacacatat caccaotcaa caacataaaa	60
acaaacaatt caactacacc acactcacac ctcaccttaa aaatctcatc actctttaac	120
aaacacaaaa accccttatt aaataacttt aatttccaat actcaaaaca caacacacat	180
acaaatatot caacototaa toatatacaa actaaaaaac atttaataaa caa	233
<210> SEQ ID NO 31 <211> LENGTH: 234 <212> TYPE: DNA <213> ORGANISM: Arabidopsis thaliana	
<400> SEQUENCE: 31	
caatteecaa aaceettate aaacateate caacacatat caceactega caacataaaa	60
acaaacaatt caactacacc acattcacac ctcaccttaa aaatctcatc actctttaac	120
aaacacaaaa accccttatt aaataacttt aatttccaat actcaaaaca caacacacat	180
acaaatatct caacctctaa ctcatataca aactaaaaaa catttaataa acaa	234
<210> SEQ ID NO 32 <211> LENGTH: 234 <212> TYPE: DNA <213> ORGANISM: Arabidopsis thaliana	
<400> SEQUENCE: 32	
caatteecag gaccettate aaacateate caacatat caceaeteaa caacataaaa	60
acaaacaatt caactacacc acactcacac ctcaccttaa aaatctcatc actctttaac	120
aaacacaaaa accccttatt aaataacttt aatttccaat actcaaaaca caacacacat	180
acaaatatet caacetetaa eteatataca aactaaaaaa catttaataa acaa	234
<210> SEQ ID NO 33 <211> LENGTH: 234 <212> TYPE: DNA <213> ORGANISM: Arabidopsis thaliana	
<400> SEQUENCE: 33	
caatteecaa aaceettate aaacateate caacatat caceaetega caacataaaa	60
acaaacaatt caactacacc acactcacac ctcaccttaa aaatctcatc actctttaac	120
aaacacaaaa accccttatt aaataacttt aatttccaat actcaaaaca caacacacat	180
acaaatatet caacetetaa eteatataca aaetaaaaaa eatttaataa acaa	234
<210> SEQ ID NO 34 <211> LENGTH: 234 <212> TYPE: DNA <213> ORGANISM: Arabidopsis thaliana <220> FEATURE:	

<220> FEATURE: <221> NAME/KEY: misc_feature

<222> LOCATION: (98)(98) <223> OTHER INFORMATION: n is a, c, g, or t	
<400> SEQUENCE: 34	
caatteecaa aaceettate aaacateate caacatat caceaeteaa caacataaaa	60
acaaacaatt caactacacc acactcacac ctcacctnaa aaatctcatc actctttaac	120
aaacacaaaa accccttatt aaataacttt aatttccaat actcaaaaca caacacacat	180
acaaatatct caacctctaa ctcatataca aactaaaaaa catttaataa acaa	234
<210> SEQ ID NO 35 <211> LENGTH: 234 <212> TYPE: DNA <213> ORGANISM: Arabidopsis thaliana	
<400> SEQUENCE: 35	
caatteecaa aaceettate aaacateate caacacatat caceaetega caacataaaa	60
acaaacaatt caactacacc acactcacac ctcaccttaa aaatctcatc actctttaac	120
aaacacgaaa accccttatt aaataacttt aatttccaat actcaaaaca caacacacat	180
acaaatatet caacetetaa eteatataea aactaaaaaa eatttaataa acaa	234
<210> SEQ ID NO 36 <211> LENGTH: 234 <212> TYPE: DNA <213> ORGANISM: Arabidopsis thaliana	
<400> SEQUENCE: 36	
caatteecaa aaceettate aaacateate caacacatat caecaetega caacataaaa	60
acaaacaatt caactacacc acactcacac ctcaccttaa aaatctcatc actctttaac	120
aaacacaaaa accccttatt aaataacttt aatttccaat actcaaaaca caacacacat	180
acaaatatct caacctctaa ctcatataca aactaaaaaa catttaataa acaa	234
<210> SEQ ID NO 37 <211> LENGTH: 234 <212> TYPE: DNA <213> ORGANISM: Arabidopsis thaliana	
<400> SEQUENCE: 37	
caatteecaa aaceettate aaacateate caacacatat caecaetega caacataaaa	60
acaaacaatt caactacacc acactcacac ctcaccttaa aaatctcatc actctttaac	120
aaacacaaaa accccttatt aaataacttt aatttccaat actcaaaaca caacacacat	180
acaaatatet caacetetaa eteatataea aactaaaaaa eatttaataa acaa	234
<210> SEQ ID NO 38 <211> LENGTH: 234 <212> TYPE: DNA <213> ORGANISM: Arabidopsis thaliana	
<400> SEQUENCE: 38	
caatteecaa aaceettate aaacateate caacacatat caceaetteaa caacataaaa	60
acaaacaatt caactacacc acactcacac ctcaccttaa aaatctcatc actctttaac	120
aaacacaaaa accccttatt aaataacttt aatttccaat actcaaaaca caacacacat	180
acaaatatct caacctctaa ctcatataca aactaaaaaa catttaataa acaa	234

<210> SEQ ID NO 39 <211> LENGTH: 234 <212> TYPE: DNA <213> ORGANISM: Arabidopsis thaliana <400> SEQUENCE: 39 caatteecaa aaceettate aaacateate caacacatat caceactega caacataaaa 60 acaaacaatt caactacacc acactcacac ctcaccttaa aaatctcatc actctttaac 120 aaacacaaaa accccttatt aaataacttt aatttccaat actcaaaaca caacacacat 180 acaaatatct caacctctaa ctcatataca aactaaaaaa catttaataa acaa 234 <210> SEQ ID NO 40 <211> LENGTH: 234 <212> TYPE: DNA <213> ORGANISM: Arabidopsis thaliana <400> SEOUENCE: 40 caatteecaa aaceettate aaacategte caacaegtat caecaetega caacataaaa 60 acaaacggtt caactacacc gcactcgcgc ctcaccttaa aaatctcatc gctctttaac 120 aaacacgaaa accccttatt aaataacttt aatttccaat actcgaaacg cgacacgcgt 180 acgaatatct cgacctctaa ctcgtatacg aactaaaaaa catttaataa acaa 234 <210> SEQ ID NO 41 <211> LENGTH: 234 <212> TYPE: DNA <213> ORGANISM: Arabidopsis thaliana <400> SEQUENCE: 41 caatteecaa aaceettate aaacategte caacaegtat caecaetega caacataaaa 60 acaaacgatt caactacacc gcactcgcgc ctcaccttaa aaatctcatc actctttaac 120 aaacgcggaa accccttatt aaataacttt aatttccaat actcaaaacg cgacacgcgt 180 acaaatatct cgacctctaa ctcatatacg aactaaaaaa catttaataa acaa 234 <210> SEQ ID NO 42 <211> LENGTH: 234 <212> TYPE: DNA <213> ORGANISM: Arabidopsis thaliana <400> SEQUENCE: 42 caatteecaa aaceettate aaacategte caacaegtat caecaetega caacataaaa 60 acaaacgatt caactacacc gcgctcgcgc ctcaccttaa aaatctcatc actctttaac 120 aaacqcgaaa accccttatt aaataactct aatttccaat actcqaaaca cgacacqcat 180 acgaatatct caacctctaa ctcgtatacg aactaaaaaa catttaataa acaa 234 <210> SEQ ID NO 43 <211> LENGTH: 234 <212> TYPE: DNA <213> ORGANISM: Arabidopsis thaliana <400> SEQUENCE: 43 caatteecaa aaceettate aaacategte caacaegtat caecaetega caacataaaa 60 acaaacgatt caactacacc gcgctcgcgc ctcaccttaa aaatctcatc actctttaac 120

aaacacgaaa accccttatt aaataacttt aatttccaat actcgaaacg cgacacgcgt	180
acgaatatct cgacctctaa ctcgtatacg aactaaaaaa catttaataa acaa	234
<210> SEQ ID NO 44 <211> LENGTH: 234 <212> TYPE: DNA <213> ORGANISM: Arabidopsis thaliana	
<400> SEQUENCE: 44	
caatteecaa aaccettate aaacategte caacacatat caceactega caacataaaa	60
acaaacgatt caactacacc gegetegege etcacettaa aaateteate actetttaae	120
aaacgcgaaa accccttatt aaataacttt aatttccaat actcgaaacg cgacacacgt	180
acgaatatct cgacctctaa ctcgtatacg aactaaaaaa catttaataa acaa	234
<210> SEQ ID NO 45 <211> LENGTH: 234 <212> TYPE: DNA <213> ORGANISM: Arabidopsis thaliana	
<400> SEQUENCE: 45	
caatteecaa aaceettate aaacategte caacaegtat caceaetega caacataaaa	60
acaaacaatt caactacacc gcgctcgcgc ctcaccttaa aaatctcatc actctttaac	120
aacgegaaa acceettatt aaataaettt aattteeaat aetegaaaca egacaegegt	180
ucgaatatet egaeetetaa etegtataeg aaetaaaaaa eatttaataa acaa	234
<210> SEQ ID NO 46 <211> LENGTH: 234 <212> TYPE: DNA <213> ORGANISM: Arabidopsis thaliana	
<400> SEQUENCE: 46	
caatteecaa aaccettate aaacategte caacaegtat caceaetega caacataaaa	60
acaaacgatt caactacacc gegetegege etcacettaa aaateteate aetetttaac	120
aaacgcgaaa accccttatt aaataacttt aatttccaat actcgaaacg cgacacacgt	180
acaaatatet egacetetaa etegtataeg aactaaaaaa eatttaataa acaa	234
<210> SEQ ID NO 47 <211> LENGTH: 234 <212> TYPE: DNA <213> ORGANISM: Arabidopsis thaliana	
<400> SEQUENCE: 47	
caatteecaa aaceettate aaacategte caacaegtat caceaetega caacataaaa	60
acaaacgatt caactacacc gegettgege etcaeettaa aaateteate aetetttaae	120
aaacgcgaaa accccttatt aaataacttt aatttccaat actcgaaacg cgacacgcgt	180
acgaatatct cgacctctaa ctcatatacg aactaaaaaa catttaataa acaa	234
<210> SEQ ID NO 48 <211> LENGTH: 234 <212> TYPE: DNA <213> ORGANISM: Arabidopsis thaliana	
AAAA GEOUENCE, AA	

caatteecaa	aacccttatc	aaacatcgtc	caacacgtat	caccactcga	caacataaaa	60
acaaacgatt	caactacacc	gcgctcgcgc	ctcaccttaa	aaatctcatc	actctttaac	120
aaacgcgaaa	accccttatt	aaataacttt	aatttccaat	actcgaaacg	cgacacgcgt	180
acgaatatct	cgacctctaa	ctcgtatacg	aactaaaaaa	catttaataa	acaa	234
<210> SEQ I <211> LENGT <212> TYPE: <213> ORGAN	"H: 234 DNA	dopsis thali	lana			
<400> SEQUE	INCE: 49					
caattcccaa	aacccttatc	aaacatcgtc	caacacatat	caccactcga	caacataaaa	60
acaaacgatt	caactacacc	gcgctcgcgc	ctcaccttaa	aaatctcatc	actctttgac	120
aaacacaaaa	accccttatt	aaataacttt	aatttccaat	actcaaaacg	cgacacgcgt	180
acgaatatct	caacctctaa	ctcgtatacg	aactaaaaaa	catttaataa	acaa	234
<210> SEQ I <211> LENGT <212> TYPE: <213> ORGAN	'H: 234 DNA	dopsis thali	lana			
<400> SEQUE	INCE: 50					
caatteecaa	aacccttatc	aaacatcgtc	caacacgtat	caccactcga	caacataaaa	60
acaaacgatt	caactacacc	gcactcgcgc	ctcaccttaa	aaatctcatc	actctttaac	120
aaacgcgaaa	accccttatt	aaataacttt	aatttccaat	actcgaaacg	cgacacgcgt	180
acgaatatct	cgacctctaa	ctcatataca	aactaaaaaa	catttaataa	acaa	234
	TH: 3369 DNA HISM: Brassi	ica rapa				
<400> SEQUE						
				ctagatggcg		60
		-		aaccctcccc		120
				atggaaagtc		180 240
			-	ctgatgttct catgtaagaa	-	300
				gtttggaccc		360
		-	_	tgcagtttaa		420
				aggctattgg		480
				gtettegtte		480 540
				tggatgacct		600
				caccagcacg	-	660
				atgtctatgg		720
gttgaccatg	atcttgactt	tccggagcct	atgcctgtgg	ttgggatatc	tcgttcagca	780
aggggctact	gtatgatatc	tatcttcgag	actatgaaag	catattcact	agatgatggt	840

		-		gctgtcatca		900	
				ggggagagtt		960	
				ggtttgaagg		1020	
				atgatgaagt		1080	
				atcttggaac		1140	
attggtgcct	tacctactga	aggaatacct	tgtttgttga	aggtgctact	tccatctacg	1200	
tgcagtggcc	tgccttcttt	gtatctccgg	gatcttcttc	taaaccctcc	tgettatgat	1260	
attgctctga	aaatccaaga	aacgtgcaag	ctcatgagca	caataacatg	ctcagttccg	1320	
gagtttacct	gtgtttcatc	tgctaagctt	gtgaagcttc	ttgaacagcg	ggaagccaac	1380	
tacattgagt	tctgccggat	aaaaatgtg	cttgatgaag	tattacacat	gcacagacat	1440	
cctgagcttg	tggaaatact	gaagttattg	atggaaccta	cttgggtggc	tactggtttg	1500	
aagattgact	ttgaaacttt	tgtcaatgaa	tgtcattggg	cttctgattc	aattggtgaa	1560	
atgatctcat	tagatgacga	tgaaagtcat	cagaacgtta	gtaaatgtgc	taatgtcccg	1620	
aacgagttct	tttacgatat	ggagtcttca	tggcgtggtc	gcgttaaggg	aatccatata	1680	
gaggaagaaa	tcacacaagt	ggccaaatcg	gcagaggctt	tatctttagc	ggtaactgaa	1740	
gatttccacc	ctattatatc	aagaatcaag	gctatggctg	catcacttgg	tggctcaaag	1800	
ggagaaattg	tgtatgcaaa	agaacatgag	tctgtttggt	tcaaagggaa	acggtttacc	1860	
ccatctgtat	ggggtggtac	tgctggggaa	gaacaaatta	aacagctgaa	acctgctttt	1920	
gactccaaag	ggaaaaaggt	tggagaagaa	tggtttacaa	ctcaaaaggt	ggaaactgct	1980	
ttagtcagat	atcatgaagc	tagtgagaac	gcaaatgccc	gggtcttgga	gcttttgagg	2040	
gaattatctg	ctaaacttca	aacaaaaata	aacgttcttg	tatttgcatc	tatgettete	2100	
gtcattgcaa	aagcattatt	tteteatget	tgtgaaggga	gaagacgaaa	gtgggttttt	2160	
ccaactcttg	ttggtttcag	tacagatgag	gccgcaaatc	cattagatgg	tggtgccact	2220	
cgaatgaagc	tgactgggct	atcaccttat	tggtttgatg	tagcttctgg	aactgctgtt	2280	
cacaatacgg	tcgacatgca	atcactgttt	cttctaaccg	gacctaacgg	tggtggtaaa	2340	
tcaagtttgc	tcagatcgat	atgcgcagct	gctttgcttg	gaatctgtgg	ttttatggtt	2400	
ccagctgaat	cagcttatat	ccctcacttc	gattccatca	tgcttcatat	gaaatcttat	2460	
gacagtcctg	tagatgggaa	gagttctttt	caggtggaaa	tgtcggagat	acggtctatt	2520	
gtaagccagg	ctacttcaag	aagcctagtg	cttatagatg	agatctgcag	agggacagag	2580	
acagctaaag	gcacatgtat	tgctggtagt	gtgatcgaga	gtcttgacgc	aagtggttgc	2640	
ttgggtattg	tgtctacaca	tctccatgga	atcttcgatt	tgcctcttac	ggccaaaaac	2700	
gtcacgtata	aagcaatggg	agcagagaat	gtggaagggc	aaacaaaacc	aacatggaaa	2760	
ctgacagatg	gagtttgcag	agagagtctt	gcgtttgaaa	cagctaagag	agaaggtgtt	2820	
ccggagacaa	ttatccaaag	agccgaagct	ctttacatct	ccgtttatgc	caaagacgca	2880	
tcgtttgggg	ttgtcaggcc	aaacaaaacg	gagacttcat	cggacaatga	gatcagcaaa	2940	
ccagtcaggt	ctgagagaag	cttggagaag	gacttggcaa	aagctatcct	taagatttgt	3000	
				caataggtgc		3060	
				tgaagagacc		3120	
			J-J-2009090	J	J		

tgtacattg gacagacgga tgatcttgaa ggaagaatac gtgcgcatag ggcaaaggaa	3180
gactgcaag ggtcaagttt cctatacctt gtggtacaag gtaagagtat ggcttgtcag	3240
tagagaccc ttttgattaa ccagctccat gagcaaggct actctctagc taacttagcc	3300
atggaaagc accgcaattt tgggacgtca tcaagcttga ctgcgtcaga tgtagtcagt	3360
ltctcctag	3369
210> SEQ ID NO 52 211> LENGTH: 3768 212> TYPE: DNA 213> ORGANISM: Triticum aestivum 220> FEATURE: 221> NAME/KEY: misc_feature 222> LOCATION: (3557)(3557) 223> OTHER INFORMATION: n is a, c, g, or t	
400> SEQUENCE: 52	
ictcagatta gaaatgotga gagagootta ootggtaaaa atgaagatao otcaaatgag	60
agccaagtg catcttcccc tgtacggtac aacggcaaat atagcagagg aactgtgtta	120
ttgcagaac atagcacgga taccactccg ccacaggagc cactgaagtt ttctgcaagg	180
cttccacag atgaatttgt taaagcaagc acgctgttcc ctgaacttgg ttcagatcaa	240
ctctgcttc aagagtgtcc gaagaagtta tcctcagagt gccccagcaa ccagtacgtt	300
aagctaatt cagtgtttga agcatttgat gtacaaactc cgtcccagga tccgttaaag	360
gaatetttt etgggeettt teatggagea gataeaeett taeeagagta tegtteatat	420
caatteett tgeageatee ategaaaaat ttgteategg getettetag tggtgaatae	480
ttagagcag tgacaccgct tggacttgat tcgaatgata ctcccacagc aaaacactca	540
agaagctat tetetgggte tteagaceat teataeatta aageaaetaa tttgttteeg	600
aatttgatt caaatggaac teegetgeag aaceaetega ataagttete agtatetatg	660
atggtaagc atattggagc agctgctaca ctgtttccag aacttgattc tgttcttctg	720
aaccagaaa ctccagtgac acgagcagtg gctcctcgcg ggaagagagt tcaacaggat	780
aacgcatga ctgccaataa cagccagtct cctttgtggg gttcaaataa gaaggtgaaa	840
cageteatt gtteteeace tgggaaaatg gtteatgatg aaatggetga aagtgeaegt	900
gtaaatttg aatggctgaa teetttgaat ateagggatg caaataaaag geggeeagat	960
jacccacttt atgacaagag aactcttttt attccacctg atgcactgag aaagatgtca	1020
catctcaaa agcaatactg gtctattaag tgcaaatata tggatgttct cctcttcttc	1080
aagtgggga aattttatga gctctatgaa gtagatgctg agatcggcca aaaggaactt	1140
jattggaaaa tgactattag tggggttgga aaatgccgac aggttggtat ttcagagagt	1200
yggattgacg atgctgttga aaagctttta gctcggggat ataaagttgg aaggatagaa	1260
aaatggaat ctgcagcaca ggcgaaatct agaggaccaa attcagttat cgaaagaaag	1320
tageteatg tatecaeace gteaactgea getgaeagea atatagggee tgatgetgtt	1380
atettettg cattgaaaga ggttaeteta gettetaatg gttetegget etaeggattt	1440
atettettg cattgaaaga ggttaeteta gettetaatg gttetegget etaeggattt gettttetag attatgetge aettaaaate tgggttggtt caetteaaga tgatgatteg	1440 1500

aaaatgcaac tgaccccact acctgggaca gatttetetg atgeeteaca aattcaaatg	1680
ctagtacatt ctaaaggata ctttaaagca tcaacagatt cttggttatc tgcattggat	1740
tattcagtga atcgagatgc agttatcttt gcacttggtg gacttattgg tcatttgact	1800
agacttatgc tagacgatgc tctaaaaaat ggggaagtct taccttacaa tgtgtaccaa	1860
acttgtttaa ggatggatgg tcagactctt gtgaacctgg agattttcgg caataacttt	1920
gatggtggct catcaggtac tctgtacaag cacctcaatc actgcataac cgcatctggt	1980
aageggettt taagaagatg gatatgeeat eeactaaaag atgtegatge tataaataga	2040
aggettgatg ttgttgaggg ttteateeag eattgtgggg taggetetat taeaetttat	2100
tateteegga aaatteetga eettgagagg ttaettggge gaateagate taetgttggg	2160
ctaacatctg ctgtcctgtt gccttttgtt ggtgaaaaga tattaaagag gcggattaaa	2220
atgtttggca tgcttatcaa gggcctccgg gttggaattg acttattaag tgccttgcgt	2280
agagatgacc atggcatece agegetgtea aaateagttg atatteeaae eetgagttet	2340
cttgatgaat tagttcatca gtttgaggag gatatacaca atgactttga acagtaccag	2400
gatcatgata tcaaagacgg tgatgctacc accttggcta atttagtgga acattttgtt	2460
ggaaaagcta ccgaatggtc tttggtaatc aatgccatca gcactgttga tgtccttagg	2520
teetttgeag caatggeatt gteateattt ggeaceatgt geagaceatg tattetgttg	2580
aaagacaaat cgcctatact teggatgaag ggtetatgge atceatatge ttttgeagaa	2640
agtggaactg ggcttgtacc aaacgatttg tctcttggcc aggatttatc gggtcataat	2700
cgctttgcat tgttgttgac tggtccaaat atgggaggaa aatctacaat aatgcgcgct	2760
acctgcttgg ctatcgtgct tgcccagctt ggctgttatg tcccctgcat atcatgtgaa	2820
ttgaccettg cagaeteeat etttacaegg etaggegeaa eggateggat tatgtetgga	2880
gaaagtactt ttcttgtcga atgtagtgag actgcatctg ttcttcagaa tgcaactgag	2940
gattetettg tettgettga tgaaettgge agaggaaeta geaeatttga tggataegeg	3000
attgcatatg cagtatteeg ceacetggtg gaacaggtge gatgeegtet getetttgee	3060
acccactacc acceteteae caaggagtte geeteeeae eecaegtgag eeteeageae	3120
atggeetgea tgetgaggee aaggagegge ggeaaeggeg agatggaget eacetteete	3180
taccgtettg tgtcaggege eteteeggag agetaeggee tgeaggtege eaegatggeg	3240
gggateeeaa agteeatagt ggagaaggeg geggtegegg gegagatgat gaagtegagg	3300
atcgcaggga acttcaggtc gagcgaaggg cgagcggagt tctccaccct ccacgaggac	3360
tggctgcaga cgatcctggc gatcggcggc gtcaaggacg cgcacctgga cgaggacacc	3420
atggacacga tgttctgcgt cgcccaggag ctcaagtctc atttcaggaa aggaggaagc	3480
tgagcgctga gaagtcgcca ccggtaatta tgcgtggcac cattagatgc aggtagtctg	3540
aaggaggaag atgageneeg agaaagtege egeteaceat taateateag tgttttaate	3600
cgtcccagtc gacggctttg tatatagtta cctcgcgttt gtaatcacgc aagcgcacct	3660
gggcctgagt tcatctgaac tgtcaaaaac ttcatctcgt agtttgtaat cacatgcaca	3720
ttcctagtga ttagtcgaga gtttcaaaaa aaaaaaaaaa	3768

What is claimed is:

1.-43. (canceled)

44. A method for producing a plant exhibiting improved yield comprising the steps of:

- a. suppressing expression of endogenous MSH1 gene(s) in a plant or plant cell by a genetic manipulation to obtain a first parental plant;
- b. selfing the first parental plant or crossing the first parental plant to a second parental plant;
- c. recovering progeny plants or a progeny plant line from the self or cross of the first parental plant of step (b) wherein MSH1 function is restored;

and,

d. selecting a progeny plant or a progeny plant line from a recovered progeny plant or plant line of step (c) or from a self or outcross of a recovered progeny plant or plant line of step (c), wherein the selected progeny plant, selected plant line, hybrid progeny thereof, or progeny thereof exhibit improved yield in comparison to a control plant, wherein said improved yield is associated with one or more epigenetic changes in the nucleus of the progeny plant cells relative to the corresponding parental chromosomal loci and is heritable.

45. The method of claim **44**, wherein at least one of said epigenetic changes is methylation of chromosomal DNA.

46. The method of claim **44**, wherein said method further comprises the step of producing seed by i) selfing the selected progeny plant or plant line of step (d), ii) outcrossing the selected progeny plant or plant line of step (d) or, iii) both selfing and outcrossing the selected progeny plant or plant line of step (d).

47. The method of claim **46**, wherein said method further comprises the step of assaying said seed or plants grown from said seed for the presence of improved yield.

48. The method of claim **44**, wherein said genetic manipulation of said first parental plant or plant cell comprises a mutation in the endogenous MSH1 gene or a transgene that can suppress expression of the endogenous MSH1 gene.

49. The method of claim **44**, wherein said first parental plant or plant cell is obtained by crossing a female plant with a distinct male plant, wherein at least one of said female or

male plants comprise a mutation or a transgene that suppresses expression of the endogenous MSH1 gene of said parental plant(s), and wherein said plants were isogenic inbred lines prior to introduction of said transgene.

50. The method of claim **44**, wherein said first parental plant or plant cell was isogenic to said second parental plant prior to suppression of MSH1 in said first parental plant or plant cell.

51. The method of claim **44**, wherein said improved yield is not caused by substoichiometric shifting (SSS) in mito-chondria of said progeny plant.

52. The method of claim **44**, wherein said selected progeny plant or plant line in step (d) exhibit an improvement in yield in comparison to a control plant that had not been subjected to suppression of MSH1 expression but was otherwise isogenic to said first parental plant or plant cell.

53. The method of claim **44**, wherein said plant is a crop plant is selected from the group consisting of corn, soybean, cotton, canola, wheat, rice, tomato, tobacco, millet, potato, and *sorghum*.

54. The method of claim **53**, wherein said crop plant is *sorghum* and said yield improvement comprises increased panicle length, increased panicle weight, increased dry biomass, and combinations thereof.

55. The method of claim **44**, wherein MSH1 had not been suppressed in said second parental plant.

56. The method of claim **44**, wherein said first parental plant or plant cell is obtained by crossing a female plant with a distinct male plant, wherein at least one of said female or male plants comprise a mutation in an endogenous MSH1 gene or a transgene that suppresses expression of the endogenous MSH1 gene of said parental plant(s), and wherein said plants were isogenic lines prior to introduction of said transgene.

14. The method of claim 1, further comprising the step of harvesting seed from the selected progeny plant, selected plant line, progeny thereof, or hybrid progeny thereof

57. The method of claim **56**, wherein the harvested seed or a plant obtained therefrom exhibits the improvement in yield.

* * * *