# ARQ 087, an Oral Pan- Fibroblast Growth Factor Receptor (FGFR) Inhibitor, in Patients with Advanced and/or Metastatic Intrahepatic Cholangiocarcinoma (iCCA)

V. Mazzaferro<sup>1</sup>, W. Shaib<sup>2</sup>, L. Rimassa<sup>3</sup>, W.P. Harris<sup>4</sup>, N. Personeni<sup>3,5</sup>, B. El-Rayes<sup>2</sup>, A.W. Tolcher<sup>6</sup>, T. Hall<sup>7</sup>, Y. Wang<sup>7</sup>, B. Schwartz<sup>7</sup>, J. Kazakin<sup>7</sup>, M. Droz Dit Busset<sup>1</sup>, C. Cotsoglou<sup>1</sup>, K.P. Papadopoulos<sup>6</sup>

<sup>1</sup>Istituto Nazionale Tumori, Milan, Italy; <sup>2</sup>Winship Cancer Institute of Emory University, Atlanta, GA, USA; <sup>3</sup>Humanitas Cancer Center, Humanitas Clinical and Research Center, Rozzano (Milano), Italy; <sup>4</sup>Seattle Cancer Care Alliance, Seattle, WA, USA; <sup>5</sup>Department of Medical Biotechnology and Translational Medicine, University of Milan, Italy; <sup>6</sup>South Texas Accelerated Research Therapeutics, San Antonio, TX, USA; <sup>7</sup>ArQule, Inc., Burlington, MA, USA

Abstract #340

PD #19

## **BACKGROUND**

- ► ARQ 087 is a multi-kinase inhibitor designed to preferentially inhibit the fibroblast growth factor receptor (FGFR) family
- ARQ 087, an orally bioavailable, ATP-competitive compound, is a dual kinase inhibitor that binds to the inactive form of FGFR1 and FGFR2 and potently inhibits the active forms of FGFR1 and FGFR2
- ► Intrahepatic cholangiocarcinoma (iCCA) is associated with very poor prognosis, high mortality rate and limited treatment options
- ► Molecular characterization of iCCA by next generation sequencing (NGS) or fluorescence in situ hybridization (FISH) has enabled identification of actionable genetic alterations
- FGFR2 fusion, a novel genetic translocation, has been recently implicated in the development and progression of iCCA, and recognized as a potential therapeutic target

# **METHODS**

### **Study Design and Assessments**

### Study Design

This is an open-label multi-center Phase 1/2 dose-escalation (Part 1) and signal-finding (Part 2) study of ARQ 087. Part 1 results were reported previously<sup>2</sup>. Part 2 of the study is ongoing (NCT01752920).

- Dose Escalation/Part 1: December 2012 November 2015 completed
- . Cohorts 1-4: dose was doubled
- Cohort 5 and in all subsequent cohorts: modified Fibonacci scheme was impler
  3+3 patients per cohort (if Dose Limited Toxicity (DLT), standard DLT criteria )
- Maximum Tolerated Dose (MTD) if ≤ 1 DLT out of 6 treated patients
- Expanded cohort/Part 2: December 2015 ongo

### Assessments

Assessments included response by RECIST v1.1 (investigative sites' and independent readers) at baseline and every 8 weeks (wks), safety (physical examination, vital signs, Eastern Cooperative Oncology Group Performance Status (ECOR 95), laboratory tests), plasma concentrations of phosphate and FGF19, 21, 23 (potential biomarkers). Treatment-emergent adverse events (TEAE) were graded according to the National Cancer Institute Common Terminology Criteria for Adverse Events (MC CTCAE version 4.03).

## **Study Endpoints**

### **Primary Endpoints**

affety and tolerability in patients with advanced umors (Part 1) and with FGFR genetic alterations ncluding iCCA with FGFR2 fusion (Part 2)

### Secondary Endpoints

- Pharmacokinetic profile, incl. food effect (Part 1)
  MTD and/or Recommended Phase 2 Dose (RP2D)
  (Part 1)
  Pharmacokynamic activity
  Pharmacodynamic activity
  Preliminary evidence of anti-tumor activity and
  biomarker evidence of target inhibition
  Target patient-population, e.g., CCV w/FGF82 fusion
  or other tumors w/FGFR genetic alterations

### **Exploratory Endpoints**

Association between markers of the FGFR (specifically FGFR2) signaling pathway, toxicity and activity ion of markers of the FGF signaling pathway

## **Key Eligibility Criteria**

- Male/Female ≥ 18 years of age; ECOG P5 ≤ 2
   Life expectancy ≥ 12 weeks
   Known (documented) and/or confirmed FGFR genetic alterations, incl. iCCA with FGFRZ gene fusion
   Availability of archival tissue and/or agreement to undergo paired tumor biopy (optional), if feasible
   Featlable nor measurable clieases

- Evaluable or measurable disease
  Adequate bone marrow, cardiovascular, hepatic and renal function
  Failure to respond to standard therapy or patients for whom standard
  therapy does not exist
  - s 2 prior systemic regimens with confirmed disease progression
     iCCA treatment-naïve pts w/FGFR2 fusion who may benefit from
     treatment with ARQ 087

- treatment with ARQ 087
  No concurrent scrious co-morbidities that could limit patients' full
  participation and compliance
  No previous treatment with FGFR inhibitors
  No prior anti-cancer treatment within 4 wks prior to dosing or 5 times
  the half-life (which ever is longer)

# **RESULTS**

As of 6-June-2016, 21 patients with iCCA were treated with ARQ 087 at 400 or 300 mg qd dose levels. Mutation status by NGS or FISH was reported in 20 patients, including 14 patients with FGFR2 fusion. Radiographic response was assessed in 18 patients

# Table 1. Patient Characteristics

Parameters	iCCA n=21 (%)
Age yrs/median (min, max)	64 (39, 81)
Sex: Male/Female	8 (38%) / 13 (62%)
Race: White/Black	20 (95%) / 1 (5%)
ECOG PS: 0/1	12 (57%) / 9 (43%)
Prior surgery	11 (52%)
Prior radiation therapy	3 (14%)
Prior systemic therapy	19 (90%)
Prior systemic therapy (≥2)	11 (52%)
Number of regimens: 0	2 (10%)
Number of regimens: 1	8 (38%)
Number of regimens: 2	6 (29%)
Number of regimens: 3	3 (14%)
Number of regimens: ≥ 4	2 (10%)

Disposition	iCCA n=21 (%)
Time on treatment	
Mean (SD)	93.1 (66.9)
Median time on study treatment, days (Min, Max)	57 (19, 289)
Treatment status	
Ongoing	7 (33%)
Reasons for treatment discontinuation	
Progressive Disease (PD)	11 (52%)
Physician's decision	2 (10%)
Withdrawal consent	1 (5%)

	iCCA n=21 (%)*
Number of patients with any adverse event (AE)	21 (100%)
Number of patients with ARQ 087- related AE	19 (90%)
Number of patients with ARQ 087- related Severe (≥Grade 3) AE	5 (24%)
Number of patients with treatment interruption due to ARQ 087-related AE	6 (29%)

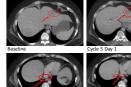
Preferred Terms	All Grades (n=21)(%)	Grade ≥3 (n=21)(%)
Dry Mouth	8 (38%)	-
Fatigue	8 (38%)	1 (5%)
Nausea	7 (3%)	-
Alanine Aminotransferase Increased	5 (24%)	1 (5%)
Dysgeusia	5 (24%)	-
Aspartate Aminotransferase Increased	3 (14%)	2 (10%)
Decreased Appetite	3 (14%)	-
Vision Blurred	3 (14%)	1 (5%)
Vomiting	3 (14%)	1 (5%)
Diarrhoea	3 (14%)	-
Stomatitis	3 (14%)	1 (5%)
Alopecia	2 (10%)	-
Anemia	2 (10%)	1 (5%)
Asthenia	2 (10%)	-
Dermatitis	2 (10%)	-
Dizziness	2 (10%)	-
Headache	2 (10%)	-
Neuropathy Peripheral	2 (10%)	-

FGFR2 Genetic Aberration (N=14)				
ID#	FGFR status	Mutational status	Best Response	
0060	FGFR2- KIAA1217	KRAS/LYN/MYC amp MLL2	PR (32%↓)	
0063	FGFR2-BICC1	FBXW7; BAP1	PR (35%↓)	
0088	FGFR2 fusion*	unknown	PR (44%↓)	
0076	FGFR2-CCDC6	IDH2; BAP1	SD (25%↓)	
0093	FGFR2 fusion*	unknown	SD (26%↓)	
0087	FGFR2 fusion*	unknown	SD (18%↓)	
0089	FGFR2-BFSP2 & trunc.intron 17	BRCA2	SD (11%↓)	
0092	FGFR2-BICC1	BAP1; AKT3 amp	SD (7%↓)	
0091	FGFR2 fusion*	unknown	SD (5%↑)	
0090	FGFR2 fusion*	unknown	PD (9%↓)**	
0074	FGFR2-TACC1	STK11; TSC1; ATM	PD (0%)**	
0800	FGFR2-BICC1	CDKN2; TP53 EPHA3 amp MUTYHY	PD (16%↑)**	
0096	FGFR2 fusion*	unknown	pending	
0097	FGFR2-TACC2	not identified	Pending	

No	No FGFR2 Genetic Aberration Detected (N=7)			
ID#	FGFR status	Mutational status	Best Response	
0059	no tissue	no tissue	SD (17%↑)	
0065	not identified	BAP1 H169Q	PD (62%个)	
0075	not identified	ERBB3 amp; PBRM1	PD (13%个)	
0070	not identified	IDH1; ARID1A; PBRM1	n/a (DOD)	
0078	not identified	BCR-ABL1 fusion; PTEN FBXW7; NOTCH2; TP53	PD (69%↑)	
0082	not identified	IDH2	PD (27%↑)	
0083	not identified	BRAF; ARIDA1; CHD4	PD( 14%↑)	



Patient 0060 with iCCA (FGFR2 KIAA1217 fusion) whose disease whose disease progressed after four prior regimens of systemic therapy had a partial response: 32% decrease in tumor burden, completed 10 rycles



Patient 0088 with iCCA Patient 0088 with iCCA (FGFR2 fusion) whose disease progressed after one prior regimen of systemic therapy had a partial response: 44% decrease in tumor burden, completed 4 cycles (ongoing).







FGF19 levels were dramatically increased majority of iCCA patients with FGFR2 fusion.

FGF21 levels were significantly changed only in one patient with iCCA with FGFR2 fusion. FGF23 levels were generally lower than other FGFs monitored; there is no clear trend in observed changes.







## **CONCLUSIONS**

- > Patients with advanced or inoperable iCCA have a poor prognosis and limited treatment options. A number of selective and multi-kinase FGFR inhibitors are currently under development for FGFR-driven tumors such as iCCA. ARQ 087 has a potent biochemical activity against the FGFR2 kinase and has demonstrated in vitro efficacy in models with FGFR2 fusion<sup>4</sup>
- > In the 12 evaluable patients with iCCA with FGFR2 fusion:
  - o The objective response rate was 25% (3 PR) and disease control rate was 75% (PR+SD)
    - Significant reduction in tumor burden (15-29%) was observed in 25% (3 patients)
    - Durable disease control (≥16 weeks) was observed in 50% (6 patients)
  - Five patients are still on-going
  - o PD was the best response in 25% (3 patients)
- In seven patients in whom FGFR2 fusion was not identified, PD was the best response
- > ARQ 087 showed a manageable safety profile with mostly Grade 1-2 adverse events Increased FGF19 levels may be a potential surrogate marker for FGFR receptor engagement
- Further development of ARQ 087 as monotherapy or in combination with other anti-cancer agents as second or first line therapy for patients with iCCA with FGFR2 fusion is deemed feasible considering its favorable safety profile and preliminary evidence of anti-cancer activity<sup>5</sup>

# REFERENCES and ACKNOWLEDGMENTS

- al. Molecular Pathogenesis and Targeted Therapies for Intrahepatic Cholangiocarcinoma. Clin Cancer Res. 2016 Jan 15,22(2):291-300.
  ulos, et al. Phase 1, dose-escalation, first-in-human study of ARQ.087, an oral pan-FGFR inhibitor, in adult subjects with advanced solid tumor. 26th EORTC-NCI-AACR Symposium on Molecular Targets and Cancer Therape ember 2014, Barcelona, Spain. Abstract RISB3 protein levels in a phase 1 clinical trial of ARQ.087, an oral pan-FGFR inhibitor. AACR Annual Meeting 2015, 18-22 April 2015, Philadelphia, PA USA. Abstract #CT319
- 18-21 November 2014, Barredons, Spain. Abstract 18899
  Hall, et al. Determination of FGF-19.21, and 23 protein levels in a phase 1 clinical trial of ARQ 087, an oral pan-FGFR inhibitor. AACR Annual Meeting 2015, 18-22 April 2015, Philadelphia, PA USA. Abstract 8CT319
  Hall, et al. In FGFR2 driven tumors, preclinical pharmacokinetics (PK), pharmacodynamics (PD) and efficacy translate into clinical activity of ARQ 087. AACR-NCI-EORTC International Conference: Molecular Targets and Cancer
  Therapeutics; 5-9 November, 2015, Boston, MA USA. Abstract 8333
  Chila, et al. Combinations of ARQ087 with chemotherapeutic agents are safe and show a striking antitumor activity in different xenograft models. AACR Annual Meeting 2015, 18-22 April 2015, Philadelphia, PA USA. Abstract 83500
  - The authors express their sincere appreciation and gratitude to patients, their families and investigators who participated in this trial.

    18th ESMO World Congress on Gastrointestinal Cancer. 29 June 2 July, 2016, Barcelona, Spain.