Engineering Conferences International ECI Digital Archives

CO2 Summit II: Technologies and Opportunities

Proceedings

Spring 4-13-2016

Evaluation of physical adsorbents for postcombustion CO2 capture

Youssef Belmabkhout KAUST, youssef.belmabkhout@kaust.edu.s

Follow this and additional works at: http://dc.engconfintl.org/co2_summit2 Part of the <u>Environmental Engineering Commons</u>

Recommended Citation

Youssef Belmabkhout, "Evaluation of physical adsorbents for post-combustion CO2 capture" in "CO2 Summit II: Technologies and Opportunities", Holly Krutka, Tri-State Generation & Transmission Association Inc. Frank Zhu, UOP/Honeywell Eds, ECI Symposium Series, (2016). http://dc.engconfintl.org/co2_summit2/33

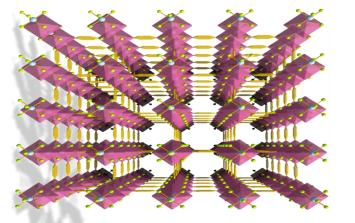
This Abstract and Presentation is brought to you for free and open access by the Proceedings at ECI Digital Archives. It has been accepted for inclusion in CO2 Summit II: Technologies and Opportunities by an authorized administrator of ECI Digital Archives. For more information, please contact franco@bepress.com.

FMD³

King Abdullah University of Science and Technology



Low CO₂ Concentration Capture Using Physical Adsorbents. Are Metal-Organic Frameworks Becoming the New Benchmark Materials?









Nugent, P, Belmabkhout, Y et al (2013) <u>Nature</u> 494 (7439) ,80-84 Shekhah, O, Belmabkhout, Y et al (2014) <u>Nature Commun</u>. DOI: 10.1038/ncomms5228

Youssef Belmabkhout

Functional Materials Design, Discovery and Development (FMD³), Advanced membranes and porous materials (AMPM) King Abdullah University of Science and Technology KAUST (KSA)

CO₂ Summit II: Technologies and Opportunities 2016, Albuquerque - NM, Santa Ana Pueblo, USA, 13th April 2016

Advanced Membranes & Porous Materials Center (AMPM)



King Abdullah University of Science and Technology



King Abdullah University of Science and Technology





Location

Part of the campus and Library



Inside one of the buildings



Beginning of construction in 2007





Research structure/strategy at KAUST

3 academic Divisions

- Biological and Environmental Science and Engineering Division (BESE)
- **o** Computer, Electrical and Mathematical Science and Engineering Division (CEMSE)
- Physical Science and Engineering Division (PSE)

11 Research Centers

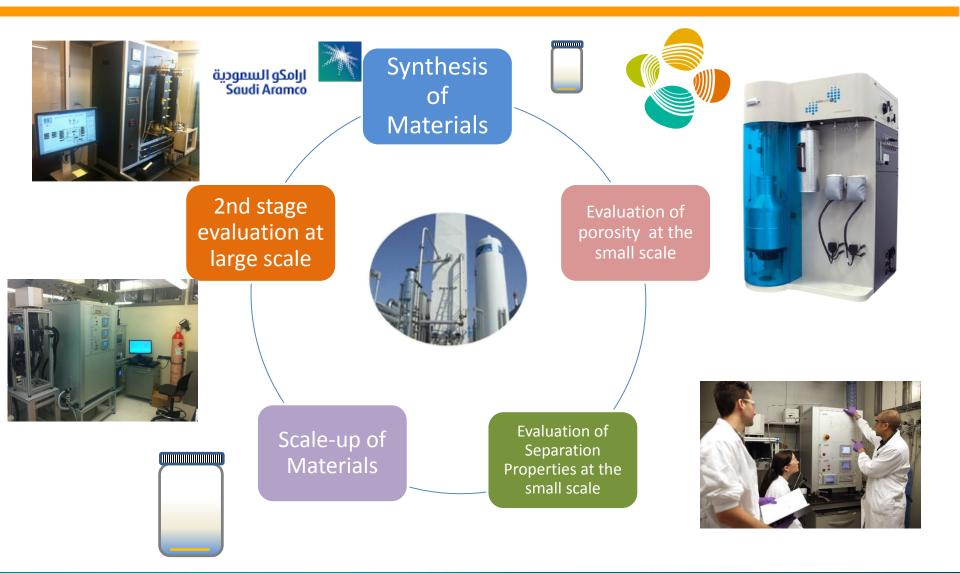
- Advanced Membranes and Porous Materials Center (AMPMC)
- Catalysis (KCC)
- Clean Combustion (CCRC)
- Computational Bioscience (CBRC)
- Center for Desert Agriculture (CDA)
- Extreme Computing Research Center (ECRC)
- Red Sea Research Center (RSRC)
- \circ Solar and Photovoltaics Engineering Research Center (SPERC)
- Upstream Petroleum Engineering Research Center (UPERC) (Not yet inaugurated)
- $\circ~$ Visual Computing Center (VCC)
- Water Desalination and Reuse (WDRC)



King Abdullah University of Science and Technology



Quest of innovative advanced materials in collaboration with Industry (Aramco)

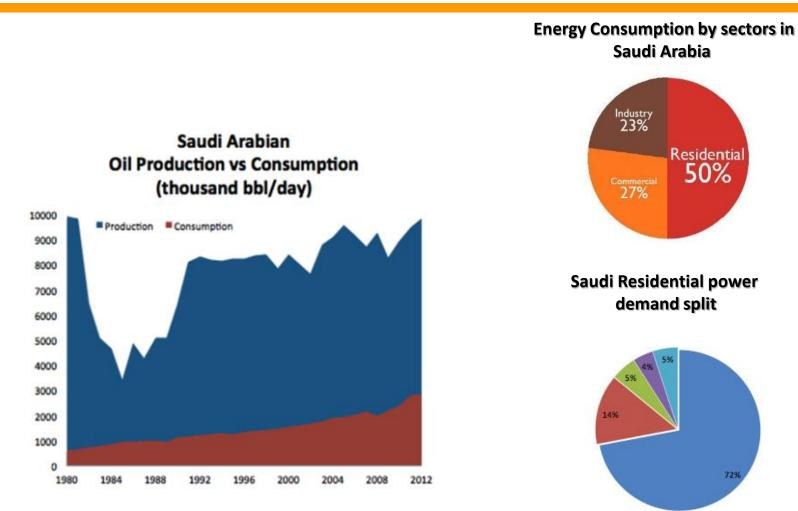


FMD³

King Abdullah University of Science and Technology



Motivation



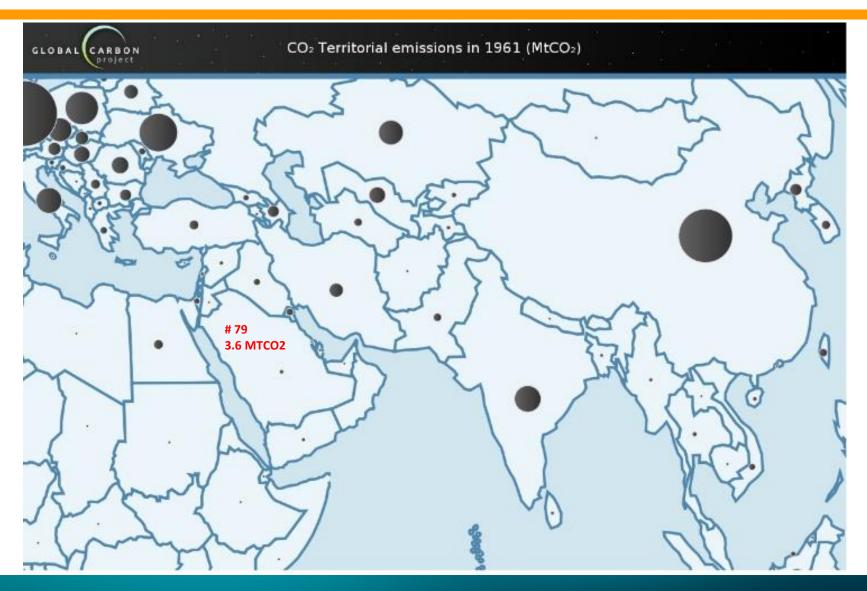
Airconditioning Appliances Lighting Water Heating Other



King Abdullah University of Science and Technology



Evolution of CO₂ Emissions in the Middle East-Asia

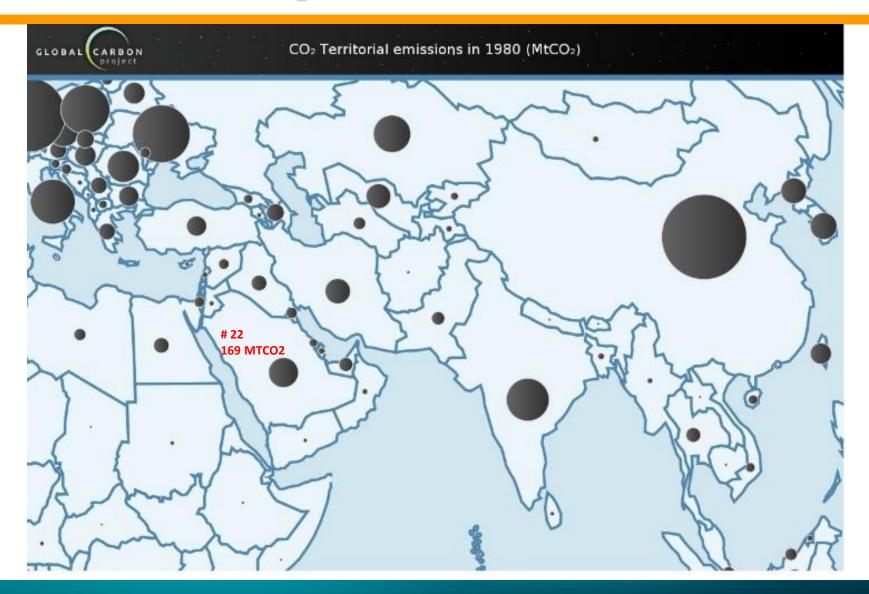




King Abdullah University of Science and Technology



Evolution of CO₂ Emissions in the Middle East-Asia

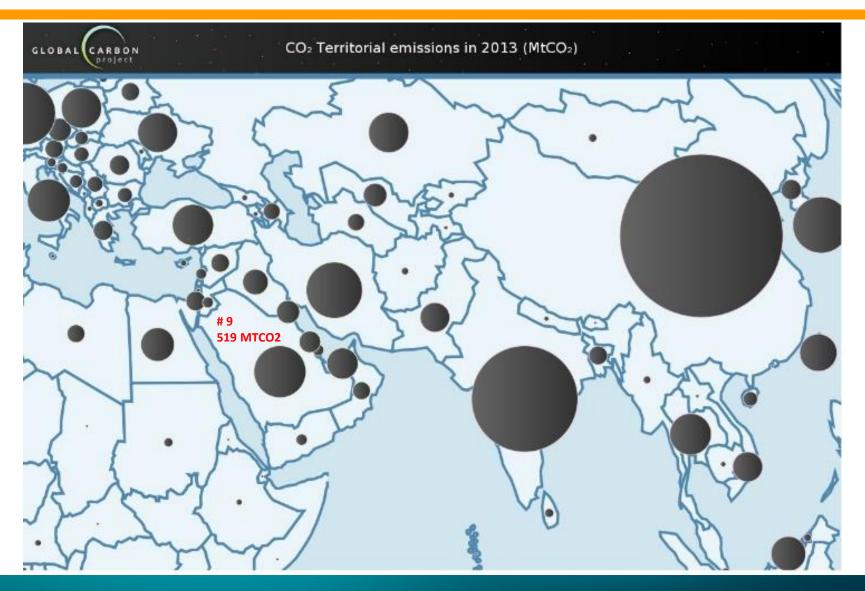




King Abdullah University of Science and Technology

KAUST

Evolution of CO₂ Emissions in the Middle East-Asia



King Abdullah University of Science and Technology



Chemical Engineering Journal 296 (2016) 386–397

ELSEVIER

Contents lists available at ScienceDirect

Chemical Engineering Journal

journal homepage: www.elsevier.com/locate/cej

CrossMark

Chemical

Engineering Journal

Review

Low concentration CO₂ capture using physical adsorbents: Are metal–organic frameworks becoming the new benchmark materials?

Youssef Belmabkhout*, Vincent Guillerm, Mohamed Eddaoudi*

King Abdullah University of Science and Technology (KAUST), Division of Physical Sciences and Engineering, Advanced Membranes and Porous Materials Center, Functional Materials Design, Discovery and Development Research Group (FMD³), Thuwal 23955-6900, Saudi Arabia

HIGHLIGHTS

- A deep analysis on low concentration CO₂ removal using physical adsorbents is proposed.
- In-depth understanding of what are the crucial criteria for materials to be used in CO2 capture.
- MOFs have valuable assets vs. benchmark materials such as zeolites.
- High porosity is not necessarily important for traces and low CO₂ concentration capture.
- The uniformity of energetic adsorption sites is not a critical parameter for traces CO₂ capture.

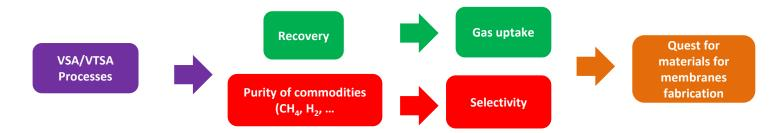
It is not about a specific material, it is about new concept of separation that lead to new generation of materials

Y.Belmabkhout et al. 2016, Chemical Engineering Journal 296, 386-397



Outline

 ✓ Understanding of structural- CO₂ adsorption properties relationships → push the limit of gas separation with the lowest energy input using physical adsorbents



- ✓ Conclusions from the past works (2012-2013)
- ✓ New finding.
- \checkmark Shift to membrane technology.
- ✓ Conclusions

KAUST

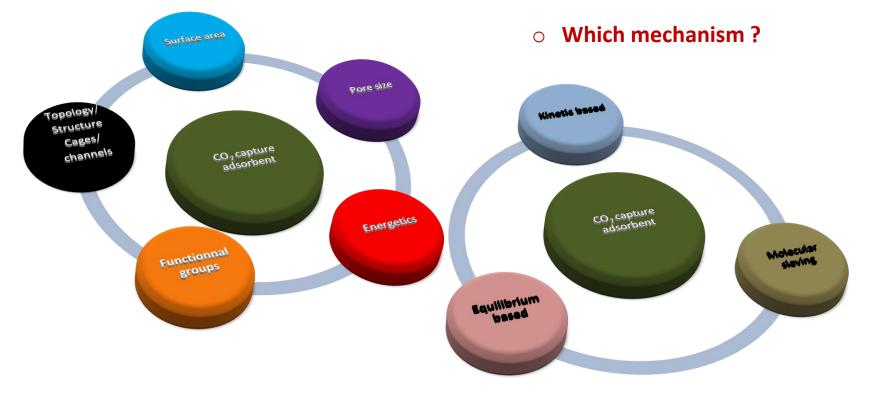


King Abdullah University of Science and Technology



Structural/chemical properties and adsorption properties relationships

What is the key properties of an adsorbent to be suitable for CO₂ removal at different concentrations ?



FMD³

King Abdullah University of Science and Technology KAUST

CO₂ separation/capture in our life

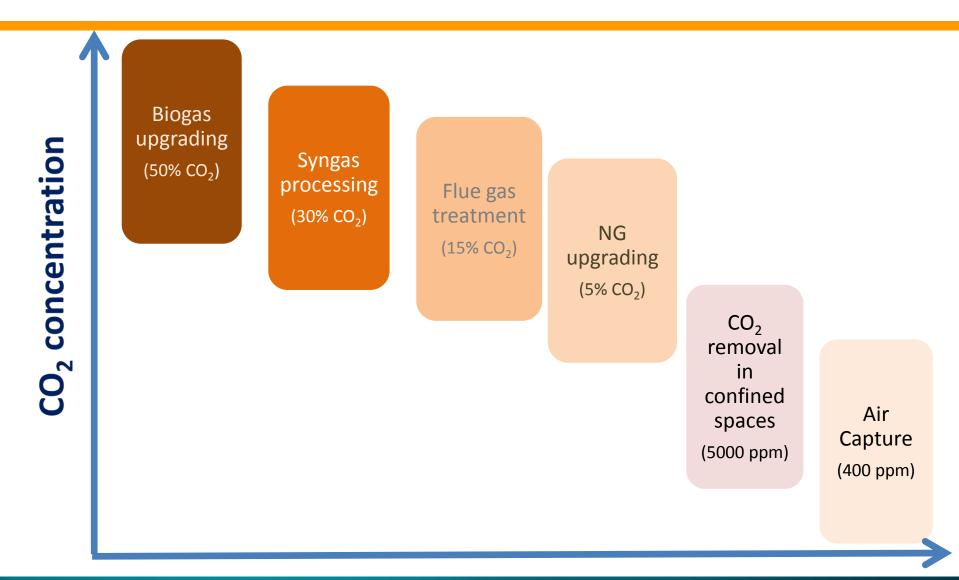


FMD³

King Abdullah University of Science and Technology

KAUST

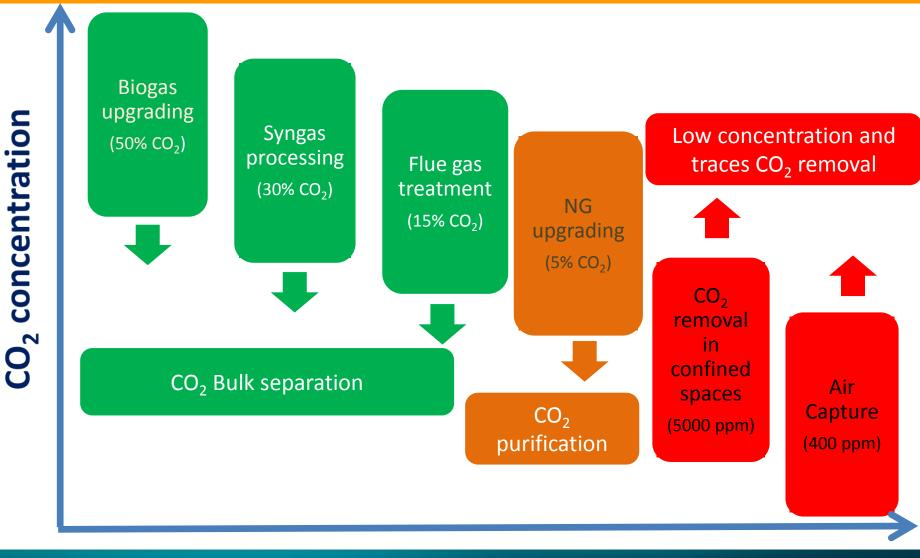
Important CO₂ removal applications at various concentrations



FMD³

King Abdullah University of Science and Technology

Important CO₂ removal applications at various concentrations

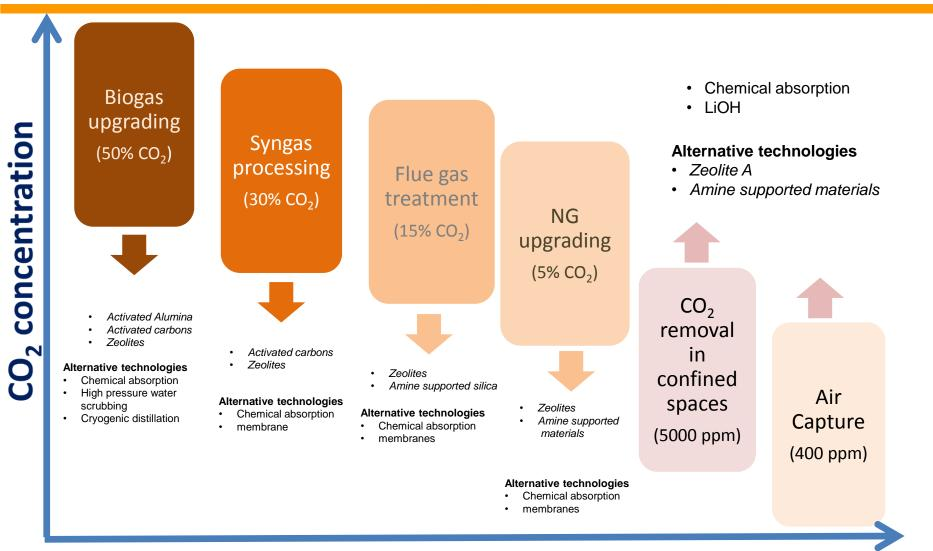


KAUST

FMD³

King Abdullah University of Science and Technology

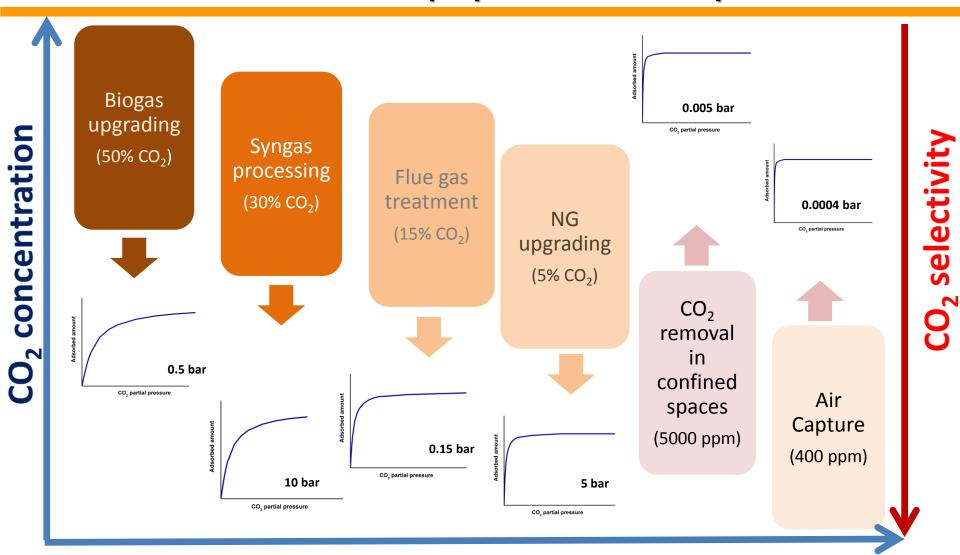




FMD³

King Abdullah University of Science and Technology

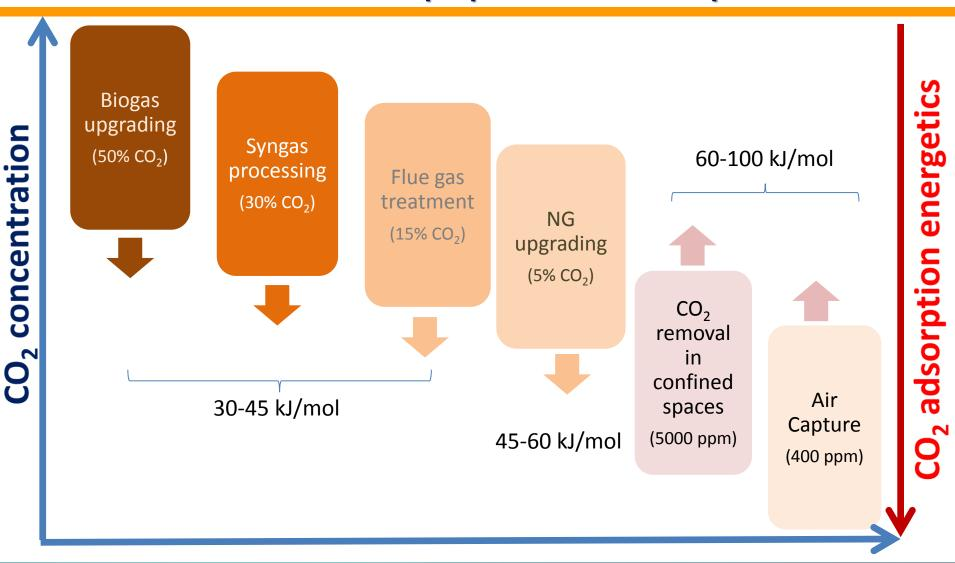




FMD³

King Abdullah University of Science and Technology

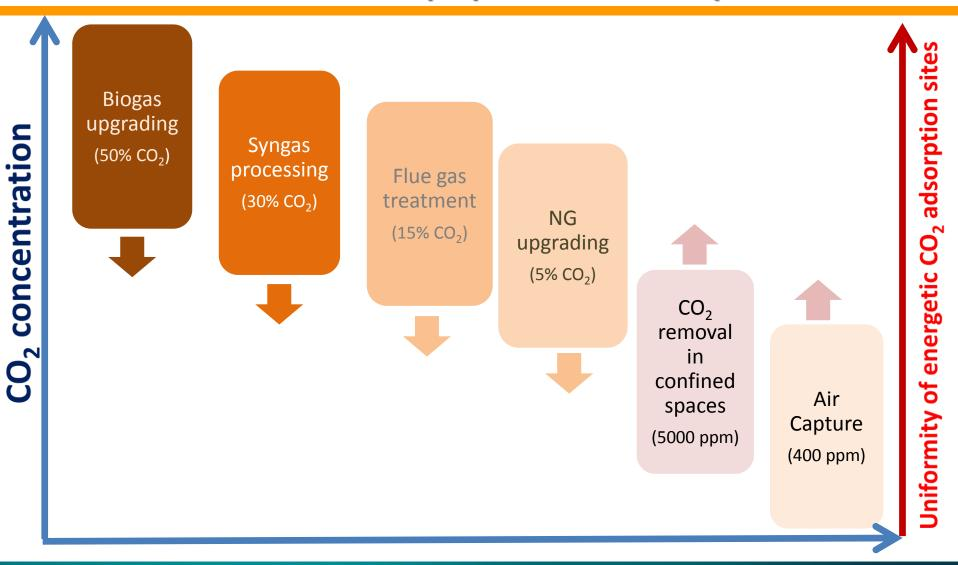




FMD³

King Abdullah University of Science and Technology

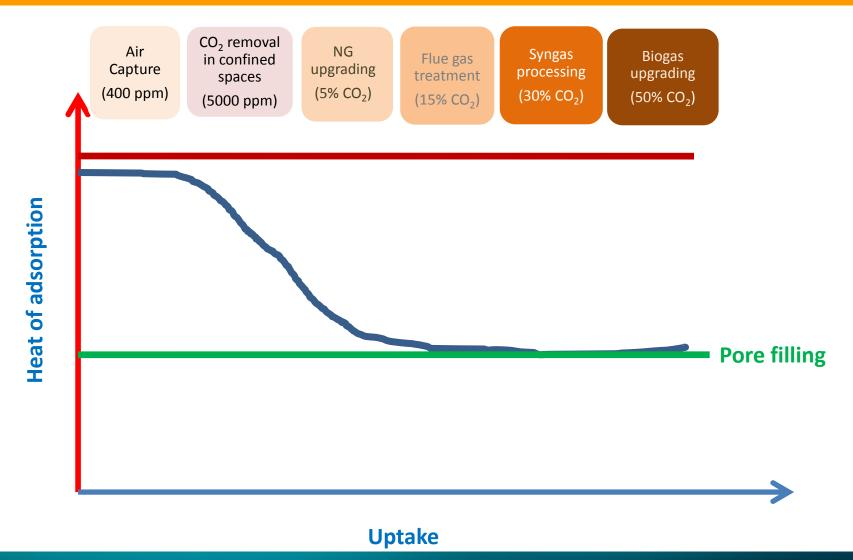








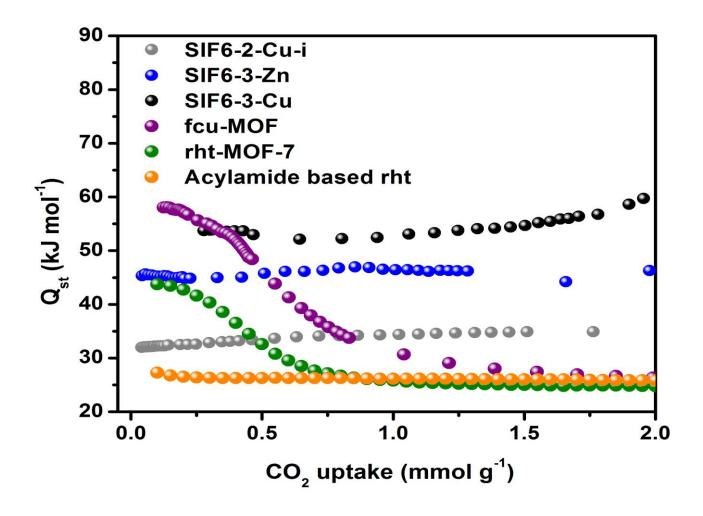
Uniformity of energetic CO₂ adsorption sites in porous materials







Uniformity of energetic CO₂ adsorption sites



FMD³





Article

Tunable Rare-Earth fcu-MOFs: A Platform for Systematic Enhancement of CO₂ Adsorption Energetics and Uptake

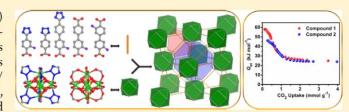
Dong-Xu Xue,[†] Amy J. Cairns,[†] Youssef Belmabkhout,[†] Lukasz Wojtas,[‡] Yunling Liu,[†] Mohamed H. Alkordi,[†] and Mohamed Eddaoudi^{*,†}

[†]Functional Materials Design, Discovery & Development Research Group (FMD³), Advanced Membranes & Porous Materials Center, Division of Physical Sciences and Engineering, 4700 King Abdullah University of Science and Technology (KAUST), Thuwal 23955-6900, Kingdom of Saudi Arabia

*Department of Chemistry, University of South Florida, 4202 East Fowler Avenue, Tampa, Florida 33620, United States

S Supporting Information

ABSTRACT: A series of **fcu**-MOFs based on rare-earth (RE) metals and linear fluorinated/nonfluorinated, homo/hetero-functional ligands were targeted and synthesized. This particular **fcu**-MOF platform was selected because of its unique structural characteristics combined with the ability/ potential to dictate and regulate its chemical properties (e.g., tuning of the electron-rich RE metal ions and high localized charge density, a property arising from the proximal



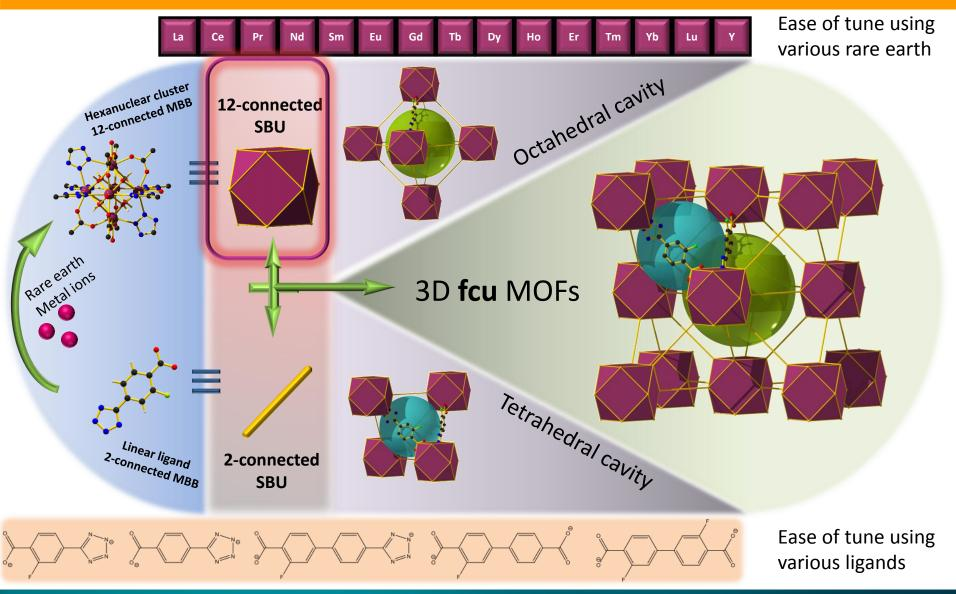
positioning of polarizing tetrazolate moieties and fluoro-groups that decorate the exposed inner surfaces of the confined conical cavities). These features permitted a systematic gas sorption study to evaluate/elucidate the effects of distinctive parameters on CO_2 -MOF sorption energetics. Our study supports the importance of the synergistic effect of exposed open metal sites and proximal highly localized charge density toward materials with enhanced CO_2 sorption energetics.

King Abdullah University of **Science and Technology**



FMD³

Tunable Rare-Earth fcu-MOFs Platform



Xue, D. -X. et. al. J. Am. Chem. Soc. 2013, 135, 7660-7667.

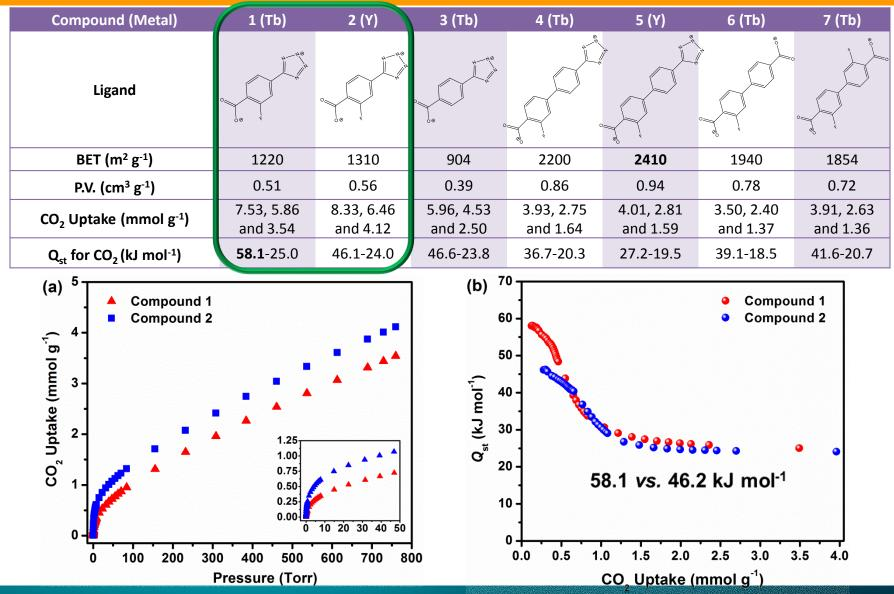
KAUST

FMD³

King Abdullah University of Science and Technology



Porosity and CO₂ Adsorptions

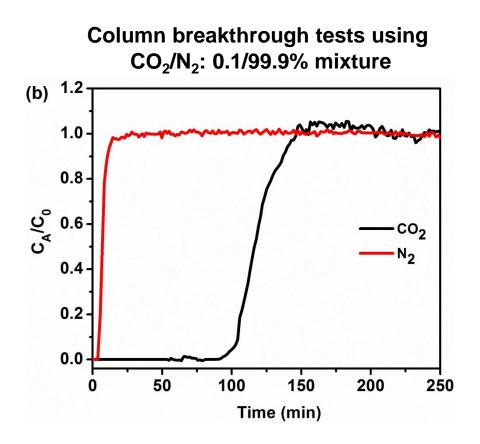


Xue, D. –X. et. al. J. Am. Chem. Soc. 2013, 135, 7660-7667.





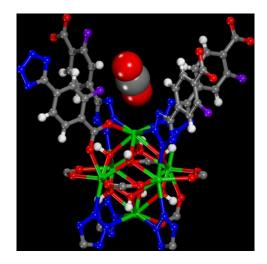
Traces and Low CO₂ concentration removal. Column Breakthrough




CO₂/N₂ (0.1/99.9%): ca. 1051

Xue, D. -X. et. al. J. Am. Chem. Soc. 2013, 135, 7660-7667.

Conical pockets decorated with –F, -OH moieties and tetrazolate groups (proximal to Oms)





FMD³



SiF₆ MOF Platform

LETTER

doi:10.1038/nature11893

Porous materials with optimal adsorption thermodynamics and kinetics for CO₂ separation

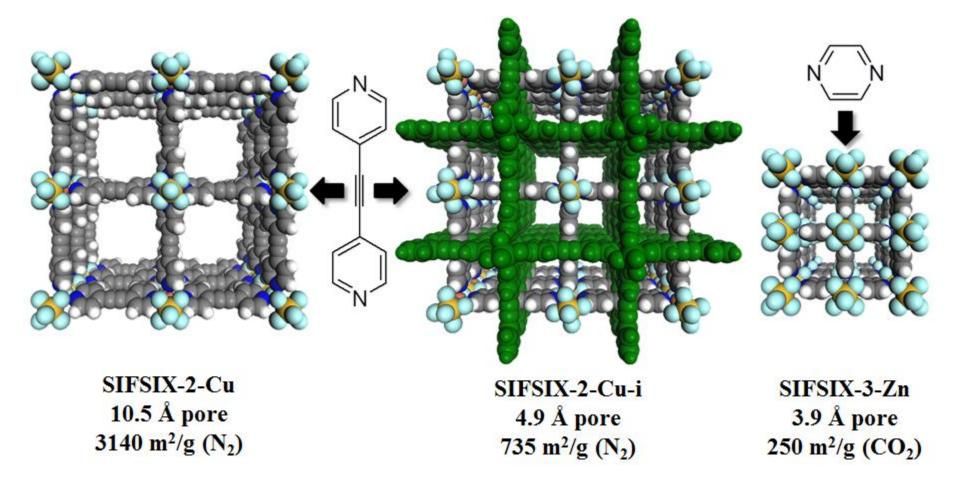
Patrick Nugent¹*, Youssef Belmabkhout²*, Stephen D. Burd¹, Amy J. Cairns², Ryan Luebke², Katherine Forrest¹, Tony Pham¹, Shengqian Ma¹, Brian Space¹, Lukasz Wojtas¹, Mohamed Eddaoudi^{1,2} & Michael J. Zaworotko¹

The energy costs associated with the separation and purification of industrial commodities, such as gases, fine chemicals and fresh water, currently represent around 15 per cent of global energy production, and the demand for such commodities is projected to triple by 2050 (ref. 1). The challenge of developing effective separation and purification technologies that have much smaller energy footprints is greater for carbon dioxide (CO_2) than for other gases; in addition to its involvement in climate change, CO_2 is an impurity in natural gas, biogas (natural gas produced from biomass), syngas (CO/H_2 , the main source of hydrogen in refineries) and many other gas streams. In the context of porous crystalline

that are pillared via SiF_6^{2-} anions ('SIFSIX') in the third dimension to form three-dimensional nets with primitive cubic topology¹³.

 $[Cu(4,4'-bipyridine)_2(SiF_6)]_m$ a prototypal primitive-cubic net that remains one of the best sorbents for CH₄ as measured by volumetric uptake¹⁴, exhibits highly selective CO₂ uptake versus both CH₄ and N₂ at 1 bar and 298 K (ref. 15). In the absence of UMCs or amine groups, we attributed this behaviour to favourable interactions between CO₂ and SIFSIX. This compound, which we call here SIFSIX-1-Cu, exhibits one-dimensional square channels (pore size 9.54 Å; here and throughout this Letter, pore sizes are given as diagonal dimensions) aligned by a periodic array of SIFSIX pillars, and is prototypical for a class of FMD³

pyrazine/Zn 2-D periodic 4⁴ square grids pillared by SiF₆ anions

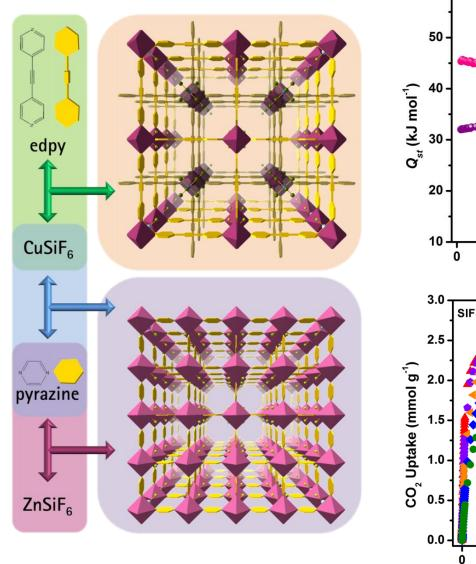


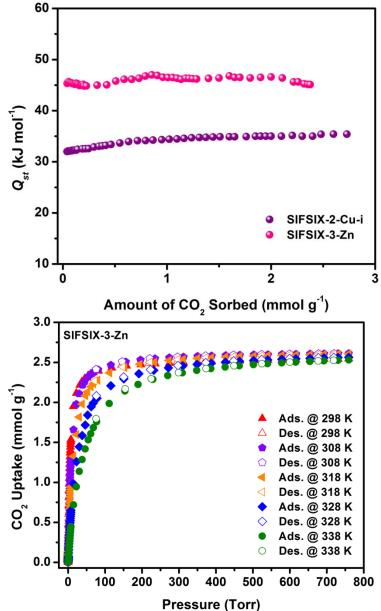
Nugent, P, Belmabkhout, Y et al (2013) Nature 494 (7439) ,80-84, Patent Pending

KAUST

FMD³







Nugent, P, Belmabkhout, Y et al (2013) Nature 494 (7439) ,80-84, Patent Pending

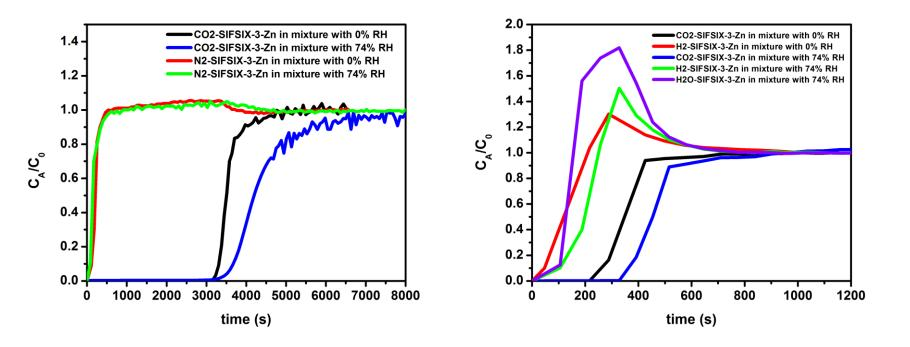
FMD³

King Abdullah University of Science and Technology



CO₂/N₂ and CO₂/H₂ separation using SIFSIX-3-Zn MOFs- Effect of humidity

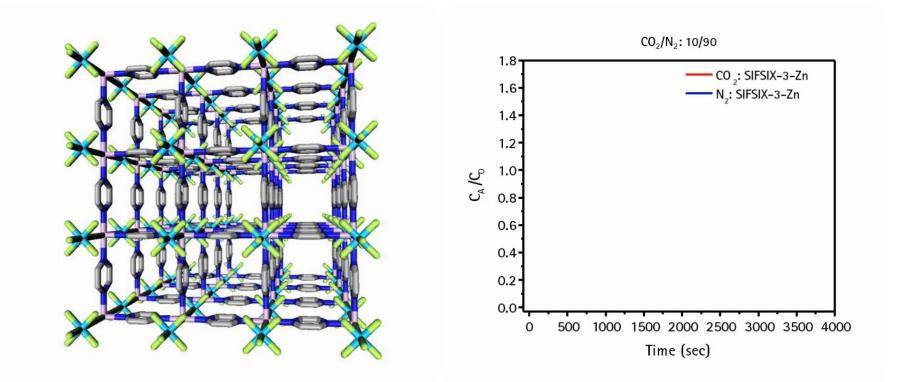
CO_2/N_2 (flue gas)and CO_2/H_2 (syngas) mixtures adsorption - column breakthrough adsorption tests in humid conditions







Column breakthrough test: CO₂/N₂: 10/90 mixture



Nugent, P, Belmabkhout, Y et al (2013) Nature 494 (7439) ,80-84, Patent Pending

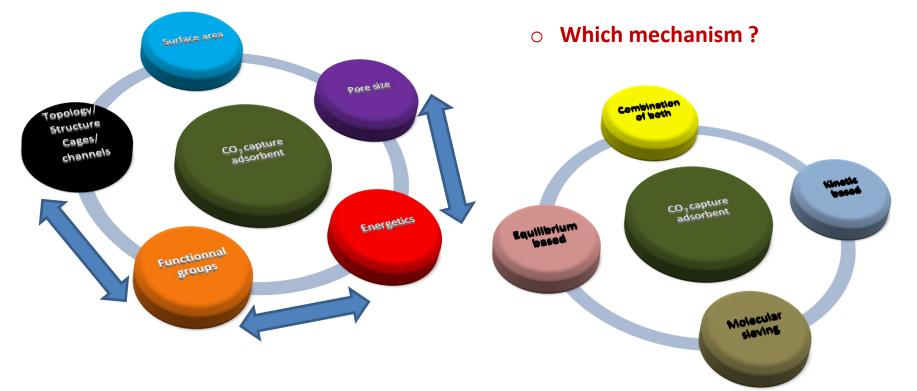


King Abdullah University of Science and Technology



What we have learned so far ?

What is the key properties of an adsorbent to be suitable for CO₂ removal at different concentrations ?







Same concept with other materials

w.sciencemag.org on December 6, 2015

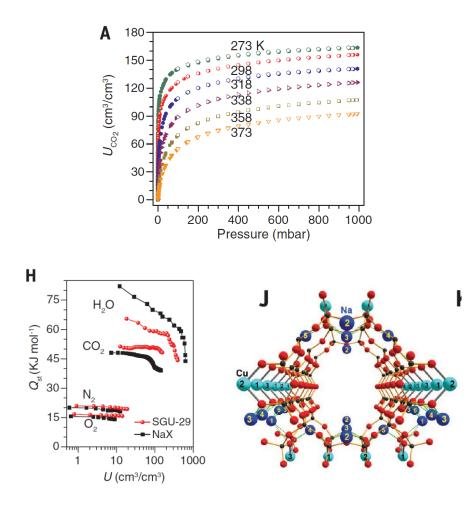
SEPARATION MEMBRANES

CO₂ capture from humid flue gases and humid atmosphere using a microporous coppersilicate

Shuvo Jit Datta,¹ Chutharat Khumnoon,¹ Zhen Hao Lee,¹ Won Kyung Moon,¹ Son Docao,¹ Thanh Huu Nguyen,¹ In Chul Hwang,¹ Dohyun Moon,² Peter Oleynikov,³ Osamu Terasaki,^{3,4,5} Kyung Byung Yoon¹*

Capturing CO₂ from humid flue gases and atmosphere with porous materials remains costly because prior dehydration of the gases is required. A large number of microporous materials with physical adsorption capacity have been developed as CO₂-capturing materials. However, most of them suffer from CO₂ sorption capacity reduction or structure decomposition that is caused by co-adsorbed H₂O when exposed to humid flue gases and atmosphere. We report a highly stable microporous coppersilicate. It has H₂O-specific and CO₂-specific adsorption sites but does not have H₂O/CO₂-sharing sites. Therefore, it readily adsorbs both H₂O and CO₂ from the humid flue gases and atmosphere, but the adsorbing H₂O does not interfere with the adsorption of CO₂. It is also highly stable after adsorption of H₂O and CO₂ because it was synthesized hydrothermally.

forts to curtail the increase in atmospheric CO₂ concentrations rely on the development of economical methods of capturing CO₂ from flue gas and the atmosphere (*I*-5). One possible approach involves capture of CO₂ by physical adsorption on microporous materials that have high surface areas. To date, various materials that have high CO₂ sorption capabilities at 298 K have been developed. They include zeolites Using a gel consisting of sodium silicate and copper sulfate, we synthesized microporous coppersilicate crystals of uniform size and shape (see supplementary materials). The crystals, which we call SGU-29, have a square bipyramid crystal morphology, which suggests that each crystal has pseudo-four-fold symmetry along the axis (assigned later as the *c* axis) from the center of the square to the top of the pyramid. Two typical







Same concept with other materials



View Article Online

ChemComm

COMMUNICATION



Cite this: Chem. Commun., 2016, 52, 1851

Received 30th September 2015, Accepted 1st December 2015

DOI: 10.1039/c5cc08172f

www.rsc.org/chemcomm

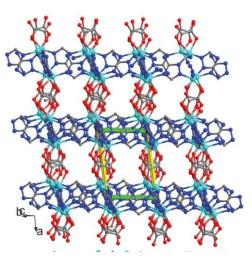
Porosity enhancement assisted by an unusual gate opening has been realized in an exceptionally rigid ultra-microporous framework. The gate-opening has been attributed to the presence of symmetrically positioned Zn–O bonds of the Zn–oxalate units that facilitate subtle swiveling motion resulting in a drastic improvement (42%) in the CO₂ capacity without compromising the CO₂/N₂ selectivity.

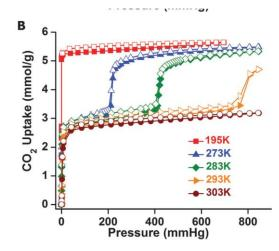
Enhancing the carbon capture capacities of a rigid ultra-microporous MOF through gate-opening at low CO_2 pressures assisted by swiveling oxalate pillars⁺

Aparna Banerjee, Shyamapada Nandi, Parveen Nasa and Ramanathan Vaidhyanathan*

change in the porosity of the materials and thereby in the gas capacity. $^{7} \ \,$

MOFs are most commonly synthesized solvothermally, thus solvents play a crucial role in deciding their structure, texture, and phase purity. The dynamic role of solvents in deciding the structure of MOFs has been evoked both theoretically and evolution energy and the reaction





King Abdullah University of Science and Technology





Recent finding (2014)



ARTICLE

FMD³

Received 9 Nov 2013 Accepted 28 May 2014 Published 25 Jun 2014

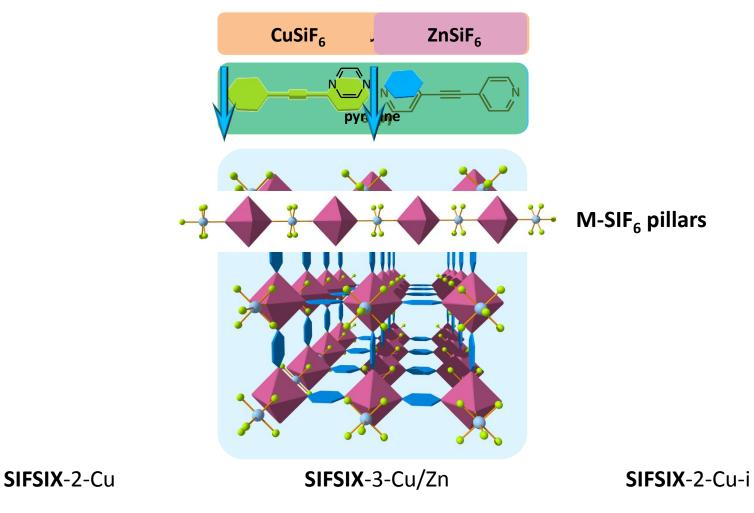
OPEN DOI: 10.1038/ncomms5228

Made-to-order metal-organic frameworks for trace carbon dioxide removal and air capture

Osama Shekhah^{1,*}, Youssef Belmabkhout^{1,*}, Zhijie Chen¹, Vincent Guillerm¹, Amy Cairns¹, Karim Adil¹ & Mohamed Eddaoudi¹

KAUST

SIFSIX based MOFs



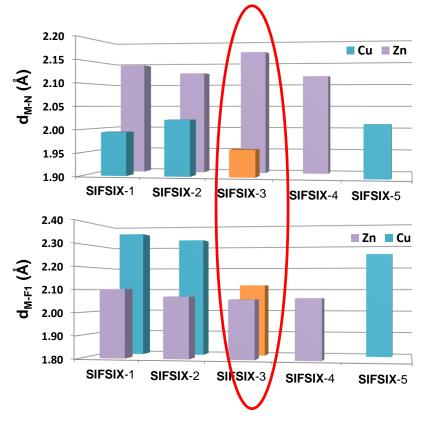
Shekhah, O, Belmabkhout, Y et al (2013). Nature Commun 2014, 5, 4228

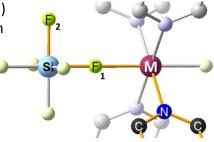




SIFSIX-3-Cu MOFs. Interatomic distances in SIFSIX based MOFs.

The rational is based on conventional coordination chemistry suggesting that replacement of Zn(II) by Cu(II) to form an iso-structural **SIFSIX**-3-Cu will potentially induce an additional pore contraction due to Jahn-Teller distortions of the octahedral coordination geometry of Cu(II), CuN₄F₂.





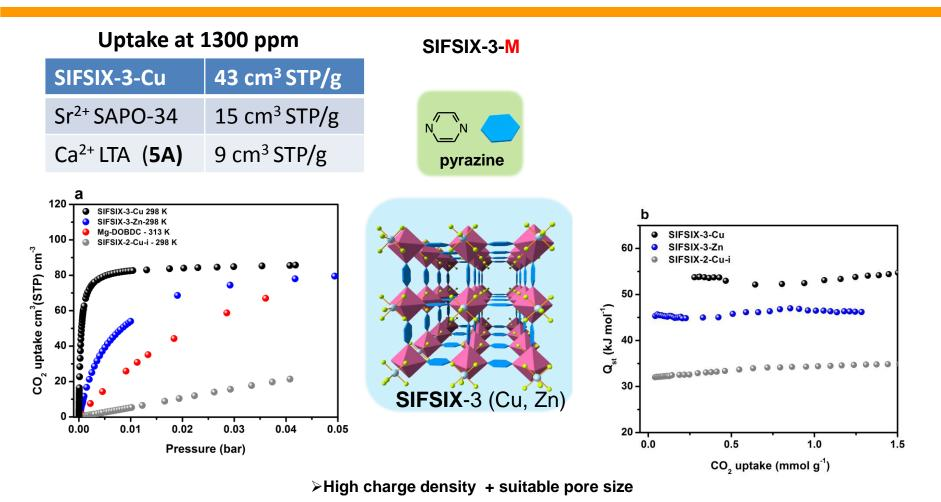
MOF	d _{M-N}	d _{M-F1}	D _{Si-F1}	D _{Si-F2}	reference	Ligand
	(Å)	(Å)	(Å)	(Å)†		0.0
SIFSIX-1-Zn	2.157	2.082	1.757	1.600	38	
	2.131	2.122	1.720	1.650	39	
SIFSIX-1-Cu	2.007	2.379	1.703	1.672	40	
	2.009	2.357	1.698	1.609	41	
	1.966	2.336	1.692	1.685	42	
SIFSIX-2-Zn	2.125	2.069	1.698	1.668	39	
SIFSIX-2-Cu	2.027	2.300	1.684	1.684	43	
SIFSIX-2i-Cu	2.015	2.353	1.693	1.679	43	
SIFSIX-3-Zn	2.172	2.057	1.747	1.657	44	
SIFSIX-3-Cu	1.958	2.119	1.834	1.651	this work	
SIFSIX-2D-Cu	2.061*	2.402	1.727	1.688	44] 🛀
SIFSIX-2D-H ₂ O-Cu	2.031	2.412	1.695	1.675	42	
SIFSIX-4-Zn	2.117	2.062	1.712	1.653	39	
SIFSIX-5-Cu	2.012	2.258	1.727	1.681	40	



King Abdullah University of

Science and Technology

KAUST



>Enhanced charge density by pore contraction

FMD³

King Abdullah University of Science and Technology KAUST

CO₂ separation/capture in our life





Conclusion

- In-depth understanding of what are crucial measures for physical adsorbents to be used in CO₂ capture
- Because of the high degree of tunability of MOFs we confirmed the discovery of new separation concept involving the combination of thermodynamics and Kinetics
- Synergetic effect between the presence of uniform charge density and suitable pore size allow to unveil physical adsorbents with high selectivity and uptake for CO₂ (similar to MEA) but with much Lower heat and temperature for regeneration.
- Porosity
 - Channel based adsorbents are more suitable for separation in general and CO₂ in particular
 - Suitable pore size is critical for gas separation in CO₂ capture in particular
 - Surface area is not crucial parameter to develop materials for CO₂ capture

KAUST

FMD³

King Abdullah University of Science and Technology

THE CONTRACT OF A PARTY OF A PART



Acknowledgment

Bann (nnnn)







Thank you

کاوست

KAUS

جامعة الملك عبدالله للعلوم والتقنية King Abdullah University of Science and Technology

THUI

KAUST