University of Nebraska - Lincoln

DigitalCommons@University of Nebraska - Lincoln

Historical Materials from University of Nebraska-Lincoln Extension

Extension

1996

G96-1287 Design of a Spring-Loaded Gate Latch For Swine **Breeding Facilities**

Donald G. Levis University of Nebraska-Lincoln, donlevis@hotmail.com

Charlie Gilmore Pork Producer, Linn Grove, IA

Gerald R. Bodman University of Nebraska - Lincoln

Follow this and additional works at: https://digitalcommons.unl.edu/extensionhist




Part of the Agriculture Commons, and the Curriculum and Instruction Commons

Levis, Donald G.; Gilmore, Charlie; and Bodman, Gerald R., "G96-1287 Design of a Spring-Loaded Gate Latch For Swine Breeding Facilities" (1996). Historical Materials from University of Nebraska-Lincoln Extension, 604.

https://digitalcommons.unl.edu/extensionhist/604

This Article is brought to you for free and open access by the Extension at DigitalCommons@University of Nebraska -Lincoln. It has been accepted for inclusion in Historical Materials from University of Nebraska-Lincoln Extension by an authorized administrator of DigitalCommons@University of Nebraska - Lincoln.



Design of a Spring-Loaded Gate Latch For Swine Breeding Facilities

This publication offers plans and discussion of the spring-loaded gate latch used in swine breeding facilities.

Donald G. Levis, Extension Swine Specialist Charlie Gilmore, Pork Producer, Linn Grove IA Gerald R. Bodman, Extension Agricultural Engineer

Swine breeding facilities function more smoothly when gates have latches that can be worked easily and quickly. A gate latch should be designed so the latch can be released (or fastened) and the gate opened (or closed) with a continuous motion using only one hand. The illustrated gate latch design has worked well in a swine breeding facility. The latch design allows a gate in the partition between two breeding pens to swing into either breeding pen (*Figure 1*).

The design also allows breeding pen gates to be locked open when moving animals into a breeding pen. For the gate to be locked open an extra catch plate needs to be appropriately located for the solid shaft to lock into. Since this gate latch



allows a gate to swing at only one end, two gates that swing at opposite ends should be installed on the alley side of each breeding pen. Be sure all corner post are securely fastened to(or) in the floor so they will not move.

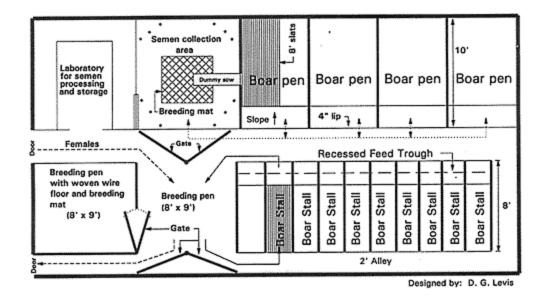


Figure 1. Hand-breeding/artificial insemination facility containing boars, breeding pens, semen collection pen and laboratory.

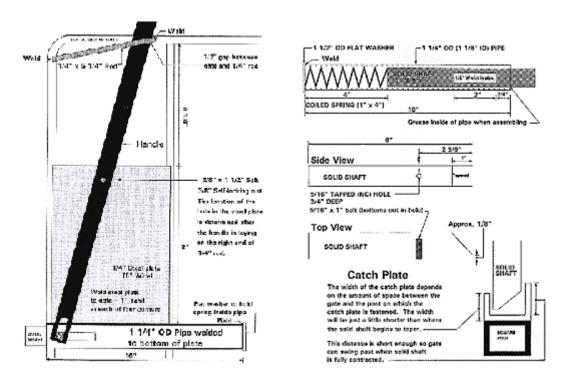
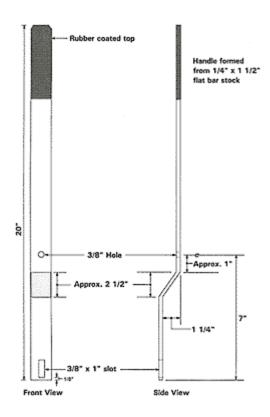


Diagram of latch (above) -- 50KB GIF

Catch plate diagram (above) -- 51KB GIF



Drawing of handle (above) -- 35KB GIF

File G1287 under: FARM BUILDINGS C-9, Swine Housing & Equipment Issued April 1996; 3,000 printed.

Issued in furtherance of Cooperative Extension work, Acts of May 8 and June 30, 1914, in cooperation with the U.S. Department of Agriculture. Elbert C. Dickey, Director of Cooperative Extension, University of Nebraska, Institute of Agriculture and Natural Resources.

University of Nebraska Cooperative Extension educational programs abide with the non-discrimination policies of the University of Nebraska-Lincoln and the United States Department of Agriculture.