



Cronfa - Swansea University Open Access Repository This is an author produced version of a paper published in: Quantum Cronfa URL for this paper: http://cronfa.swan.ac.uk/Record/cronfa43729 Paper: Postler, L., Rivas, Á., Schindler, P., Erhard, A., Stricker, R., Nigg, D., Monz, T., Blatt, R. & Müller, M. (2018). Experimental quantification of spatial correlations in quantum dynamics. Quantum, 2, 90 http://dx.doi.org/10.22331/q-2018-09-03-90 Released under the terms of a Creative Commons Attribution 4.0 International (CC-BY 4.0) license. This item is brought to you by Swansea University. Any person downloading material is agreeing to abide by the terms of the repository licence. Copies of full text items may be used or reproduced in any format or medium, without prior

of the repository licence. Copies of full text items may be used or reproduced in any format or medium, without prior permission for personal research or study, educational or non-commercial purposes only. The copyright for any work remains with the original author unless otherwise specified. The full-text must not be sold in any format or medium without the formal permission of the copyright holder.

Permission for multiple reproductions should be obtained from the original author.

Authors are personally responsible for adhering to copyright and publisher restrictions when uploading content to the repository.

http://www.swansea.ac.uk/library/researchsupport/ris-support/

Experimental quantification of spatial correlations in quantum dynamics

Lukas Postler*¹, Ángel Rivas*^{2,3}, Philipp Schindler¹, Alexander Erhard¹, Roman Stricker¹, Daniel Nigg¹, Thomas Monz¹, Rainer Blatt^{1,4}, and Markus Müller⁵

Correlations between different partitions of quantum systems play a central role in a variety of many-body quantum systems, and they have been studied exhaustively in experimental and theoretical re-Here, we investigate dynamical correlations in the time evolution of multiple parts of a composite quantum system. A rigorous measure to quantify correlations in quantum dynamics based on a full tomographic reconstruction of the quantum process has been introduced recently [A. Rivas et al., New Journal of Physics, 17(6) 062001 (2015).]. In this work, we derive a lower bound for this correlation measure, which does not require full knowledge of the quantum dynamics. Furthermore we also extend the correlation measure to multipartite systems. We directly apply the developed methods to a trapped ion quantum information processor to experimentally characterize the correlations in quantum dynamics for twoand four-qubit systems. The method proposed and demonstrated in this work is scalable, platform-independent and applicable to other composite quantum systems and quantum information processing architectures. We apply the method to estimate spatial correlations in environmental noise processes, which are crucial for the performance of quantum error correction procedures.

1 Introduction

Correlations play a central role in quantum physics. A wide range of quantum effects including apparently disconnected topics, such as Bell inequalities or quantum phase transitions, can be analyzed by considering correlations. In most of the cases these correlations refer to those shared between different parties of a multipartite quantum state, i.e. describing the statistics of a system's observables at a given time. These correlations, both classical and quantum, have been extensively studied, quantified, and classified (see for instance [1–3]). A different kind of correlations, subject of less attention, are dynamical correlations. These account for the fact that the dynamics of one part of a system may not be statistically independent from the dynamics of the other parts. Dynamical correlations in quantum systems are the basis of many phenomena ranging from super-radiance [4] over super-decoherence [5] to sub-radiance [6] in atomic gases. Furthermore, the study of dynamical correlations is of central importance in various research areas, such as e.g. photosynthesis and excitation transfer dynamics [7–12], driven-dissipative phase transitions [13–17] and quantum metrology [18].

In the context of quantum information, the treatment of spatial correlations is highly important, but usually limited to the extreme cases of either completely uncorrelated noise with an independent noise source for each qubit, or completely correlated noise modeled by a single noise source with equal strength on all qubits [19]. One

¹Institut für Experimentalphysik, Universität Innsbruck, Technikerstr. 25, A-6020 Innsbruck, Austria

²Departamento de Física Teórica I, Universidad Complutense, 28040 Madrid, Spain

³CCS-Center for Computational Simulation, Campus de Montegancedo UPM, 28660 Boadilla del Monte, Madrid, Spain

⁴Institut für Quantenoptik und Quanteninformation, Österreichische Akademie der Wissenschaften, Otto-Hittmair-Platz 1, A-6020 Innsbruck, Austria

⁵Department of Physics, College of Science, Swansea University, Singleton Park, Swansea - SA2 8PP, United Kingdom August 30, 2018

^{*}These authors contributed equally to this work.

consequence of the latter type of correlations are decoherence-free subspaces [20–24], which can be exploited in quantum information processing to extend the storage time of quantum states in noisy systems. Understanding and quantifying these dynamical correlations is highly relevant for the performance of quantum error correction protocols [19], as correlated errors can undermine the fault-tolerant operation of quantum error correcting procedures [25]. Here, theory studies focusing on spatially correlated noise [26–32] have shown that in particular the distance-dependence of correlated noise can be crucial as to whether or not modified versions of the threshold theorem [33, 34] do hold. It is crucial that not only the noise strength is below a critical value, but also that (unwanted) interactions between qubits decay sufficiently quickly with increasing distance. In order to assess whether or not these conditions are met in experimental quantum processors, theoretically well-founded and practically applicable methods to characterize the strength as well as the distance-dependence of spatial correlations are required. Such tools become particularly important in scalable quantum information processing architectures: There, it is forseeable that the noise environment will not be fully correlated in processors consisting of multiple smaller units that are interconnected by quantum channels. Noisy connection channels may introduce spatial correlations in the system's dynamics. Similar considerations apply in distributed quantum systems that are interconnected by flying qubits.

Recently, we proposed and explored a measure to rigorously quantify dynamical correlations [35]. Inspired by the metrics that can be employed to quantify the amount of correlations within quantum states, a method to quantify dynamical correlations from tomographic data was proposed with the following features:

- It is a normalized quantity that is zero if and only if the dynamics are uncorrelated. In particular, it is constructed in terms of an information measure and does not rely on any assumptions or a priori knowledge of the underlying dynamics.
- 2. The quantifier introduces a hierarchy of quantum dynamics by enforcing a partial order relation between dynamics, i.e. a way to

quantitatively compare whether one bipartite dynamic is more or less correlated (with respect to the evolution of its parts) than another. This partial ordering is known as a fundamental law of a resource theory [1, 36– 42]. This law states that the amount of correlations of some given dynamics cannot increase by adding uncorrelated dynamics to it, i.e. a process for the quantifier equals zero. This ordering property for the amount of dynamical correlations is analogous to the fundamental law in the resource theory of entanglement [1, 3]. There, it refers to the fact that entanglement cannot increase under application of local operations and classical communication (LOCC).

3. The measure establishes a rigorous theoretical framework that allows for a definition and the study of maximally correlated dynamics and the properties that such dynamics need to fulfill [35]. Again, the concept of maximally correlated dynamics is analogous to the one of maximally entangled states in the resource theory of entanglement.

Whereas the proposed quantifier for dynamical correlations [35] allows one to study correlated dynamics in a variety of contexts, its general applicability comes at the price of requiring full knowledge of the quantum dynamics. Experimentally, this requires quantum process tomography of the full system which is only feasible in small-scale systems, and has been experimentally demonstrated for up to three qubits [43], and quickly becomes impractical for quantum systems of larger size. Within this work, we therefore derive a efficiently measurable lower bound of the quantifier applicable also to larger systems.

By applying the quantifier to a two-qubit trapped-ion quantum information processor the amount of correlations is extracted from a reconstructed process matrix. Furthermore the quantifier's lower bound is determined for dynamics in systems consisting of four trapped-ion qubits. We investigate in detail the noise dynamics and its correlations for different physical encodings of the qubits that lead to different correlation characteristics. Our findings underline the importance of experimentally informed choices of qubit encodings in the presence of spatially correlated noise in the context of quantum computing and quantum error correction.

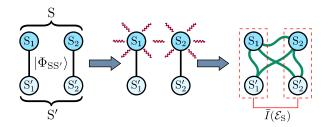


Figure 1: Schematic illustration of the measurement of \bar{I} in a composite system S. At the beginning of the protocol subsystems S_1 and S_2 are maximally entangled with S_1' and S_2' , respectively. The dynamics of interest is subsequently acting on S and leaves the whole system in a product state or a correlated state with respect to $S_1S_1'|S_2S_2'$ depending on the amount of correlations in the dynamics.

The presented work is structured as follows: In Sec. 2 we introduce and review the correlation measure proposed in [35]. We present the derivation of a lower bound of the measure in Sec. 3, followed by a generalization to multipartite systems in Sec. 4. Finally, we present an investigation of noise dynamics in a trapped-ion system in Sec. 5.

2 Measure for Spatial Correlations in Quantum Dynamics

In the following we review the correlation measure suggested in [35], which is based on the Choi-Jamiołkowski isomorphism [44, 45], provid-

ing a one-to-one mapping of the dynamics in a quantum system to a quantum state of a larger system. The mathematical construction underlying the isomorphism can be summarized as follows: consider a bipartite system $S = S_1 \otimes S_2$, as shown in Fig. 1. Then, the idea is to initially prepare a pair of maximally entangled states $|\psi^+\rangle = \frac{1}{\sqrt{d}} \sum_{k=0}^{d-1} |kk\rangle$ between every part S_1 and S_2 with two respective ancilla systems S_1' and S_2' of the same dimension,

$$|\Phi_{SS'}\rangle \equiv \left|\psi^{+}\right\rangle_{S_{1}S'_{1}} \left|\psi^{+}\right\rangle_{S_{2}S'_{2}} = \frac{1}{d} \sum_{k=0}^{d-1} |kk\rangle \sum_{l=0}^{d-1} |ll\rangle,$$
(1)

where d is the dimension of the subsystems S_1 and S_2 , assumed to be the same for both of them for simplicity. Then the part $S = S_1 \otimes S_2$ of the state $|\Phi_{SS'}\rangle$ evolves according to a dynamical process that is given by the map \mathcal{E}_{S} , and which leaves the part $S' = S'_1 \otimes S'_2$ unperturbed. After the evolution, the final Choi-Jamiołkowski state $\rho_S^{CJ} = \mathcal{E}_S \otimes \mathbb{1}_{S_1'S_2'}(|\Phi_{SS'}\rangle\langle\Phi_{SS'}|)$ is a product state with respect to the bipartition $S_1S_1'|S_2S_2'$, $ho_{S}^{CJ} =
ho_{S_1S_1'} \otimes
ho_{S_2S_2'}$, if and only if the dynamics are uncorrelated, $\mathcal{E}_{S} = \mathcal{E}_{S_1} \otimes \mathcal{E}_{S_2}$. This result follows from the one-to-one correspondence between the map \mathcal{E}_{S} and ρ_{S}^{CJ} . In contrast, if the process on the composite system is correlated, then the resulting state $\rho_{\rm S}^{\rm CJ}$ is correlated as well. A quantifier \bar{I} which suitably reflects the amount of correlations in $\rho_{\rm S}^{\rm CJ}$ and thus in the process $\mathcal{E}_{\rm S}$ is the quantum mutual information [46], given by the following definition:

$$\bar{I}(\mathcal{E}_{S}) := \frac{1}{4 \log d} \left[S\left(\rho_{S}^{CJ}|_{S_{1}S_{1}'}\right) + S\left(\rho_{S}^{CJ}|_{S_{2}S_{2}'}\right) - S(\rho_{S}^{CJ}) \right], \tag{2}$$

with $S(\cdot) = -\mathrm{Tr}[(\cdot)\log(\cdot)]$ the von Neumann entropy evaluated for $\rho_{\mathrm{S}}^{\mathrm{CJ}}$ and the reduced density operators $\rho_{\mathrm{S}}^{\mathrm{CJ}}|_{\mathrm{S_1S_1'}} := \mathrm{Tr}_{\mathrm{S_2S_2'}}\left(\rho_{\mathrm{S}}^{\mathrm{CJ}}\right)$ and $\rho_{\mathrm{S}}^{\mathrm{CJ}}|_{\mathrm{S_2S_2'}} := \mathrm{Tr}_{\mathrm{S_1S_1'}}\left(\rho_{\mathrm{S}}^{\mathrm{CJ}}\right)$.

Leaving aside the normalization factor $\frac{1}{4\log d}$, this quantifier can be intuitively understood as the amount of information that is needed to distinguish the actual dynamics \mathcal{E}_{S} from the individual dynamics of its parts $\mathcal{E}_{S_1} \otimes \mathcal{E}_{S_2}$ [47]. Namely, the information that is lost when $\mathcal{E}_{S_1} \otimes \mathcal{E}_{S_2}$ is taken as an approximation of \mathcal{E}_{S} . The normalized quantity $\bar{I} \in [0,1]$ quantifies this information rel-

ative to the maximum value it can take on all possible processes.

Furthermore, \bar{I} fulfills the equation

$$\bar{I}\left[(\mathcal{L}_{S_1} \otimes \mathcal{L}_{S_2})(\mathcal{E}_{S})(\mathcal{R}_{S_1} \otimes \mathcal{R}_{S_2})\right] \leq \bar{I}(\mathcal{E}_{S})$$
 (3)

for all local dynamical maps \mathcal{L}_{S_1} , \mathcal{L}_{S_2} , \mathcal{R}_{S_1} , and \mathcal{R}_{S_2} that might act before and after the actual, possibly correlated dynamics \mathcal{E}_S [35]. Equation (3) states that the amount of correlations of the dynamics \mathcal{E}_S cannot increase by composition with uncorrelated maps. In other words, if a process is a composition of a correlated and an uncorrelated part, the amount of correlations in

the composition has to be equal or smaller than the amount of correlation that is inherent to the correlated part. In fact, this is the fundamental law of the resource theory of correlated dynamics [35], where the correlations are considered as a resource, and the operations which do not increase the amount of this resource are uncorrelated maps.

For clarity, we remark that the use of an ancilla system S' is underlying the mathematical construction of the isomorphism, but is not required in an experimental determination Rather than reconstructing the Choiof I. Jamiołkowski state $\rho_{\rm S}^{\rm CJ}$ from quantum state tomography on the enlarged system SS', one can equivalently determine $\rho_{\rm S}^{\rm CJ}$ by reconstructing the dynamics \mathcal{E}_{S} by means of quantum process tomography on the physical system S [48]. Due to the Choi-Jamiołkowski isomorphism in both cases the number of real parameters to determine $(4^{N}(4^{N}-1))$ is the same and grows exponentially with the number of qubits. In the following sections we therefore provide alternative strategies to estimate I avoiding full tomography.

3 Lower Bound to \bar{I}

A lower estimate for \bar{I} can be obtained by performing correlation measurements on the subsystems S_1 and S_2 . Our central result is that the normalized quantity $\bar{I}(\mathcal{E}_S)$ is lower bounded by

$$\bar{I}(\mathcal{E}_{S}) \ge \frac{1}{8 \ln d} \frac{C_{\rho'}^{2}(X_{1}, X_{2})}{\|X_{1}\|^{2} \|X_{2}\|^{2}},$$
 (4)

with two local quantum observables X_1 and X_2 and $C_{\rho'}(X_1, X_2) = \langle X_1 \otimes X_2 \rangle_{\rho'} - \langle X_1 \rangle_{\rho'} \langle X_2 \rangle_{\rho'}$. $\rho' = \mathcal{E}_{S}(\rho)$ is the evolution of an initial product state ρ according to the dynamical map \mathcal{E}_{S} . Here $\|\cdot\|$ denotes the operator norm (the absolute value of the maximum eigenvalue) and we have taken the logarithms inside $\bar{I}(\mathcal{E}_{S})$ in Eq. (2) to be binary logarithms \log_2 (otherwise the natural logarithm $\ln d$ on the right hand side becomes multiplied by a different factor).

In order to prove Eq. (4), we use the relation between the mutual information and the quantum relative entropy $I(\rho_{AB}) = S(\rho_{AB} || \rho_A \otimes \rho_B)$ [49], so that by taking the bipartition $A = S_1 S_1'$ and $B = S_2 S_2'$, we rewrite Eq. (2) as

$$\bar{I}(\mathcal{E}_{S}) = \frac{1}{4 \log_2 d} S\left(\rho_{S}^{CJ} \middle\| \rho_{S}^{CJ} \middle\|_{S_1 S_1'} \otimes \rho_{S}^{CJ} \middle|_{S_2 S_2'}\right). \tag{5}$$

Then the fundamental law that composition with uncorrelated dynamics does not increase the correlatedness of dynamics, as expressed in Eq. (3), yields the inequality

$$\bar{I}(\mathcal{E}_{S}) \ge \frac{1}{4 \log_{2} d} S\left(\tilde{\rho}_{S}^{CJ} \middle\| \tilde{\rho}_{S}^{CJ} \middle|_{S_{1}S_{1}'} \otimes \tilde{\rho}_{S}^{CJ} \middle|_{S_{2}S_{2}'}\right). \tag{6}$$

Here, the state $\tilde{\rho}_{S}^{CJ} = [(\mathcal{E}_{S})(\mathcal{R}_{S_{1}} \otimes \mathcal{R}_{S_{2}})] \otimes \mathbb{1}(|\Phi_{SS'}\rangle\langle\Phi_{SS'}|)$ is obtained by composition of the dynamics \mathcal{E}_{S} with arbitrary local maps $\mathcal{R}_{S_{1}}$ and $\mathcal{R}_{S_{2}}$, i.e. maps that act only locally on S_{1} and S_{2} , respectively. Now, monotonicity of the relative entropy with respect to the partial trace [46] leads to the bound for the correlation measure

$$\bar{I}(\mathcal{E}_{S}) \ge \frac{1}{4 \log_{2} d} S\left(\tilde{\rho}_{S}^{CJ}|_{S} \|\tilde{\rho}_{S}^{CJ}|_{S_{1}} \otimes \tilde{\rho}_{S}^{CJ}|_{S_{2}}\right). \quad (7)$$

The trace over the subsystem S' on the Choi-Jamiołkowski state yields

$$\tilde{\rho}_{S}^{CJ}|_{S} := \operatorname{Tr}_{S'} \left\{ \left[(\mathcal{E}_{S})(\mathcal{R}_{S_{1}} \otimes \mathcal{R}_{S_{2}}) \right] \otimes \mathbb{1}(|\Phi_{SS'}\rangle \langle \Phi_{SS'}|) \right\}
= (\mathcal{E}_{S})(\mathcal{R}_{S_{1}} \otimes \mathcal{R}_{S_{2}}) \left(\frac{\mathbb{1}}{d^{2}} \right) = \mathcal{E}_{S}(\rho_{S_{1}} \otimes \rho_{S_{2}}) = \rho'.$$
(8)

where the local maps \mathcal{R}_{S_1} and \mathcal{R}_{S_2} are chosen such that $\rho_{S_1,S_2} := \mathcal{R}_{S_1,S_2}(\frac{1}{d})$. Moreover, since $\tilde{\rho}_S^{CJ}|_{S_1,S_2} = \operatorname{Tr}_{S_2,S_1}[\mathcal{E}_S(\rho_{S_1} \otimes \rho_{S_2})] := \rho'_{S_1,S_2}$, we

write Eq. (7) as

$$\bar{I}(\mathcal{E}_{S}) \ge \frac{1}{4\log_2 d} S(\rho' \| \rho'_{S_1} \otimes \rho'_{S_2}). \tag{9}$$

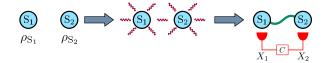


Figure 2: Schematic illustration of the measurement of the lower bound of \bar{I} . The system is prepared in a separable state $\rho=\rho_{\mathrm{S}_1}\otimes\rho_{\mathrm{S}_2}$ and correlations of the observables X_1 and X_2 are measured after the evolution.

Now we use the quantum Pinsker inequality [50]

$$S(\rho \| \sigma) \ge \frac{1}{2 \ln 2} \| \rho - \sigma \|_1^2,$$
 (10)

where the relative entropy is measured in bits, ρ and σ are density matrices and the trace norm is $||A||_1 = \text{Tr}\sqrt{A^{\dagger}A}$. Thus, we obtain

$$\bar{I}(\mathcal{E}_{S}) \ge \frac{1}{8(\log_{2} d)(\ln 2)} \|\rho' - \rho'_{S_{1}} \otimes \rho'_{S_{2}}\|_{1}^{2}
= \frac{1}{8 \ln d} \|\rho' - \rho'_{S_{1}} \otimes \rho'_{S_{2}}\|_{1}^{2}.$$
(11)

Finally, by considering two arbitrary observables on S_1 and S_2 , X_1 and X_2 respectively, the inequality $||A||_1 \ge \frac{\text{Tr}(AB)}{||B||}$ implies:

$$\bar{I}(\mathcal{E}_{S}) \ge \frac{1}{8 \ln d} \left\{ \frac{\text{Tr}[X_{1} \otimes X_{2}(\rho' - \rho'_{S_{1}} \otimes \rho'_{S_{2}})]}{\|X_{1} \otimes X_{2}\|} \right\}^{2}$$

$$= \frac{1}{8 \ln d} \frac{C_{\rho'}^{2}(X_{1}, X_{2})}{\|X_{1}\|^{2} \|X_{2}\|^{2}}.$$
(12)

Therefore the inequality from Eq. (4) is recovered. This result is useful because it allows us to estimate a lower bound of the amount of dynamical correlation only by preparing product states and measuring correlation functions. Specifically, the measurement protocol, also shown in Fig. 2, is as follows:

- 1. State preparation: The bipartite system is initially prepared in a product state $\rho = \rho_{S_1} \otimes \rho_{S_2}$.
- 2. Evolution: The state ρ evolves accordingly to the dynamical map \mathcal{E}_{S} to some state $\rho' = \mathcal{E}_{S}(\rho)$.
- 3. **Measurement**: Correlation measurements of two local quantum observables X_1 and X_2 are carried out, $C_{\rho'}(X_1, X_2) = \langle X_1 \otimes X_2 \rangle_{\rho'} \langle X_1 \rangle_{\rho'} \langle X_2 \rangle_{\rho'}$.

Of course, the tightness of the inequality depends on the choice of X_1 and X_2 , so in practice

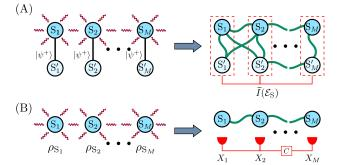


Figure 3: Schematic illustration of the multipartite correlation measure. (A) Choi-Jamiołkowski representation of the dynamics. The system is prepared in a product of maximally entangled states of 2M parties $\{S_j|S_j'\}$ and the dynamics affect only the subsystems S_j . If and only if the dynamics are correlated, the bipartitions $\{S_iS_i'|S_jS_j'\}$ will be entangled, yielding a nonzero \bar{I} . (B) Schematic depiction of the procedure to estimate a lower bound of \bar{I} . There, the system is prepared in a separable state $\rho_{S_1}\otimes\rho_{S_2}\cdots\otimes\rho_{S_M}$ and correlations in the dynamics appear as correlations C (see page 4) in a measurement of the observables X_j .

one has to make a well informed choice of observables, taking into account prior information about the system. Typically, one would choose observables that are orthogonal to the dominant noise operator in the system. However there is no simple and universal recipe to determine the observables giving the tightest lower bound. In particular, note that finding non-vanishing values of the lower bound as given by Eq. (4) allows one to reveal unexpected dynamical correlations if suitable observables have been estimated in any experiment.

4 Extension to multipartite systems

The approach to measure and estimate bipartite correlations can be extended to the multipartite case. In this situation, one has to specify what kind of correlations are the matter of interest. For instance, one may be interested in the amount of correlations shared between two parties of the system or between all parties. Figure 3 illustrates a generic situation where correlations among all systems are investigated.

For definiteness, suppose we consider the total amount of correlations, i.e. the amount of correlations shared by all parties (other cases can be analyzed in a similar manner). In that case, if the system S has M parties S_1, S_2, \ldots, S_M , we intro-

duce respective ancillary systems S'_1, S'_2, \ldots, S'_M and prepare a collection of M maximally entangled states between S_1 and S'_1 , S_2 and S'_2 , etc.

[see Fig. 3(A)]. The dynamics are then applied on the system S we want to study. The amount of total normalized correlations in the dynamics can be assessed by

$$\bar{I}(\mathcal{E}_{S}) := \frac{1}{2M \log d} S\left(\rho_{S}^{CJ} \middle\| \rho_{S}^{CJ} \middle\|_{S_{1}S'_{1}} \otimes \dots \otimes \rho_{S}^{CJ} \middle\|_{S_{M}S'_{M}}\right)
:= \frac{1}{2M \log d} \left\{ \left[\sum_{i=1}^{M} S\left(\rho_{S}^{CJ} \middle|_{S_{i}S'_{i}}\right) \right] - S\left(\rho_{S}^{CJ}\right) \right\},$$
(13)

where $\rho_{\mathrm{S}}^{\mathrm{CJ}}|_{\mathrm{S}_{i}\mathrm{S}_{i}'} = \mathrm{Tr}_{\{\forall \mathrm{S}_{j \neq i}\mathrm{S}_{j \neq i}'\}}(\rho_{\mathrm{S}}^{\mathrm{CJ}}).$

The lower bound for the multipartite setting can be applied as shown in Fig. 3(B), by measuring correlations. Mathematically the same steps as in the bipartite case [see Eq. (4)] can be applied, resulting in

$$\bar{I}(\mathcal{E}) \ge \frac{1}{4M \ln d} \frac{C_{\rho'}^2(X_1, \dots, X_M)}{\|X_1\|^2 \dots \|X_M\|^2}.$$
 (14)

Here, ρ' is the joint state after the evolution of an initial product state, X_1, \ldots, X_M are local observables for the parties S_1, \ldots, S_M , respectively, and

$$C_{\rho'}(X_1, \dots, X_M) = \langle X_1 \dots X_M \rangle_{\rho'} - \langle X_1 \rangle_{\rho'} \dots \langle X_M \rangle_{\rho'}. \tag{15}$$

This multipartite bound makes investigating correlation dynamics accessible in systems that are too large for full quantum process tomography, as the number of measurements increases only linearly compared to an exponential scaling for full quantum process tomography.

5 Application to experiments

In the following, we study the dynamics of spatial correlations of noise processes in a trapped ion quantum information processor [51]. In Sec. 5.1 we analyze the temporal development of the spatial correlation estimator \bar{I} to determine the degree of spatial correlations in a two-qubit register. For this, we perform full quantum process tomography on qubit registers with varying degree of correlations which yields following behaviour:

a) Fully correlated noise enables decoherence free subspaces (DFS) [52] and thus the correlation quantifier increases with decoherence, eventually reaching a steady state for times larger than the single qubit coherence time when all single qubit coherences have vanished but coherences in the DFS survive. For purely dephasing noise the saturation value is $\bar{I} = 0.125$ (see Appendix).

- b) Partially correlated dynamics do not feature a full DFS and thus also, after an initial stage of increasing spatial correlations, the correlations will vanish in the limit of infinite waiting times. More precisely, the correlations will start to decrease when the individual constituents of the imperfect DFS suffer substantial dephasing.
- c) For uncorrelated dynamics the quantifier should not detect any statistically significant correlations.

In 5.2 we utilize the lower bound to \bar{I} to characterize dynamics in a system consisting of four qubits. Initially, we investigate the two-body correlators as a function of qubit distance in the register. Following that, we investigate the four-body spatial correlations for different qubit encodings.

In the experimental platform used to implement the two protocols each qubit is encoded in the $4S_{1/2}$ and $3D_{5/2}$ states of a single $^{40}\mathrm{Ca}^+$ ion of a string of ions trapped in a macroscopic linear Paul trap [51]. Doppler cooling of the ion crystal is performed on a short-lived cycling transition between the $4S_{1/2}$ and the $4P_{1/2}$ levels, as illustrated in Fig. 4. The same transition is used to detect the qubit state via the electron shelving scheme [51]. Two additional repumping lasers ensure that the ion does not get trapped in a dark state and enable resetting from the long-lived $3D_{5/2}$ state. A more detailed description of the toolset and the experimental setup used can be found in [51].

To manipulate the state of the qubit two different laser beams are used: A global beam effectively illuminates all ions in the chain with equal power and allows rotations on the Bloch sphere of all qubits simultaneously. Therefore interactions of the following form are possible:

$$R_{\phi}(\theta) = e^{-i\frac{\theta}{2}S_{\phi}},\tag{16}$$

where $S_{\phi} = \sum_{i=0}^{N} (\sigma_x^{(i)} \cos \phi + \sigma_y^{(i)} \sin \phi)$ with $\sigma_{x,y}^{(i)}$ being single-qubit Pauli matrices acting on qubit i

To perform local operations on single qubits an addressed beam is available. This tightly focused beam is steered along the ion chain via an electro-optical deflector. By driving the qubit transition on resonance or in a detuned way, two types of rotations can be realised:

$$R_{\phi}^{(j)}(\theta) = e^{-i\frac{\theta}{2}(\sigma_x^{(j)}\cos\phi + \sigma_y^{(j)}\sin\phi)}$$
 and
$$S_z^{(j)}(\theta) = e^{-i\frac{\theta}{2}\sigma_z^{(j)}}.$$
 (17)

With this control toolset at hand we are able to prepare the qubits in the required initial state, encode them in different Zeeman sublevels and perform quantum process tomography.

The degree of noise correlations between individual qubits can be tuned by encoding them in Zeeman states with differing magnetic field susceptibility. In $^{40}\mathrm{Ca}^+,$ there exist multiple possibilities to encode a qubit in the Zeeman levels of the $4S_{1/2}$ and $3D_{5/2}$ states as shown in Fig. 4. The susceptibility of the qubits to the magnetic field ranges from -2.80 MHz/G to +3.36 MHz/G, which allows us to tune not only the coherence

time of the individual qubits but also the correlations between qubits, when magnetic field fluctuations are the dominant noise source. Understanding the dephasing dynamics, and in particular noise correlations, in registers containing qubits in different encodings is essential in the context of error mitigation and quantum error correction: this understanding will be needed to determine the viability of an approach to build, e.g. functional logical qubits, in complementary approaches either based on the use of spectroscopic decoupling of ion qubits, as compared to, e.g., shuttling-based protocols [53].

5.1 Determining the degree of spatial correlation

In the following we consider dephasing dynamics that is caused by a magnetic field acting on a string of two ions. The various qubit-states have different susceptibility to magnetic field fluctuations, given by the Landé g factors g_i of the involved Zeeman substates. The phase that qubit i accumulates during the time evolution is

$$\phi_i(t) = \int_0^t d\tau B(\tau) \mu_b g_i$$

with the magnitude of the magnetic field $B(\tau)$ and the Bohr magneton μ_b . The magnetic field fluctuations are modeled by multiple random implementations of B(t). The time evolution for a single implementation can then be expressed as:

$$U = e^{-i\phi_1(\sigma_1^z + g\sigma_2^z)}. (18)$$

with the ratio of the Landé factors $g = g_2/g_1$. In order to estimate the dynamics under a dephasing decay, one needs to average the evolution over many noise realizations with random phases. A detailed analysis of the expected decay for qubits with different susceptibility to magnetic fields is given in the Appendix, Sec. A.

In the experiment we are investigating the following qubit configurations that implement dephasing and spontaneous decay dynamics:

a) Configuration 1: For the realization of maximally correlated dephasing dynamics, both qubits are encoded in the $\left|4S_{1/2},m_S=-1/2\right>$ and $\left|3D_{5/2},m_S=-5/2\right>$ states. This encoding is referred to as encoding **A** hereinafter, and

corresponds to the green markers in Fig. 4. Both qubits have a susceptibility to the magnetic field of $-2.80 \,\mathrm{MHz/G}$, leading to identical susceptibility coefficients (g=1) (see Eq. (18)).

- b) Configuration 2: To introduce an asymmetric dephasing dynamics, one qubit is encoded in $\bf A$ and the second is encoded in the states $\left|3D_{1/2},m_S=-1/2\right>$ and $\left|3D_{5/2},m_S=-5/2\right>$ respectively. This encoding is referred to as encoding $\bf B$ hereinafter, and corresponds to the blue markers in Fig. 4. Their different susceptibilities to magnetic field noise of -2.80 MHz/G and +3.36 MHz/G introduce unequal dephasing and therefore affect correlations between the qubits, corresponding to the susceptibility coefficients (g=-0.83).
- c) Configuration 3: Uncorrelated dynamics can be engineered by introducing spontaneous decay. In this scenario, both qubits are encoded in Encoding A. A laser pulse resonant with the $3D_{5/2} \leftrightarrow 4P_{3/2}$ transition at 854 nm shortens the effective lifetime of the exited state by inducing a spontaneous decay to the $4S_{1/2}$, $m_S = -1/2$ level via the $3P_{3/2}$, $m_S = -3/2$ level. This pump process implements an uncorrelated noise process that can be modeled as spontaneous decay. The effective lifetime depends on the laser power and is in our case set to be $T_{spont} = 7(1) \mu_S$.

The system size of two qubits allows us to perform full process tomography to estimate the correlation measure \bar{I} (see Eq. (2)). In our platform for full process tomography in an N qubit system, 12^N measurement settings, each providing 2^N-1 measurements, are required. The amplitude of the magnetic field fluctuations is non-stationary as it depends on the entire laboratory environment which cannot be controlled accurately. We engineer a stationary magnetic field noise as the dominating noise source (a situation where laser and magnetic field noise have to be taken into account is described in the Appendix). Thus we can control the single qubit coherence time as shown in Fig. 5. The stationary magnetic field noise is engineered by applying a white-noise current to the coils that generate the magnetic field at

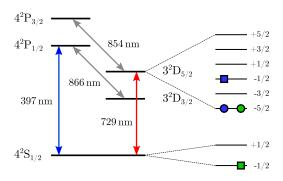


Figure 4: Level scheme of $^{40}\text{Ca}^+$. The green and blue squares and circles indicate different qubit encodings, denoted **A** and **B**, respectively. Squares are marking the qubit state $|1\rangle$ whereas the state $|0\rangle$ is highlighted with circles. The corresponding frequency shifts of the transitions caused by the magnetic field are -2.80 MHz/G and +3.36 MHz/G for the qubits marked with green and blue symbols respectively. For configuration 1 described in the enumeration in the main text for both qubits the encoding marked in green is used. The asymmetry in scenario 2 is introduced by encoding one of the qubits in in the states illustrated in blue. For the third configuration both qubits again use the encoding marked in green and the spontaneous decay from $|0\rangle$ to $|1\rangle$ is enhanced.

the ions' positions. We set the noise amplitude such that the coherence time of the qubit encoded in $\left|4S_{1/2},m_S=-1/2\right>$ and $\left|3D_{5/2},m_S=-5/2\right>$ is reduced from 59(3) ms to 1.98(7) ms. The increase of magnetic field noise by a factor of ≈ 30 ensures that laser phase noise is negligible. From the measured data, a process matrix is reconstructed using an iterative Maximum Likelihood method (see Ref. [48]) that ensures trace preservation and positivity of the process matrix.

The estimated quantifier for spatial correlations as defined in Eq. (2) \bar{I} is shown in Fig. 6 for the decoherence processes of the different configurations described above. These processes are described by an exponential decay and show different timescales. To compare the data from the different configurations we express the free evolution time in units of the respective decay times τ . The temporal development of \bar{I} is studied for evolution times of up to 5 times the decoherence time for configurations 1 and 2 and up to 1.6 times the lifetime for configuration 3, as the differences in the dynamics of different correlation strength are most pronounced on those timescales.

It can be seen in Fig. 6 that the symmetric configuration (Configuration 1), depicted with

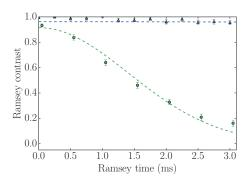


Figure 5: Coherence decay of the qubit in encoding A without (blue triangles) and with (green circles) additional magnetic field noise.

blue triangles and labeled with "sym.", shows the highest degree of correlations that reaches a steady state for long evolution times. The correlations converge to a saturation value of 11.2(8)%, which is in agreement with the theoretical value of 12.5% (as expected in the limit of perfectly correlated dephasing) within 2 standard deviations (see Appendix).

Measurements using the asymmetric configuration (Configuration 2), depicted with green circles and labeled with "asym.", show similar dynamics to the symmetric setting for times up to twice the coherence time. For longer evolution times, however, a significant decrease in correlations is observed as no DFS is available in the system.

The third investigated scenario (Configuration 3) implementing engineered **uncorrelated** dynamics by adding spontaneous decay, is depicted with red diamonds. The correlations do not exceed a value of $3.1(6)\,\%$ in this case. This is significantly lower than the maximum of \bar{I} for fully and partially correlated dephasing dynamics.

The blue shaded area in the figure shows simulated results where random phase fluctuations are acting on a two-qubit system. From the resulting output state of the simulation we generate data including projection noise and the same analysis as for the experimental data is performed. To simulate the asymmetric configuration the applied random phase fluctuations are acting on the qubit weighted according to the different susceptibilities to the magnetic field. For the simulation of uncorrelated spontaneous emission, in-

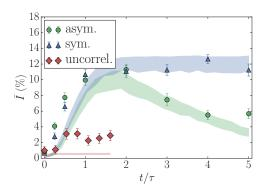


Figure 6: Dynamics of the spatial correlation quantifier \bar{I} for different qubit encodings. Three cases are depicted: Both qubits encoded in $\left|4S_{1/2},m_S=-1/2\right>$ $\leftrightarrow \left|3D_{5/2},m_S=-5/2\right>$ (green triangles), one qubit encoded in $\left|4S_{1/2},m_S=-1/2\right> \leftrightarrow \left|3D_{5/2},m_S=-5/2\right>$ and $\left|3D_{1/2},m_S=-1/2\right> \leftrightarrow \left|3D_{5/2},m_S=-5/2\right>$ (blue circles) and both qubits subject to uncorrelated dynamics via spontaneous decay (red diamonds). The horizontal axis is normalized to the coherence time for the first two cases and to the decay time for the third case. Results from a Monte Carlo based simulation with 500 samples are depicted with shaded areas in the corresponding color.

stead of phase fluctuations, probabilistic, uncorrelated quantum jump trajectories of the individual gubits are simulated. A more detailed description of the simulation can be found in the Appendix. There is qualitative agreement between simulations and measurements, but still there are significant deviations, especially in the case of uncorrelated dynamics, of up to approximately 4σ . We assume that this overestimation of the spatial correlations in the system dynamics by the quantifier is due to miscalibration and drifts of experimental parameters. For instance a mismatch between the actual and the calibrated Rabi frequency would lead to additional correlated errors during the process tomography. This effect is best visible for Configuration 3, where the dynamics are expected to show no correlations at all.

5.2 Spatial correlations in multi-qubit systems

Due to the exponential scaling of the number of measurement settings for a single full process tomography an analysis for a four qubit system would take about 24 hours per waiting time setting and configuration in our system. Therefore, the feasible method to investigate correlations is based on the provided lower bound for the correlation measure as described in Sec. 4. For these experiments, the free-evolution time is fixed to 10 ms, approximately corresponding to 5 times the coherence time. Inferring from the two-qubit measurements, this evolution time renders a reliable discrimination of encoding configurations, leading to differing degrees of correlations, possible.

First, we investigate the distance dependence of pairwise spatial correlations along the reg-For this we evaluate the lower bound for I (Eq. (14)) between the outermost qubit and subsequently all other qubits. In a fourqubit system this corresponds to evaluating the observables X_1X_i , with $X_i = \begin{pmatrix} 0 & 1 \\ 1 & 0 \end{pmatrix}_i$ acting on ion $i \in \{2, 3, 4\}$, yielding the lower bound $\bar{I}_{LB} = \frac{1}{4 \cdot 2 \ln 2} \left[\langle X_1 X_i \rangle - \langle X_1 \rangle \langle X_i \rangle \right]^2$. By applying a global $\pi/2$ pulse around the x-axis of the Bloch sphere $R_0(\pi/2)$ the system is prepared in the state $|+\rangle := \frac{1}{\sqrt{d}} \sum_{k=1}^{d} |k\rangle$, where $d=2^4$ for four ions[†]. After the preparation the system undergoes a free evolution. With this preparation the qubits are in an eigenstate of X_i , the expectation values of these observables are decaying quickly due to the dominant dephasing caused by the excess magnetic field fluctuations. Therefore the lower bound of the dynamical correlations is the tightest for this choice of observables. The data as shown in Fig. 7 indicate that the spatial correlations do not show any distance dependence. We compare the measured values by numerical simulations which are shown as shaded bars in Fig. 7 (see also Appendix). The measured values are close to the expected value for a fully dephased state under perfectly correlated noise of 4.5% (see Appendix).

We then analyze the spatial correlations as given by the four-body observable $X_1X_2X_3X_4$. We investigate three different configurations of qubit encodings which give rise to different decoherence free subspaces:

- Configuration 1: All four qubits encoded in Encoding A.
- Configuration 2: Qubits 1 and 2 encoded

[†]In that notation the computational basis is numbered consecutively, so $|1\rangle = |0000\rangle$, $|2\rangle = |0001\rangle$, ..., $|16\rangle = |1111\rangle$.

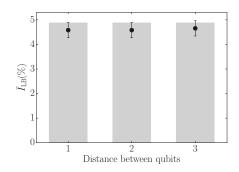


Figure 7: Lower bound for pairwise spatial correlations in a four-qubit system as a function of the distance (in terms of ion index difference in the ion string) to qubit 1, depicted with black circles. The corresponding simulations are shown with shaded bars. As all qubits have the same encoding, the correlations between qubit 1 and qubit 2, 3 and 4 respectively are the same within errorbars.

in Encoding \mathbf{A} , qubits 3 and 4 encoded in Encoding \mathbf{B} .

• Configuration 3: Qubits 1, 2 and 3 encoded in Encoding A, qubit 4 encoded in Encoding B.

The preparation of the system is the same as in the measurement of the pairwise correlations, but after the waiting time, a four qubit state tomography measurement is performed. From the reconstructed density matrix, we estimate the expectation values of the observables $\langle X_1 \rangle$, $\langle X_2 \rangle$, $\langle X_3 \rangle$, $\langle X_4 \rangle$ and $\langle X_1 X_2 X_3 X_4 \rangle$, where $X_i = \begin{pmatrix} 0 & 1 \\ 1 & 0 \end{pmatrix}_i$ is a Pauli matrix acting on qubit i. The experimental results for the lower bound I_{LB} = $\frac{1}{4\cdot 4 \ln 2} \left[\langle X_1 X_2 X_3 X_4 \rangle - \langle X_1 \rangle \langle X_2 \rangle \langle X_3 \rangle \langle X_4 \rangle \right]^2$ but also for the individual expectation values are presented in Fig. 8. In the left subplot in the top row the lower bound is plotted in green, blue and red for the qubit encoding configurations 1, 2 and 3, respectively. The theoretically expected values from numerical simulations of the microscopic noise are depicted with shaded bars. These estimated correlations and single-qubit expectation values lead to a lower bound of 1.66(18)%, 1.05(18) % and 0.84(16) % for the three qubit encoding patterns, respectively. These results show agreement with simulations within 1 standard deviation. Note furthermore that in particular the lower bound value of 1.66(18)% for the first encoding pattern in which all four qubits reside in the Encoding A (Configuration 1) is a signature

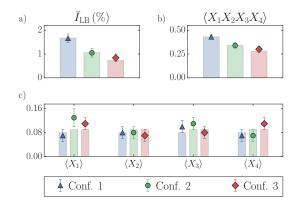


Figure 8: a) Lower bound \bar{I}_{LB} for \bar{I} for 3 different qubit encoding configurations described in Section 5.2. b) and c) show the underlying expectation values from which \bar{I}_{LB} is calculated. The expected results from numerical simulations are depicted with shaded bars in the corresponding color.

of the almost perfectly correlated dynamics - it is close to the theory value predicted for the long time limit of perfectly correlated dephasing dynamics of 1.27%. In contrast, for two qubits in Encoding A and two qubits in B (Configuration 2), the observed bound of 1.05(18)% is lower than for Configuration 1 and to be compared with the theory value of 0.56% predicted for the long time limit (see Appendix). For the asymmetric Configuration 3 (three qubits in Encoding A and one in B), one observes with 0.84(16)% the lowest value of the lower bound. As shown in the Appendix, theory predicts the lower bound to fully vanish in the limit of even longer waiting times.

Instead of performing state tomography the expectation values necessary to calculate the lower bound of the correlation quantifier could be measured directly, leading to a linear scaling of the number of measurements with the number of qubits in the worst case. In exchange for the better scaling the correlation estimation gets vulnerable to projection noise. By increasing the number of repetitions of the experiment this error source can be reduced to arbitrary low levels.

6 Conclusions and Outlook

We have presented a lower bound for the measure for correlations of quantum dynamics proposed in Ref. [35]. We have shown how this lower bound can be evaluated without full knowledge of the quantum process and how it can be extended to multipartite systems. We have applied both the full measure \bar{I} , which requires full tomographic information, as well as the lower bound \bar{I}_{LB} to different electronic qubit encodings in a trapped ion quantum information processor.

Our experimentally measured values are in agreement with expected values from theoretical simulations which are based on a modelling of the various noise sources for different types of qubit encoding patterns. For strings of up to four qubits our measurements confirm that the natural noise in the quantum processor characterized in this work is dominated by perfectly correlated dephasing noise. Notably, both the values of the exact measure I, as obtained from quantum process tomography in the two-ion case, as well as the values of the lower bounds obtained for up to four ions, clearly reveal that the noise dynamics is no longer perfectly correlated once a subset of ions is encoded in different electronic states than the others. Furthermore, the observed values for I for an asymmetric encoding also reveal the time scale on which this breaking of the perfectly correlated dephasing dynamics takes effect. This quantitative information is valuable, if one is e.g. interested in using sets of ion-qubits for the exploitation of decoherence-free subspaces.

In fact, one of the most intriguing applications of the correlation measure I is to characterize noise processes in the context of quantum error correction. It should be noted that the measure itself cannot be directly used to assess the influence of the correlations on a QEC protocol, but it is able to test a specific noise model and to furthermore estimate the model's parameters. In particular, the measure can be used to experimentally determine the behaviour of correlated noise as a function of the distance between the constituent particles. The noise model can then inform a microscopic model to estimate the QEC protocol's performance. This is due to the fact that the effect of correlations on error correction procedures depends strongly on the interplay of the actual form of the spatial correlations. The correlation measure quantifies the amount of correlations and thus cannot be directly connected to the threshold of an error correcting code without knowledge of the actual form of the correlations.

In addition, the exact correlation measure (and also the lower bound) can be used to certify that the amount of spatial correlations is reduced in qubit pairs at positions \mathbf{r}_i and \mathbf{r}_j with increasing distance according to certain scalings: Observing the way it decreases, e.g. as a powerlaw $\propto |r_i - r_j|^{-\alpha}$ with a sufficiently large exponent α , allows one then to establish a connection to quantum error correction protocols. Such decay behaviour enters error correction protocols as a necessary condition for the provable existence of a regime in which the error correcting codes allow for fault-tolerant quantum computing [26–32].

Complementary, the lower bound is useful to detect unexpected correlations in systems that do not allow full process tomography. It should be noted that the lower bound can be estimated using data that is taken routinely during system tune-up, such as Ramsey experiments, in many different physical quantum information processing architectures. Based on prior knowledge about the experimental system, one can also design the measured observable to be sensitive to a certain kind of errors.

The presented methods can also be applied to characterize the noise environment in precision measurements. For example in [54], two spatially separated ions are used for dc magnetometry. The authors also investigated the coherence time of the singlet state as a function of the ion distance. For short distances ($\approx 4 \,\mu\mathrm{m}$) the ions see almost perfectly correlated noise resulting in no measurable decay (an almost perfect DFS). For larger ion separation (≈ 6 mm), the coherence time is reduced by at least one order of magnitude, indicating only partially correlated noise. The spatial correlation measure could be readily applied to this experiment to characterize the correlations in the noise as a function of ion distance. The distance of the qubits in the present work is in the order of $5\mu m$ and thus we expect and observe completely correlated noise.

Acknowledgments

We gratefully acknowledge support by the Austrian Science Fund (FWF), through the SFB Fo-QuS (FWF Project No. F4002-N16), as well as the Institut für Quanteninformation GmbH. This research was funded by the Office of the Director of National Intelligence (ODNI), In-

telligence Advanced Reasearch Projects Activity (IARPA), through the Army Research Office grant W911NF-16-1-0070. All statements of fact, opinions or conclusions contained herein are those of the authors and should not be construed as representing the official views or policies of IARPA, the ODNI, or the U.S. Government. We also acknowledge support by U.S. A.R.O. through grant W911NF-14-1-0103, the Spanish MINECO grant FIS2015-67411, and the CAM research consortium QUITEMAD+ S2013/ICE-2801.

References

- [1] M. B. Plenio and S. Virmani. Quantum Information and Computation, **7**(1):1–51, 2007.
- [2] K. Modi, A. Brodutch, C. Cable, T. Paterek, and V. Vedral. Reviews of Modern Physics, 84:1655, 2012.
- [3] R. Horodecki, P. Horodecki, M. Horodecki, and K. Horodecki. Reviews of Modern Physics, 81:865, 2009.
- [4] R. H. Dicke. Physical Review, 93:99–110, 1954.
- [5] T. Monz, P. Schindler, J. T. Barreiro, M. Chwalla, D. Nigg, W. A. Coish, M. Harlander, W. Hänsel, M. Hennrich, and R. Blatt. Physical Review Letters, 106:130506, 2011.
- [6] A. Crubellier, S. Liberman, D. Pavolini, and P. Pillet. Journal of Physics B: Atomic and Molecular Physics, 18(18):3811, 1985.
- [7] F. Caruso, A. W. Chin, A. Datta, S. F. Huelga, and M. B. Plenio. Journal of Chemical Physics, 131:105106, 2009.
- [8] P. Rebentrost, M. Mohseni, and A. Aspuru-Guzik. Journal of Physical Chemistry B, 113:9942, 2009.
- [9] A. Nazir. Physical Review Letters, 103:146404, 2009.
- [10] P. Nalbach, J. Eckel, and M. Thorwart. New Journal of Physics, 12:065043, 2010.
- [11] C. Olbrich, J. Strümpfer, K. Schulten, and U. Kleinekathöfer. Journal of Physical Chemistry B, 115:758, 2011.
- [12] J. Jeske, A. Rivas, M. H. Ahmed, M. A. Martin-Delgado, and J. H. Cole. arXiv:1802.10258, 2018.

- [13] S. Diehl, A. Micheli, A. Kantian, B. Kraus, H. P. Büchler, and P. Zoller. Nature Physics, 4(11):878, 2008.
- [14] F. Verstraete, M. M. Wolf, and J. I. Cirac. Nature Physics, 5(9):633, 2009.
- [15] B. Olmos, D. Yu, and I. Lesanovsky. Physical Review A, 89:023616, 2014.
- [16] T. E. Lee, C.-K. Chan, and S. F. Yelin. Physical Review A, 90:052109, 2014.
- [17] P. Schindler, M. Müller, D. Nigg, J. T. Barreiro, E. A. Martinez, M. Hennrich, T. Monz, S. Diehl, P. Zoller, and R. Blatt. Nature Physics, 9(6):361, 2013.
- [18] J. Jeske, J. H. Cole, and S. F. Huelga. New Journal of Physics, 16(7):073039, 2014.
- [19] D. A. Lidar and T. A. Brun. Quantum error correction. Cambridge University Press, 2013.
- [20] P. Zanardi and M. Rasetti. Physical Review Letters, 79:3306–3309, 1997.
- [21] D. A. Lidar, I. L. Chuang, and K. B. Whaley. Physical Review Letters, 81:2594–2597, 1998.
- [22] D. A. Lidar, D. Bacon, J. Kempe, and K. B. Whaley. Physical Review A, 63:022306, 2001.
- [23] D. Kielpinski, V. Meyer, M. A. Rowe, C. A. Sackett, W. M. Itano, C. Monroe, and D. J. Wineland. Science, 291(5506):1013-1015, 2001.
- [24] H. Häffner, F. Schmidt-Kaler, W. Hänsel,
 C. F. Roos, T. Körber, M. Chwalla,
 M. Riebe, J. Benhelm, U. D. Rapol,
 C. Becher, and R. Blatt. Applied Physics
 B, 81(2):151-153, 2005.
- [25] J. Preskill. "Fault-Tolerant Quantum Computation" in "Introduction to Quantum Computation and Information". World Scientific, 1998.
- [26] J. P. Clemens, S. Siddiqui, and J. Gea-Banacloche. Physical Review A, 69:062313, 2004.
- [27] R. Klesse and S. Frank. Physical Review Letters, 95:230503, 2005.
- [28] D. Aharonov, A. Kitaev, and J. Preskill. Physical Review Letters, 96:050504, 2006.
- [29] E. Novais and H. U. Baranger. Physical Review Letters, 97:040501, 2006.
- [30] E. Novais, E. R. Mucciolo, and H. U. Baranger. Physical Review Letters, 98:040501, 2007.

- [31] J. Preskill. Quantum Information and Computation, 13:181, 2013.
- [32] E. Novais and E. R. Mucciolo. Physical Review Letters, 110:010502, 2013.
- [33] P. W. Shor. Fault-tolerant quantum computation, pages 56–65. IEEE, 1996.
- [34] J. Preskill. Fault-Tolerant Quantum Computation, pages 213–269. World Scientific, 2011.
- [35] Á. Rivas and M. Müller. New Journal of Physics, **17**(6):062001, **2015**.
- [36] F. G. S. L. Brandao and M. B. Plenio. Nature Physics, 4(11):873, 2008.
- [37] G. Gour and R. W. Spekkens. New Journal of Physics, 10(3):033023, 2008.
- [38] F. G. S. L. Brandao, M. Horodecki, J. Oppenheim, J. M. Renes, and R. W. Spekkens. Physical Review Letters, 111(25):250404, 2013.
- [39] V. Veitch, S. A. H. Mousavian, D. Gottesman, and J. Emerson. New Journal of Physics, 16(1):013009, 2014.
- [40] T. Baumgratz, M. Cramer, and M. B. Plenio. Physical Review Letters, 113:140401, 2014.
- [41] J. I. De Vicente. Journal of Physics A: Mathematical and Theoretical, 47(42):424017, 2014.
- [42] G. Gour, M. P. Müller, V. Narasimhachar, R. W. Spekkens, and N. Y. Halpern. Physics Reports, 583:1–58, 2015.
- [43] T. Monz, K. Kim, W. Hänsel, M. Riebe, A. S. Villar, P. Schindler, M. Chwalla, M. Hennrich, and R. Blatt. Physical Review Letters, 102:040501, 2009.
- [44] M.-D. Choi. Linear Algebra and its Applications, **10**(3):285 290, 1975.
- [45] A. Jamiołkowski. Reports on Mathematical Physics, 3(4):275 278, 1972.
- [46] M. A. Nielsen and I. L. Chuang. Quantum Computation and Quantum Information: 10th Anniversary Edition. Cambridge University Press, 2010.
- [47] B. Schumacher and M. D. Westmoreland. Contemporary Mathematics, 305:265–290, 2002.
- [48] M. Ježek, J. Fiurášek, and Z. Hradil. Physical Review A, 68:012305, 2003.
- [49] V. Vedral. Reviews of Modern Physics, 74:197–234, 2002.

- [50] M. M. Wilde. Quantum information theory. Cambridge University Press, 2013.
- [51] P. Schindler, D. Nigg, T. Monz, J. T. Barreiro, E. Martinez, S. X. Wang, S. Quint, M. F. Brandl, V. Nebendahl, C. F. Roos, M. Chwalla, M. Hennrich, and R. Blatt. New Journal of Physics, 15(12):123012, 2013.
- [52] C. F. Roos, G. P. T. Lancaster, M. Riebe, H. Häffner, W. Hänsel, S. Gulde, C. Becher, J. Eschner, F. Schmidt-Kaler, and R. Blatt. Physical Review Letters, 92:220402, 2004.
- [53] A. Bermudez, X. Xu, R. Nigmatullin, J. O'Gorman, V. Negnevitsky, P. Schindler, T. Monz, U. G. Poschinger, C. Hempel, J. Home, F. Schmidt-Kaler, M. Biercuk, R. Blatt, S. Benjamin, and M. Müller. Physical Review X, 7:041061, 2017.
- [54] T. Ruster, H. Kaufmann, M. A. Luda, V. Kaushal, C. T. Schmiegelow, F. Schmidt-Kaler, and U. G. Poschinger. Physical Review X, 7:031050, 2017.
- [55] P. Schindler, J. T. Barreiro, T. Monz,
 V. Nebendahl, D. Nigg, M. Chwalla,
 M. Hennrich, and R. Blatt. Science,
 332(6033):1059-1061, 2011.
- [56] D. Nigg, M. Müller, E. A. Martinez, P. Schindler, M. Hennrich, T. Monz, M. A. Martin-Delgado, and R. Blatt. Science, 345(6194):302–305, 2014.
- [57] M. Riebe, H. Häffner, C. F. Roos, W. Hänsel, J. Benhelm, G. P. T. Lancaster, T. W. Körber, C. Becher, F. Schmidt-Kaler, D. F. V. James, and Blatt R. Nature, 429(6993):734, 2004.

A Simulations

It is common to find more than one source of dephasing in ion trap architectures. Here we consider the case where one type of dephasing is caused by the external and global magnetic field fluctuations and the other due to the laser frequency fluctuations of the addressing laser source. In particular, with respect to the contribution from magnetic field fluctuations, it is important to note that trapped ion qubits encoded in the electronic qubit levels $S_{1/2}(m_j = -1/2) = |1\rangle \rightarrow D_{5/2}(m_j = -1/2) = |0\rangle$ will undergo a different dephasing dynamics than temporarily spectroscopically decoupled ("hidden") qubits. Spectroscopical decoupling has been commonly employed e. g. in the context of repetitive quantum error correction [55], entangling subsets of qubits [56] and quantum teleportation [57].

Here, we consider a string of two ions, the first of which is spectroscopically decoupled, and the second one residing in the standard qubit subspace. Thus, we effectively consider two ions with a laser field addressing the second one. The joint state of the ions ρ undergoes the evolution which corresponds to accumulating random phases,

$$e^{-i\phi_B(a\sigma_1^z + b\sigma_2^z)}e^{-i\phi_L\sigma_2^z},\tag{19}$$

where ϕ_B is due to the global magnetic field fluctuations and ϕ_L to frequency fluctuations of the laser source addressing the second ion. The constants a and b depend on the specific energy levels on each ion taken into consideration. If those are the same, we have a = b = 1. Denoting by $p_B(\phi_B)$ and $p_L(\phi_L)$ the probability distributions for ϕ_B and ϕ_L , respectively, we have the noisy dynamics

$$\mathcal{E}(\rho) = \int d\phi_B p_B(\phi_B) \int d\phi_L p_L(\phi_L) \left[e^{-i\phi_B (a\sigma_1^z + b\sigma_2^z)} e^{-i\phi_L \sigma_2^z} \right] \rho \left[e^{i\phi_B (a\sigma_1^z + b\sigma_2^z)} e^{i\phi_L \sigma_2^z} \right]. \tag{20}$$

We can write

$$e^{-i\phi_B a \sigma_1^z} = \cos(a\phi_B) - i\sin(a\phi_B)\sigma_1^z,\tag{21}$$

$$e^{-i(b\phi_B + \phi_L)\sigma_2^z} = \cos(b\phi_B + \phi_L) - i\sin(b\phi_B + \phi_L)\sigma_2^z, \tag{22}$$

so that

$$e^{-i\phi_B a\sigma_1^z} e^{-i(b\phi_B + \phi_L)\sigma_2^z} = \cos(a\phi_B)\cos(b\phi_B + \phi_L)$$

$$-i\sin(a\phi_B)\cos(b\phi_B + \phi_L)\sigma_1^z$$

$$-i\cos(a\phi_B)\sin(b\phi_B + \phi_L)\sigma_2^z$$

$$-\sin(a\phi_B)\sin(b\phi_B + \phi_L)\sigma_1^z\sigma_2^z,$$
(23)

and then

$$\mathcal{E}(\rho) = \sum_{\alpha, \beta = 0, \dots 3} \chi_{\alpha\beta} G_{\alpha} \rho G_{\beta}, \tag{24}$$

with $G_0 = \mathbb{1} \otimes \mathbb{1}$, $G_1 := \sigma_1^z$, $G_2 := \sigma_2^z$, and $G_3 := \sigma_1^z \sigma_2^z$. The coefficients $\chi_{\alpha\beta}$ form a self-adjoint matrix

with the following components:

$$\chi_{00} = \int \int d\phi_B d\phi_L p_B(\phi_B) p_L(\phi_L) \cos^2(a\phi_B) \cos^2(b\phi_B + \phi_L),$$

$$\chi_{01} = \frac{i}{2} \int \int d\phi_B d\phi_L p_B(\phi_B) p_L(\phi_L) \sin(2a\phi_B) \cos^2(b\phi_B + \phi_L),$$

$$\chi_{02} = \frac{i}{2} \int \int d\phi_B d\phi_L p_B(\phi_B) p_L(\phi_L) \cos^2(a\phi_B) \sin[2(b\phi_B + \phi_L)],$$

$$\chi_{03} = -\frac{1}{4} \int \int d\phi_B d\phi_L p_B(\phi_B) p_L(\phi_L) \sin(2a\phi_B) \sin[2(b\phi_B + \phi_L)],$$

$$\chi_{11} = \int \int d\phi_B d\phi_L p_B(\phi_B) p_L(\phi_L) \sin^2(a\phi_B) \cos^2(b\phi_B + \phi_L),$$

$$\chi_{12} = \frac{1}{4} \int \int d\phi_B d\phi_L p_B(\phi_B) p_L(\phi_L) \sin(2a\phi_B) \sin[2(b\phi_B + \phi_L)],$$

$$\chi_{13} = \frac{i}{2} \int \int d\phi_B d\phi_L p_B(\phi_B) p_L(\phi_L) \sin^2(a\phi_B) \sin[2(b\phi_B + \phi_L)],$$

$$\chi_{22} = \int \int d\phi_B d\phi_L p_B(\phi_B) p_L(\phi_L) \cos^2(a\phi_B) \sin^2(b\phi_B + \phi_L),$$

$$\chi_{23} = \frac{i}{2} \int \int d\phi_B d\phi_L p_B(\phi_B) p_L(\phi_L) \sin(2a\phi_B) \sin^2(b\phi_B + \phi_L),$$

$$\chi_{33} = \int \int d\phi_B d\phi_L p_B(\phi_B) p_L(\phi_L) \sin^2(a\phi_B) \sin^2(b\phi_B + \phi_L).$$
(25)

If we consider a Gaussian distribution for every random phase

$$f(\phi_B) = \frac{1}{\sqrt{2\pi}\sigma_B} e^{-\frac{\phi_B^2}{2\sigma_B^2}}$$
 and $f(\phi_L) = \frac{1}{\sqrt{2\pi}\sigma_L} e^{-\frac{\phi_L^2}{2\sigma_L^2}}$, (26)

we obtain $\chi_{01} = \chi_{02} = \chi_{13} = \chi_{23} = 0$ because of the odd parity of the integrating functions. As we assumed to have pure dephasing dynamics the Choi-Jamiołkowski state can be written as:

$$\begin{split} \rho_{\mathrm{S}}^{\mathrm{CJ}} &= \mathcal{E}_{\mathrm{Z}} \otimes \mathbb{1}(|\Phi_{\mathrm{SS'}}\rangle \langle \Phi_{\mathrm{SS'}}|) \\ &= \frac{1}{d^2} \sum_{k,l,m,n=1}^{d} \alpha_{klmn} |kl\rangle \langle mn| \otimes |kl\rangle \langle mn| \end{split}$$

All diagonal elements are $\alpha_{klkl} = 1$, and the remaining integrals in Eq. (25) can analytically be performed, yielding the following components of the Choi-Jamiołkowski state ρ_S^{CJ} :

$$\alpha_{1112} = \alpha_{2122} = \chi_{00} + \chi_{11} - \chi_{22} - \chi_{33} = e^{-2(b^2 \sigma_B^2 + \sigma_L^2)}$$

$$\alpha_{1121} = \alpha_{1222} = \chi_{00} - \chi_{11} + \chi_{22} - \chi_{33} = e^{-2a^2 \sigma_B^2}$$

$$\alpha_{1122} = \chi_{00} + 2\chi_{03} - \chi_{11} - 2\chi_{12} - \chi_{22} + \chi_{33} = e^{-2[(a+b)^2 \sigma_B^2 + \sigma_L^2]}$$

$$\alpha_{1221} = \chi_{00} - 2\chi_{03} - \chi_{11} + 2\chi_{12} - \chi_{22} + \chi_{33} = e^{-2[(a-b)^2 \sigma_B^2 + \sigma_L^2]}.$$
(27)

This allows us to compute the measure of correlation \bar{I} from the CJ state. The results are shown in Fig. 9 for $a=\pm b$, and for a=1, b=-0.83. For $a\neq \pm b$ the amount of correlations has a maximum for some value of σ_B and $\sigma_L=0$, and decays for large σ_B or σ_L . In the case of $a=\pm b$, where both systems have the same susceptibility to magnetic field fluctuations, a maximum value for \bar{I} of 0.125 is reached in the limit of $\sigma_B\to\infty$ and $\sigma_L=0$. For the experimental implementations from section 5 enhanced magnetic field noise, engineered by applying white current noise to coils in the ion's surrounding, was added, rendering the laser phase noise described by σ_L negligible. Therefore, the presented experimental results correspond to a cut through these 3D figures at $\sigma_L=0$. Configurations 1 in

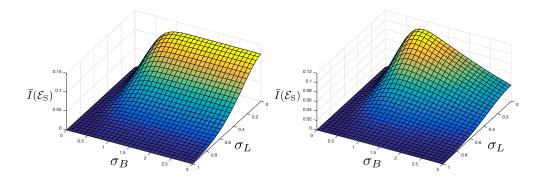


Figure 9: Amount of correlations for $a=\pm b$ (left) and a=1, b=-0.83 (right), as a function of σ_B and σ_L .

section 5.1 corresponds to a=b (see left part of Fig. 9). The asymptotic limit of 0.125 is in agreement with the experimental results in Fig. 6. Configuration 2 is corresponding to $\frac{b}{a}=-0.83$. To simulate the dynamics of the build-up of space correlations in Fig. 6 a different simulation

To simulate the dynamics of the build-up of space correlations in Fig. 6 a different simulation method is used: Random phase fluctuations are acting on both qubits, where the experimental waiting time is corresponding to the width of the phase distribution from which the samples are drawn. After 1000 realizations of random dephasing dynamics, the resulting density matrix is used to generate simulated measurement results by calculating expectation values for all combinations of Pauli operators acting on the two qubits, which correspond to the probabilities to measure a certain output state. From this set of probabilities measurement results are generated using a multinomial distribution. We estimate the error arising from this statistical error (projection noise) by performing 100 realizations of the simulation. The methods used to simulate results for the asymmetric configuration are the same, apart from the fact that the phase fluctuation of random strength is applied to qubit 1 directly and multiplied by the factor to include the different susceptibilities to the magnetic field due to the different Landé g factors of the included states before acting on qubit 2. For the simulation of the uncorrelated case a slightly different procedure is used: Instead of random dephasing, an independent decay to the ground state of the two qubits is applied to reflect the uncorrelated dynamics due to enhanced spontaneous decay.

Analytical expectations for the long-time limit under dephasing dynamics

4-qubit correlations - It is instructive to consider also the long-time dynamics in the case of perfectly correlated dephasing dynamics, and the situation in which one is interested in obtaining the lower bound of the correlation measure. Let us first focus on **Configuration 1**, in which all four qubits are encoded in Encoding A. The initial product state of the four qubits, $|\psi\rangle = |+\rangle^{\otimes 4}$, can be written as

$$|\psi\rangle = \frac{1}{4}(|\psi_0\rangle + |\psi_4\rangle) + \frac{1}{2}(|\psi_1\rangle + |\psi_3\rangle) + \sqrt{\frac{3}{8}}|\psi_2\rangle \tag{28}$$

with the Dicke states $|\psi_i\rangle$ of j=0 up to j=4 excitations,

$$\begin{split} |\psi_0\rangle &= |0000\rangle\,, \\ |\psi_1\rangle &= \frac{1}{2}(|1000\rangle + |0100\rangle + |0010\rangle + |0001\rangle), \\ |\psi_2\rangle &= \frac{1}{\sqrt{6}}(|0011\rangle + |0101\rangle + |0110\rangle + |1001\rangle + |1010\rangle + |1100\rangle), \\ |\psi_3\rangle &= \frac{1}{2}(|0111\rangle + |1011\rangle + |1101\rangle + |1110\rangle), \\ |\psi_4\rangle &= |1111\rangle\,. \end{split}$$

Under spatially perfectly correlated dephasing, the initial state $|\psi\rangle$ evolves for times much longer than the single-qubit coherence time, but still shorter than the life-time of the metastable qubit state, into

$$|\psi\rangle\langle\psi| \stackrel{t\to\infty}{\longrightarrow} \frac{1}{16} (|\psi_0\rangle\langle\psi_0| + |\psi_4\rangle\langle\psi_4|) + \frac{1}{4} (|\psi_1\rangle\langle\psi_1| + |\psi_3\rangle\langle\psi_3|) + \frac{3}{8} |\psi_2\rangle\langle\psi_2|, \tag{29}$$

i.e. the subspaces of a fixed excitation number j are decoherence-free, so that the initial coherences between basis states within one and the same excitation number j subspace are preserved, whereas coherences between subspaces of different j and j' are eventually fully lost. From this it is straightforward to see that the single-qubit coherences vanish for all four qubits, $\langle X_j \rangle = 0$. In contrast, the four-qubit operator $X_1X_2X_3X_4$ has a non-zero expectation value, $\langle X_1X_2X_3X_4 \rangle = 3/8$, which results in a lower bound

$$\bar{I}_{LB} = \frac{1}{4 \cdot 4 \ln 2} \left[\langle X_1 X_2 X_3 X_4 \rangle - \langle X_1 \rangle \langle X_2 \rangle \langle X_3 \rangle \langle X_4 \rangle \right]^2 = 0.0127. \tag{30}$$

For **Configuration 2** (qubits 1 and 2 encoded in Encoding A, qubits 3 and 4 encoded in Encoding B) the initial four-qubit state $|\psi\rangle = |+\rangle^{\otimes 4}$ will envolve into the density matrix $\rho = \rho_{12} \otimes \rho_{34}$ for long times. The state of the first and second, and third and fourth qubits, respectively, is given by

$$\rho_{12} = \rho_{34} = \frac{1}{4} (|00\rangle \langle 00| + |11\rangle \langle 11|) + \frac{1}{2} (|\Psi^{+}\rangle \langle \Psi^{+}|), \tag{31}$$

Therefore, all four single-qubit coherences vanish, $\langle X_j \rangle = 0$. However, due to the presence of the component which corresponds to the pair of Bell-states in the partially decohered four-qubit density matrix, the four-qubit operator $X_1X_2X_3X_4$ has again a non-zero expectation value, $\langle X_1X_2X_3X_4 \rangle = 1/4$, which in this case leads to

$$\bar{I}_{LB} = \frac{1}{4 \cdot 4 \ln 2} \left[\langle X_1 X_2 X_3 X_4 \rangle - \langle X_1 \rangle \langle X_2 \rangle \langle X_3 \rangle \langle X_4 \rangle \right]^2 = \frac{1}{256 \cdot \ln 2} = 0.0056 = 0.56\%.$$
 (32)

Finally, for **Configuration 3**, with qubits 1, 2 and 3 encoded in Encoding A, and qubit 4 in Encoding B, one can show that the initial state $|\psi\rangle = |+\rangle^{\otimes 4}$ evolves for long enough times into

$$\rho = \left[\frac{1}{8} \left(|000\rangle \langle 000| + |111\rangle \langle 111| \right) + \frac{3}{8} \left(|\psi_1'\rangle \langle \psi_1'| + |\psi_2'\rangle \langle \psi_2'| \right) \right]_{123} \otimes \frac{1}{2} \mathbb{1}_4$$
 (33)

with the Dicke-type 3-qubit states

$$|\psi_1'\rangle = \frac{1}{\sqrt{3}}(|100\rangle + |010\rangle + |001\rangle),$$

 $|\psi_2'\rangle = \frac{1}{\sqrt{3}}(|110\rangle + |101\rangle + |011\rangle).$

Since for this state both the single-qubit coherences and $\langle X_1 X_2 X_3 X_4 \rangle$ vanish, one expects a vanishing spatial correlation measure, $\bar{I}_{LB} = 0$, in this limit.

2-qubit correlations - Similarly, it is straightforward to obtain the expected behaviour for the long-time dynamics of two qubits undergoing perfectly correlated dephasing. In this case, the initial state $|\psi\rangle = |+\rangle^{\otimes 2}$ of a pair of qubits evolves for long times into

$$|\psi\rangle\langle\psi| \stackrel{t\to\infty}{\longrightarrow} \frac{1}{4}(|00\rangle\langle00| + |11\rangle\langle11|) + \frac{1}{2}(|\Psi^{+}\rangle\langle\Psi^{+}|),$$
 (34)

with the Bell state $|\Psi^{+}\rangle = \frac{1}{\sqrt{2}}(|01\rangle + |10\rangle)$. Again, the single-qubit coherences vanish, $\langle X_{1}\rangle = \langle X_{2}\rangle = 0$, whereas the two-qubit operator $X_{1}X_{2}$ saturates at $\langle X_{1}X_{2}\rangle = 1/2$, resulting in a lower bound for the two-qubit correlations of

$$\bar{I}_{LB} = \frac{1}{4 \cdot 2 \ln 2} \left[\langle X_1 X_2 \rangle - \langle X_1 \rangle \langle X_2 \rangle \right]^2 = 0.0451. \tag{35}$$