



Santos, S. S., Eekhout, I., Voerman, E., Gaillard, R., Barros, H., Charles, M-A., ... Jaddoe, V. W. V. (2018). Gestational weight gain charts for different body mass index groups for women in Europe, North America and Oceania. *BMC Medicine*, *16*, [201]. https://doi.org/10.1186/s12916-018-1189-1

Peer reviewed version

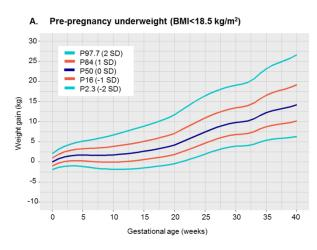
Link to published version (if available): 10.1186/s12916-018-1189-1

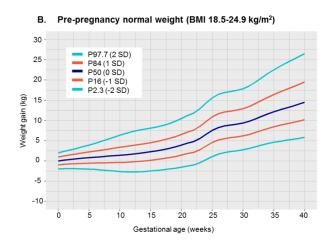
Link to publication record in Explore Bristol Research PDF-document

University of Bristol - Explore Bristol Research General rights

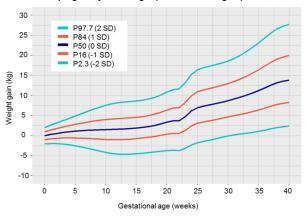
This document is made available in accordance with publisher policies. Please cite only the published version using the reference above. Full terms of use are available: http://www.bristol.ac.uk/pure/about/ebr-terms



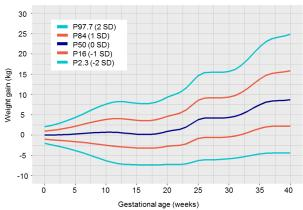




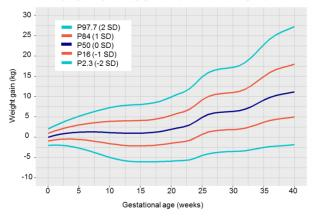
C. Pre-pregnancy overweight (BMI 25.0-29.9 kg/m²)



E. Pre-pregnancy obesity grade 2 (BMI 35.0-39.9 kg/m²)



D. Pre-pregnancy obesity grade 1 (BMI 30.0-34.9 kg/m²)



F. Pre-pregnancy obesity grade 3 (BMI≥40.0 kg/m²)

