ROYAL SOCIETY OPEN SCIENCE

rsos.royalsocietypublishing.org

Research





Cite this article: Henderson LJ, Evans NP, Heidinger BJ, Herborn KA, Arnold KE. 2017 Do glucocorticoids predict fitness? Linking environmental conditions, corticosterone and reproductive success in the blue tit, *Cyanistes caeruleus*. *R. Soc. open sci.* **4**: 170875. http://dx.doi.org/10.1098/rsos.170875

Received: 10 July 2017

Accepted: 18 September 2017

Subject Category:

Biology (whole organism)

Subject Areas:

ecology/evolution/physiology

Keywords:

avian, evolutionary endocrinology, hormone, stress, woodland ecology

Author for correspondence:

L. J. Henderson

e-mail: lindsay.henderson@newcastle.ac.uk

Electronic supplementary material is available online at https://dx.doi.org/10.6084/m9. figshare.c.3899332.

THE ROYAL SOCIETY

Do glucocorticoids predict fitness? Linking environmental conditions, corticosterone and reproductive success in the blue tit, *Cyanistes caeruleus*

L. J. Henderson^{1,2}, N. P. Evans², B. J. Heidinger^{2,3}, K. A. Herborn^{1,2} and K. E. Arnold^{2,4}

¹Centre for Behaviour and Evolution, IoN, Newcastle University, Henry Wellcome Building, Framlington Place, Newcastle NE2 4HH, UK

²Institute of Biodiversity, Animal Health and Comparative Medicine, College of Medical, Veterinary & Life Sciences, The University of Glasgow, Glasgow G12 8QQ, UK ³Department of Biological Sciences, North Dakota State University, Fargo, ND 58108, USA

⁴Environment Department, University of York, York Y010 5NG, UK

LJH, 0000-0001-7794-3048; BJH, 0000-0003-0064-209X;
KEA, 0000-0002-6485-6065

Glucocorticoids, including corticosterone (CORT), have been suggested to provide a physiological link between ecological conditions and fitness. Specifically, CORT, which is elevated in response to harsh conditions, is predicted to be correlated with reduced fitness. Yet, empirical studies show that CORT can be non-significantly, positively and negatively linked with fitness. Divergent environmental conditions between years or study systems may influence whether CORT is linked to fitness. To test this, we monitored free-living blue tits (Cyanistes caeruleus) during breeding over 3 years. We quantified foraging conditions during brood rearing, and examined whether they were correlated with parental baseline CORT and reproductive success. We then tested whether CORT predicted fitness. Elevated parental CORT was associated with lower temperatures, greater rainfall and lower territory-scale oak density. Whereas asynchrony with the caterpillar food peak was correlated with reduced nestling mass and fledging success, but not parental CORT. Only low temperatures were associated with both reduced nestling mass and elevated parental CORT. Despite this, parents with elevated CORT

© 2017 The Authors. Published by the Royal Society under the terms of the Creative Commons Attribution License http://creativecommons.org/licenses/by/4.0/, which permits unrestricted use, provided the original author and source are credited.

had lighter offspring in all years. Contrarily, in 2009 parental CORT was positively correlated with the number fledged. The absence of a direct link between the foraging conditions that reduce nestling quality and elevate parental CORT suggests that parental CORT may provide a holistic measure of conditions where parents are working harder to meet the demands of developing young. As the positive correlation between parental CORT and fledging success differed between years, this suggests that contrasting conditions between years can influence correlations between parental CORT and fitness. Ultimately, as CORT concentrations are intrinsically variable and linked to the prevalent conditions, studies that incorporate environmental harshness will improve our understanding of evolutionary endocrinology.

1. Introduction

Glucocorticoids (GCs) are steroid hormones that play a fundamental role in maintaining homeostasis and energy balance [1–4]. GCs are elevated in response to a range of energetically challenging conditions, including food shortage, poor habitat quality and inclement weather conditions [3,5–8]. As similar harsh environmental conditions are linked to a decline in fitness proxies, including reproductive success [9–11], elevated GCs have been suggested to provide a physiological link between challenging environmental conditions and reduced reproductive success [12,13]. Consequently, elevated GCs within individuals and populations are frequently considered to be an indicator of lower relative fitness [12], especially within the context of conservation biology [12–14]. However, a review of the empirical evidence demonstrates that corticosterone (CORT) the main GC in birds can be non-significantly, positively and negatively linked with fitness proxies [12,13,15–17]. Therefore, whether inter-individual variation in CORT provides a physiological link between environmental conditions and reproductive success, and whether CORT titres can be employed to infer individual fitness remain outstanding questions in evolutionary endocrinology.

There is accumulating evidence that the relationship between CORT and fitness is context-dependent. For example, the direction of the correlation between CORT and fitness can vary between populations [18,19], years [20,21], life-history stages [16,17], sexes [15] and reproductive strategies [22]. As baseline CORT is intrinsically linked to an individual's energetic state, variation in the prevalent conditions experienced during breeding has the potential to influence the relationships between parental CORT and reproductive success [12,13,23,24]. Therefore, to improve our understanding of how inter-individual variation in CORT titres vary with fitness proxies, further studies that quantify environmental conditions, parental CORT and reproductive success are required [24]. To date few studies have simultaneously quantified the ecological conditions experienced during breeding, parental CORT and reproductive success to investigate whether elevated CORT links challenging conditions with reduced reproductive success (but see [25,26]). A notable exception to this are a series of studies conducted in seabirds [5,20,21] (for a recent meta-analysis see [27]). These studies provide evidence that low food availability during breeding is consistently associated with both elevated parental baseline CORT and reduced reproductive success. Furthermore, elevated parental CORT was often directly correlated with reduced reproductive success and adult survival [2,3,5,28]. These studies, however, are predominately from seabird colonies that have experienced significant population declines caused by abrupt drops in prey abundance [2,3,5,28]. Therefore, it is unclear whether similar results will be evident in stable populations, which have not experienced similar deterioration of their breeding environment.

Under mild fluctuations in environmental conditions, like a minor reduction in food availability, parents may compensate through behavioural flexibility [29–31]. Functionally, the elevation of baseline CORT in response to environmental challenges can mobilize fat reserves for energetically demanding behaviours [32]. In birds, elevated baseline CORT has been associated with increased foraging duration [33] and nestling provisioning rates [34,35]. Therefore, parental CORT elevation is predicted to promote behaviours that prevent a mild decline in conditions from adversely affecting offspring survival [36]. In this case, low food availability may be associated with elevated parental CORT, but not result in a negative correlation between parental CORT and offspring number [14,29]. However, while a mild decline in environmental conditions during rearing may not influence offspring number, it could reduce nestling condition [37], resulting in a negative correlation between parental CORT and nestling quality. This would have important consequences for individual fitness, as fledging mass can influence future survival and reproductive success of offspring [38–41]. Therefore, when investigated whether parental CORT predicts reproductive success, it is important to assess multiple measures of breeding success [42].

Additionally under relatively benign conditions, rearing offspring may present the greatest challenge experienced by parents, and consequently elevated CORT concentrations may facilitate offspring care [12]. In agreement with this, a number of studies provide evidence that parental CORT concentrations can be positively correlated with offspring number during rearing [16–18,43–45]. There is also evidence that a positive correlation between parental CORT and breeding success can be context-dependent [12,18,24]. For example, between two geographically distinct populations of blue tit (*Cyanistes caeruleus*), a positive correlation between brood size and baseline CORT was only evident in the population that had comparatively higher ectoparasite loads [18]. Importantly, we would predict a positive correlation between parental CORT and brood size, only when parents with larger broods experience disproportionately high energetic demands but are still able to successfully raise their broods to fledging.

To investigate whether variation in the prevalent conditions experienced during breeding has the potential to influence the relationships between parental CORT and fitness proxies, a free-living population of blue tits were studied over 3 years that differed in environmental conditions. The blue tit provides an ideal model system, as the ecological variables that influence fitness are well known, and ecological conditions often vary significantly between years creating a natural experiment [46–48]. To quantify the foraging conditions experienced during brood rearing, we measured asynchrony between breeding and the peak in caterpillar abundance, weather variables and territory-scale oak density (inferred from the distance to the nearest oak from each nest), all of which can influence both reproductive success and the energetic demands of breeding birds during brood rearing [37,49–51]. We investigated whether, (i) inclement foraging conditions were associated with elevated baseline CORT; (ii) the same inclement foraging conditions were correlated with reduced reproductive success, i.e. fledging number and nestling mass; and (iii) variation in parental baseline CORT predicted reproductive success.

2. Material and methods

2.1. Field site and fitness proxies

Blue tits breeding in nest-boxes in oak-dominated woodland around Loch Lomond, Scotland ($56^{\circ}13'$ N, $4^{\circ}13'$ W) were studied for 3 years from April to June 2008–2010. Nest-boxes were monitored regularly from the onset of nest building to establish the first date an egg was laid (lay date), clutch size and hatching date (n = 2008: 144, 2009: 83, 2010: 50). When more than 50% eggs had hatched, this was considered day 1. To measure nestling condition, on day 14 after hatching all nestlings were weighed to the nearest 0.05 g with a Pesola spring scale. To establish fledging number, nest-boxes were visited after fledging to check for any unfledged offspring. There was no evidence of predation at the nests included in this study. The smaller number of nests in 2009 and 2010 was because more than 50 nests were used in a manipulative study [52].

2.2. Blood sampling

To control for effects of breeding stage, parental baseline CORT was measured at the same point during brood rearing across all years. Birds were captured on their nest, during provisioning on day 5–7 after chicks hatched. A small blood sample was obtained (about $80-100\,\mu$ l) with the aid of a standard heparinized capillary tube after puncture of the brachial vein with a 25 gauge needle. All blood samples were collected within 3 min of the initial blockage of the nest-box entrance [53]. CORT samples were considered to be baseline as the time spent by researchers at the nest before capture, time between sampling and initial disturbance of the nest and time of day were not related to CORT (n=113; duration at nest-box, t=0.43; p=0.67; sampling time, t=0.80, p=0.43; and time of day, t=-1.41, t=0.16. Parents were sexed based on the presence or absence of a brood patch [54].

2.3. Foraging conditions

The foraging conditions experienced by breeding birds were assessed in three ways. (i) The asynchrony between breeding birds and the peak in caterpillar abundance was estimated by the collection of frass from April to June each year. Asynchrony rather than absolute frass fall was used to assess food availability, as it provides a higher resolution assessment of food availability for individual nests within years, and is more robust to variation between trees, and rainfall between years ([55–58]; see also

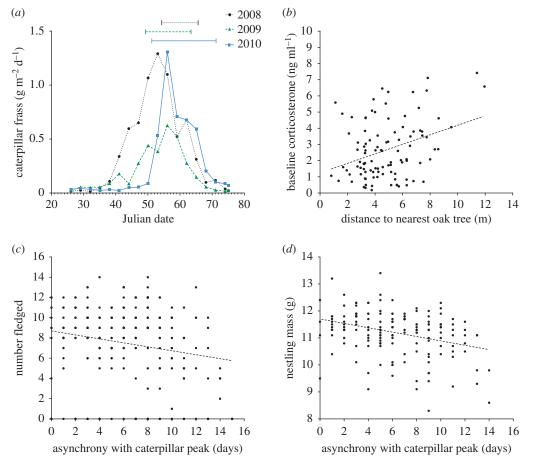


Figure 1. (a) Caterpillar abundance measured by frass fall collection (g m $^{-2}$ day $^{-1}$) in April to June 2008–2010 (Julian date, 1 April = 0). Horizontal lines indicate the period when blue tit nestlings were 10 days old in each year. (b) Distance to the nearest oak tree was positively correlated with parental baseline CORT in all years (greater distance from the nest indicates a territory with fewer oak trees), (c) asynchrony with the caterpillar food peak was negatively correlated with number fledged and (d) nestling mass in all years.

electronic supplementary materials, S1). For example, 2009 had significantly higher rainfall than the other years, and lower absolute frass fall (figure 1a). Owing to this, it is not possible to say whether there were fewer caterpillars, or if the heavier rainfall dissolved a greater proportion of the frass. As the woodland is oak-dominated (more than 95% trees), and caterpillars are at their highest densities in oak foliage [11,59,60], frass fall was collected from 20 mature oak trees and assessed by measurement of the dry weight. To calculate the asynchrony between breeding birds and the peak in caterpillar abundance, the number of days between the date of maximum frass abundance (mean calculated from all trees) and the date when nestlings were 10 days old was calculated for each nest (figure 1a). At 10 days of age, nestlings are growing at their fastest rate, so their nutritional requirements are at their highest [61]. To allow for comparisons between years, dates were converted to Julian with 0=1 April. For the full methodology, see electronic supplementary materials, S1. (ii) Territory-scale oak density was assessed by measuring the distance (m) between each nest and the nearest oak tree. This time-efficient method was used because, in agreement with previous studies [62], we found for a subset of territories that the number of oak trees within a 25 m radius of the nest was negatively correlated with the distance to the nearest oak (Pearson's correlation; r = -0.94, n = 20, p < 0.01). (iii) Weather conditions were assessed using data collected at a meteorological station less than 10 miles from the field site. Total rainfall (mm) and max temperature (°C) were collected every 24 h throughout the breeding season for all years. To assess the impact of prolonged weather conditions upon CORT, the mean rainfall and max temperatures experienced 72 h following blood sample collection were calculated for each individual [63]. Weather conditions 24-48 h prior to blood sampling were not related to parental CORT. To investigate the impact of weather conditions upon fitness proxies, the mean rainfall and max temperatures experienced during the majority of chick development, i.e. day 4–14 after hatching, were calculated for each nest.

2.4. Hormone assays

Corticosterone was extracted from 5–20 μ l aliquots of plasma using diethyl ether and concentrations measured using a double antibody radioimmunoassay [64]: primary antibody (Esoterix B183), secondary antibody (Sigma goat anti-rabbit) and [3H]-corticosterone label (GE Healthcare, UK). The extraction efficiency was 85–100%. Recoveries were measured for each sample to allow calculation of individual plasma CORT concentrations. Pooled plasma samples were used in all assays as standards to assess inter-assay variation. The detection limit of the assays (n=3) averaged 0.03 ng/ml and the intra- and inter-assay coefficients of variation were $9\pm6\%$ and $10\pm4\%$, respectively.

2.5. Statistical analysis

To investigate how foraging conditions differed between years, Kruskal–Wallis tests were employed, as transformations could not normalize the distribution or variance of the data. A GLM with a binomial error structure was used to compare the number of days it rained between years (hereafter referred to as rain days). All CORT data were square root transformed because of non-normality.

To assess the influence of foraging conditions upon parental CORT, GLMs were used. Two-way interactions between foraging conditions, sex and year were fitted. Only one parent was used from each nest, and when parents were captured in more than 1 year, they were only used in the analysis in the first year they were caught. This was to avoid pseudo-replication, and because we captured few pairs (n < 4), and captured few birds in more than 1 year (n < 6). There was evidence of autocorrelation in some of the foraging conditions. Maximum temperature and rainfall were significantly negatively correlated (Spearman's rho: r = -0.38, n = 150, p < 0.001). Therefore, models were run twice, once with rainfall and once with temperature. As rainfall was run in separate models, if rainfall was significant, it is reported in the results section; models that included temperature are reported in tables. Lay date was not included in these models as it was not correlated with parental CORT (GLM t = -0.11, p = 0.91), but was correlated with asynchrony with the caterpillar peak (GLM t = 6.15, p < 0.01).

Lay date was a significant predictor of brood size (GLM t = -4.89, p < 0.01) and asynchrony with the caterpillar peak (GLM t = 6.15, p < 0.01). Therefore, to control for this, we used the residuals of a linear regression between number fledged or nestling mass and lay date, as the dependent variables in the GLMs investigating whether parental CORT or foraging conditions explained variation in the breeding success. Not all parents were sampled for baseline CORT, so models investigating number fledged and nestling mass have a larger sample size than those investigating parental CORT. Also we were not able to measure nestling mass in all nests where we captured parents for baseline CORT, therefore nestling mass models have a smaller sample size than number fledged.

Models were optimized using backward elimination of non-significant terms (p > 0.05), and models were compared using ANOVA. Terms remained in the model if their deletion caused a significant increase in deviance (p < 0.05) [65]. Models were validated to verify that underlying statistical assumptions were not violated; normality was assessed by plotting theoretical quantiles versus standardized residuals (quantile–quantile plots); homogeneity of variance was evaluated by plotting residuals versus fitted values, and nonlinearity was evaluated by plotting residuals versus explanatory variables [65]. All statistical analyses were conducted using R v. 2.12.2 [66].

3. Results

3.1. Foraging conditions

In 2008 and 2010, birds were more asynchronous with the peak in caterpillar abundance than 2009 (table 1, figure 1a, H = 45.85, p < 0.001). In 2009, there were significantly more rain days than in the other 2 years of the study (table 1, t = 2.16, p = 0.03); and in 2008, maximum temperatures were higher than in the other 2 years (table 1, H = 6.29, p = 0.04). Despite differences in the nest-boxes used by birds between years, our proxy of territory-scale oak density, the distance from the nest to the nearest oak tree, did not differ between years (H = 2.39, p = 0.30).

3.2. Corticosterone and foraging conditions

Temperature was negatively correlated with parental CORT (table 2a), and rainfall was positively correlated with parental CORT in all years (GLM t = 2.09, p = 0.04). Parents breeding in territories

Table 1. Inter-annual variation in asynchrony between breeding birds and the caterpillar food peak, rainfall, max temperature, parental baseline CORT, number fledged and nestling mass for free-living blue tits (2008–2010). Mean \pm s.e. are shown; values in italics differ significantly from the other years; * denotes significance at p < 0.05; and ** denotes significance at p < 0.001.

	2008	2009	2010
asynchrony with caterpillar peak (days)	$\textbf{8.28} \pm \textbf{0.25}$	$2.68 \pm 0.24**$	<i>5.28</i> ± <i>0.40</i> **
rain days (%)	40	62*	50
temperature (°C)	17.39 ± 0.39*	16.16 \pm 0.42	16.42 \pm 0.47
adult CORT (ng ml ^{—1})	2.93 ± 0.25	3.14 ± 0.25	1.02 ± 0.15**
number fledged	7.38 ± 0.34	7.16 ± 0.50**	8.20 ± 0.46
nestling mass (g)	11.05 \pm 0.10	$\textbf{11.34} \pm \textbf{0.09}$	11.39 ± 0.12

Table 2. The results of GLMs investigating whether parental sex, year or foraging conditions were correlated with (a) parental CORT (n = 113), (b) number fledged (n = 258) and (c) nestling condition (n = 164). Values in italics denote statistically significant factors.

factor	d.f. effect	s.e.	t	р
(a) baseline CORT				
year	2	1.12	—5.33	< 0.001
sex	1	0.10	-3.45	< 0.001
oak density	1	0.02	2.92	0.004
temperature	1	0.03	-2.00	0.048
(b) number fledged				
year	2	0.33	—4.35	< 0.001
asynchrony	1	0.04	-2.90	0.003
(c) nestling mass				
year	2	0.21	—1.11	0.268
asynchrony	1	0.02	—3.31	0.001
temperature	2	0.06	2.08	0.039

with fewer oak trees had higher baseline CORT than those breeding in oak-dense territories (table 2*a*, figure 1*b*). However, asynchrony with the caterpillar peak was not correlated with parental CORT. Baseline CORT was significantly lower in 2010 compared to the other years (tables 1 and 2*a*), and CORT concentrations were significantly lower in males compared with females (table 2*a*).

3.3. Reproductive success and foraging conditions

In all years, nests that were more asynchronous with the caterpillar peak fledged fewer offspring (figure 1c, table 2b) and contained lighter nestlings (figure 1d, table 2c). Temperature was positively correlated with nestling mass in all years (table 2c). Rainfall and territory-scale oak density was unrelated to number fledged and nestling mass. Nestling mass did not differ between years, but the number fledged was lower in 2009 (tables 1 and 2b). In all years, parents with earlier lay dates had larger broods (figure 2a, GLM t=-4.89, p<0.01). In 2008 and 2010, parents with earlier lay dates were also more synchronous with the caterpillar peak (figure 2b). But this was reversed in 2009, as parents with earlier lay dates were less synchronous with the caterpillar peak (figure 2b, GLM Year × Asynchrony: t=-6.31, p<0.01).

3.4. Corticosterone and fitness proxies

The relationship between parental CORT and number fledged varied between years, shown by the significant effect of the interaction 'CORT \times Year' on the number of chicks fledged (table 3a). This was driven by a significant positive correlation between CORT and number of chicks fledged in 2009 only

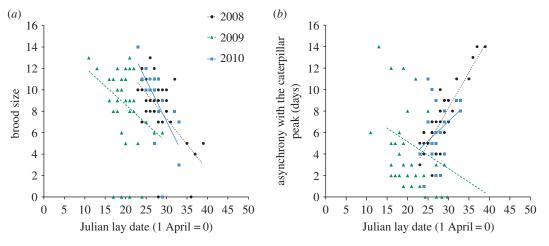


Figure 2. (*a*) Earlier laying birds had larger brood sizes in all years. (*b*) Earlier laying birds were more synchronous with the caterpillar peak in 2008 and 2010, but this pattern was reversed in 2009 as earlier laying birds were less synchronous with the caterpillar peak.

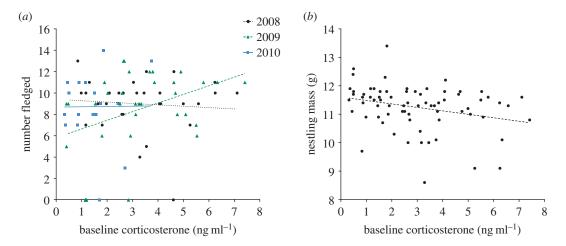


Figure 3. (a) There was a year-specific relationship between parental CORT and number fledged, with CORT positively correlated with number fledged in 2009 only. (b) Parental CORT was negatively correlated with nestling mass in all years.

Table 3. The results of GLMs investigating whether variation in (a) number of fledglings (n = 113) or (b) nestling mass (n = 86) was explained by year, parental CORT or the interaction between parental CORT and year. Values in italics denote statistically significant factors.

factor	d.f. effect	s.e.	t	р	
(a) number fledged					
year	2	0.92	-2.51	0.014	
CORT	1	0.38	-0.77	0.445	
year $ imes$ CORT	2	0.53	2.11	0.037	
(b) nestling mass					
CORT	1	0.14	-2.60	0.011	

(figure 3a, 2009: GLM t = 2.20, p = 0.03). Nestling mass was negatively correlated with parental CORT in all years (table 3b, figure 3b).

4. Discussion

Our results add to evidence that baseline CORT is elevated in response to energetically challenging conditions in free-living birds [6,63,67,68]. Prodigious rainfall, cold temperatures and fewer oak trees

within a territory were correlated with elevated parental CORT. However, over the 3 years of our study the foraging conditions that elevated parental CORT did not consistently predict reproductive success. Only low temperatures were associated with both reduced nestling mass and elevated parental CORT. Furthermore, asynchrony with the caterpillar peak strongly predicted nestling mass and number fledged, but was not correlated with parental CORT. Importantly, the variation in foraging conditions within and between years was mild, demonstrated by the high breeding success across years. Under mild variation in environmental conditions, we may not predict a negative correlation between parental CORT and offspring survival. This is because parents can increase provisioning and brooding behaviours in response to a mild decline in food abundance or weather conditions [3,49], which in turn can be facilitated by elevated baseline CORT [33–35].

Yet, parental CORT was negatively correlated with nestling mass in all years. As parental CORT was unrelated to nestling mass on day 4 after hatching (GLM t = -1.29, p = 0.20), our results do not provide evidence that parents with elevated CORT laid lighter offspring. Rather this result suggests that, in breeding blue tits, parental CORT provides a physiological link between conditions during rearing and nestling quality close to fledging. Hence, parental CORT may provide a holistic measure of how challenging parents perceive their environment, and be indicative of conditions where parents are unable to provide adequate resources for their young [3,19,33]. In female tree swallows (*Tachycineta bicolor*), experimentally reducing flight efficiency during provisioning was associated with both elevated baseline CORT and reduced nestling provisioning rates [26]. Our results highlight the importance of measuring multiple measures of breeding success, when investigating whether CORT titres can be employed to infer individual fitness. Ultimately, our results show that hormonal measures can be consistently linked to nestling quality across multiple years that differ in foraging conditions.

Parental CORT was positively correlated with number of chicks fledged in one year. This result supports previous studies that show that parental CORT can be positively correlated with reproductive success, and therefore not consistently linked to a decline in fitness proxies [18,43–45]. As this relationship differed between years, this suggests that contrasting environmental conditions between years influenced the correlations between parental CORT and fitness. In our study population, parents with earlier lay dates had larger broods. In addition, in 2008 and 2010 parents with earlier lay dates were also more synchronous with the caterpillar peak. But this was reversed in 2009, as parents with earlier lay dates were less synchronous with the caterpillar peak. In blue tits, the degree of mismatch between peak caterpillar abundance and chick demand can greatly increase parental foraging costs [9,49,69]. Therefore, while parents were overall more synchronous with the caterpillar peak in 2009; the mismatch between chick demand and caterpillar abundance for parents with larger broods, probably resulted in greater foraging effort. Additionally, in 2009 there was significantly more rainfall, and fledging success was lower compared to the other years of the study. This suggests that foraging conditions were more challenging in this year.

Overall, our results show that a positive correlation between brood size and parental CORT can occur when parents with larger broods experience disproportionately high energetic demands, but are still able to successfully raise their broods to fledging. In addition, birds with earlier lay dates are probably superior-quality individuals [58,61], capable of increasing workloads to provide for young [16,44]. For example, in tree swallows, females that had greater increases in baseline CORT in response to brood enlargement were able to provision their offspring at a higher rate [44]. Our results provide evidence that measuring the environmental conditions experienced by breeding birds will more accurately predict the context dependence of correlations between parental CORT and fitness. Furthermore, experimental studies that manipulate ecological conditions, within a biologically relevant range during brood rearing, would provide causal evidence that the prevalent conditions can influence the relationship between CORT titres and fitness proxies.

Previous studies have suggested that a positive correlation between parental CORT and fledging number indicates that individuals with elevated CORT have higher relative fitness [12,17]. However, there may be costs associated with elevating CORT in response to brood rearing that may trade off against future reproduction and survival [28,70,71]. For example, in giant petrels (*Macronectes* spp.) mothers with higher CORT during breeding were more likely to defer breeding in the following year [72]. The context dependence of the correlation between parental CORT and fledging number, and the negative correlation between parental CORT and nestling mass in our study suggests that a positive correlation between CORT and reproductive success in a single year may not be predictive of lifetime reproductive success. Furthermore, while there was positive correlation between CORT and number fledged in 2009, parents with elevated baseline CORT also fledged lighter offspring. As mass at fledging is predictive of future survival and reproductive success of offspring [38–41], parents with elevated CORT in 2009 may

have suffered reduced reproductive success in that year. Overall, studies that incorporate the concepts of reproductive trade-offs and reproductive strategies would be insightful (e.g. [72–75]).

5. Conclusion

This study shows that circulating parental CORT concentrations can be indicative of offspring quality. In addition, the year-specific positive correlation between parental CORT and number fledged suggests that variation in conditions between years may alter the relationship between parental CORT and fitness proxies. Our results highlight the importance of measuring multiple measures of reproductive success when trying to establish whether inter-individual variation in CORT predicts fitness. Ultimately, as CORT concentrations are intrinsically variable and linked to the prevalent conditions, further studies that incorporate environmental harshness will improve our understanding of evolutionary endocrinology.

Ethics. All work was conducted under licence from the UK Home Office and was subject to review by the University of Glasgow ethics committee. Fieldwork was conducted on land leased by the University of Glasgow. This study did not involve endangered or protected species.

Data accessibility. Data are available to download from Dryad: (http://dx.doi.org/10.5061/dryad.j0475) [76]. Authors' contributions. L.J.H., N.P.E. and K.E.A. conceived of the study. L.J.H., K.E.A., B.J.H. and K.A.H. collected field data. L.J.H. carried out the statistical analysis. L.J.H. drafted the manuscript with input from N.P.E., B.J.H. and K.E.A. All the authors gave their final approval for the publication.

Competing interests. The authors declare no competing interests.

Funding. This work was supported by the Natural Environment Research Council as part of the completion of a doctoral thesis (award number NE/H526886/1), and K.E.A. by a Royal Society University Research Fellowship.

Acknowledgements. We thank Suzi Bairner, Giulia Casasole, Julie Desjardins, Claire Fischbacher, Chris Foote, Emily Forbes, Katarzyna Mikolajczak, Lowell Mills, Giorgia Ortolani, Susann Parsche, Yari Roggia, James Sciberras, Vikki Smith, Fred Svendsen, Rosie Vetter and Allan Whyte for their help with fieldwork.

References

- Holberton RL, Parrish JD, Wingfield JC. 1996
 Modulation of the adrenocortical stress response in neotropical migrants during autumn migration.
 Auk 1, 558–564. (doi:10.2307/4088976)
- Kitaysky AS, Kitaiskaia EV, Piatt JF, Wingfield JC. 2006 A mechanistic link between chick diet and decline in seabirds? Proc. R. Soc. B 273, 445–450. (doi:10.1098/rspb.2005.3351)
- Kitaysky AS, Kitaiskaia EV, Wingfield JC, Piatt JF. 2001 Dietary restriction causes chronic elevation of corticosterone and enhances stress response in red-legged kittiwake chicks. J. Comp. Physiol. B. 171, 701–709. (doi:10.1007/s003600100230)
- Love OP, Chin EH, Wynne-Edwards KE, Williams TD. 2005 Stress hormones: a link between maternal condition and sex-biased reproductive investment. Am. Nat. 166. 751–766.
- Kitaysky AS, Piatt JF, Wingfield JC. 2007 Stress hormones link food availability and population processes in seabirds. Mar. Ecol. Prog. Ser. 352, 245–258. (doi:10.3354/meps07074)
- Marra PP, Holberton RL. 1998 Corticosterone levels as indicators of habitat quality: effects of habitat segregation in a migratory bird during the non-breeding season. *Oecologia*. 116, 284–292. (doi:10.1007/s004420050590)
- Homan RN, Reed JM, Romero LM. 2003
 Corticosterone concentrations in free-living spotted salamanders (Ambystoma maculatum). Gen. Comp. Endocrinol. 130, 165–171. (doi:10.1016/S0016-64 80(02)00578-6)
- Cash WB, Holberton RL. 2005 Endocrine and behavioral response to a decline in habitat quality: effects of pond drying on the slider turtle,

- Trachemys scripta. J. Exp. Zool. Part A Comp. Exp. Biol. **303A**, 872–879. (doi:10.1002/jez.a.217)
- Naef-Daenzer B, Keller LF. 1999 The foraging performance of great and blue tits (*Parus major* and *P. caeruleus*) in relation to caterpillar development, and its consequences for nestling growth and fledging weight. *J. Anim. Ecol.* 68, 708–718. (doi:10.1046/j.1365-2656.1999.00318.x)
- DeGabriel JL, Moore BD, Foley WJ, Johnson CN. 2009
 The effects of plant defensive chemistry on nutrient
 availability predict reproductive success in a
 mammal. *Ecology* 90, 711–719. (doi:10.1890/
 08-0940.1)
- Keller LF, Van Noordwijk AJ. 1994 Effects of local environmental conditions on nestling growth in the great tit *Parus major* L. *Ardea*. 82, 349–362.
- Bonier F, Martin PR, Moore IT, Wingfield JC. 2009
 Do baseline glucocorticoids predict fitness? *Trends Ecol. Evol.* 24, 634–642. (doi:10.1016/j.tree.2009. 04 013)
- Dingemanse NJ, Edelaar P, Kempenaers B. 2010
 Why is there variation in baseline glucocorticoid
 levels? *Trends Ecol. Evol.* 25, 261–262. (doi:10.1016/j.tree.2010.01.008)
- Busch DS, Hayward LS. 2009 Stress in a conservation context: a discussion of glucocorticoid actions and how levels change with conservation-relevant variables. *Biol. Conserv.* 142, 2844–2853. (doi:10.10 16/j.biocon.2009.08.013)
- Angelier F, Wingfield JC, Weimerskirch H, Chastel O. 2010 Hormonal correlates of individual quality in a long-lived bird: a test of the 'corticosterone-fitness hypothesis'. Biol. Lett. 6, 846–849. (doi:10.1098/ rsbl.2010.0376)

- Bonier F, Moore IT, Martin PR, Robertson RJ. 2009
 The relationship between fitness and baseline glucocorticoids in a passerine bird. Gen. Comp. Endocrinol. 163, 208–213. (doi:10.1016/j.ygcen. 2008.12.013)
- Ouyang JQ, Sharp PJ, Dawson A, Quetting M, Hau M. 2011 Hormone levels predict individual differences in reproductive success in a passerine bird. *Proc. R.* Soc. B 278, 2537–2545. (doi:10.1098/rspb.2010. 2490)
- Müller C et al. 2007 Circulating corticosterone levels in breeding blue tits Parus caeruleus differ between island and mainland populations and between habitats. Gen. Comp. Endocrinol. 154, 128–136. (doi:10.1016/j.ygcen.2007.05.031)
- Doody L, Wilhelm S, McKay D, Walsh C, Storey A. 2008 The effects of variable foraging conditions on common murre (*Uria aalge*) corticosterone concentrations and parental provisioning. *Horm. Behav.* 53, 140–148. (doi:10.1016/j.yhbeh.2007. 09.009)
- Lanctot R. 2003 Are corticosterone levels a good indicator of food availability and reproductive performance in a kittiwake colony? *Horm. Behav.* 43, 489–502. (doi:10.1016/S0018-506X(03)00030-8)
- Chastel O, Lacroix A, Weimerskirch H, Gabrielsen GW. 2005 Modulation of prolactin but not corticosterone responses to stress in relation to parental effort in a long-lived bird. Horm. Behav. 47, 459–466. (doi:10.1016/j.yhbeh.2004.10.009)
- Lancaster LT, Hazard LC, Clobert J, Sinervo BR. 2008
 Corticosterone manipulation reveals differences in hierarchical organization of multidimensional reproductive trade-offs in r-strategist and

- K-strategist females. *J. Evol. Biol.* **21**, 556–565. (doi:10.1111/j.1420-9101.2007.01478.x)
- Jaatinen K et al. 2013 Context dependency of baseline glucocorticoids as indicators of individual quality in a capital breeder. Gen. Comp. Endocrinol. 191, 231–238. (doi:10.1016/j.ygcen.2013.06.022)
- Crespi EJ, Williams TD, Jessop TS, Delehanty B, Boonstra R. 2013 Life history and the ecology of stress: how do glucocorticoid hormones influence life-history variation in animals? Funct. Ecol. 27, 93–106. (doi:10.1111/1365-2435.12009)
- Ouyang JQ, Sharp P, Quetting M, Hau M. 2013
 Endocrine phenotype, reproductive success and survival in the great tit, *Parus major. J. Evol. Biol.* 26, 1988–1998. (doi:10.1111/jeb.12202)
- Madliger CL, Semeniuk CAD, Harris CM, Love OP. 2015 Assessing baseline stress physiology as an integrator of environmental quality in a wild avian population: implications for use as a conservation biomarker. *Biol. Conserv.* 192, 409–417. (doi:10.1016/j.biocon.2015.10.021)
- Sorenson GH, Dey CJ, Madliger CL, Love OP. 2016
 Effectiveness of baseline corticosterone as a monitoring tool for fitness: a meta-analysis in seabirds. *Oecologia* 183, 1–13.
- Kitaysky AS et al. 2010 Food availability and population processes: severity of nutritional stress during reproduction predicts survival of long-lived seabirds. Funct. Ecol. 24, 625–637. (doi:10.1111/j. 1365-2435.2009.01679.x)
- Gjerdrum C. 2004 Parental provisioning and nestling departure decisions: a supplementary feeding experiment in tufted puffins (*Fratercula cirrhata*) on Triangle Island, British Columbia. *Auk* 121, 463. (doi:10.1642/0004-8038(2004)121[0463:PPANDD] 2.0.C0;2)
- Royle NJ, Russell AF, Wilson AJ. 2014 The evolution of flexible parenting. Science 345, 776–781. (doi:10.1126/science.1253294)
- Musgrove AB, Wiebe KL. 2014 Northern flickers increase provisioning rates to raise more but poorer quality offspring when given experimentally enlarged broods. Auk 131, 571–581.
- Wingfield JC, Romero LM. 2001 Adrenocortical responses to stress and their modulation in free-living vertebrates. In *Handbook of physiology*, vol. IV (eds BS McEwen, HM Goodman), pp. 211–234. New York, NY: Oxford University Press.
- Angelier F, Shaffer SA, Weimerskirch H, Trouve C, Chastel O. 2007 Corticosterone and foraging behavior in a pelagic seabird. *Physiol. Biochem. Zool.* 80, 283–292. (doi:10.1086/512585)
- Saino N, Suffritti C, Martinelli R, Rubolini D, Moller AP. 2003 Immune response covaries with corticosterone plasma levels under experimentally stressful conditions in nestling barn swallows (Hirundo rustica). Behav. Ecol. 14, 318–325. (doi:10.1093/beheco/14.3.318)
- Kitaysky AS, Wingfield JC, Piatt JF. 2001 Corticosterone facilitates begging and affects resource allocation in the black-legged kittiwake. Behav. Ecol. 12, 619–625. (doi:10.1093/beheco/12. 5.619)
- Wingfield JC, Sapolsky RM. 2003 Reproduction and resistance to stress: when and how. J. Neuroendocrinol. 15, 711–724. (doi:10.1046/j.13 65-2826.2003.01033.x)
- 37. Naef-Daenzer L, Naef-Daenzer B, Nager RG. 2000 Prey selection and foraging performance of

- breeding great tits *Parus major* in relation to food availability. *J. Avian Biol.* **31**, 206–214. (doi:10.1034/j.1600-048X.2000.310212.x)
- Naef-Daenzer B, Widmer F, Nuber M. 2001
 Differential post-fledging survival of great and coal
 tits in relation to their condition and fledging date.
 J. Anim. Ecol. 70, 730–738. (doi:10.1046/j.00218790.2001.00533.x)
- Tarwater CE, Ricklefs RE, Maddox JD, Brawn JD. 2011
 Pre-reproductive survival in a tropical bird and its
 implications for avian life histories. Ecology 92,
 1271–1281. (doi:10.1890/10-1386.1)
- Greño JL, Belda EJ, Barba E. 2008 Influence of temperatures during the nestling period on post-fledging survival of great tit *Parus major* in a Mediterranean habitat. *J. Avian Biol.* 39, 41–49. (doi:10.1111/j.0908-8857.2008.04120.x)
- Lindström J. 1999 Early development and fitness in birds and mammals. *Trends Ecol. Evol.* 14, 343–348. (doi:10.1016/S0169-5347(99)01639-0)
- Fitzsimmons M, Rector M, McKay D, Storey A. 2017 High growth and low corticosterone in food-supplemented Atlantic puffin *Fratercula* arctica chicks under poor foraging conditions. Mar. Ecol. Prog. Ser. 565, 217–226. (doi:10.3354/meps 11999)
- Buck CL, O'Reilly KM, Kildaw SD. 2007 Interannual variability of black-legged kittiwake productivity is reflected in baseline plasma corticosterone. *Gen. Comp. Endocrinol.* 150, 430–436. (doi:10.1016/j.yg cen.2006.10.011)
- Bonier F, Moore IT, Robertson RJ. 2011 The stress of parenthood? Increased glucocorticoids in birds with experimentally enlarged broods. *Biol. Lett.* 16, 809–814. (doi:10.1098/rsbl.2011.0391)
- Burtka JL, Lovern MB, Grindstaff JL. 2016 Baseline hormone levels are linked to reproductive success but not parental care behaviors. *Gen. Comp. Endocrinol.* 229, 92–99. (doi:10.1016/j.ygcen. 2016.03.010)
- Arnold KE, Ramsay SL, Henderson L, Larcombe SD. 2010 Seasonal variation in diet quality: antioxidants, invertebrates and blue tits *Cyanistes caeruleus*. *Biol. J. Linn. Soc.* 99, 708–717. (doi:10.1111/j.1095-8312.2010.01377.x)
- Perrins CM. 1991 Tits and their caterpillar food supply. *Ibis* 133, 49–54. (doi:10.1111/j.1474-919X.1991.tb07668.x)
- Visser ME, Both C, Lambrechts MM. 2004 Global climate change leads to mistimed avian reproduction. *Adv. Ecol. Res.* 35, 89–110. (doi:10.1016/S0065-2504(04)35005-1)
- Tremblay I, Thomas DW, Blondel J, Perret P, Lambrechts MM. 2005 The effect of habitat quality on foraging patterns, provisioning rate and nestling growth in Corsican blue tits, Parus caeruleus. Ibis 147, 17–24. (doi:10.1111/j.1474-919x.2004.00312.x)
- Hinsley SA et al. 2008 Effects of structural and functional habitat gaps on breeding woodland birds: working harder for less. Landsc. Ecol. 23, 615–626. (doi:10.1007/s10980-008-9225-8)
- Geiser S, Arlettaz R, Schaub M. 2008 Impact of weather variation on feeding behaviour, nestling growth and brood survival in wrynecks, *Jynx* torquilla. J. Ornithol. 149, 597–606. (doi:10.1007/ s10336-008-0305-y)
- Henderson LJ, Evans NP, Heidinger BJ, Adam A, Arnold KE. 2014 Maternal condition but not corticosterone is linked to offspring sex ratio in a

- passerine bird. *PLoS ONE* **9**, e110858. (doi:10.1371/journal.pone.0110858)
- Romero LM, Reed JM. 2005 Collecting baseline corticosterone samples in the field: is under 3 min good enough? *Comp. Biochem. Physiol. A* **140**, 73–79. (doi:10.1016/j.cbpb.2004.11.004)
- 54. Svensson L. 1992 *Identification guide to European passerines*. Stockholm, Sweden: BTO.
- Visser ME, Holleman LJM, Gienapp P. 2005 Shifts in caterpillar biomass phenology due to climate change and its impact on the breeding biology of an insectivorous bird. *Oecologia* 147, 164–172. (doi:10.1007/s00442-005-0299-6)
- Fischbacher M, Naef-Daenzer B, Naef-Daenzer L.
 1998 Estimating caterpillar density on trees by collection of frass droppings. Ardea 86, 121–129.
- Tremblay I, Thomas DW, Lambrechts MM, Blondel J, Perret P. 2003 Variation in blue tit breeding performance across gradients in habitat richness. *Ecology* 84, 3033–3043. (doi:10.1890/02-0663)
- Blondel J et al. 2006 A thirty-year study of phenotypic and genetic variation of blue tits in Mediterranean habitat mosaics. Bioscience 56, 661–673. (doi:10.1641/0006-3568(2006)56[661: ATSOPA12.0.CO:2)
- Wint W. 1983 The role of alternative host-plant species in the life of a polyphagous moth, Operophtera brumata (Lepidoptera: Geometridae). J. Anim. Ecol. 52, 439–450. (doi:10.2307/4564)
- Foss LK, Rieske LK. 2003 Species-specific differences in oak foliage affect preference and performance of gypsy moth caterpillars. *Entomol. Exp. Appl.* 108, 87–93. (doi:10.1046/j.1570-7458.2003. 00067.x)
- 61. Perrins CM. 1979 British Tits. London, UK: Collins.
- Wilkin TA, King LE, Sheldon BC. 2009 Habitat quality, nestling diet, and provisioning behaviour in great tits *Parus major*. J. Avian Biol. 40, 135–145. (doi:10.1111/j.1600-048X.2009.04362.x)
- Romero LM, Reed JM, Wingfield JC. 2000 Effects of weather on corticosterone responses in wild free-living passerine birds. *Gen. Comp. Endocrinol.* 118, 113–122. (doi:10.1006/gcen.1999.7446)
- Wingfield JC, Vleck CM, Moore MC. 1992 Seasonal changes of the adrenocortical response to stress in birds of the Sonoran Desert. J. Exp. Zool. 264, 419–428. (doi:10.1002/jez.1402640407)
- 65. Crawley MJ. 2012 *The R book*, 2nd edn. Chichester, UK: Wiley.
- 66. R Development Core Team. 2012 R: a language and environment for statistical computing. Vienna, Austria: R Foundation for Statistical Computing.
- Kitaysky AS, Wingfield JC, Piatt JF. 1999 Dynamics of food availability, body condition and physiological response in breeding black-legged kittiwakes. Funct. Ecol. 13, 577–585. (doi:10.1046/j.1365-2435. 1999.00352.x)
- Suorsa P et al. 2003 Forest management is associated with physiological stress in an old-growth forest passerine. Proc. R. Soc. B 270, 963–969. (doi:10.1098/rspb.2002.2326)
- Thomas DW, Blondel J, Perret P, Lambrechts MM, Speakman JR. 2001 Energetic and fitness costs of mismatching resource supply and demand in seasonally breeding birds. Science 291, 2598–2600. (doi:10.1126/science.1057487)
- Crossin GT, Love OP, Cooke SJ, Williams TD. 2015 Glucocorticoid manipulations in free-living animals: considerations of dose delivery, life-history context

- and reproductive state. *Funct. Ecol.* **30**, 116–125. (doi:10.1111/1365-2435.12482)
- Crossin GT et al. 2017 Costs of reproduction and carry-over effects in breeding albatrosses. Antarct. Sci. 29, 155–164. (doi:10.1017/S09541020160 00560)
- Crossin GT, Phillips RA, Lattin CR, Romero LM, Williams TD. 2013 Corticosterone mediated costs of reproduction link current to future breeding. *Gen. Comp. Endocrinol.* 193, 112–120. (doi:10.1016/j.ygcen. 2013.07.011)
- Latta SC et al. 2016 Carry-over effects provide linkages across the annual cycle of a Neotropical migratory bird, the Louisiana waterthrush Parkesia motacilla. Ibis 158, 395–406. (doi:10.1111/ibi.12344)
- Hansen WK et al. 2016 Feather and faecal corticosterone concentrations predict future reproductive decisions in harlequin ducks (Histrionicus histrionicus). Conserv. Physiol. 4, cow015. (doi:10.1093/conphys/cow015)
- 75. Harms NJ *et al.* 2014 Feather corticosterone reveals effect of moulting conditions in the autumn on
- subsequent reproductive output and survival in an Arctic migratory bird. *Proc. R. Soc. Lond. B* **282**, 20142085. (doi:10.1098/rspb.2014.2085)
- Henderson LJ, Evans NP, Heidinger BJ, Herbor KA, Arnold KE. 2017 Data from: Do glucocorticoids predict fitness? Linking environmental conditions, corticosterone and reproductive success in the blue tit, Cyanistes caeruleus. Data Dryad Repository. (http://dx.doi.org/10.5061/dryad.j0475)