

Citation: Higgins K, McLaughlin A, Perra O, McCartan C, McCann M, Percy A, et al. (2018) The Belfast Youth Development Study (BYDS): A prospective cohort study of the initiation, persistence and desistance of substance use from adolescence to adulthood in Northern Ireland. PLoS ONE 13(5): e0195192. https://doi.org/ 10.1371/journal.pone.0195192

Editor: Jennifer L Maggs, The Pennsylvania State University, UNITED STATES

Received: January 24, 2017

Accepted: March 14, 2018

Published: May 23, 2018

Copyright: © 2018 Higgins et al. This is an open access article distributed under the terms of the Creative Commons Attribution License, which permits unrestricted use, distribution, and reproduction in any medium, provided the original author and source are credited.

Data Availability Statement: Data are not available for online access due to ethical restrictions. Readers who wish to access the data may contact the Committee Chair of the School of Social Sciences, Education and Social Work Research Ethics Committee (REC) at Queen's University Belfast, Dr. Dirk Schubotz (<u>d.schubotz@qub.ac.uk</u>) with their requests. Collaborators and postgraduate students are required to submit an application to the REC, Queen's University Belfast and to sign a RESEARCH ARTICLE

The Belfast Youth Development Study (BYDS): A prospective cohort study of the initiation, persistence and desistance of substance use from adolescence to adulthood in Northern Ireland

Kathryn Higgins^{1®}, Aisling McLaughlin^{1®}*, Oliver Perra^{2®}, Claire McCartan^{1®}, Mark McCann^{3®}, Andrew Percy^{1®}, Julie-Ann Jordan^{1®}

1 Centre for Evidence & Social Innovation, School of Social Sciences, Education & Social Work, Queen's University Belfast, Belfast, United Kingdom, 2 School of Nursing & Midwifery, Queen's University Belfast, Medical Biology Centre, Belfast, United Kingdom, 3 MRC/CSO Social and Public Health Sciences Unit, University of Glasgow, Glasgow, United Kingdom

These authors contributed equally to this work.
* aisling.mclaughlin@qub.ac.uk

Abstract

Background

Substance misuse persists as a major public health issue worldwide with significant costs for society. The development of interventions requires methodologically sound studies to explore substance misuse causes and consequences. This Cohort description paper outlines the design of the Belfast Youth Development (BYDS), one of the largest cohort studies of its kind in the UK. The study was established to address the need for a long-term prospective cohort study to investigate the initiation, persistence and desistance of substance use, alongside life course processes in adolescence and adulthood. The paper provides an overview of BYDS as a longitudinal data source for investigating substance misuse and outlines the study measures, sample retention and characteristics. We also outline how the BYDS data have been used to date and highlight areas ripe for future work by interested researchers.

Methods

The study began in 2000/1 when participants (n = 3,834) were pupils in their first year of post-primary education (age 10/11 years, school year 8) from over 40 schools in Northern Ireland. Children were followed during the school years: Year 9 (in 2002; aged 12; n = 4,343), Year 10 (in 2003; aged 13; n = 4,522), Year 11 (in 2004; aged 14; n = 3,965) and Year 12 (in 2005; aged 15; n = 3,830) and on two more occasions: 2006/07 (aged 16/17; n = 2,335) and 2010/11 (aged 20/21; n = 2,087). Data were collected on substance use, family, schools, neighbourhoods, offending behaviour and mental health. The most novel aspect of the study was the collection of detailed social network data via friendship

data agreement that sets out responsibilities in handling and using the released data, ensuring schools and individuals cannot be identified.

PLOS ONE

Funding: MMcC holds a Medical Research Council/ University fellowship supported by MRC partnership grant (MC/PC/13 027), and Medical Research Council and Chief Scientist Office through the SPHSU Complexity in Health Improvement (MC_UU_12017/14 / SPHSU14) and Social Relationships and Health Improvement (MC_UU_12017/11 / SPHSU11) programmes. BYDS was funded by the Health and Social Care Research and Development Division of the Public Health Agency (HSC R&D Division), Northern Ireland. The funders had no role in study design, data collection and analysis, decision to publish, or preparation of the manuscript.

Competing interests: The authors have declared that no competing interests exist.

nominations allowing the investigation of the spread of substance use via friendship networks. In 2004 (school year 11; respondents aged 14), a sub-sample of participants' parents (n = 1,097) and siblings (n = 211) also completed measures on substance use and family dynamics.

Results

The most recent wave (in 2010/2011; respondents aged 20/21 years) indicated lifetime use of alcohol, tobacco and cannabis among the cohort was 94, 70 and 45 per cent, respectively. The paper charts the development of drug use behaviour and some of the key results to date are presented. We have also identified a number of key areas ripe for analysis by interested researchers including sexual health and education.

Conclusions

We have established a cohort with detailed data from adolescence to young adulthood, supplemented with parent and sibling reports and peer network data. The dataset, allowing for investigation of trajectories of adolescent substance use, associated factors and subsequent long-term outcomes, constitutes an important resource for longitudinal substance misuse research. A planned further wave as the cohort enter their late twenties and potential to link to administrative data sources, will further enrich the datasets.

Introduction

Substance misuse remains an intractable public health issue with significant costs for individuals, their families and wider society. In the US, the abuse of alcohol, tobacco and illicit drugs costs more than \$700 billion annually [1-3]. In the UK, drug and alcohol abuse has been estimated to cost £36 billion a year [4]. Substance use is generally initiated during the adolescent years. In the US, by the 12th grade (age 18), about half of adolescents have abused an illicit drug at least once [5]. On average, 21% of the boys and 15% of the girls aged 15–16 years old in Europe have tried illicit drugs at least once in their lifetime [6]. For the majority of youth, experimentation with illegal substances during adolescence is transient. For others, it can lead to a wide range of health and social problems which can continue into adulthood including offending behaviour [7], academic under achievement [8], mental health problems [9] and substance abuse [10].

The Belfast Youth Development Study (BYDS) was established to address the need for a longitudinal prospective cohort study to investigate the initiation, persistence and desistance of substance use behaviours (particularly problem drug use) from early adolescence to adulthood, with a view to informing interventions to prevent or reduce the harms associated with substance misuse. The study was created to comprehensively map out adolescent drug use behaviours (from 11 years of age onwards) and how they may change over time and to investigate the psychological and socialisation agents (including the family, peers, schools and neighbourhoods) that shape these drug use pathways. While focusing primarily on substance use, a wealth of information was collected on other aspects of young people's lives including free time activities, music listened to, delinquency, income and relationships, with the purpose of investigating processes that could explain or moderate initiation, persistence and desistance of drug use. The study also aimed to assess variations and determinants of these

	Study Wave									
			Phase 2 Youth Transitions and Emerging Adulthood							
	1	2	3	4	5	6	7			
Year of data collection	2000/2001	2002	2003	2004	2005	2006/2007	2010/2011			
Respondent age	10/11 years	12 years	13 years	14 years	15 years	16/17 years	20/21 years			
Academic school year	Year 8	Year 9	Year 10	Year 11	Year 12					
Eligible participants	4,410	5,216	5,239	5,254	5,155	4,189	4,180			
Respondents	3,834 (86.9%)	4,343 (83.3%)	4,522 (86.3%)	3,965 (75.5%)	3,830 (74.3%)	2,335 (55.7%)	2,087 (49.9%)			
Refusal	239 (5.4%)	308 (5.9%)	322 (6.1%)	254 (4.8%)	304 (5.9%)	373 (8.9%)	420 (10%)			
Absent	337 (7.6%)	565 (10.8%)	395 (7.5%)	1,035 (19.7%)	1,021 (19.8%)	na	na			
No answer*	na	na	na	na	na	na	457 (10.9%)			
Wrong contact details ‡	na	na	na	na	na	na	176 (4.2%)			
No completion after contact+	na	na	na	na	na	1,481 (35.4%)	1,040 (24.9%)			
Left/moved school	na	89	215	304	463	na	na			
Deceased	0	0	0	0	1	2	9			

Table 1. Number of participants in each wave.

Note. Percentages are based on eligible participants. Eligible participants were all students enrolled in their schools participating year group including all recently enrolled students (even if they had not participated in previous waves). Students who had left a school were removed from the list of eligible participants. The eligible participant list also includes those who were unable to take part due to industrial action. Eligible participants total includes respondents, refusal, absent, no answer, wrong contact details, and no completion after contact. The source of these numbers was the student registry at each school. Total number of respondents = 5,809. * = Respondents were invited to take part in wave 7 of the study by telephone (they were accessed via school/college in years 1–6);

 ‡ = Respondents were accessed via school in waves 1–5 and further education colleges in wave 6; in wave 6 they were asked to provide contact details (home address, phone number, email) to enable follow-up in wave 7; as the 7th wave of data collection was 4–5 years after contact details were provided, some of these details were no longer correct (i.e. 176 respondents);

⁺ = Respondents in wave 7 were contacted via letter, email or phone call; respondents in wave 6 were contacted via higher education colleges and provided with a survey to return (via post) to the research team.

https://doi.org/10.1371/journal.pone.0195192.t001

other outcomes (such as mental health, academic and vocational outcomes) for young people. Therefore, the study has a wider scope than drug use and can be described as a study of adolescent development.

The first phase of BYDS included five annual waves of data collection of cohort members (Table 1)–a period encompassing the five years of compulsory post-primary school (school years 8–12) for participants (early-mid adolescence; 10–15 years of age). Data collection focused on key social processes which play a pivotal role during adolescence. The family is one of the earliest sources of socialisation, and various structural elements and processes can influence adolescent substance use including parent-child attachment, parental monitoring and household composition [11, 12]. Many studies rely on child reports of family dynamics, however the BYDS also included a family survey of parents and older siblings in 2004 to include a two generation design (parent-child dyads), providing data which can address issues such as discrepancies in parent-child reports [13]. Schools also play a pivotal role in adolescent development and factors such as behaviour and attitudes towards school, educational aspirations and school attachment/connectedness have been associated with long-term outcomes [14]. The BYDS sample included 42 schools in total thus providing sufficient variability to examine the relative influence of both school and individual level variables on outcomes.

A unique aspect of BYDS Phase 1 (first five waves i.e. the compulsory school years; respondents aged 11–15 years), was the collection of social network data within each school; this allows the influence of peer networks on the initiation and spread of substance use behaviours among friendship networks to be measured. The impact of the peer group on youth as they transition from early to mid/late adolescence is well documented [15], however, few other studies to date have collected detailed peer network data to the same extent as BYDS. The quality of network data held by BYDS is also high (i.e. less than 20% missing data) compared to other surveys that collected peer network data such as the National Longitudinal Study of Adolescent Health [16]. In the BYDS, each participant was asked to nominate their best friend in the school year, and up to nine other friends-thus giving information on friendship networks within each school. As nominated friends were also participating in the study, it is possible to use the data collected to gather information concerning characteristics and behaviours of individuals in a friendship network over time using first-person information (i.e. information provided directly by the nominated friend). This is an innovative feature of the study insofar many other studies that have investigated peer influence in adolescence have often relied on the respondent's report of his/her peers' behaviour and characteristics [17,18] a report that may be subject to bias [19]. Therefore, BYDS provides a valuable resource to investigate the spread of behaviour through peer networks.

As the BYDS sample transitioned from compulsory schooling to further education and employment (Phase 2- waves 6 & 7; respondents aged 16–21 years) (Table 1), the aims of the study also transitioned to focus on key factors which were pertinent in their lives, in line with the extant literature. Data collection from 16–21 years focused on the early adult sequelae of adolescent substance use behaviour; the interactions between substance use patterns and mental health; the extent to which the transition from school to employment, training or unemployment affects substance use; pro-social and anti-social behaviour; and the formation of romantic experience and substance use.

Knowledge generated from the study has capacity to inform the international, national and local evidence bases in this area given the robustness of its design. A unique aspect of the BYDS longitudinal data is that it enables researchers to track youth outcomes over seven time points within a ten year period. As a result, the data are suitable for the application of sophisticated statistical models such as growth curve modelling. For example, the BYDS data have been used to examine different classes of offending trajectory and predictors of those trajectories [20]. The need for longitudinal studies of young people was particularly acute in the specific historic context in which BYDS began: Northern Ireland had entered a post-conflict transition following the Belfast Agreement. The background to the study was therefore a period of expected fast changes to society in Northern Ireland. In particular, different authors and studies had suggested that Northern Ireland would face a range of social problems that had been ignored or suppressed by the conflict and its dynamics: among these was adolescent drug use [21]. The examination of risk factors in a geographical area where rapid political changes were taking place provided an added bonus in terms of the unique opportunity to investigate the initiation, persistence and desistance of substance use among youth in a population undergoing transitions.

The aim of this paper is to describe the purpose and design of the BYDS cohort study. We also present a thematic review of how the BYDS data have been used to date and identify topics ripe for future analyses.

Materials and methods

Ethics

At its initiation in 2000, BYDS predated the Office for Research Ethics Committees Northern Ireland (ORECNI) (HPSS RECs were fully operational from May 2004). As a result the study was subject to university ethical review. Ethical issues were clearly identified, considered and

PLOS ONE

protocols established to protect respondents through standard project management and governance procedures. The BYDS phase 2 (2006–2011), was reviewed and approved by the then School of Sociology, Social Policy and Social Work, Queen's University Belfast ethics committee.

Sample recruitment and attrition

In BYDS, a recruitment strategy was adopted to include a combination of both urban and rural areas. All secondary schools in Belfast and two intermediate townlands (Ballymena and Downpatrick) with rural catchment areas were invited to participate in the study. In wave 1 (school year 8; respondents aged 10–11 years old), thirty-nine (71%) out of an invited 55 schools participated. Two thirds of the schools in Belfast agreed to participate (7 refused), all of the schools in Downpatrick took part and three quarters of schools in Ballymena (3 refused). Reasons for schools non-participation varied from school to school and included timetable pressures, lack of interest and a wish for the school, all children in the first school year group were included in the study. Letters were sent to parents explaining the study and they were given the option to 'opt out' or remove their child from the study. Children were invited to complete a paper copy of the questionnaire in school and were given the option to refuse to participate. Children who had difficulties completing the survey were assisted by researchers. There were 4,411 pupils in the participating schools, 3,834 (87%) of whom completed a questionnaire at baseline/wave 1 (school year 8; respondents aged 11 years old).

In wave 2 (school year 9; respondents aged 12 years old) of the study, a further four secondary schools in Belfast as well as a number of non-mainstream education facilities (e.g. Education Other than School Projects, Educational and Behavioural Difficulty Units) joined the study. This was to obtain information on young people who may be excluded from mainstream education or were receiving further support, particularly those pupils from BYDS participating schools who transferred to alternative education provision. Young people attending these institutions are referred to in subsequent publications as the 'High-Risk Booster sample'.

Cohort members entered and left the study as they moved to or from participating schools (Table 1). Three schools participated in industrial action in wave 4 and did not participate in the study (school year 11; 14 years old); two of these returned the next year (wave 5) and one withdrew. This led to a modest reduction in completion rates. The school year-based sampling strategy, combined with the addition and temporary withdrawal of some schools led to a complex pattern of entry and attrition compared to that obtained from a study which uses baseline enrolment and follows up individuals. For the first six waves (respondents aged 10–17 years), the sampling frame was all pupils in the corresponding year group at participating schools, regardless of whether or not any individual or school did or did not participate previously. Information on home address of the participants was only collected in waves 4, 5, 6 and 7 (respondents aged 14–21 years old), to enable follow up outside of school; hence some loss to follow up occurred where earlier entrants left participating schools. For the 7th wave (respondents aged 20/21 years old), only respondents who had provided contact details in previous waves were invited to participate.

In addition to the main cohort follow up, a family study was conducted in the summer of 2004 (between school years 4 and 5). This survey collected information on substance use and family dynamics from both parents of a cohort member (whenever possible) as well as an older sibling [22]. Parents of the BYDS cohort were contacted by post to request consent for their address information for the purposes of the Family Survey. This yielded a self-selecting sample of 938 parental addresses (20% of all eligible families in the 2004 BYDS cohort), a total

of 1,097 parental interviews were completed with 721 individual households. Interviewees were asked to nominate the main care giver within the household, with two-thirds of the sample nominating themselves as the main care giver and 370 interviewees considered themselves to the 'other' care giver. The main carer interviews are approximately 15% of the total cohort size. Non-response at household level was due to refusal (8%), movers (8%) and non-contact (7%). Five households were comprised of siblings-only and they were excluded from the sample. Family members of 721 children in the cohort were interviewed. In 345 households, one parent was interviewed and 59 siblings; and in 376 households, both parents were interviewed and 148 siblings. The total number of completed interviews was 1,309. Information was collected on parents' and siblings' alcohol and drug use, parenting styles and family dynamics. These data were collected between waves 4 (school year 11; respondents aged 14 years old) and 5 (school year 12; respondents aged 15 years old) of the main study. To date, there has been no longitudinal follow up of the family study participants. (See [22] for more information).

Measures

The BYDS cohort members responded to a range of measures throughout the seven waves of the BYDS providing data on their substance use (lifetime use, substance related problems), families (parental monitoring, attachment, household composition), schools (academic activities, attachment to school) and neighbourhoods (social control, disorganisation, exposure to violence). Participants also responded to items on their personality, offending behaviour, and sexual and mental health. Tables 2–4 outline in detail the waves (respondent age and academic school year) in which participants responded to particular measures. The measures completed by their parents and siblings in the family study are outlined in Tables 5 & 6.

Substance use measures. In each wave (from 10–21 years old), participants reported past month, previous 12 months and lifetime use of a range of substances including alcohol, cigarettes, cocaine, ecstasy and heroin. New items were included over the years to reflect trends in substance use, for example wave 7 (when respondents were aged 20/21 years of age) included items on Mephedrone. Cohort members were screened for alcohol related problems/excessive drinking using the Alcohol Use Disorders Identification Test (AUDIT) [23] a ten item scale which covers the domains of hazardous alcohol use, dependence symptoms and harmful alcohol use. Each item is scored between zero and four, giving a maximum score of 40. Scores in the range of 8–15 represent medium levels of alcohol problems while scores of 16 and above represent high levels of alcohol problems [23]. Participants also completed a four factor, 20 item measure on drinking motives in adolescence [24]. Drug related problems were assessed using the Drug Abuse Screening Test (DAST-20), a 20-item drug abuse screener [25] and the Cannabis Abuse Screening Test (CAST) [26], a 6-item scale which measures cannabis abuse in the general population.

Results

The BYDS datasets have resulted in a number of publications over the years, the key results to date, along with new findings are summarised in the following thematic sections. A list of all publications are detailed at the BYDS webpages http://www.qub.ac.uk/research-centres/YDS/.

Sample characteristics

Sociodemographic characteristics are presented in Table 7. Gender was relatively evenly distributed during the 'school years' (waves 1–5) while greater proportions of females participated in waves 6–7 (57 and 59 per cent, respectively). Information on free school meals were collected as an indicator of family socio-economic status. On average, one quarter of the sample

Table 2. Socio-demographic, personality and mental health measures by wave.

		Study wave								
	1	2	3	4	5	6	7			
Year	2001	2002	2003	2004	2005	2006/2007	2010/2011			
Age	11	12	13	14	15	16/17	20/21			
School year	8	9	10	11	12					
Socio-demographic										
Gender	\checkmark									
Marital status						\checkmark	\checkmark			
Family structure	\checkmark									
Children & pregnancies						\checkmark	\checkmark			
Family SES	\checkmark	\checkmark	\checkmark	\checkmark	\checkmark					
Disposable income	\checkmark	\checkmark	\checkmark	\checkmark	\checkmark					
Car ownership						\checkmark	\checkmark			
Employment						\checkmark	\checkmark			
Sources of income						\checkmark	\checkmark			
Weekly hours worked						\checkmark	\checkmark			
Personality										
Impulse control			\checkmark				\checkmark			
Risk taking			\checkmark				\checkmark			
Emotional stability			\checkmark				\checkmark			
Mental health										
SDQ	\checkmark			\checkmark						
SMFQ					\checkmark	\checkmark				
PHQ-9							\checkmark			
PSQ					\checkmark	\checkmark	\checkmark			
Self-harming					\checkmark	\checkmark	\checkmark			
Use of services					\checkmark	\checkmark	\checkmark			
Use of medication					\checkmark					

SES = Socio-Economic Status; SDQ = Strengths and Difficulties Questionnaire; SMFQ = Short Mood and Feelings Questionnaire; PHQ-9 = Depression scale of the Patient Health Questionnaire; PSQ = Psychosis Screening Questionnaire

https://doi.org/10.1371/journal.pone.0195192.t002

were in receipt of free schools meals across the first three waves of data collection while approximately one fifth received free school meals in waves 4 and 5.

The vast majority of the sample attended schools in Belfast; twelve schools participating in the study were located in an intermediate townland with rural catchment areas. Postcode data (home address) provided by participants (in wave 6), indicated 32 per cent of the sample were in the bottom area deprivation quintile, that is, the bottom 20 per cent of the Northern Irish population. At age 11, 37 per cent of participants (n = 1,436) reported there was a lot of crime in their area. By 16/17 years of age, 15 per cent (n = 339) reported a family member had been robbed or attacked in the previous 12 months. Twenty-nine per cent (n = 687) indicated they knew someone (other than a family member) who had been beaten up or attacked in the previous 12 months. Most participants completed their school education at 18 years of age (65 per cent, n = 1,323). A smaller proportion left school at 16 years of age (18 per cent, n = 361). At 20/21 years of age (wave 7), respondents were asked to report on their educational qualifications to date: the majority (71 per cent, n = 1,439) reported they had school leaving qualifications (i.e. A-level qualifications) and fifty-seven per cent (n = 1,154) were either currently studying for or had recently completed a university degree.

		Study wave								
	1	2	3	4	5	6	7			
Year	2000/2001	2002	2003	2004	2005	2006/2007	2010/2011			
Age	10/11	12	13	14	15	16/17	20/21			
School year	8	9	10	11	12					
Family dynamics/processes										
IPPA—Parent scale	\checkmark		\checkmark	\checkmark						
Parental monitoring*	\checkmark	\checkmark	\checkmark	\checkmark	\checkmark					
Arguments with parents					\checkmark					
Substance use										
Frequency	\checkmark									
Location	\checkmark	\checkmark	\checkmark	\checkmark	\checkmark	\checkmark				
Alcohol/drug related problems			\checkmark	\checkmark						
AUDIT					\checkmark	\checkmark	\checkmark			
Drinking motives	\checkmark									
DAST					\checkmark	\checkmark	\checkmark			
CAST							\checkmark			
Offending & crime										
Offending behaviour	\checkmark									
Contact with CJS			\checkmark	\checkmark	\checkmark	\checkmark	\checkmark			
Running away from home		\checkmark	\checkmark	\checkmark						
Relationships										
Sexual history/health						\checkmark				
Substance use by partners							\checkmark			
ECR-R										

Table 3. Family dynamics/processes, substance use, offending & crime and relationship measures by wave.

IPPA = Inventory of Peer and Parental Attachment;

* = Stattin & Kerr's Parental Monitoring scale (4 sub-scales- monitoring, solicitation, control & child disclosure);

AUDIT = Alcohol Use Disorders Identification Test; DAST = Drug Abuse Screening; CAST = Cannabis Abuse Screening Test; CJS = Criminal Justice System; ECR-R = The Experiences in Close Relationships—Revised, Questionnaire

https://doi.org/10.1371/journal.pone.0195192.t003

Patterns of substance use

Lifetime use of alcohol, tobacco and cannabis across the seven waves (respondents aged 10–21 years old) are reported in Table 8. In wave 7 (when participants were aged 20/21 years old) lifetime use of substances were as follows: alcohol (94 per cent), tobacco (70 per cent), cannabis (45 per cent). Analyses of BYDS to date highlighted a "hidden" high-risk group of adolescents who although attending school regularly, reported high frequency of cannabis use, which was also associated with use of "hard" drugs (e.g. cocaine) and higher levels of antisocial behaviour [27]. The study also focused on cocaine use: results revealed increasing frequency of reported lifetime use of cocaine in the final years of post-primary education (age 13 to 16): cocaine use was associated with social deprivation and being from disrupted families [28]. Analyses also revealed a positive association between the amount of money young people received and higher rates of drug use [28]. While illegal drug use has, largely, been declining in the UK over the past decade [29], this period has witnessed the emergence of a range of new, mostly synthetic substances that mimic many of the effects of "traditional" drugs. These are known as "legal highs", or new or novel psychoactive substances (NPS). In the most recent BYDS wave (respondents aged 20/21 years old) we included questions on the then legal high mephedrone

Table 4. Peer relationships, leisure	activities, school & education and	neighbourhood characteristics variable	s by wave.

	Study wave									
	1	2	3	4	5	6	7			
Year	2000/2001	2002	2003	2004	2005	2006/2007	2010/2011			
Age	10/11	12	13	14	15	16/17	20/21			
School year	8	9	10	11	12					
Peer relationships										
Best friend in school year*	\checkmark	\checkmark	\checkmark	\checkmark	\checkmark					
1–9 other friends in school year*	\checkmark	\checkmark	\checkmark	\checkmark	\checkmark					
IPPA- Peer scale	\checkmark	\checkmark								
Relationship with older friends	\checkmark	\checkmark	\checkmark	\checkmark	\checkmark					
Frequency of friend contact							\checkmark			
Friends' substance use (SR)							\checkmark			
Leisure activities										
Activities (e.g. sport)	\checkmark	\checkmark	\checkmark	\checkmark	\checkmark		\checkmark			
Internet use						\checkmark	\checkmark			
Musical tastes	\checkmark	\checkmark	\checkmark							
Household chores					\checkmark					
Number of evenings out of the home	\checkmark	\checkmark	\checkmark	\checkmark	\checkmark					
School & education										
Behaviour in school	\checkmark	\checkmark	\checkmark	\checkmark	\checkmark					
Attitude to school	\checkmark	\checkmark	\checkmark	\checkmark	\checkmark					
Educational aspirations	\checkmark	\checkmark	\checkmark	\checkmark	\checkmark					
Drugs education in school	\checkmark	\checkmark	\checkmark	\checkmark	\checkmark					
Educational achievement						\checkmark	\checkmark			
Tertiary education							\checkmark			
Neighbourhood characteristics										
Social control	\checkmark	\checkmark	\checkmark	\checkmark	\checkmark					
Disorganisation		\checkmark	\checkmark	\checkmark						
Collective efficacy										
Neighbourhood attachment										
Exposure to community violence						\checkmark				
Neighbourhood social capital										

* = Social Network data;

IPPA = Inventory of Peer and Parental Attachment; SR = self-reported;

https://doi.org/10.1371/journal.pone.0195192.t004

and use of other pills. The BYDS data are currently being used to examine categories of drug use (e.g. NPS) and the predictors of drug use class.

Patterns of offending

The data have also been used to investigate offending behaviour among the sample [20]. The results suggest that high offenders are characterised by higher levels of alcohol and cannabis use. Latent Class Growth Analysis results indicated young people were increasingly involved in offending behaviour in the first years of post-primary education, peaking at 13/14 years old with behavioural problems in early adolescence indicating at-risk categories. Most of the adolescent offenders desisted from offending by late adolescence and the key processes that consistently discriminated between persisting and desisting offenders were family dynamics such as parent-child attachment and parental monitoring.

Variable description	Family	member
	Parent	Sibling
Socio-demographic		
Gender	\checkmark	\checkmark
Marital status	\checkmark	
Family structure	\checkmark	
Number of children	\checkmark	
Family SES	\checkmark	
Disposable income		\checkmark
Car ownership	\checkmark	
Employment	\checkmark	\checkmark
Sources of income	\checkmark	\checkmark
Mental health		
SDQ	$\sqrt{*}$	
Impact of child difficulties on family	\checkmark	
SMFQ	$\sqrt{*}$	
Family dynamics/processes		
IPPA- Parent scale		\checkmark
Parental monitoring ‡		
Family stress		
Family conflict and resolution		
Marital satisfaction scale	\checkmark	
Substance use		
Frequency		\checkmark
Alcohol/drug related problems	\checkmark	\checkmark
AUDIT	\checkmark	\checkmark
DAST		
Knowledge of BYDS participants' substance use	\checkmark	\checkmark
Family sanctions/approval of substance use		
Offending, rule breaking & crime		
Offending behaviours		\checkmark
Contact with the criminal justice system		· ·

Table 5. Socio-demographic, mental health, family dynamics/processes, substance use, offending, rule breaking & crime data collected from (a) parent (s) and/or sibling in the family survey.

Note. The family survey data were collected during waves 4 & 5 (year 2004–2005) which straddled the academic school years 11 & 12 for the BYDS index child (then aged 14–15 years old).

* = parent report of child's behaviour;

SDQ = Strengths and Difficulties Questionnaire; SMFQ = Short Mood and Feelings Questionnaire;

IPPA = Inventory of Peer and Parental Attachment;

[‡] = Stattin & Kerr's Parental Monitoring scale (4 sub-scales- monitoring, solicitation, control & child disclosure); AUDIT = Alcohol Use Disorders Identification Test; DAST = Drug Abuse Screening Test

https://doi.org/10.1371/journal.pone.0195192.t005

Family and peers

The BYDS data have also been used to investigate the complex relationship between family dynamics and adolescent substance use. Analyses investigating elements of a family approach to reducing adolescent drinking frequency indicate greater parental control (i.e. setting and 'enforcing' rules) is associated with less frequent adolescent drinking, while parent-child attachment and parental solicitation have little influence [30]. Analyses also indicate exposure

Variable description	Family	member
	Parent	Sibling
Relationships		
Relationship with BYDS sibling		\checkmark
Leisure activities		
Activities (e.g. Sports)		\checkmark
School & education		
Attitude to school	\checkmark	
Educational aspirations (for child)	\checkmark	
Educational achievement	\checkmark	
Neighbourhood characteristics		
Social control		\checkmark
Disorganisation & efficacy		\checkmark
Neighbourhood attachment		\checkmark
Community violence		\checkmark
Neighbourhood social capital		\checkmark

Table 6. Relationship, leisure activity, school & education and neighbourhood characteristic data collected from a
parent/s and/or sibling in the family survey.

Note. The Family survey data were collected during waves 4 & 5 (year 2004–2005) which straddled the academic school years 11 & 12 for the BYDS index child (then aged 14–15 years old).

https://doi.org/10.1371/journal.pone.0195192.t006

to a parent/carer's drinking when aged 14 is associated with offspring's subsequent drinking from mid-adolescence, extending into early adulthood [31]. Social network analysis of cannabis use across three waves found that use varied depending on the stability of the friendship network and degree of reciprocity and interconnectedness within the group, concluding that preventing an individual from using cannabis was likely to have a multiplier effect on class-mates [32]. Modelling based on the social network data also found evidence that cross-sectional data can be used to estimate peer effects on cannabis use [33]. Other recent findings indicate that while ecstasy use during adolescence may be associated with poorer mental health, the association can be explained by the confounding social influence of family

		Study wave									
	1	2	3	4	5	6	7				
Year	2001	2002	2003	2004	2005	2006/2007	2010/2011				
Age	11	12	13	14	15	16/17	20/21				
School year	8	9	10	11	12						
Gender (%)											
Male	55.03	47.59	47.70	47.14	46.96	42.40	40.79				
Female	44.91	52.31	52.08	52.51	52.94	57.43	59.21				
No response	0.05	0.09	0.22	0.35	0.10	0.17	na				
Receipt of free schoo	l meals (%)										
	24.67	25.81	23.31	20.03	19.50	na	na				
Base (n)	3,834	4,343	4,522	3,965	3,830	2,335	2,087				

Table 7. Sociodemographic characteristics.

Note. Percentages are calculated from Base N (total number of respondents).

https://doi.org/10.1371/journal.pone.0195192.t007

	Study Wave								
	1	2	3	4	5	6	7		
Year	2000/2001	2002	2003	2004	2005	2006/2007	2010/2011		
Age	10/11	12	13	14	15	16/17	20/21		
School year	8	9	10	11	12				
Lifetime alcohol use	(%)								
	67.9	79.1	86.6	90.8	93.0	91.5	94.0		
Lifetime tobacco use	(%)								
	37.5	53.1	62.7	67.3	69.4	69.4	70.3		
Lifetime cannabis us	e (%)								
	8.1	20.4	32.8	42.4	46.0	45.0	45.0		
Base (n)	3,834	4,343	4,522	3,965	3,830	2,335	2,087		

Table 8. Lifetime substance use by study wave.

Note. Percentages are calculated from Base N (total number of respondents).

https://doi.org/10.1371/journal.pone.0195192.t008

dynamics [34]. The BYDS data have also allowed for the investigation of ecstasy use within a peer/school context. Figs 1 and 2 provide an example of how the network data have been used to plot the spread of ecstasy use in waves 3 and 4 (school years 10–11; respondents aged 13–14 years old) within one particular school.

Ecstasy use in School 8 at Wave 3

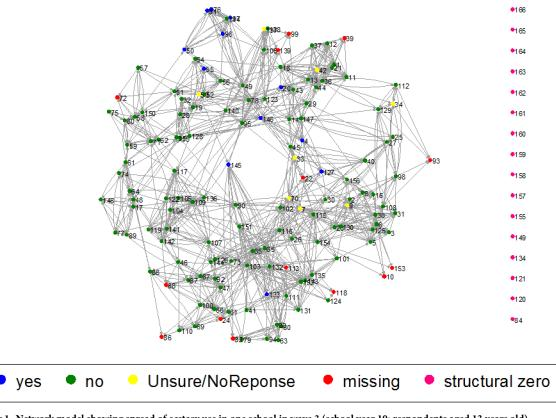




Fig 1. Network model showing spread of ecstasy use in one school in wave 3 (school year 10; respondents aged 13 years old).

https://doi.org/10.1371/journal.pone.0195192.g001



Ecstasy use in School 8 at Wave 4



https://doi.org/10.1371/journal.pone.0195192.g002

PLOS ONE

Schools

Findings suggest a longitudinal association between school-related variables such as relationships with teachers and a safe school environment and substance use [35]. Analyses conducted on young people excluded from school revealed a higher propensity for drug abuse and antisocial behaviour in this group compared with their peers in mainstream education [27, 36]. Recent analyses [37] identified three distinct profiles of adolescent drinking: late onsetters, steady increasers, minimal users. Regular drinking by mid adolescence had the potential to predict life trajectories by adversely affecting successful transitions between roles and statuses such as gaining employment or commencing training after leaving school.

Neighbourhoods

Findings suggest associations between exposure to community violence and higher levels of depression, psychotic symptoms, and substance misuse in adolescence [38] and an association between substance use and sexual risk behaviour in late adolescence [39]. BYDS data have also been used to investigate the relationship between affluence, neighbourhood deprivation, drinking patterns and alcohol-related health problems [40]. Adolescent alcohol-related health problems, across patterns of alcohol use profiles, were associated with affluence, whereby being from a deprived background was associated with a reduction in alcohol problem risk for adolescents who demonstrated more hazardous drinking patterns.

Discussion

The BYDS has collected prospective longitudinal data on a wide range of domains from adolescents during a pivotal developmental period, that is, the transition from secondary school to employment or further education and the transition into "early adulthood". Findings from analyses to date have provided insight into a range of the key domains interacting with adolescent substance use including family, schools, peers and neighbourhoods. Although BYDS is not a prevalence study, lifetime use of substances among the BYDS cohort are in line with wider UK reports. Lifetime prevalence of cannabis use among 16–24 year olds in the UK has been reported at 40.1 per cent [41], marginally lower than the BYDS cohort (45 per cent) at age 20/21 in 2010/2011. These lifetime reports may indicate the BYDS cohort are no different to international cohorts, despite the post-conflict context.

The peace process in Northern Ireland has led to a normalised Northern Irish society, with a dismantling of the State security apparatus (reduced police numbers and the withdrawal of a military presence on the streets of Northern Ireland), the devolution of certain executive powers to the new Northern Ireland Assembly, the decommissioning of paramilitary weapons (including the disbanding of some paramilitary organisations) and a rapid growth in the Northern Irish night time economy. One of the downsides to the largely positive social changes within Northern Ireland that accompanied this normalisation was the increase in illicit drug consumption and availability to levels similar to those noted across the UK (see [21]).

The BYDS has a number of strengths. The prospective cohort design allows one to follow adolescents before the initiation of problem levels of substance use, and over a long period of time (10 years) enabling the identification of risk and protective factors. Data collection consisted of closely paced waves in schools during the first phase of the study with low rates of refusals and absenteeism during data collection waves. It was particularly valuable to recruit within schools as this provided a simpler way to capture the cohort but also a useful and meaningful unit of analysis (e.g. provision of social network data was facilitated by restricting the scope of this analysis to friends in the same school year who were also sampled in the study). As respondents were clustered within schools and the vast majority of pupils in the school year took part, data were collected which allows for meaningful investigation of contextual effects via multilevel modelling. Respondents nominated their friends within the school year in the first five waves of data collection (school years 8-12; respondents aged 10-15 years old): since these friends were also in the study it is possible to investigate the development of social networks and how these affect and are affected by individual and group characteristics and behaviour. Participants provided self-reported information on a wide range of domains (e.g. mental health; individual characteristics; family processes; behaviour at school and outside school; etc.). The related family study allows for cross-validation of some constructs by investigating multi-informant agreement and further analyses of contextual influences on behaviour. While of international relevance generally, data were also collected during a period of transition to a post-conflict society which may be relevant for other post-conflict/post-trauma groups.

The BYDS is quite distinct from the existing national birth cohort studies within the UK and Ireland (such as the Millennium Cohort Study or the Growing up in Ireland Study). It has a specific focus on the development of adolescent anti-social behaviour (alcohol, drug use and offending behaviours) rather than the broader social and health development of children in the UK and Ireland that is the core of the national cohort studies. It also has a highly geographically clustered sample to facilitate analysis of neighbourhood level influences on adolescent behaviour, and collects data from whole year groups within schools to facilitate the analysis of school level effects and the dynamic social networks that pupils form with their school peers.

As a result, it provides a useful addition to the longitudinal data resources available for the study of adolescent development, complementing existing national birth cohort studies and other regional/city based cohort studies (for example The Avon Longitudinal Study of Parents and Children and the Edinburgh Study of Youth Transitions and Crime).

Weaknesses of the BYDS lie in the high attrition rate after the first five waves (school years 8–12; respondents aged 10–15 years old): and the selectiveness of attrition. Despite its limitations, these can be overcome by using data-linkage. Data linkage is now more common place and government datasets are much more accessible to researchers partly due to the development of organisations such as the Administrative Data Research Network (ADRN). We are exploring the potential to link the dataset to administrative data sources, with a view to increasing the richness of BYDS data.

Future plans for BYDS include an 8th wave of data collection as the cohort enter their late twenties, with a view to continue to follow the cohort in adulthood. Future waves of BYDS will obtain consent from participants for linkage so that the BYDS dataset can be used for an even greater range of and more detailed analysis. Through these actions, BYDS will represent an evolving resource for longitudinal substance misuse research incorporating longitudinal data, social network data and self-report data from young people, their parents and peers.

BYDS was originally established to investigate the initiation, persistence and desistance of substance use and as a result the majority of the analyses and outputs to date have focused on substance use. However, the datasets also include a wealth of information (e.g. sexual health, educational attainment), which, whilst used as covariates in many analyses to date can be used as outcome variables in analyses by researchers with interest in these subject areas.

The data are currently held by the Centre for Evidence and Social Innovation (CESI), Queen's University Belfast and the data is available on request for use by researchers and postgraduate students. Collaborators and postgraduate students are requested to sign a data agreement that sets out responsibilities in handling and using the released data and ensuring schools and individuals cannot be identified. Researchers interested in collaboration should contact the corresponding author, or e-mail BYDS@qub.ac.uk.

Acknowledgments

The authors wish to acknowledge all the participants and schools who took part in the Belfast Youth Development Study. The authors would like to pay tribute to Dr Patrick McCrystal, one of the founders of the Belfast Youth Development Study. Patrick died suddenly on the 10th April 2010; his generous spirit and his contribution to the research community are sorely missed.

Author Contributions

Conceptualization: Kathryn Higgins, Aisling McLaughlin, Oliver Perra, Claire McCartan, Mark McCann, Andrew Percy, Julie-Ann Jordan.

Data curation: Kathryn Higgins, Claire McCartan, Mark McCann.

Formal analysis: Kathryn Higgins, Aisling McLaughlin, Oliver Perra, Claire McCartan, Mark McCann, Andrew Percy, Julie-Ann Jordan.

Funding acquisition: Kathryn Higgins, Andrew Percy, Julie-Ann Jordan.

Investigation: Kathryn Higgins, Aisling McLaughlin, Oliver Perra, Claire McCartan, Mark McCann, Andrew Percy, Julie-Ann Jordan.

- Methodology: Kathryn Higgins, Aisling McLaughlin, Oliver Perra, Claire McCartan, Mark McCann, Andrew Percy, Julie-Ann Jordan.
- **Project administration:** Kathryn Higgins, Aisling McLaughlin, Oliver Perra, Claire McCartan, Mark McCann, Andrew Percy, Julie-Ann Jordan.
- **Resources:** Kathryn Higgins, Aisling McLaughlin, Oliver Perra, Claire McCartan, Mark McCann, Andrew Percy, Julie-Ann Jordan.
- Software: Aisling McLaughlin, Oliver Perra, Andrew Percy.
- Supervision: Kathryn Higgins, Aisling McLaughlin, Oliver Perra, Claire McCartan, Mark McCann, Andrew Percy, Julie-Ann Jordan.
- **Validation:** Kathryn Higgins, Aisling McLaughlin, Oliver Perra, Claire McCartan, Mark McCann, Andrew Percy, Julie-Ann Jordan.
- Visualization: Kathryn Higgins, Aisling McLaughlin, Oliver Perra, Claire McCartan, Mark McCann, Andrew Percy, Julie-Ann Jordan.
- Writing original draft: Kathryn Higgins, Aisling McLaughlin, Oliver Perra, Claire McCartan, Mark McCann, Andrew Percy, Julie-Ann Jordan.
- Writing review & editing: Kathryn Higgins, Aisling McLaughlin, Oliver Perra, Claire McCartan, Mark McCann, Andrew Percy, Julie-Ann Jordan.

References

- U.S. Department of Health and Human Services. The Health Consequences of Smoking—50 Years of Progress. A Report of the Surgeon General. 2014. Atlanta, GA: U.S. Department of Health and Human Services, Centers for Disease Control and Prevention, National Center for Chronic Disease Prevention and Health Promotion, Office on Smoking and Health. https://www.surgeongeneral.gov/library/reports/ 50-years-of-progress/full-report.pdf Cited 2 December 2016.
- 2. Centres for Disease Control and Prevention. Excessive Drinking Costs U.S. \$223.5 Billion. 2014. https://www.cdc.gov/features/alcoholconsumption/ Cited 5 November 2016.
- 3. National Drug Intelligence Centre. National Drug Threat Assessment. Washington, DC: United States Department of Justice; 2011. https://www.justice.gov/archive/ndic/pubs44/44849/44849p.pdf Cited 10 January 2017.
- The Centre for Social Justice. No quick fix: Exposing the depth of Britain's drug and alcohol problem. 2013. http://www.centreforsocialjustice.org.uk/core/wp-content/uploads/2016/08/addict.pdf Cited 15 June 2016.
- Johnston L. D., O'Malley P. M., Miech R. A., Bachman J. G., & Schulenberg J. E. Monitoring the Future national survey results on drug use: 1975–2015: Overview of key findings on adolescent drug use. 2016. Ann Arbor: Institute for Social Research, The University of Michigan. <u>http://www.monitoringthefuture.org/pubs/monographs/mtf-overview2015.pdf</u> Cited 5 January 2017.
- 6. European Monitoring Centre for Drugs and Drug Addiction. ESPAD Report 2015: Results from the European School Survey Project on Alcohol and Other Drugs. 2016. Luxembourg: The ESPAD Group. http://www.espad.org/report/home Cited 12 January 2017.
- Peleg-Oren N., Saint-Jean G., Cardenas G.A., Tammara H. & Pierre C. Drinking Alcohol before Age 13 and Negative Outcomes in Late Adolescence 1 Source: Alcoholism: Clinical and Experimental Research, 2009, 33(11), 1966–1972.
- Balsa A.I., Giuliano L.M., French M.T. The effects of alcohol use on academic achievement in high school. Economics of Education Review, 2011, 30 (1), 1–15. <u>https://doi.org/10.1016/j.econedurev.</u> 2010.06.015 PMID: 21278841
- 9. Deas D. Adolescent substance abuse and psychiatric comorbidities. The Journal of Clinical Psychiatry, 2006, 67 (suppl 7):18–23.
- Gopiram P. & Kishore M.T. Psychosocial attributes of substance abuse among adolescents and young adults: a comparative study of users and non-users. Indian Journal of Psychological Medicine, 2014, 36(1): 58–61. https://doi.org/10.4103/0253-7176.127252 PMID: 24701012

- O'Brien K.H., Hernandez L. & Spirito A. Parental monitoring affects the relationship between depressed mood and alcohol- related problems in adolescents. Substance abuse, 2015, 36(1): 82–4. https://doi. org/10.1080/08897077.2014.934417 PMID: 25023093
- Jacob N., MacArthur G.J., Hickman M. & Campbell R. A qualitative investigation of the role of the family in structuring young people's alcohol use. European Journal of Public Health, 2016, 26(1): 102–10. https://doi.org/10.1093/eurpub/ckv123 PMID: 26142406
- Abar C.C., Jackson K.M., Colby S.M. & Barnett N.P. Parent-child discrepancies in report of parental monitoring and their relationship to adolescent alcohol-related behaviors. Journal of Youth and Adolescence, 2015, 44, 1688–1701. https://doi.org/10.1007/s10964-014-0143-6 PMID: 24964878
- O'Malley M., Voight A., Renshaw T.L. & Eklund K. School climate, family structure, and academic achievement: a study of moderation effects. School Psychology Quarterly, 2015, 30(1):142–57. https://doi.org/10.1037/spq0000076 PMID: 25111464
- Schofield T.J., Conger R.D. & Robins R.W. Early adolescent substance use in Mexican origin families: Peer selection, peer influence and parental monitoring. Drug & Alcohol Dependence, 2015, 157: 129–35.
- de la Haye K., Green H.D., Kennedy D.P., Pollard M.S., & Tucker J.S. Selection and influence mechanisms associated with marijuana initiation and use in adolescent friendship networks. Journal of Research on Adolescence, 2013, 23(3), 474–486.
- Creemers HE, Dijkstra JK, Vollebergh WA, Ormel J, Verhulst FC, Huizink AC. Predicting life time and regular cannabis use during adolescence; the roles of temperament and peer substance use: the TRAILS study. Addiction 2010, 105(4):699–708. <u>https://doi.org/10.1111/j.1360-0443.2009.02819.x</u> PMID: 20148797
- Bahr SJ, Hoffmann JP, Yang X. Parental and Peer Influences on the Risk of Adolescent Drug Use. Journal of Primary Prevention, 2005, 26(6):529–51. https://doi.org/10.1007/s10935-005-0014-8 PMID: 16228115
- Henry D.B., Kobus K. & Schoeny M.E. Accuracy and bias in adolescents' perceptions of friends' substance use. Psychology of Addictive Behaviors, 2011, 25(1), 80–9. https://doi.org/10.1037/a0021874 PMID: 21244119
- 20. Higgins K., Perra O., McCann M., McCartan C., McLaughlin A., O'Neill T. Trajectories of Offending Behaviour in Northern Irish Adolescents: Research briefing. 2016. Institute of Child Care Research: Belfast.
- Higgins K, Percy A, Mc Crystal P. Secular trends in substance use: The conflict and young people in Northern Ireland. J Soc Iss 2004, 60(3):485–506.
- Percy A., Thornton M. & McCrystal P. The Extent and Nature of Family Alcohol and Drug Use: Findings from the Belfast Youth Development Study. Child Abuse Review, 2008, 17, 371–386.
- Babor T.F., Higgins-Biddle J.C., Saunders J.B. & Monteiro M.G. The Alcohol Use Disorders Identification Test: Guidelines for use in primary care (2nd edition). 2001. Switzerland: World Health Organisation. http://www.talkingalcohol.com/files/pdfs/WHO_audit.pdf. Cited 23 October 2016.
- Cooper M. L. Motivations for Alcohol Use Among Adolescents: Development and Validation of a Four-Factor Model. Psychological Assessment, 1994, 6(2), 117–128.
- Gavin D.R., Ross H.E., Skinner H.A. Diagnostic Validity of the Drug Abuse Screening Test in the Assessment of DSM-III Drug Disorders. British Journal of The Addiction, 1989, 84, 301–307.
- Legleye S., Karila L., Beck F. & Reynaud M. Validation of the CAST, a general population Cannabis Abuse Screening Test. Journal of Substance Use, 2007, 12(4), 233–242.
- McCrystal P, Percy A, Higgins K. Exclusion and marginalisation in adolescence: the experience of school exclusion on drug use and antisocial behaviour. Journal of youth studies 2007; 10(1):35–54.
- McCrystal P, Percy A. A profile of adolescent cocaine use in Northern Ireland. International Journal of Drug Policy 2009; 20(4):357–364. https://doi.org/10.1016/j.drugpo.2008.09.005 PMID: 19010657
- Home Office (2014). Drug misuse: Findings from the 2013/14 Crime Survey for England and Wales. London. https://www.gov.uk/government/uploads/system/uploads/attachment_data/file/335989/drug_misuse_201314.pdf: Home Office, 2014. Cited 4 December 2016.
- McCann M., Perra O., McLaughlin A., McCartan C., & Higgins K. Assessing elements of a family approach to reduce adolescent drinking frequency: parent-adolescent relationship, knowledge management, and keeping secrets. Addiction, 2016, 111(5), 843–853. <u>https://doi.org/10.1111/add.13258</u> PMID: 26638189
- McLaughlin, A., O'Neill, T., McCartan, C., Percy, A., Perra, O., Higgins, K., & McCann, M. (2016). Parental alcohol use and resilience in young people: A study of family, peer and school processes. Short report. HSC R&D, Public Health Agency, Northern Ireland. http://www.drugs.ie/resourcesfiles/ ResearchDocs/Ireland/2016/ParentalAlcoholUseResilienceYoungPeopleNorthernIreland.pdf. Cited 5 November 2016.

- Moriarty J. & Higgins K. (2015). Effects of peer network interactions on adolescent cannabis use. Journal of Criminal Psychology, 5 (2), 75–91.
- Moriarty J., McVicar D. & Higgins K. (2016). Cross-section and panel estimates of peer effects in early adolescent cannabis use: With a little help from my 'friends once removed'. Social Science and Medicine, https://doi.org/10.1016/j.socscimed.2016.06.032 PMID: 27391251
- McCann M., Higgins K., Perra O., McCartan C., & McLaughlin A. Adolescent ecstasy use and depression: cause and effect, or two outcomes of home environment? European Journal of Public Health, 2014, 24(5), 845–850. https://doi.org/10.1093/eurpub/cku062 PMID: 24891459
- Perra O, Fletcher A, Bonell C, Higgins K, McCrystal P. School-related predictors of smoking, drinking and drug use: Evidence from the Belfast Youth Development Study. J Adolesc 2012; 35(2):315–324. https://doi.org/10.1016/j.adolescence.2011.08.009 PMID: 21907402
- McCrystal P, Higgins K, Percy A. Brief Report: School exclusion drug use and delinquency in adolescence. J Adolesc 2006, 29(5):829–836. <u>https://doi.org/10.1016/j.adolescence.2006.05.006</u> PMID: 16857253
- O'Neill T., McLaughlin A., Higgins K., McCartan C., Murphy S. & Gossrau-Breen D. (2015). Adolescent alcohol use and school disengagement: investigating alcohol use patterns in adolescence and pathways to being NEET (Not in Employment Education or Training). Alcohol Insight 129. London: Alcohol Research UK. <u>http://alcoholresearchuk.org/downloads/insights/AlcoholInsight_0129.pdf</u>. Cited 12 December 2016.
- McAloney K, McCrystal P, Percy A, McCartan C. Damaged youth: prevalence of community violence exposure and implications for adolescent well-being in post-conflict Northern Ireland. J Community Psychol 2009; 37(5):635–648.
- McAloney K, McCrystal P, Percy A. Sex, Drugs and STDs: Preliminary Findings from the Belfast Youth Development Study. Drugs: Education, Prevention & Policy, 2010; 17(4):443–453.
- **40.** Higgins, K., Perra, O., McCann, M., McCartan, C & McLaughlin, A. Alcohol and the affluence paradox: A secondary analysis exploring the health disparities surrounding adolescent alcohol use and alcohol related harm in adulthood. 2011. Institute of Child Care Research, Queen's University Belfast: Report to the Alcohol Education Research Council.
- **41.** EMCDDA (2011). Statistical bulletin 2011: Table GPS-1. Lifetime prevalence of drug use by age and country, most recent national general population survey available since 2000. Part (iv) Youth (15–24). http://www.emcdda.europa.eu/stats11/gpstab1d. Cited 6 January 2017.