BOREAL ENVIRONMENT RESEARCH 15: 370–374 ISSN 1239-6095 (print) ISSN 1797-2469 (online) © 2010 Helsinki 30 June 2010

# Climate effects on zooplankton biomasses in a coastal Baltic Sea area

Sture Hansson<sup>1)\*</sup>, Joachim W. Dippner<sup>2)</sup> and Ulf Larsson<sup>1)</sup>

<sup>1)</sup> Department of Systems Ecology, Stockholm University, SE-106 91 Stockholm, Sweden (correspondig author's e-mail: Sture.Hansson@ecology.su.se)

<sup>2)</sup> Leibniz Institute for Baltic Sea Research Warnemünde, Seestrasse 15, D-18119 Rostock, Germany

Received 9 Nov. 2009, accepted 19 Feb. 2010 (Editor in charge of this article: Johanna Mattila)

Hansson, S., Dippner, J. W. & Larsson, U. 2010: Climate effects on zooplankton biomasses in a coastal Baltic Sea area. *Boreal Env. Res.* 15: 370–374.

To evaluate if climate influence zooplankton densities and dynamics in a coastal Baltic Sea area, we performed statistical analyses of two 12–13-year-long data series. The winter (December–March) North Atlantic Oscillation index (NAO) was used as the independent variable and monthly biomasses of seven groups of zooplankton as the dependent variables. Most of the statistically significant correlations were obtained for the spring–early-summer period and they all indicate higher zooplankton biomasses after winters with high NAO values (mild winters). This supports results from other Baltic Sea studies, indicating that winter/spring climate is important to the early summer zooplankton community.

## Introduction

Climate variability influences various trophic levels in marine ecosystems, indicating that much of the inter-annual and inter-decadal biological variability can be attributed to physical forcing (e.g. Stenseth et al. 2002, Dippner et al. 2008). The North Atlantic Oscillation index (NAO, Hurrell 1995), derived as a normalized difference in sea-level air-pressure between the Azorean high and the Icelandic low pressure systems, is one climate measure that has been used in such studies (e.g. Alheit et al. 2005, Brander 2005). The sea-surface temperature anomaly during winter in the Baltic Sea is positively correlated with the NAO winter index, i.e. positive NAO index associated with mild winters (Dippner and Ikauniece 2001).

There are several recent reports on correlations between mild winters/springs and Baltic zooplankton densities in spring and summer (Dippner *et al.* 2000, 2001, Hänninen *et al.* 2000, 2003, Möllmann *et al.* 2000, 2002, Simm and Ojaveer 2000, Vuorinen *et al.* 2003, 2004). Such variability may also influence fish populations, as most Baltic fish are spring spawners with zooplanktivorous larvae. To these fish, food availability during the larval period is likely to constitute a recruitment bottleneck (Houde 1994, Cushing 1996). This is supported by the positive correlation between NAO and herring year class strength found by Axenrot and Hansson (2003).

The objective of this study is to analyse a new source of long-term data on the Baltic Sea zooplankton, to explore how generally valid the results in the earlier studies are. The data used in this study is the only existing zooplankton longterm dataset with high sampling frequency from the archipelago areas in the western side of the Baltic Sea.

### Material and methods

Zooplankton abundance data were available from two stations (Fig. 1), one in a relatively open coastal area (water depth 38 m) and the other in a relatively large and sheltered bay (water depth 30 m). The summer surface water temperature reaches 17-21 °C, with 1-2 °C higher values in the bay. The salinity in the open coastal area is ~6.5 PSU at the surface and ~0.5 PSU higher at the bottom. Due to freshwater discharges, the salinity in the bay is ~0.5 PSU lower. The phytoplankton production during the study period was about 60% higher in the bay than in the open coastal area (Johansson 1992), but there was no general difference in the phytoplankton community structure between the areas (Hansson et al. 1990, Hajdu et al. 1996).

Zooplankton retained on a 90  $\mu$ m net was sampled approximately every two weeks from March to October. The procedures are described in Johansson et al. (1993). Data from the coastal area and the bay are available for 1976-1988 and 1977-1988, respectively. Counts were converted to biomasses using published data on wet weights (Hernroth 1985, Hansson et al. 1990). Seven species and groups of zooplankton were included in the analyses: the copepods Eurytemora affinis, Acartia spp., Temora longicornis and Pseudocalanus minutus elongatus, the cladoceran Bosmina longispina maritima, all other cladocerans merged, and the rotifer Synchaeta spp. Together these taxa constituted the bulk of the net zooplankton biomass (Johansson 1992). Copepods were equally abundant at both sites and contributed most to the total biomass. Among copepods, E. affinis was the most abundant species in the bay and Acartia spp. in the open coastal area (Johansson 1992). Rotifers and cladocerans were relatively more abundant in the bay (Johansson 1992). Prior to the statistical analyses, biomasses were log-transformed to reduce the effects of outliers and the values used in the analyses were the biomass anomalies, estimated as biomass in a given month and year minus the long-term average for that month.

The statistical method applied was statistical downscaling, a method developed by von Storch [von Storch *et al.* (1993), explained in an ecological context by Kröncke *et al.* (1998)]. The idea is

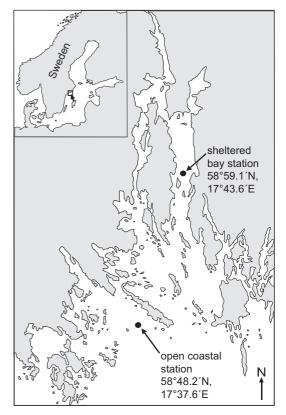


Fig. 1. Study area with the two sampling stations indicated.

to find independent variables that can explain the variation in dependent variables. In this study, we used climate, expressed by the winter NAO index (December-March; Hurrell 1995), as an independent variable and monthly biomass anomalies as dependent variables. The method allows inclusion of time lags between independent and dependent data. We explored effects of monthly time lags, from what we call a three-month (zooplankton in March related to the winter NAO index) to a ten-month lag (zooplankton in October). To keep this note short, we will not present further details of the statistical analyses, as this has been done in earlier publications on the data similar to ours (Dippner et al. 2000, 2001, Dippner and Ikauniece 2001).

#### Results

Combinations of different time lags between

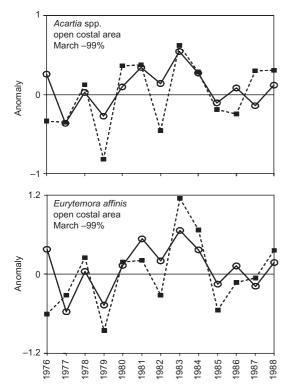
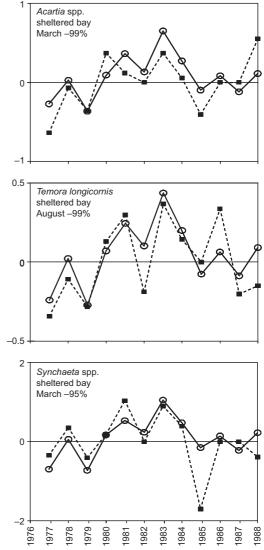


Fig. 2. Observed (dashed line with squares) and estimated (solid line with circles) anomalies in monthly, log-transformed, biomasses of zooplankton. Estimated values were derived from the regression models generated in the statistical downscaling, using the NAO index in the preceding winter as explanatory variable. The month from which biomass data was derived is indicated in each figure. When strong correlations were also obtained for one or more neighbouring months, the result is presented for the month where the correlation between NAO and biomass was strongest. The percentage values following the month show the correlation significance in the canonical correlation analysis between the leading eigenmodes of the climate predictor and the biological time series (method described in Dippner et al. 2000, 2001, Dippner and Ikauniece 2001).

climate predictors and the zooplankton data were analysed, resulting in 112 correlations (two stations, seven taxa, eight months). Nine of these correlations were statistically significant, though a number of correlations were from neighbouring months and in these cases results are given for the month where the correlation between NAO and biomass was strongest. Statistically significant correlations were found for the copepods *Acartia* spp., *E. affinis*, *T. longicornis* and the rotifers *Synchaeta* spp. (Fig. 2). For *Acartia* spp.,



the correlation was significant in both areas. No correlations were detected between climate variability and the biomass of *P. minutus elongatus*, *B. longispina*, and the other cladocerans. Most of the significant correlations were obtained for the spring and early summer and they all were positive. This implies higher zooplankton biomasses after mild winters (high NAO).

#### Discussion

Our results, positive correlations between NAO

and spring–early-summer biomasses of copepods, are generally consistent with those reported for the central Baltic Sea (Dippner *et al.* 2000), the Baltic Archipelago Sea (Dippner *et al.* 2001) and a coastal lagoon in the southern Baltic (Feike *et al.* 2007). Our results are thus not novel, but their value lies in that they contribute to build a general understanding of the factors that determine the seasonal dynamics of Baltic Sea zooplankton. Given the current concern on possible ecological impacts of climate change, such consistent results among studies are important.

An attempt to explain the difference in response by different taxa would require much more detailed data than currently is available and general speculation is not productive. Because of this, we will not pursue that in this short note. There are results, however, that justify some discussion as to why the signal from winter conditions is primarily seen in spring and early summer. Later in the season other factors are likely to become more important. Johansson (1992) showed a drastic decrease in zooplankton biomass in late summer in this area, and Axenrot and Hansson (2004) showed that the pelagic fish biomass (mainly young-of-the-year herring) in the study area increased one order of magnitude over a six weeks period in July and August. This indicates that predation by fish may be a major driver of zooplankton variation in late summer and autumn, reducing the significance of the previous winter's climate.

Acknowledgement: Most of the zooplankton samples were analyzed by S. Johansson. H. Heyen and G. Kornilovs provided valuable comments during the evaluation of the results. J. Hurrell provided the data set of the NAO index. The study was supported by grants from the Swedish research council Formas and the European Union project BASYS (contract Mas3-CT96-0058).

#### References

- Alheit J., Möllmann C., Dutz J., Kornilovs G., Loewe P., Mohrholz V. & Wasmund N. 2005. Synchronous regime shifts in the central Baltic and the North Sea in the late 1980s. *ICES J. Mar. Sci.* 62: 1205–1215.
- Axenrot T. & Hansson S. 2003. Predicting herring recruitment from young-of-the-year densities, spawning stock biomass, and climate. *Limnol. Oceanogr.* 48: 1716–1720.
- Axenrot T. & Hansson S. 2004. Seasonal dynamics in pelagic

fish abundance in a Baltic Sea coastal area. *Est. Coast. Shelf Sci.* 60: 541–547.

- Brander K. 2005. Cod recruitment is strongly affected by climate when stock biomass is low. *ICES J. Mar. Sci.* 62: 339–343.
- Cushing D.H. 1996. *Towards a science of recruitment in fish* populations. Excellence in Ecology, Ecology Institute, Oldendorf/Luhe.
- Dippner J.W. & Ikauniece A. 2001. Long-term zoobenthos variability in the Gulf of Riga in relation to climate variability. J. Mar. Syst. 30: 155–164.
- Dippner J.W., Kornilovs G. & Sidrevics L. 2000. Long-term variability of mesozooplankton in the Central Baltic Sea. J. Mar. Syst. 25: 23–31.
- Dippner J.W., Hänninen J., Kuosa H. & Vuorinen I. 2001. The influence of climate variability on zooplankton abundance in the Northern Baltic Archipelago Sea (SW Finland). *ICES J. Mar. Sci.* 58: 569–578.
- Dippner J.W., Vuorinen I., Daunys D., Flinkman J., Halkka A., Köster F.W., Lehikoinen E., MacKenzie B.R., Möllmann C., Møhlenberg F., Olenin S., Schiedek D., Skov H. & Wasmund N. 2008. Climate-related marine ecosystem change. In: Assessment of climate change for the Baltic Sea basin, Springer, Berlin Heidelberg, pp. 309–377.
- Feike M., Heerkloss R., Rieling T. & Schubert H. 2007. Studies on the zooplankton community of a shallow lagoon of the southern Baltic Sea: long-term trends, seasonal changes, and relations with physical and chemical parameters. *Hydrobiol.* 577: 95–106.
- Hajdu S., Larsson U. & Moestrup Ø. 1996. Seasonal dynamics of *Chrysochromulina* species (Prymnesiophyceae) in a coastal area and a nutrient-enriched inlet of the northern Baltic proper. *Bot. Mar.* 39: 281–295.
- Hansson S., Larsson U. & Johansson S. 1990. Selective predation by herring and mysids, and zooplankton community structure in a Baltic Sea coastal area. J. Plank. Res. 12: 1099–1116.
- Hernroth L. 1985. Recommendations on methods for marine biological studies in the Baltic Sea. Mesozooplankton biomass assessment. *The Baltic Marine Biologists*, *Publication* 10: 1–32.
- Houde E.D. 1994. Differences between marine and freshwater fish larvae — implications for recruitment. *ICES J. Mar. Sci.* 51: 91–97.
- Hurrell J.W. 1995. Decadal trends in the North Atlantic Oscillation: regional temperatures and precipitation. *Science* 269: 676–679.
- Hänninen J., Vuorinen I. & Hjelt P. 2000. Climatic factors in the Atlantic control the oceanographic and ecological changes in the Baltic Sea. *Limnol. Oceanogr.* 45: 703–710.
- Hänninen J., Vuorinen I. & Kornilovs G. 2003. Atlantic climatic factors control decadal dynamics of a Baltic Sea copepod *Temora longicornis*. *Ecography* 26: 672–678.
- Johansson S. 1992. Regulating factors for coastal zooplankton community structure in the northern Baltic proper. Ph.D. thesis, Department of Zoology, Stockholm University, Stockholm.
- Johansson S., Hansson S. & Araya-Nunez O. 1993. Temporal

and spatial variation of coastal zooplankton in the Baltic Sea. *Ecography* 16: 167–173.

- Kröncke I., Dippner J.W., Heyen H. & Zeiss B. 1998. Long-term changes in macrofaunal communities off Norderney (East Frisia, Germany) in relation to climate variability. *Mar. Ecol. Prog. Ser.* 167: 25–36.
- Livezey R.E. 1995. The evaluation of forecast. In: von Storch H. & Navarra A. (eds.), *Analysis of climate variability*, Springer Verlag, Berlin, pp. 177–196.
- Michaelsen J. 1987. Cross-validation in statistical climate forecast models. J. Appl. Meteor. 26: 1589–1600.
- Möllmann C., Kornilovs G. & Sidrevics L. 2000. Long-term dynamics of main mesozooplankton species in the central Baltic Sea. J. Plank. Res. 22: 2015–2038.
- Möllmann C., Köster F.W., Kornilovs G. & Sidrevics L. 2002. Long-term trends in abundance of cladocerans in the central Baltic Sea. *Mar. Biol.* 141: 343–352.
- Simm M. & Ojaveer E. 2000. Dynamics of copepods and fish larvae in Pärnu Bay (NE part of the Gulf of Riga) in the

spring-summer period. Proc. Est. Acad. Sci. Bio. Ecol. 49: 317–326.

- Stenseth N.C., Mysterud A., Ottersen G., Hurrell J.W., Chan K.S. & Lima M. 2002. Ecological effects of climate fluctuations. *Science* 297: 1292–1296.
- von Storch H. & Zwiers F.W. 1995. *Statistical analysis in climate research*. Cambridge University Press.
- von Storch H., Zorita E. & Cubasch U. 1993. Downscaling of global climate change estimates to regional scales: an application to Iberian rainfall in wintertime. *J. Climate* 6: 1161–1171.
- Vuorinen I., Hänninen J. & Kornilovs G. 2003. Transferfunction modelling between environmental variation and mesozooplankton in the Baltic Sea. *Prog. Oceanog.* 59: 339–356.
- Vuorinen I., Hänninen J. & Kornilovs G. 2004. Erratum to: Transfer-function modelling between environmental variation and mesozooplankton in the Baltic Sea. *Prog. Oceanog.* 61: 101–102.