





### Self-injurious thoughts and behaviors as risk factors for future suicide ideation, attempts, and death: a meta-analysis of longitudinal studies

The Harvard community has made this article openly available. <u>Please share</u> how this access benefits you. Your story matters

Citation	Ribeiro, J. D., J. C. Franklin, K. R. Fox, K. H. Bentley, E. M. Kleiman, B. P. Chang, and M. K. Nock. 2015. "Self-Injurious Thoughts and Behaviors as Risk Factors for Future Suicide Ideation, Attempts, and Death: a Meta-Analysis of Longitudinal Studies." Psychological Medicine 46 (02) (September 15): 225–236. doi:10.1017/s0033291715001804.
Published Version	doi:10.1017/S0033291715001804
Citable link	http://nrs.harvard.edu/urn-3:HUL.InstRepos:33461110
Terms of Use	This article was downloaded from Harvard University's DASH repository, and is made available under the terms and conditions applicable to Open Access Policy Articles, as set forth at http:// nrs.harvard.edu/urn-3:HUL.InstRepos:dash.current.terms-of- use#OAP



### **HHS Public Access**

Author manuscript *Psychol Med.* Author manuscript; available in PMC 2016 March 02.

Published in final edited form as:

Psychol Med. 2016 January ; 46(2): 225-236. doi:10.1017/S0033291715001804.

### Self-injurious thoughts and behaviors as risk factors for future suicide ideation, attempts, and death: a meta-analysis of longitudinal studies

J. D. Ribeiro<sup>1,2,3,\*</sup>, J. C. Franklin<sup>1,3</sup>, K. R. Fox<sup>1</sup>, K. H. Bentley<sup>4</sup>, E. M. Kleiman<sup>1</sup>, B. P. Chang<sup>5</sup>, and M. K. Nock<sup>1</sup>

<sup>1</sup>Department of Psychology, Harvard University, Cambridge, MA, USA

<sup>2</sup>Military Suicide Research Consortium, Florida State University, Tallahassee, FL, USA

<sup>3</sup>Department of Psychological Sciences, Vanderbilt University, Nashville, TN, USA

<sup>4</sup>Center for Anxiety and Related Disorders, Boston University, Boston, MA, USA

<sup>5</sup>Department of Medicine, Columbia University, New York, NY, USA

### Abstract

**Background**—A history of self-injurious thoughts and behaviors (SITBs) is consistently cited as one of the strongest predictors of future suicidal behavior. However, stark discrepancies in the literature raise questions about the true magnitude of these associations. The objective of this study is to examine the magnitude and clinical utility of the associations between SITBs and subsequent suicide ideation, attempts, and death.

**Method**—We searched PubMed, PsycInfo, and Google Scholar for papers published through December 2014. Inclusion required that studies include at least one longitudinal analysis predicting suicide ideation, attempts, or death using any SITB variable. We identified 2179 longitudinal studies; 172 met inclusion criteria.

**Results**—The most common outcome was suicide attempt (47.80%), followed by death (40.50%) and ideation (11.60%). Median follow-up was 52 months (mean = 82.52,  $_{s.D.}$  = 102.29). Overall prediction was weak, with weighted mean odds ratios (ORs) of 2.07 [95% confidence interval (CI) 1.76–2.43] for ideation, 2.14 (95% CI 2.00–2.30) for attempts, and 1.54 (95% CI 1.39–1.71) for death. Adjusting for publication bias further reduced estimates. Diagnostic accuracy analyses indicated acceptable specificity (86–87%) and poor sensitivity (10–26%), with areas under the curve marginally above chance (0.60–0.62). Most risk factors generated OR estimates of <2.0 and no risk factor exceeded 4.5. Effects were consistent regardless of sample severity, sample age groups, or follow-up length.

**Conclusions**—Prior SITBs confer risk for later suicidal thoughts and behaviors. However, they only provide a marginal improvement in diagnostic accuracy above chance. Addressing gaps in

<sup>\*</sup>Address for correspondence: Dr J. D. Ribeiro, Department of Psychology, Harvard University, 33 Kirkland St, Cambridge, MA 02138, USA, (ribeiro@fas.harvard.edu).

Declaration of Interest: None.

Supplementary material: For supplementary material accompanying this paper visit http://dx.doi.org/10.1017/S0033291715001804.

study design, assessment, and underlying mechanisms may prove useful in improving prediction and prevention of suicidal thoughts and behaviors.

### Keywords

Longitudinal; meta-analysis; prediction; suicide; suicide attempt; suicidal ideation

### Introduction

Suicidal behavior is one of the leading causes of injury and death worldwide. Presently, suicide accounts for nearly one million deaths each year (WHO, 2012). For every death, there are an estimated 25 non-fatal suicide attempts and millions more who experience suicidal thoughts (Nock *et al.* 2008; Crosby *et al.* 2011). Over the last five decades, there have been marked increases in research focused on the understanding, treatment, and prevention of suicidal behavior. Despite these efforts, suicide rates remain virtually unchanged (CDC, 2015).

Prior self-injurious thoughts and behaviors (SITBs) are often identified as some of the most robust predictors of future SITBs. Among SITBs, suicide attempt history is consistently cited as one of the strongest risk factors for future suicidal behaviors (Fawcett *et al.* 1990; Joiner *et al.* 2005). This claim has become widely accepted and highly influential – for instance, a recent WHO (2014) report stated that 'by far the strongest risk factor for suicide is a previous suicide attempt'. Supporting this position, a large body of research has consistently linked suicide attempt history to later suicidal ideation (Miranda *et al.* 2012; Links *et al.* 2012), attempts (Borges *et al.* 2008; O'Connor *et al.* 2013), and death (Suokas *et al.* 2001; Wenzel *et al.* 2011). Some studies cite over a 70-fold increase in the likelihood of a subsequent attempt (Sanchez-Gistau *et al.* 2013) and close to a 40-fold increase in the likelihood of death (Harris & Barraclough, 1997). However, in stark contrast to these findings, several studies have reported substantially smaller (Wenzel *et al.* 2011; Van Dulmen *et al.* 2013) or non-significant (Tejedor *et al.* 1999; Brådvik & Berglund, 2009) effects. These discrepancies raise doubt about the true effect of prior suicide attempts on future suicidal thoughts and behaviors.

Features of prior attempts [e.g. number, recency (i.e. time since last attempt), intent, lethality, method] have also been proposed to be important indicators of risk (Beck *et al.* 1979; Rudd *et al.* 1996; Joiner *et al.* 1997; Peruzzi & Bongar, 1999). Yet large discrepancies exist in this literature as well, with some studies reporting moderate-to-strong effects (Nock *et al.* 2010; Roaldset *et al.* 2012; Troister *et al.* 2013) and others small or nonsignificant effects (Sher *et al.* 2006; Keilp *et al.* 2010; Chen *et al.* 2013).

There also is disagreement about the effects of other SITBs – namely, suicidal ideation, suicide plans, and non-suicidal self-injury (NSSI) – on the likelihood of future suicidal thoughts and behaviors. Although it is generally accepted that ideation confers risk for later suicidal thoughts and behaviors, the magnitude of its effects varies widely (Ramchand *et al.* 2008; Anderson, 2011). The role of planning for suicide on later suicidal thoughts and behaviors also remains in question. Some researchers have proposed that planning for suicide is a necessary precursor of potentially lethal suicidal behavior (Witte *et al.* 2008;

Van Orden *et al.* 2010) whereas others have argued that lack of planning and impulsivity confers greater risk (Maser *et al.* 2002; Simon *et al.* 2002). With respect to NSSI, early research focused heavily on distinguishing the behavior from suicidal outcomes (Brausch & Gutierrez, 2010; Joiner *et al.* 2012); however, emerging research indicates that the longitudinal effects of NSSI on suicidal behaviors may be much stronger than originally anticipated (Asarnow *et al.* 2011; Wilkinson *et al.* 2011).

The effects of indirect experiences with suicidal thoughts and behavior, such as a family history of suicidal thoughts and behaviors and exposure to the suicidal thoughts and behaviors of others (e.g. family, peers, etc.), also are unclear. Several studies report that family history of suicidal behavior is associated with a >10-fold increase in the likelihood of future suicidal behavior (Dahlsgaard *et al.* 1998; Soloff & Chiappetta, 2012; Chan *et al.* 2014); however, many others have failed to find any effect (Valtonen *et al.* 2006; Soloff & Fabio, 2008; Dennehy *et al.* 2011). Similar discrepancies exist in the literature examining the effects of exposure to others' SITBs (Lewinsohn *et al.* 2001; Swanson & Colman, 2013), raising questions about suicide contagion and clustering as well as best practices for postvention.

Given all of these inconsistencies in the literature prompts the question: 'What are the effects of prior SITBs on future suicidal thoughts and behaviors?' The present meta-analysis addresses this crucial question and includes four primary aims. First, we provide a descriptive summary of the existing longitudinal literature addressing this question. We focus only on longitudinal studies because we are interested in determining whether prior SITBs confer risk for later suicidal thoughts and behaviors. Although cross-sectional and retrospective studies can provide insight about correlates (i.e. associated features) of a phenomenon, they are not useful in determining risk factors because temporal precedence cannot be inferred from these designs (Kraemer et al. 1997). Second, we examine what, if any, effects prior SITBs, features of prior SITBs, family history, and exposure to SITBs have on future suicidal ideation, attempts, and death. Third, we evaluate the potential moderating effects of sample age, sample severity, and study follow-up length. We do so because differences in methodology related to these issues may influence effects or prior SITBs. Fourth, we consider these findings in the context of their clinical utility, quantified as: (1) improvement in diagnostic accuracy above chance and (2) odds ratios considered in terms of absolute risk of suicide ideation, attempts, and death.

### Method

### Data sources, study selection, inclusion criteria

We conducted a comprehensive search through December 2014 using PubMed, PsycInfo, and Google Scholar. We then searched the reference sections of all papers identified through these sources. Search terms were variants of 'longitudinal' and 'suicide', which included: 'longitudinal', 'longitudinally', 'predicts', 'prediction', 'prospective', 'prospectively', 'future', 'later', and 'self-injury', 'suicidality', 'self-harm', 'suicide', 'suicidal behavior', 'suicide attempt', 'suicide death', 'suicide plan', 'suicide thoughts', 'suicide ideation', 'suicide gesture', 'suicide threat', 'nonsuicidal self-injury', 'NSSI', 'self-mutilation', 'deliberate self-harm', 'DSH', 'self-cutting', 'cutting', 'self-burning', and 'self-poisoning'.

A total of 2179 unique papers were identified. Based on abstracts, 1578 studies did not meet inclusion criteria. Inclusion required that the paper include at least one longitudinal analysis predicting suicide ideation, attempts or death using any SITB variable in any population, any year, and any geographic location. Published peer-reviewed studies were excluded on the basis of three criteria: (1) analyses that were not longitudinal; (2) analyses that did not examine discrete suicide-relevant outcomes; and (3) analyses that were conducted in the context of a primary treatment study. After reading the remaining articles in full, a total of 172 studies were retained (see Fig. 1 for PRISMA flowchart). Supplementary Table S1 includes details regarding each eligible study; Supplement S2 includes a complete reference list for all eligible studies.

We elected to focus on suicidal ideation, attempts, and death as outcomes for two reasons. First, we were primarily interested in determining the effects of prior SITBs on *suicidal* outcomes.<sup>1†</sup> Accordingly, it was necessary that outcomes only include self-injurious thought or behavior outcomes that involved some level of suicidal intent. In other words, the thought or behavior must involve two key elements: (1) it is self-directed and (2) involves some non-zero level of intent to die. Therefore, variables that were not specific to *suicidal* SITBs [e.g. deliberate self-harm (i.e. self-directed injury with or without suicidal intent), parasuicide (i.e. self-directed injury with unclear suicidal intent), etc.] were not examined as outcome variables. Second, we were interested in understanding the specificity of effects on discrete suicide outcomes. As such, we required that outcome variables did not combine discrete forms of suicidal thoughts and behaviors. Of note, however, these variables (e.g. combined forms of SITBs, deliberate self-harm, parasuicide, etc.) were examined as predictors of suicide ideation, attempts, and death.

To ensure case independence, duplicate cases were removed (n = 8). This occurred when either the same data were re-analyzed across multiple publications and/or multiple follow-up assessments using the same predictors were included in a single study. In the former case, the most inclusive study was retained; in the latter, only estimates at the final assessment were retained.

### Data extraction

All statistical tests were examined for each study. Any statistical test where a SITB variable was used to predict suicide ideation, attempt or death outcome within a study was termed a 'prediction case' and retained for analysis. There were a total of 494 unique prediction cases.

Data extracted from each eligible study included: authors, publication year, follow-up length, number of SITB participants<sup>2</sup>, sample type (i.e. general population, clinical, self-

<sup>&</sup>lt;sup>1</sup>Historically, debate about nomenclature has been common in the fields of suicidal and non-suicidal self-injury research. For the purposes of this meta-analysis, we drew from the terminology proposed by Nock (2010), as it could provide the most fine-grained information about specific self-injurious behaviors.

The notes appear after the main text.

<sup>&</sup>lt;sup>2</sup>Of note, we elected to report number of SITB participants (i.e. the number of participants who reported any SITBs during the study) instead of sample size. This is because sample statistics were highly skewed given that some samples included population level data whereas others were substantially smaller. Number of SITB participants provides a less biased estimate and is also highly relevant to the aims of this study.

injurious), sample age group (i.e. adult, adolescent, mixed), predictor variable, outcome type, and any statistics relevant to any longitudinal analyses using SITB to predict suicide ideation, attempts, or death. Regarding sample type, general population samples included participants not selected for a history of SITB or psychopathology; clinical samples included participants selected based on psychopathology; and SITB samples included participants selected based on SITB history. Category and subcategory codes were assigned to each predictor. Agreement was reached on all category assignments for each predictor by lead and co-authors.

We also considered the issue of study quality. Assessments of study quality are indicated when there is a substantial degree of methodological variability that may influence the accuracy of results. In particular, meta-analyses of treatment studies often warrant quality assessments as methodological differences among treatment studies are common. For instance, treatment studies can vary considerably with respect to design type (e.g. case-control, randomization, double-blinding), sample (e.g. severity, representativeness), and treatment provision (e.g. fidelity, adherence, compliance), among many other factors. These common methodological differences across treatment studies can substantially influence the accuracy of results. However, in contrast to many treatment meta-analyses, the present meta-analysis includes studies that are highly uniform. This is because inclusion criteria in the present meta-analysis constrained the study pool by requiring that eligible studies share a common core design (i.e. longitudinal) and outcome (i.e. suicidal ideation, attempts, or death).

Although finer-grained methodological differences still exist (e.g. length of follow-up, population severity, etc.), there are no established objective criteria that could inform a *priori* hypotheses about how these differences may relate to study quality. For instance, there is no objective precedence for determining how the specific length of follow-up (e.g. shorter or longer) or type of sample (e.g. general community, clinical, or self-injurious) impacts accuracy of prediction. To explore possible influences of these differences on meta-analytic results, moderator analyses were conducted. Heterogeneity across studies was also accounted for by using random-effects models in analyses. Both moderator analyses and random-effects models are described in detail below.

### Statistical analyses

Meta-analyses were performed with Comprehensive Meta-Analysis, version 2 (CMA, 2014); diagnostic accuracy statistics were analyzed with MetaDiSc, version 1.4 (Zamora et al. 2014). When available, unadjusted estimates were used.<sup>3</sup> When odds ratios (ORs) were not reported, they were calculated based on correlations, independent group means, risk ratios, and  $2 \times 2$  contingency tables. Hazard ratios (HRs) were analyzed independently.<sup>4</sup>

Between-study heterogeneity was quantified by  $I^2$  tests. As high levels of between-study heterogeneity were expected, a random-effects model was used for all meta-analyses. Fixed-

 $<sup>^{3}</sup>$ Only 12.5% of cases involved adjusted estimates. Results from adjusted estimates were in line with the results from analyses using unadjusted estimates.

<sup>&</sup>lt;sup>4</sup>HR results were highly consistent with those of OR analyses; however, due to space limitations, HR results are reported in the Supplementary Material (see Supplement S3).

effects models assume that the underlying (i.e. true) effect size is identical across studies; any observed variance is assumed to be a result of chance. In contrast, random-effects models assume a distribution of similar (but not identical) effects across studies. Accordingly, the combined effect estimated by a random-effect model represents the mean of a distribution of true effects rather than a single true effect. Whereas fixed-effects models only estimate within-study variance random-effects models estimate both within- and between-study variance. Given that systematic between-study variance is common and expected across studies (e.g. due to differences in population, methodology, etc.), randomeffects models are typically more appropriate than fixed-effects models in meta-analyses. Systematic between-study variance (i.e. heterogeneity) is accounted for in random-effects models in the weighting and calculation of each prediction case.

Moderator analyses were used to test potential moderating effects of sample age groups, sample severity, or study follow-up length. Slightly diverging from moderation analyses in primary studies, moderation analyses in meta-analyses test whether variation in effect size among studies is associated with differences in selected covariates (i.e. moderators). To test the effects of moderators on effect estimates, we employed meta-regression using a random-effects model using unrestricted maximum likelihood. For sake of interpretability, we provide means and confidence intervals for each analysis involving a categorical moderator (i.e. sample age groups, sample severity) and beta coefficients and slopes for analyses using a continuous moderator (i.e. follow-up length).

Publication bias was quantified using multiple indices, including classic fail-safe *N*, Orwin's fail-safe *N*, Begg & Mazumdar's rank correlation test, and Egger's regression test, funnel plot symmetry, and Duval & Tweedie's trim-and-fill test. Diagnostic accuracy was evaluated in terms of sensitivity, specificity, likelihood ratios (LR+, LR–), pooled diagnostic OR, and area under the curve (AUC) using receiver-operated characteristic (ROC) curves. Estimates >3 standard deviations (s.D.) from the mean (n = 13; 2.63%) were omitted as outliers, resulting in a total of 481 unique prediction cases included in analyses. Of note, when outliers were included in analyses, results were highly consistent with those when outliers were excluded.

### Results

### Data description

Studies spanned 1965–2014. Suicide attempt was the most common outcome (47.80%), followed by death (40.50%) and ideation (11.60%). Nine cases (1.90%) were classified as 'protective factors' rather than risk factors; as such, they were excluded from further analysis. The median number of SITB participants across studies was 79 (mean = 710.53, s.d. = 4441.78, range = 4–48 649); however, 4.65% of studies failed to provide clear information about number of SITB participants. Adolescent-only samples comprised 19.50% of all cases, most of which examined attempt (58.50%) and ideation (35.10%).

The median follow-up length across all studies was 52 months (mean = 82.52, s.D. = 102.29, range = 1 week-648 months). The most frequent follow-up interval was 25–60 months (21.40%). Approximately 20% had follow-up intervals of 121 months or longer. Less than

6% had follow-ups shorter than 6 months and <1% had a follow-up shorter than 1 month. Death outcome cases were associated with the longest follow-up (median = 120, mean = 138.99 months, s.D. = 128.94, range = 1–648), followed by attempt (median = 24, mean = 49.53 months, s.D. = 55.34, range = 1–360) and ideation (median = 24 months, mean = 47.16 months, s.D. = 53.52, range = 1–168).

With respect to sample severity, the majority of cases involved either self-injurious (42.60%) or clinical (38.00%) samples; only 19.30% involved general population samples. Death outcomes most commonly involved self-injurious samples (75.90%), followed by clinical (18.97%) and general population (5.13%) samples. Clinical samples were most common for attempt (56.52%); self-injurious (22.17%) and general population (21.30%) samples were equally represented. For ideation, general population samples were the most common (60.71%) followed by clinical (28.57%) and self-injurious (10.71%) samples.

### Overall prediction and publication bias

**Ideation**—For overall prediction analyses, the estimate reflects the pooled effect of all prior SITBs, regardless of category type, on the outcome of interest. A total of 54 prediction cases were included, resulting in a weighted mean OR of 2.07 [95% confidence interval (CI) 1.76–2.43]. Between-study heterogeneity was extreme ( $I^2 = 93.56\%$ ) and there was consistent evidence of publication bias. Accounting for publication bias, the effect would be reduced to an overall weighted mean OR of 1.33 (95% CI 1.10–1.61). See Table 1 and Fig. 2 for detailed publication bias statistics and funnel plots. No cases were available for diagnostic accuracy analyses.

**Attempt**—For OR analyses, 189 prediction cases were included, generating a weighted mean OR of 2.16 (95% CI 2.01–2.33). Heterogeneity was high ( $I^2 = 90.76\%$ ). Multiple indices indicated significant publication bias. Accounting for publication bias would reduce the weighted mean OR to 1.68 (95% CI 1.57–1.81). See Table 1 and Fig. 2.

A total of 57 cases included sufficient information for diagnostic accuracy analyses. Overall accuracy was slightly better than chance (AUC = 0.60). Sensitivity was 26% (95% CI 24–27), indicating extremely limited ability to identify true positive cases. Specificity was 87% (95% CI 87–88), suggesting the ability to identify true negative cases was acceptable; however, this is likely a statistical artifact resulting from the low-base rates of the outcome and predictors, which necessarily generate a high number of true negatives and low number of false negatives. The LR+ was 1.77 (95% CI 1.57–2.04), LR- was 0.84 (95% CI 0.80–0.88), and the pooled diagnostic OR was 2.25 (95% CI 1.85–2.73).

**Death**—OR analyses included 144 cases. Heterogeneity was high ( $I^2 = 75.49\%$ ). Publication bias was indicated across multiple indices. The weighted mean OR was 1.54 (95% CI 1.39–1.71), and decreased to 1.51 (95% CI 1.36–1.68) when publication bias was considered. See Table 1 and Fig. 2.

Diagnostic accuracy analyses included 52 cases. Overall accuracy was poor (AUC = 0.62). This likely was a result of extremely poor sensitivity (10%, 95% CI 10-11). Specificity was acceptable (86%, 95% CI 86-86); however, this again is likely in part a statistical artifact.

The LR+ was 1.57 (95% CI 1.37–1.81), LR-was 0.96 (95% CI 0.90–0.99) and pooled diagnostic OR was 1.76 (95% CI 1.45–2.15).

### Prediction trends across years of research

The first studies using prior SITBs to predict ideation, attempts, or death were published in 1983 (Adam *et al.* 1983), 1971 (Bagley & Greer, 1971), and 1965 (Motto, 1965), respectively. Meta-regressions based on 1-year intervals indicated no significant change in predictive ability across time for suicidal ideation (b = -0.05, p = 0.08), attempts (b = -0.006, p = 0.50), or death (b = 0.007, p = 0.15).

### Risk factor category analyses

**Suicidal ideation**—The full results of the risk factor category analyses are presented in Table 2. As shown, prior suicide ideation significantly increases the likelihood of all outcomes, with the strongest estimate for subsequent ideation (weighted mean OR 3.12). Effects were weaker in the prediction of attempts (weighted mean OR 1.88) and death (weighted mean OR 1.95).

**Suicide plans**—A history of suicide plans was associated with significantly increased odds of suicide death (weighted mean OR 1.44). There were an insufficient number of cases to produce reliable estimates for other suicide-relevant outcomes.

**Suicide attempt**—A history of suicide attempt (presence or absence) was associated with significantly increased odds of all outcomes, with the strongest effects for attempt (weighted mean OR 3.61) and weakest for suicide ideation (weighted mean OR 1.58).

**Suicide attempt features**—When considered as a single construct, the weighted mean ORs were significant for attempt (weighted mean OR 1.60) and death (weighted mean OR 1.30) but not ideation (weighted mean OR 0.79).

The effects of specific features also were tested. Only estimates for attempts and death are presented as there were too few ideation cases. In the prediction of suicide attempts, number (weighted mean OR 1.92), recency (weighted mean OR 2.51), maximum lethality (weighted mean OR 1.54) and maximum intent (weighted mean OR 1.23) of past attempts were significant. General (rather than maximum) lethality and intent were not significant. Too few cases were available to provide reliable estimates for the remaining features [i.e. level of preparations (n = 2), onset of first attempt (n = 1), history of a violent attempt (n = 2), and concerning reactions following attempts (n = 3)].

In the prediction of suicide death, only history of a violent attempt (weighted mean OR 1.89) and intent (weighted mean OR 1.20) were significant. Number, lethality, level of preparations, degree of intoxication, and having a concerning reaction following an attempt were not. Reliable estimates could not be provided for attempt recency (n = 1), reason for past attempt (n = 3), and history of interrupted attempt (n = 1).

**NSSI**—A prior history of NSSI was associated with significantly increased odds of suicide attempt (weight mean OR 4.27). There were insufficient cases to test associations with suicide ideation or death.

**SITB and deliberate self-harm (DSH)**—Several studies included more general predictors of SITB or DSH that did not specify what type of thought or behavior was present. A prior history of SITB was associated with significantly increased odds of suicide attempt (weighted mean OR 2.26) and death (weighted mean OR 2.04). DSH was associated with increased odds of suicide death (weighted mean OR 1.51). There were insufficient cases to test the other associations in this domain.

**Family history of SITB**—Family history of SITB was associated with significantly increased odds of suicide ideation (OR 2.13) and attempt (OR 1.57) but not death. Given the small number of prediction cases, results were not reliable for specific forms of family history (e.g. history of death *v*. attempt, etc.).

**SITB exposure**—Exposure to SITB of others (e.g. friends, family members, schoolmates, etc.) was associated with significantly increased odds of suicide ideation (weighted mean OR 1.56) and attempt (weighted mean OR 2.05). There were too few cases available to provide reliable estimates for more specific forms of exposure.

### Moderator analyses

**Sample severity**—Across all outcomes, weighted mean ORs were statistically equivalent across clinical (ideation: OR 2.81, 95% CI 1.98–4.00; attempts: OR 2.45, 95% CI 2.20–2.71; death: OR 2.10, 95% CI 1.49–2.94) and general population samples (ideation: OR 2.17, 95% CI 1.82–2.59; attempts: OR 2.27, 95% CI 1.98–2.60; death: OR 2.82, 95% CI 1.65–4.81). Estimates were substantially weaker among self-injurious samples (ideation: OR 0.84, 95% CI 0.17–4.17; attempts: OR 1.46, 95% CI 1.14–1.86; death: OR 1.42, 95% CI 1.31–1.54).

**Sample age**—Predicting ideation, weighted mean ORs for adult (OR 2.38, 95% CI 1.26– 4.49) and adolescent (OR 1.94, 95% CI 1.70–2.20) samples were not significantly different; the estimate for mixed samples was not significant (OR 1.67, 95% CI 0.02–102.14). Predicting attempts, adult (OR 2.28, 95% CI 2.05–2.53), mixed (OR 1.96, 95% CI 1.26– 3.05), and adolescent (OR 2.08, 95% CI 1.85–2.33) samples were statistically equivalent. For death, the effect was strongest for adolescent samples (OR 2.52, 95% CI 1.74–3.65); adult (OR 1.69, 95% CI 1.42–1.99) and mixed (OR 1.35, 95% CI 1.21–1.50) samples were statistically equivalent.

**Follow-up length**—There were no significant effects of follow-up length on the prediction of ideation (b = -0.001, p = 0.59) or death (b < 0.001, p = 0.79). For attempts, predictive ability significantly worsened as follow-up length increased, though the effect was small (b = -0.002, p < 0.001).

### Discussion

Our findings indicate that prior SITBs are statistically significant risk factors for suicide ideation, attempts, and death; however, effects were considerably weaker than anticipated. Overall weighted mean ORs for ideation and attempts were only slightly above 2.0; for death the estimate was near 1.5. Adjusting for publication bias further reduced estimates. Effects were consistent regardless of sample severity, sample age groups or study follow-up lengths. Diagnostic accuracy analyses were in line with these findings, with prior SITBs being characterized by acceptable specificity (i.e. true negative rate), extremely poor sensitivity (i.e. true positive rate), and AUCs marginally above chance. We emphasize that these findings reflect the effects of prior SITBs when studied within the narrow methodological constraints of the existing literature.

Beyond overall predictive power, we also evaluated the effects of specific risk factor categories. Prior suicide ideation was the strongest predictor of later ideation; NSSI and suicide attempt history conferred the most risk for later suicide attempts; and suicide attempt history and suicide ideation were among the strongest predictors of suicide death. Surprisingly, features of past attempts were relatively weak predictors, with most features producing estimates close to 1.5 and several others generating non-significant effects. Family history of SITBs also conferred relatively little risk for later suicide ideation or attempts and had no significant effect on suicide death. Exposure to SITBs was a stronger predictor of suicide attempts than anticipated with effects comparable to factors like prior suicidal ideation and number of past attempts.

Although some predictors did emerge as stronger than others, it is critical to evaluate these results with respect to their clinical utility. We evaluated clinical utility on two domains. First, we considered the improvement of diagnostic accuracy. As noted above, knowledge of SITBs offered only slight improvement above chance. Second, we considered the magnitude of OR estimates in terms of the absolute risk of suicide ideation, attempts, and death. Suicidal thoughts and behaviors are rare. The likelihood of death by suicide in the United States in a given year is 12.5/1 00 000 (i.e. 0.000125); attempts are estimated to be 25 times more likely (i.e. 0.0031). The strongest predictor in this meta-analysis was NSSI (weighted mean OR 4.27) predicting future suicide attempts. Based on this estimate, the presence of NSSI would still only increase the odds of an attempt to 0.013 – a figure still nearly zero. Moreover, these calculations are based on prediction over a 1 year interval; most clinicians are tasked with determining risk over a period of days or weeks.

The present findings suggest that, in terms of absolute (rather than relative) odds, prior SITBs are weak risk factors for future suicide ideation, attempts, and death at least within the narrow methodological confines in which they have been studied to date. It is possible, however, that prior SITBs are powerful predictors when considered in the context of other risk factors (e.g. psychopathology). Results from sample severity moderation analyses offer some insight into this issue. Studies of self-injurious and clinical samples typically involve more stringent comparison groups, thereby controlling for a host of risk factors not accounted for in general samples. If prior SITB were indeed stronger in the context of other risk factors, we would expect that effects of prior SITB would be substantially stronger in

general samples. However, sample severity moderation analyses generated only small effects, suggesting that, even in the context of other risk factors, prior SITBs remain weak risk factors in an absolute sense. Results of these analyses were surprising as we had anticipated more pronounced differences between sample severity groups; however, we note again that these results only reflect the evidence of the existing literature and should therefore be interpreted within the narrow methodological constraints of researched published to date. Studies that assess this issue more directly and extend beyond existing methodological confines are needed. For instance, approaches that involve machine learning algorithms to combine large number of risk factors over a short follow up period may be particularly promising (Kessler *et al.* 2015).

Based on the present meta-analysis, we recommend four primary directions for future research. First, features of prior attempts, family history of SITB, and exposure to SITB have received very little empirical attention. Widespread consensus exists in the field that prior attempt features (e.g. lethality, number, intent, etc.) in particular are extremely important risk factors (Joiner *et al.* 1999; Peruzzi & Bongar, 1999). Our findings are inconsistent with this belief; however, we caution that results are based on remarkably few prediction cases within each specific feature category. As such, we strongly recommend prioritizing longitudinal studies of prior attempt features.

Second, there is a need for improved assessments, particularly for the assessment of intent and plans. The majority of intent cases used the Suicide Intent Scale (SIS; Beck *et al.* 1974); the majority of planning cases used the planning subscale of the same scale. The inclusion of planning within the SIS necessarily conflates these constructs, raising questions about the true effects of these features considered independently. Efforts focused on improving the understanding and measurement of specific features of attempts, particularly intent and planning, are critical.

Third, studies focused on acute or short-term prediction are needed. Presently, the average follow-up is nearly 7 years; yet, clinicians are tasked with determining risk over the period of hours or days. Our findings indicated that longer follow-ups did not improve predictive power and, in some cases, significantly weakened it. Moving forward, studies would benefit from incorporating shorter follow-ups with strong potential for producing clinically useful results (Glenn & Nock, 2014).

Fourth, clarifying the mechanisms underlying the relations between prior SITBs and future suicidal thoughts and behaviors would be informative. Viable mechanisms must account for the present pattern of findings. This includes (1) why prior SITB are generally weak predictors of future suicidal SITB and (2) why suicidal and non-suicidal SITBs confer statistically equivalent risk for future suicidal behaviors.

In sum, prior SITBs do confer risk for future suicidal ideation, attempts, and death; however, effects are substantially weaker than anticipated. When considered in the context of the extremely low prevalence of suicidal thoughts and behaviors and the clinical demands that call for very short prediction timeframes, prior SITBs may not improve prediction much beyond chance levels. Our findings highlight critical gaps in study design, assessment, and

the mechanisms that lead prior SITBs to confer risk for future suicidal thoughts and behaviors. Future research must address these gaps in order to make significant progress in the prevention of suicidal thoughts and behaviors.

### **Supplementary Material**

Refer to Web version on PubMed Central for supplementary material.

### Acknowledgments

This work was supported in part by funding from the Military Suicide Research Consortium (MSRC), an effort supported by the Office of the Assistant Secretary of Defense for Health Affairs (Award No. W81XWH-10-2-0181). This work was supported in part through a training grant (T32MH18921) from the National Institute of Mental Health. Opinions, interpretations, conclusions and recommendations are those of the authors and are not necessarily endorsed by the MSRC or the Department of Defense.

### References

- Adam KS, Valentine J, Scarr G, Streiner D. Follow-up of attempted suicide in Christchurch. Australian and New Zealand Journal of Psychiatry. 1983; 17:18–25. [PubMed: 6575765]
- Anderson HD. Suicide ideation, depressive symptoms, and out-of-home placement among youth in the US child welfare system. Journal of Clinical Child & Adolescent Psychology. 2011; 40:790–796. [PubMed: 22023270]
- Asarnow J, Porta G, Spirito A, Emslie G, Clarke G, Wagner K, Vitiello B, Keller M, Birmaher B, McCracken J, Mayes T, Berk M, Brent D. Suicide attempts and nonsuicidal self-injury in the treatment of resistant depression in adolescents: findings from the TORDIA study. Journal of the American Academy of Child & Adolescent Psychiatry. 2011; 50:772–781. [PubMed: 21784297]
- Bagley C, Greer S. Clinical and social predictors of repeated attempted suicide: a multivariate analysis. British Journal of Psychiatry. 1971; 119:515–552. [PubMed: 5136893]
- Beck, A.; Schuyler, D.; Herman, I. Development of suicidal intent scales. In: Beck, A.; Resnik, CL.; Lettieri, D., editors. The Prediction of Suicide. Charless Press; Bowie, MD: 1974. p. 45-56.
- Beck AT, Kovacs M, Weissman A. Assessment of suicidal intention: the Scale for Suicide Ideation. Journal of Consulting and Clinical Psychology. 1979; 47:343. [PubMed: 469082]
- Borges G, Angst J, Nock MK, Ruscio AM, Kessler RC. Risk factors for the incidence and persistence of suicide-related outcomes: a 10-year follow-up study using the National Comorbidity Surveys. Journal of Affective Disorders. 2008; 105:25–33. [PubMed: 17507099]
- Brådvik L, Berglund M. Repetition and severity of suicide attempts across the life cycle: a comparison by age group between suicide victims and controls with severe depression. BMC Psychiatry. 2009; 9:62. [PubMed: 19788725]
- Brausch A, Gutierrez P. Differences in non-suicidal self-injury and suicide attempts in adolescents. Journal of Youth and Adolescence. 2010; 39:233–242. [PubMed: 19941045]
- Centers for Disease Control and Prevention, National Center for Injury Prevention and Control. [Accessed 5 February 2015] Web-based Injury Statistics Query and Reporting System (WISQARS) [online]. 2015. http://www.cdc.gov/ncipc/wisqars
- Chan LF, Shamsul AS, Maniam T. Are predictors of future suicide attempts and the transition from suicidal ideation to suicide attempts shared or distinct: a 12-month prospective study among patients with depressive disorders. Psychiatry Research. 2014; 220:867–873. [PubMed: 25240940]
- Chen W, Shyu S, Lin G, Chen C, Ho C, Lee M, Chou F. The predictors of suicidality in previous suicide attempters following case management services. Suicide and Life-Threatening Behavior. 2013; 43:469–478. [PubMed: 23638619]
- CMA. Comprehensive Meta-Analysis Version 2. Biostat; Englewood, NJ: 2014.
- Crosby AE, Han B, Ortega LAG, Parks SE, Gfoerer J. Suicidal thoughts and behaviors among adults aged 18 years – United States, 2008-2009. Morbidity and Mortality Weekly Report Surveillance Summaries. 2011; 60(no. SS-13)

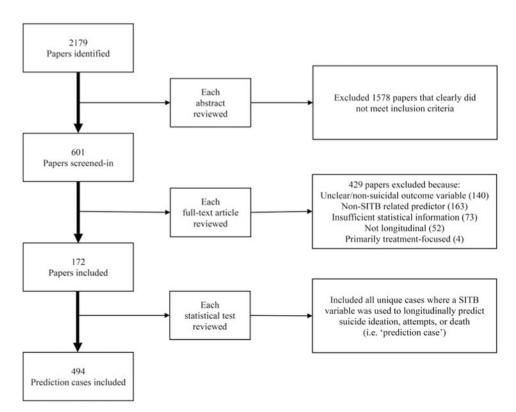
- Dahlsgaard KK, Beck AT, Brown GK. Inadequate response to therapy as a predictor of suicide. Suicide and Life-Threatening Behavior. 1998; 28:197–204. [PubMed: 9674079]
- Dennehy EB, Marangell LB, Allen MH, Chessick C, Wisniewski SR, Thase ME. Suicide and suicide attempts in the systematic treatment enhancement program for bipolar disorder (STEP-BD). Journal of Affective Disorders. 2011; 133:423–427. [PubMed: 21601286]
- Fawcett J, Scheftner WA, Fogg L, Clark D, Young M, Hedeker D, Gibbons R. Time-related predictors of suicide in major affective disorder. American Journal of Psychiatry. 1990; 147:1189–1194. [PubMed: 2104515]
- Glenn CR, Nock MK. Improving the short-term prediction of suicidal behavior. American Journal of Preventive Medicine. 2014; 47:S176–S180. [PubMed: 25145736]
- Harris EC, Barraclough B. Suicide as an outcome for mental disorders: a meta-analysis. British Journal of Psychiatry. 1997; 170:205–228. [PubMed: 9229027]
- Joiner TE, Conwell Y, Fitzpatrick K, Witte TK, Schmidt NB, Berlim MT, Fleck M, Rudd MD. Four studies on how past and current suicidality relate even when 'everything but the kitchen sink' is covaried. Journal of Abnormal Psychology. 2005; 114:291. [PubMed: 15869359]
- Joiner TE, Ribeiro JD, Silva C. Nonsuicidal self-injury, suicidal behavior, and their co-occurrence as viewed through the lens of the interpersonal theory of suicide. Current Directions in Psychological Science. 2012; 21:342–347.
- Joiner TE, Rudd MD, Rajab MH. The Modified Scale for Suicidal Ideation: factors of suicidality and their relation to clinical and diagnostic variables. Journal of Abnormal Psychology. 1997; 106:260. [PubMed: 9131846]
- Joiner TE, Walker RL, Rudd MD, Jobes DA. Scientizing and routinizing the assessment of suicidality in outpatient practice. Professional psychology: Research and Practice. 1999; 30:447.
- Keilp JG, Oquendo MA, Stanley BH, Burke AK, Cooper TB, Malone KM, Mann JJ. Future suicide attempt and responses to serotonergic challenge. Neuropsychopharmacology. 2010; 35:1063– 1072. [PubMed: 18354392]
- Kessler RC, Warner CH, Ivany C, Petukhova MV, Rose S, Bromet EJ, Brown M, Cai T, Colpe L, Cox K, Fullerton C, Gilman S, Gruber M, Heeringa SG, Lewandowski-Romps L, Li J, Millikan-Bell AM, Naifeh JA, Nock MK, Rosellini AJ, Sampson NA, Schoenbaum M, Stein MB, Wessely S, Zaslavsky AM, Ursano RJ. Predicting suicides after psychiatric hospitalization in US Army Soldiers: the Army Study to Assess Risk and Resilience in Servicemembers (Army STARRS). JAMA Psychiatry. 2015; 72:49–57. [PubMed: 25390793]
- Kraemer HC, Kazdin AE, Offord DR, Kessler RC, Jensen PS, Kupfer DJ. Coming to terms with the terms of risk. Archives of General Psychiatry. 1997; 54:337–343. [PubMed: 9107150]
- Lewinsohn PM, Rohde P, Seeley JR, Baldwin CL. Gender differences in suicide attempts from adolescence to young adulthood. Journal of the American Academy of Child & Adolescent Psychiatry. 2001; 40:427–434. [PubMed: 11314568]
- Links P, Nisenbaum R, Ambreen M, Balderson K, Bergmans Y, Eynan R, Harder H, Cutcliffe J. Prospective study of risk factors for increased suicide ideation and behavior following recent discharge. General Hospital Psychiatry. 2012; 34:88–97. [PubMed: 21997244]
- Maser JD, Akiskal HS, Schettler P, Mueller T, Endicott J, Solomon D, Clayton P. Can temperament identify affectively ill patients who engage in lethal or near-lethal suicidal behavior? A 14-year prospective study. Suicide and Life-Threatening Behavior. 2002; 32:10–32. [PubMed: 11931008]
- Miranda R, Gallagher M, Bauchner B, Vaysman R, Marroquín B. Cognitive inflexibility as a prospective predictor of suicidal ideation among young adults with a suicide attempt history. Depression and Anxiety. 2012; 29:180–186. [PubMed: 22147587]
- Motto JA. Suicide attempts: a longitudinal view. Archives of General Psychiatry. 1965; 13:516–520. [PubMed: 5843234]
- Nock MK. Self-injury. Annual Review of Clinical Psychology. 2010; 6:339-363.
- Nock MK, Borges G, Bromet EJ, Cha CB, Kessler RC, Lee S. Suicide and suicidal behavior. Epidemiologic Reviews. 2008; 30:133–154. [PubMed: 18653727]
- Nock MK, Park JM, Finn CT, Deliberto TL, Dour HJ, Banaji MR. Measuring the suicidal mind implicit cognition predicts suicidal behavior. Psychological Science. 2010; 21:511–517. [PubMed: 20424092]

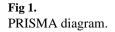
- O'Connor RC, Smyth R, Ferguson E, Ryan C, Williams JMG. Psychological processes and repeat suicidal behavior: a four-year prospective study. Journal of Consulting and Clinical Psychology. 2013; 81:1137. [PubMed: 23855989]
- Peruzzi N, Bongar B. Assessing risk for completed suicide in patients with major depression: Psychologists' views of critical factors. Professional Psychology: Research and Practice. 1999; 30:576.
- Ramchand R, Griffin BA, Harris KM, McCaffrey DF, Morral AR. A prospective investigation of suicide ideation, attempts, and use of mental health service among adolescents in substance abuse treatment. Psychology of Addictive Behaviors. 2008; 22:524. [PubMed: 19071977]
- Roaldset JO, Linaker OM, Bjørkly S. Predictive validity of the MINI suicidal scale for self-harm in acute psychiatry: a prospective study of the first year after discharge. Archives of Suicide Research. 2012; 16:287–302. [PubMed: 23137219]
- Rudd MD, Joiner T, Rajad MH. Relationships among suicide ideators, attempters, and multiple attempters in a young-adult sample. Journal of Abnormal Psychology. 1996; 105:541. [PubMed: 8952187]
- Sanchez-Gistau V, Baeza I, Arango C, González-Pinto A, de la Serna E, Parellada M, Graell M, Paya B, Llorente C, Castro-Fornieles J. Predictors of suicide attempt in early-onset, first-episode psychoses: a longitudinal 24-month follow-up study. Journal of Clinical Psychiatry. 2013; 74:59–66. [PubMed: 23217983]
- Sher L, Carballo JJ, Grunebaum MF, Burke AK, Zalsman G, Huang Y, Mann JJ, Oquendo MA. A prospective study of the association of cerebrospinal fluid monoamine metabolite levels with lethality of suicide attempts in patients with bipolar disorder. Bipolar Disorders. 2006; 8(5p2): 543–550. [PubMed: 17042827]
- Simon TR, Swann AC, Powell KE, Potter LB, Kresnow MJ, O'Carroll PW. Characteristics of impulsive suicide attempts and attempters. Suicide and Life-Threatening Behavior. 2002; 32(s1): 49–59. [PubMed: 11924695]
- Soloff PH, Chiappetta L. Prospective predictors of suicidal behavior in borderline personality disorder at 6-year follow-up. American Journal of Psychiatry. 2012; 169:484–490. [PubMed: 22549208]
- Soloff PH, Fabio A. Prospective predictors of suicide attempts in borderline personality disorder at one, two, and two-to-five year follow-up. Journal of Personality Disorders. 2008; 22:123–134. [PubMed: 18419233]
- Suokas J, Suominen K, Isometsä E, Ostamo A, Lönnqvist J. Long-term risk factors for suicide mortality after attempted suicide-Findings of a 14-year follow-up study. Acta Psychiatrica Scandinavica. 2001; 104:117–121. [PubMed: 11473505]
- Swanson SA, Colman I. Association between exposure to suicide and suicidality outcomes in youth. Canadian Medical Association Journal. 2013; 185:870–877. [PubMed: 23695600]
- Tejedor MC, Diaz D, Castillon J, Pericay J. Attempted suicide: repetition and survival findings of a follow-up study. Acta Psychiatrica Scandinavica. 1999; 100:205–211. [PubMed: 10493087]
- Troister T, Davis MP, Lowndes A, Holden RR. A five-month longitudinal study of psychache and suicide ideation: replication in general and high-risk university students. Suicide and Life-Threatening Behavior. 2013; 43:611–620. [PubMed: 23829705]
- Valtonen HM, Suominen K, Mantere O, Leppämäki S, Arvilommi P, Isometsä ET. Prospective study of risk factors for attempted suicide among patients with bipolar disorder. Bipolar Disorders. 2006; 8(5p2):576–585. [PubMed: 17042831]
- Van Dulmen M, Mata A, Claxton S, Klipfel K, Schinka K, Monica S, Bossarte R. Longitudinal associations between violence and suicidality from adolescence into adulthood. Suicide and Life-Threatening Behavior. 2013; 43:523–531. [PubMed: 23725554]
- Van Orden KA, Witte TK, Cukrowicz KC, Braithwaite SR, Selby EA, Joiner TE. The interpersonal theory of suicide. Psychological Review. 2010; 117:575. [PubMed: 20438238]
- Wenzel A, Berchick ER, Tenhave T, Halberstadt S, Brown GK, Beck AT. Predictors of suicide relative to other deaths in patients with suicide attempts and suicide ideation: a 30-year prospective study. Journal of Affective Disorders. 2011; 132:375–382. [PubMed: 21481944]
- Wilkinson P, Kelvin R, Roberts C, Dubicka B, Goodyer I. Clinical and psychosocial predictors of suicide attempts and nonsuicidal self-injury in the Adolescent Depression Antidepressants and

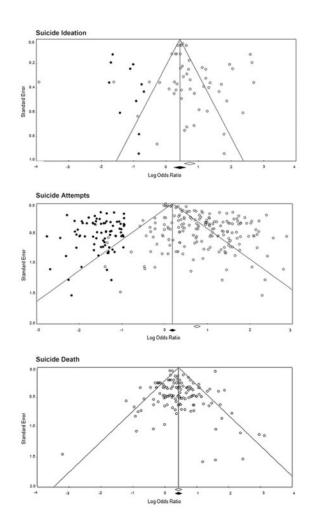
Psychotherapy Trial (ADAPT). American Journal of Psychiatry. 2011; 168:495–501. [PubMed: 21285141]

- Witte TK, Merrill KA, Stellrecht NE, Bernert RA, Hollar DL, Schatschneider C, Joiner TE. 'Impulsive' youth suicide attempters are not necessarily all that impulsive. Journal of Affective Disorders. 2008; 107:107–116. [PubMed: 17804082]
- WHO. Public Health Action for the Prevention of Suicide: A Framework. World Health Organization; Geneva: 2012.
- WHO. World Health Organization; 2014. Suicide Fact Sheet no. 398. http://www.who.int/ mediacentre/factsheets/fs398/en/ [Accessed 5 February 2015]
- Zamora J, Muriel A, Abraira V. Meta-DiSc: Meta-analysis of Diagnostic and Screening Tests, Version 1.4. Madrid, Spain. 2014

Author Manuscript







### Fig 2.

Funnel plots. Open circles represent observed estimates; shaded circles represent imputed values estimated to be missing to the left of the mean (due to publication bias). Open diamond indicates unadjusted weighted mean odds ratio; shaded diamond indicates weighted mean odds ratio adjusted for publication bias.

Author Manuscript

Table 1

1	n		
-	-		
2	3		
	-		
c			
	2		
	-		
	-		
	٦.		
	2		
	7		
3	3		
5	٦.		
è	,		
	-		
	-		
-	٦.		
	-		
	÷		
١			

	Fail-safe N	N	The second s	للاحتصام فمطف ملاقات أتعفيت مع	Duval and Twe	Duval and Tweedie's trim & fill
	Classic	Classic Orwin's	begg & Mazumdar's rank correlation – Egger's test of the intercept	Egger's test of the intercept	Missing cases	Missing cases Adjusted OR
Suicidal ideation	9230	22	22 $t = 0.13, p = 0.09$	$B_0 = 0.94,  p = 0.10$	17	17 1.33 (1.10–1.61)
Suicide attempt	7391	177	177  t = -0.27,  p < 0.001	$B_0 = 2.34,  p < 0.001$	41	41 1.68 (1.57–1.81)
Suicide death	8871	74	74 $t = 0.13, p < 0.01$	$B_0 = -0.17,  p = 0.26$	4	4 1.51 (1.36–1.68)

OR, Weighted mean odds ratio.

estimates and standard error; Egger's test of the intercept uses precision (i.e. the inverse of the standard error) to predict the standardized effect (i.e. effect size divided by the standard error). The size of the Classic and Orwin's fail-safe N values represent the number of studies required to nullify the observed effects; Begg & Mazumdar's rank correlation test computes the rank order correlation between effect effect is reflected in the slope and bias is reflected in the intercept (B0); Missing cases under Duval & Tweedie's trim & fill are the number of cases estimated as missing below the mean.

	Su	Suicide ideation	ation		Suic	Suicide attempt	mpt		Sui	Suicide death	ith	
<b>Risk factor categories</b>	u	OR	95% CI	d	u	OR	95% CI	d	u	OR	95% CI	d
Suicidal ideation	26	3.12	(2.42-4.02)	<0.001	37	1.89	(1.65–2.16)	<0.001	9	1.95	(1.31–2.90)	<0.001
Suicide plans	T	I	I	I	$2^{a}$	I	I	I	٢	1.44	(1.11 - 1.86)	<0.01
Suicide attempt	6	1.58	(1.02 - 2.43)	<0.05	44	3.61	(2.75–4.73)	<0.001	21	2.03	(1.61–2.57)	<0.001
Suicide attempt features	9	0.79	(0.46 - 1.38)	0.42	59	1.60	(1.42 - 1.81)	<0.001	61	1.30	(1.18 - 1.43)	<0.001
Ambivalence	$1^{a}$	I	I	I	I	I	I	I	I	I	I	I
Concerning reaction	I	I	I	I	3a	I	I	I	4	1.86	(0.99 - 3.50)	0.06
Intoxication	I	I	I	I	I	I	I	I	4	0.92	(0.58 - 1.46)	0.71
Intent	Ι	I	I	I	4	1.63	(0.62 - 4.34)	0.93	16	1.20	(1.09 - 1.31)	<0.001
Maximum intent	I	I	I	I	4	1.23	(1.15 - 1.32)	<0.001	I	I	I	I
Interrupted attempt	I	I	Ι	I	I	I	I	Ι	$1^{a}$	Ι	I	I
Lethality	$1^{a}$	I	I	I	4	0.84	(0.57–1.25)	0.39	6	1.17	(0.91 - 1.50)	0.24
Maximum lethality	T	I	I	I	5	1.54	(1.27–1.86)	<0.001	I	I	I	I
Number	$2^{a}$	I	I	I	22	1.92	(1.47–2.48)	<0.001	8	1.28	(0.87 - 1.88)	0.21
Onset of first attempt	I	I	I	I	$1^{a}$	I	I	I	Ι	I	Ι	I
Preparations	I	I	I	I	$2^{a}$	I	I	I	6	1.28	(0.96–1.71)	0.09
Violent attempt	Ι	I	I	I	$2^{a}$	Ι	I	I	4	1.89	(1.21–2.97)	<0.01
Recency	$2^{a}$	I	I	I	6	2.51	(1.80–3.51)	<0.001	$1^{a}$	I	I	I
Reason	I	I	I	I	I	I	I	I	3a	I	I	I
ISSN	$1^{a}$	I	I	I	×	4.27	(2.56–7.10)	<0.001	$1^{a}$	I	I	I
SITB	$1^{a}$	I	I	I	5	2.26	(1.57–3.26)	<0.001	4	2.28	(1.68–3.11)	<0.001
DSH	Ι	I	I	I	$2^{a}$	I	I	I	33	1.51	(1.13 - 3.01)	<0.01
Family history of SITB	5	2.13	(1.40 - 3.24)	<0.001	18	1.57	(1.23 - 1.99)	<0.001	8	1.63	(0.93 - 2.84)	0.08
Exposure to SITB	4	1.56	(1.18-2.05)	<0.01	10	2.05	(1.55–2.71)	< 0.001	I	I	I	Ι

Psychol Med. Author manuscript; available in PMC 2016 March 02.

Ribeiro et al.

Author Manuscript

Table 2

## Author Manuscript

# Author Manuscript

suicide following a suicide attempt; maximum intent, highest level of intent preceding any suicide attempt; maximum lethality, highest level of lethality associated with any suicide attempt; number, number of past attempts; preparations, evidence of preparatory behaviors preceding attempt; violent attempt, suicide attempt using a highly fatal method (e.g. firearm, jumping from height, hanging); recency, time ambivalence, endorsing an equivalent wish to die v. wish to live during a suicide attempt; concerning reaction, regret of not dying as a result of a suicide attempt or expressing continued wishes to die by n, number of prediction cases; OR, weighted mean odds ratio; CI, confidence interval; dashes (i.e. '-') indicate that information was not available; suicide attempt, history (yes/no) of suicide attempt; elapsed since prior attempt; reason, reason attributed for attempting suicide; NSSI, non-suicidal self-injury; SITB, self-injurious thoughts and behaviors; DSH, deliberate self-harm.