This document is the Accepted Manuscript version of a Published Work that appeared in final form in Organic letters, copyright © American Chemical Society after peer review and technical editing by the publisher. To access the final edited and published work see 10.1021/acs.orglett.6b03338

Alkylated Homooxacalix[3]arene and an Efficient Protection-Deprotection Strategy for Homooxacalix[3]arene

Chong Wu[†], Yusuke Ikejiri[†], Xi Zeng[‡], Mark R. J. Elsegood[§], Carl Redshaw[□] and Takehiko Yamato^{*†}

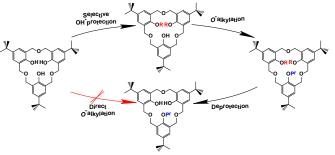
[†] Department of Applied Chemistry, Faculty of Science and Engineering, Saga University, Honjo-machi 1, Saga 840-8502 Japan

[‡] Key Laboratory of Macrocyclic and Supramolecular Chemistry of Guizhou Province, Guizhou University, Guiyang, Guizhou, 550025, China

[§] Chemistry Department, Loughborough University, Loughborough, Leicestershire LE11 3TU, UK

^D Department of Chemistry, The University of Hull, Cottingham Road, Hull, Yorkshire, HU6 7RX, UK

Supporting Information Placeholder



ABSTRACT: The regioselective synthesis of mono-*O*-alkylated homooxacalix[3]arene was accomplished for the first time. The synthetic route relies on two key steps: (i) a facile protection of two OH groups at the lower rim of the homooxacalix[3]arene and (ii) the deprotection of 9-anthrylmethyl groups via the Pd/C-catalyzed hydrogenation under atmospheric hydrogen. An efficient protection-deprotection strategy for the functionalization of homooxacalix[3]arene is presented.

Homooxacalix[3]arene is related to calix[4]arene and to 18crown-6 ether and possesses unique structural features, such as a cavity composed of an 18-membered ring, only two basic conformations (cone and partial-cone), and C_3 -symmetry. This last feature can provide a suitable binding environment for species that require trigonal-planar, tetrahedral or octahedral coordination. Furthermore, the flexibility of the macrocycles can allow them to establish ideal bond distances and angles to bind such species.¹ In recent years, homooxacalix[3]arenes have been extensively investigated as host compounds that may be functionalized to induce specific recognition for metal cations,² ammonium ions,³ lanthanide ions,⁴ and fullerenes.⁵

In most cases, the functionalization of homooxacalix[3]arene has been achieved by *O*-alkylation of the OH groups at the lower rim. Shinkai et al. reported the influence of *O*-substituents on the conformational isomerism of homooxacalix[3]arene. It was established that the interconversion between conformers, which occurs via oxygen-through-theannulus rotation (Figure 1), is sterically allowed for methyl and ethyl groups, but inhibited by *O*-substituents the size of propyl and beyond.⁶ Previous reports have confirmed that the template effect of alkali metal cations plays an important role in the *O*-alkylation reaction of homooxacalix[3]arene, and allows for the different conformers of homooxacalix[3]arene to be selectively synthesized.^{6,7} Functionalized alkyl halides of the type XCH₂Y, where X is a leaving group and Y is a functional group, have been widely used to introduce a variety of functional groups into the lower rim of homooxacalix[3]arene.

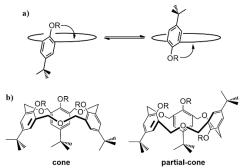
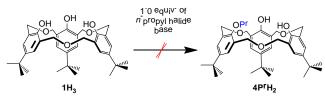


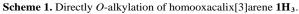
Figure 1. (a) Rotation of phenol ring and (b) two conformational isomer of homooxacalix[3]arene.

It is known that three different kinds of derivatives (mono-, di-, and tri-*O*-alkylation) exist in *O*-alkylated homooxacalix[3]arene. Among them, a great number of tri-*O*-alkylated homooxacalix[3]arenes have been synthesized as C_3 -symmetric hosts for the complexation of organic and inorganic guest species.⁸ On the other hand, the di-*O*-alkylated homo-

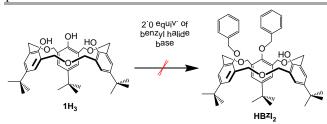
oxacalix[3]arene exhibit inherently chiral pseudo- C_2 symmetry, and had been used to explore chiral recognition.⁹ Given the associated synthetic difficulty, the selective mono-O-alkylation of an OH group at the lower-rim of a homooxacalix[3]arene has not yet been reported. Herein, we report the first synthesis of the mono-O-alkylated homooxacalix[3]arene by using a protection-deprotection method with 9-anthrylmethyl groups. An efficient protection and deprotection strategy for homooxacalix[3]arene is presented in this study.

Introduction of bulky substituents into the OH groups, however, suppresses the oxygen-through-the-annulus rotation and results in conformational isomers; the *n*-propyl group (Pr) is bulky enough to achieve this.^{6,10} In this study we used an *n*propyl group to fix the conformation. In order to synthesize the mono-O-alkylated homooxacalix[3]arene 4PrH₂, the parent homooxacalix[3]arene 1H3 was O-alkylated with 1.0 equiv. of *n*-propyl halide under various reaction conditions including using different halides, solvents, bases and reaction times (Scheme 1). However, all attempts at synthesizing 4PrH₂ directly from homooxacalix[3]arene 1H₃ failed, affording the di- and tri-O-alkylated derivatives, as well as the recovery of the starting compound 1H₃. The regioselective synthesis of the mono-O-alkylated **4PrH**₂ proved to be more difficult given that the usual methods for the direct introduction of one propyl group at the phenolic oxygen of 1H₃ was unsuccessful. To overcome this problem, we resorted to an indirect protection-deprotection route.

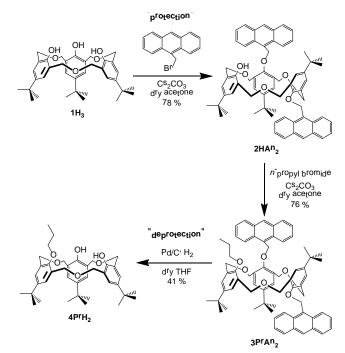




Among protecting groups, benzyl derivatives occupy a unique position due to their deprotection conditions being orthogonal to other protecting and functional groups, and due to their extensive application, including use in the protection of alcohols, phenols, amines, and carboxylic acids.¹¹ Inspired by these results, we attempted the synthesis of di-*O*-benzylated homooxacalix[3]arene HBzl₂ by *O*-benzylation of 1H₃ with 2.0 equiv. of benzyl halide (Scheme 2). However, it was disappointing that the regioselective introduction of two benzyl groups onto the phenolic oxygens of 1H₃ was unsuccessful despite alterations to the reaction conditions. Only the tri-*O*-benzylated product was obtained together with the recovery of the starting compound 1H₃. Thus, the synthesis of **4PrH**₂ by using benzyl group as protecting group was not possible.



Scheme 2. Synthesis of di-O-benzylated homooxacalix[3]arene HBzl₂.



Scheme 3. Synthesis of mono-O-alkylated homooxacalix[3]arene 4PrH₂.

Interestingly, recently studies conducted in our laboratory have demonstrated that the di-O-9-anthrylmethyl-substituted homooxacalix[3]arene 2HAn2 was conveniently synthesized in good yield by the reaction of 1H3 with 9-anthrylmethyl bromide.¹² This finding inspired us to further explore the possibility of utilizing 9-anthrylmethyl group as a protecting group for homooxacalix[3]arene. Thus, we have attempted to synthesize the mono-O-alkylated homooxacalix[3]arene 4PrH₂ by using 9-anthrylmethyl as protecting groups, and the synthetic route is shown in Scheme 3. The selective Oalkylation reaction of homooxacalix[3]arene 1H3 with 2.0 equiv. of 9-anthrylmethyl bromide using acetone as solvent in the presence of either Cs_2CO_3 or K_2CO_3 as base, afforded the di-O-substituted **2HAn**₂ in 78 % yield. The ¹H NMR spectrum of **2HAn**₂ presents two singlets for the *tert*-butyl protons at δ 1.15 and 1.21 ppm (relative intensity 2:1). Additionally, the resonance for the two anthracene groups appear as a set of peaks in the range δ 7.18 to 8.35 ppm. The rotation of the unmodified OH group is still allowed, so that the two 9anthrylmethyl groups are regarded to be equivalent both in a cone and a partial-cone conformation. Therefore, one cannot specify the conformation from the ¹H NMR

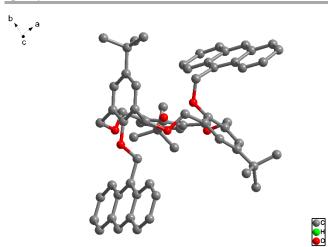
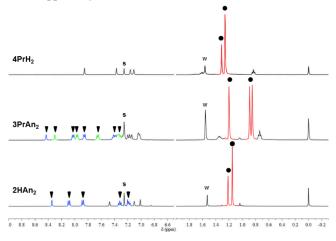
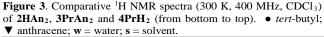


Figure 2. X-ray crystal structure of 2HAn₂. Hydrogen atoms are omit-

spectrum. Fortunately, X-ray diffraction quality single crystals of $2HAn_2$ were obtained by slow evaporation of a solution of $2HAn_2$ in a chloroform/methanol mixture. The structure and conformation of $2HAn_2$ was confirmed by a single crystal Xray diffraction analysis. It revealed that one of the anthracene groups of $2HAn_2$ is directed upward and the second downward (Figure 2). Thus, both the NMR spectroscopy and the Xray crystallographic analysis revealed that $2HAn_2$ adopts a partial-cone conformation.

Subsequently, the di-O-substituted homooxacalix[3]arene **2HAn**₂ with one residual OH group was reacted with excess *n*-propyl bromide in the presence of Cs_2CO_3 in acetone to give **3PrAn**₂ in 76 % yield. The ¹H NMR spectrum of **3PrAn**₂ exhibits a triplet at δ 0.74 ppm, a multiplet at δ 1.32–1.37 ppm, and a double triplet at δ 3.18 and 3.31 ppm, which indicated that the *n*-propyl group was successfully introduced. Moreover, different from the case for 2HAn₂, the resonances for the *tert*-butyl protons appeared as three singlets at δ 0.85, 0.89 and 1.20 ppm (relative intensity 1:1:1), respectively. The three inequivalent tert-butyl peaks support the partial-cone conformation of **3PrAn**₂. Since the oxygen-through-the-annulus rotation is inhibited, the precursor 2HAn₂ adopts a partial-cone conformation in which the 9anthrylmethyl groups are placed to the opposite side. Thus, the two anthracene groups of **3PrAn**₂ are regarded to be inequivalent, which exhibited as two set of peaks ranged from δ 7.29 to 8.43 ppm (Figure 3).





In our designed synthetic strategy, the development of an effective deprotection method with tolerance toward the propyl group is very desirable. Previous reports have demonstrated that regioselective *O*-propylated calix[4]arenes and calix[6]arenes had been synthesized via protectiondeprotection with a benzyl group. The deprotection of the benzyl group could be efficiently achieved in the presence of Me₃SiBr at room temperature. ¹³ Motivated by these results, we attempted the deprotection of 9-anthrylmethyl groups of **3PrAn**₂ by Me₃SiBr. Unfortunately, such an attempt resulted in the parent homooxacalix[3]arene 1H₃, indicating that not only the 9-anthrylmethyl groups but also the propyl group were removed from **3PrAn**₂. Thus, deprotection of 9-anthrylmethyl groups of **3PrAn**₂ by Me₃SiBr was unsuccessful. In the course of our studies, we noticed that the Pd/C-catalyzed hydrogenation under atmospheric hydrogen is also a useful deprotection method; simple benzyl

ethers are preferentially hydrogenated.¹⁴ Therefore, we expanded our experiments in order to explore the possibility of deprotecting the 9-anthrylmethyl groups of $3PrAn_2$ by Pd/C-catalyzed hydrogenation.

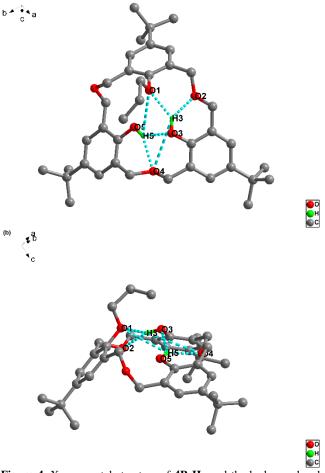


Figure 4. X-ray crystal structure of $4PrH_2$ and the hydrogen bond interactions in $4PrH_2$. (a) Top view. (b) side view. Hydrogen atoms are omitted for clarity.

As expected, Pd/C is an effective catalyst for the selective deprotection of 9-anthrylmethyl group of **3PrAn**₂. The deprotection reaction of **3PrAn**₂ was performed under atmospheric hydrogen in the presence of Pd/C in THF at room temperature for 5 h to afford the desired **4PrH**₂ in 41 % yield.

The identity of **4PrH**₂ is confirmed by its ¹H NMR spectrum which reveals the disappearance of the anthracene protons. These signals disappear confirming the full deprotection of the 9-anthrylmethyl groups (Figure 3). Furthermore, the singlet appearing at around $\delta = 7.85$ ppm was attributed to the protons of the newly formed OH groups (confirmed by D₂O exchange) (Figure S7). Additionally, the resonances for the *tert*-butyl protons now appeared as two singlets at δ 1.26 and 1.31 ppm (relative intensity 2:1). The structure and conformation of **4PrH**₂ was further confirmed by a single-crystal Xray diffraction analysis. The crystal structure of 4PrH₂ revealed a mono-O-propylated homooxacalix[3]arene unit (Figure 4). One *n*-propyl group was introduced at the lower rim of the homooxacalix[3]arene, and pointed inside the homooxacalix[3]arene cavity. Interestingly, intramolecular hydrogen bonding was present at the lower rim of the homooxacalix[3]arene. These hydrogen bonds between the unsubstituted phenolic protons with the adjacent oxygen atoms exhibited donor...acceptor distances varying from 2.764 to 2.995 Å. Due to these intramolecular hydrogen bond interactions, the free rotation of the unmodified OH group is sterically hindered. Thus, the homooxacalix[3]arene skeleton of $4PrH_2$ is immobilized in the cone conformation.

We have demonstrated for the first time that the regioselective synthesis of mono-O-alkylated homooxacalix[3]arene **4PrH**₂ can be accomplished by a protection-deprotection method using 9-anthrylmethyl group as a protecting group. Interestingly, a novel protectiondeprotection method for the OH group at the lower rim of homooxacalix[3]arene was developed. It is noteworthy that the method is simple, efficient, and is recommended as a useful strategy for the functionalization of homooxacalix[3]arene. The mono-O-alkylated product was useful as a basic skeleton for the design of tailor-made functionalized homooxacalix[3]arene receptors for metal cations and organic molecules; such studies will be reported separately.

ASSOCIATED CONTENT

Supporting Information

Details of single-crystal X-ray crystallographic data. Full experimental details and ¹H and ¹³C NMR spectra for all new compounds (PDF). This material is available free of charge via the Internet at http://pubs.acs.org.

AUTHOR INFORMATION

Corresponding Author

* Email: yamatot@cc.saga-u.ac.jp.

Notes

The authors declare no competing financial interest.

ACKNOWLEDGMENT

This work was performed under the Cooperative Research Program of "Network Joint Research Center for Materials and Devices (Institute for Materials Chemistry and Engineering, Kyushu University)". We would like to thank the OTEC at Saga University and the International Cooperation Projects of Guizhou Province (No. 20137002), the EPSRC for an overseas travel grant to C.R.

REFERENCES

(1) For reviews on oxacalix[3]arene, see: (a) Cottet. K.; Marcos, P. M.; Cragg, P. J. *Beilstein J. Org. Chem.* **2012**, **8**, 201. (b) Miah, M.; Romanov, N. N.; Cragg, P. J. *J. Org. Chem.* **2002**, 67, 3124. (c) Tsubaki, K.; Otsubo, T.; Tanaka, K.; Fuji, K.; Kinoshita, T. *J. Org. Chem.* **1998**, 63, 3260. (d) Hampton, P. D.; Bencze, Z.; Tong, W.; Daitch, C. E. *J. Org. Chem.* **1994**, 59, 4838. (e) Dhawan, B.; Gutsche, C. D. *J. Org. Chem.* **1983**, 48, 1536.

(2) (a) Taylor, S. M.; McIntosh, R. D.; Rezé, J.; Dalgarno, S. J.; Brechin, E. K. *Chem. Commun.* **2012**, *48*, 9263. (b) Marcos, P. M.; Ascenso, J. R.; Segurado, M. A.P.; Bernardino, R. J.; Cragg, P. J. *Tetrahedron.* **2009**, *65*, 496. (c) Dieleman, C. B.; Matt, D.; Neda, I.; Schmutzler, R.; Harriman, A.; Yaftian, R. *Chem. Commun.* **1999**, 1911. (d) Daitch, C. E.; Hampton, P. D.; Duesler, E. N. *Inorg. Chem.* **1995**, *34*, 5641.

(3) (a) Ni, X. L.; Rahman, S.; Wang, S.; Jin, C. C.; Zeng, X.; Hughes, D. L.; Redshaw, C.; Yamato, T. *Org. Biomol. Chem.* **2012**, *10*, 4618. (b) Tsubaki, K.; Otsubo, T.; Morimoto, T.; Maruoka, H.; Furukawa, M.; Momose, Y.; Shang, M.; Fuji, K. *J. Org. Chem.* **2002**, *67*, 8151. (c) Ikeda, A.; Udzu, H.; Zhong, Z.; Shinkai, S.; Sakamoto, S.; Yamaguchi, K. *J. Am. Chem. Soc.* **2001**, *123*, 3872.

(4) (a) Hampton, P. D.; Daitch, C. E.; Shachter, A. M. *Inorg. Chem.* **1997**, *36*, 2956. (b) Daitch, C. E.; Hampton, P. D.; Duesler, E. N. *J. Am. Chem. Soc.* **1996**, *118*, 7769.

(5) (a) Ikeda, A.; Hatano, T.; Shinkai, S.; Akiyama, T.; Yamada, S. *J. Am. Chem. Soc.* **2001**, *123*, 4855. (b) Ikeda, A.; Nobukuni, S.; Udzu, H.; Zhong, Z.; Shinkai, S. *Eur. J. Org. Chem.* **2000**, 3287. (c) Ikeda, A.; Yoshimura, M.; Udzu, H.; Fukuhara, C.; Shinkai, S. *J. Am. Chem. Soc.* **1999**, *121*, 4296. (d) Atwood, J. L.; Barbour, L. J.; Nichols, P. J.; Raston, C. L.; Sandoval, C. A. *Chem. Eur. J.* **1999**, *5*, 990. (e) Tsubaki, K.; Tanaka, K.; Kinoshita, T.; Fuji, K. *Chem. Commun.* **1998**, 895.

(6) Araki, K., Inada, K., Otsuka, H., Shinkai, S. *Tetrahedron*. **1993**, 49, 9465.

(7) (a) Ni, X. L.; Jin, C. C.; Jiang, X. K.; Takimoto, M.; Rahman, S.; Zeng, X.; Hughes, D. L.; Redshawd, C.; Yamato, T. Org. Biomol. Chem. 2013, 11, 5435. (b) Yamato, T.; Rahman, S.; Kitajima, F.; Zeng, X.; Gil, J. T. J. Chem. Res-S. 2006, 496. (c) Yamato, T.; Zhang, F.; Sato, T.; Ide, S. J. Chem. Res-S. 2000, 10. (d) Yamato, T.; Haraguchi, M.; Nishikawa, J. I.; Ide, S.; Tsuzuki, H. Can. J. Chem. 1998, 76, 989. (e) Matsumoto, H.; Nishio, S.; Takeshita, M.; Shinkai, S. Tetrahedron. 1995, 51, 4647. (f) Araki, K.; Hashimoto, N.; Otsuka, H.; Shinkai, S. J. Org. Chem. 1993, 58, 5958.

(8) (a) Wu, C.; Zhao, J. L.; Jiang, X. K.; Ni, X. L.; Zeng, X.; Redshaw, C.; Yamato, T. *Anal. Chim. Acta.* **2016**, 936, 216. (b) Wu, C.; Ikejiri, Y.; Zhao, J. L.; Jiang, X. K.; Ni, X. L.; Zeng, X.; Redshaw, C.; Yamato, T. *Sens. Actuators B.* **2016**, 228, 480. (c) Wu, C.; Zhao, J. L.; Jiang, X. K.; Wang, C. Z.; Ni, X. L.; Zeng, X.; Redshaw, C.; Yamato, T. *Dalton Trans.* **2016**, 45, 14948. (d) Marcos, P. M.; Teixeira, F. A.; Segurado, M. A. P.; Ascenso, J. R.; Bernardino, R. J.; Cragg, P. J.; Michel, S.; Hubscher-Bruder, V.; Arnaud-Neu, F. *J. Phys. Org. Chem.* **2013**, 26, 295. (e) Ikeda, A.; Udzu, H.; Yoshimura, M.; Shinkai, S. *Tetrahedron.* **2000**, 56, 1825. (f) Ikeda, A.; Hanato, T.; Kawaguchi, M.; Suenaga, H.; Shinkai, S. *Chem. Commun.* **1999**, 1403.

(9) Araki, K.; Inada, K.; Shinkai, S. Angew. Chem., Int. Ed. Engl. 1996, 35, 72.

(10) Araki, K.; Hayashida, H. Tetrahedron Lett. 2000, 41, 1807.

(11) (a) Sawama, Y.; Masuda, M.; Asai, S.; Goto, R.; Nagata, S.; Nishimura, S.; Monguchi, Y.; Sajiki, H. Org. Lett. 2015, 17, 434. (b) Kern, N.; Dombray, T.; Blanc, A.; Weibel, J. M.; Pale, P. J. Org. Chem. 2012, 77, 9227. (c) Niemietz, M.; Perkams, L.; Hoffman, J.; Eller, S.; Unverzagt, C. Chem. Commun. 2011, 47, 10485. (d) Pandarus, V.; Béland, F.; Ciriminna, R.; Pagliaro, M. ChemCatChem. 2011, 3, 1146. (e) Weissman, S. A.; Zewge, D. Tetrahedron. 2005, 61, 7833. (f) Huang, W.; Zhang, X.; Liu, H.; Shen, J.; Jiang, H. Tetrahedron Lett. 2005, 46, 5965. (g) Sartori, G.; Ballini, R.; Bigi, F.; Bosica, G.; Maggi, R.; Righi, P. Chem. Rev. 2004, 104, 199. (h) Gaunt, M. J.; Yu, J.; Spencer, J. B. J. Org. Chem. 1998, 63, 4172.

(12) Jiang, X. K.; Ikejiri, Y.; Ni, X. L.; Zeng, X.; Redshaw, C.; Yamato, T. J. Mol. Struct. **2016**, 1120, 274.

(13) (a) Iwamoto, K.; Shinkai, S. J. Org. Chem. **1992**, 57, 7066. (b) Iwamoto, K.; Shimizu, H.; Araki, K.; Shinkai, S. J. Am. Chem. Soc. **1993**, 115, 3997. (c) Otauka, H.; Araki, K.; Shinkai, S. J. Org. Chem. **1994**, 59, 1542.

(14) Wuts, P. G. M.; Greene, T. W. In Greene's Protective Groups in Organic Synthesis, 4th ed.; Wiley: Hoboken, 2007.