Clark University Clark Digital Commons

Mosakowski Institute for Public Enterprise

Academic Departments, Centers & Programs

Winter 12-1-2016

Data Profiles-Rhode Island-West Warick

John C. Brown Clark University

Richard A. Ramswak Clark University

James R. Gomes *Clark University*

Recommended Citation

Brown, John C.; Ramswak, Richard A.; and Gomes, James R., "Data Profiles-Rhode Island-West Warick" (2016). *Mosakowski Institute for Public Enterprise*. 81.

https://commons.clarku.edu/mosakowskiinstitute/81

This Article is brought to you for free and open access by the Academic Departments, Centers & Programs at Clark Digital Commons. It has been accepted for inclusion in Mosakowski Institute for Public Enterprise by an authorized administrator of Clark Digital Commons. For more information, please contact mkrikonis@clarku.edu, jodolan@clarku.edu.

Data Profiles-Rhode Island-West Warick

Abstract

We continue support the Federal Bank of Boston "Working Cities" challenge which aims to support social and economic recovery of underperforming small and mid-sized cities in the New England region. We continue to extend our data profiles of these cities located in Massachusetts, Rhode Island and now Connecticut. It is our hope that these data 'rich" profiles which includes key indicators on health, population and demographic changes, industrial growth, and educational performance can not only support policy development in these targeted areas, but also help in monitoring the progress these cities make over time.

Keywords

Working Cities, Mosakowski Institute, Clark University, Data Profiles, Rhode Island, West Warick

Follow this and additional works at: https://commons.clarku.edu/mosakowskiinstitute

Part of the Economic Policy Commons, Education Policy Commons, Geographic Information Sciences Commons, Growth and Development Commons, Health Economics Commons, Health Policy Commons, Human Geography Commons, Public Affairs Commons, Public Economics Commons, Public Policy Commons, Social Policy Commons, Social Statistics Commons, Social Welfare Commons, Sociology Commons, Urban Studies Commons, and the Urban Studies and Planning Commons

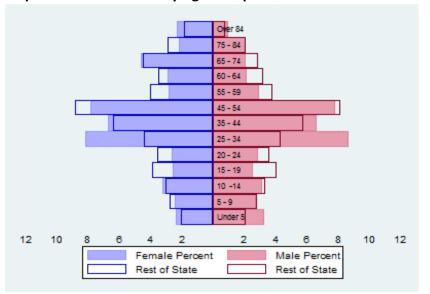
The Population City Population 1970 to 2014



Population Distribution by Race and Ethnicity

Subgroups of the population as a percentage of the total	2000	2013	Working Cities 2013	State 2013
White	92.3	86.7	73.7	75.7
Black	1.0	3.1	5.0	5.3
Asian	1.4	3.0	3.2	3.0
Foreign-Born	7.1	7.7	13.9	13.1
Hispanic	3.1	5.0	15.1	12.9
Origin as percent of Hispanic				
Central America	6.3	6.7	14.6	17.3
Dominican Republic	6.6	11.2	9.4	17.1
Mexico	37.7	5.2	2.6	2.6
Puerto Rico	24.0	0.0	10.3	9.8

Population Distribution by Age Group



Recent Demographic Behavior

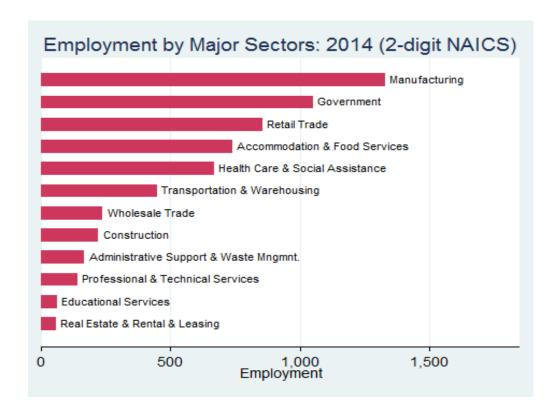
Indicator	West Warwick	Working Cities	State
Birth Rate (per 1,000 females 15-44)	67.9	57.8	59.6
Low birthweight (<2.5 kg. % of births)	7.8	8.6	7.9
Births to teen mothers (15-19 years)†	8.1	10.9	9.0
Birth rate of teen mothers‡	4.3	3.7	2.9
Infant mortality (per 1,000 live births)	6.5	6.1	6.4
Mortality rate (per 100,000 residents)	940.0	938.0	950.0

†As percent of all births

‡Per 1,000 females aged 15-19 years

The Local Economy

Employment by Major Sectors: 2012 (2-digit NAICS)



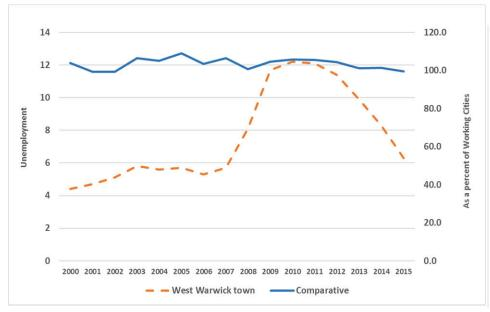
Educational Attainment of the Population Aged 25 and Older



Key Indicators of Income and Commuting

Indicator	West Warwick	Working Cities
Median Family Income (\$)	50,590	50,837
Families below Poverty Line (%)	11.0	12.3
Children < 18 below Poverty Line (%)	20.5	19.3
Families with Food Assistance (%)	14.7	17.1
Commute with Public Transit (%)	2.5	2.6

Unemployment Rate: 2000-2015

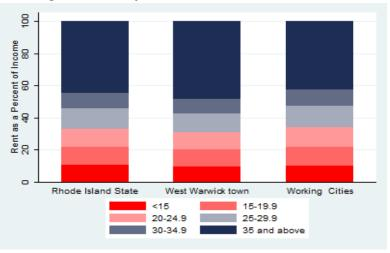


Housing

Housing Market Indicators in 2013

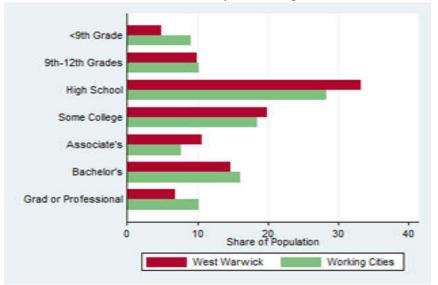
Indicator	West Warwick	Working Cities	State
Share owner-occupied	54.2	54.7	61.2
Median Home Value	198,200	226,192	247,400
Average Size of Owner-Occupied Households	2.4	2.6	2.6
Average Size of Tenant Households	2.2	2.2	2.2

Housing Affordability



Education

Educational Attainment of the Population Aged 25 and Older



Mortality and Health

	West Warwick	Working Cities
Lung Cancer Deaths (per 100,000)	62.4	60.8
Cardiovascular Disease Deaths (per 100,000)	308.5	270.1
HIV/AIDS Prevalence Rate (per 100,000)	116.5	238.5
Opioids Overdose Deaths (per 100,000)	24.3	23.3
Admissions to DPH Substance Abuse Programs (per 100,000)	8281.9	6771.4
Hospital Discharges for Asthma (per 100,000)	135.2	159.9

2014

Civic Engagement

Voting Behaviour in 2014

	West Warwick town	Working Cities
Registered Voters as a percent of registered Voters	84.7	85.6
Voters in 2014 election as perceent of registered voters	42.5	65.2
Voters in 2014 electionas percent of population aged 18 and above	36.0	55.8

Not-for-Profit Sector

Indicator (in \$ per capita)	West Warwick	Working Cities	State
Assets of Education, Finance and Medical Non-Profits	-	11,450.84	16,053.18
Assets of Other Non-Profits	593.12	10,384.89	45,501.65
Revenue of Education, Finance and Medical Non-Profits	-	4,966.32	6,117.99
Revenue of Other Non-Profits	406.61	4,067.27	25,333.23

Other Non-Profits

Name	Revenues	Assets	Area
TIDES FAMILY SERVICES INC	7.3	3.8	Human Services
WEST WARWICK SENIOR CITIZENS CENTER INC	0.8	2.6	Human Services
ROYAL ARCH MASONS OF RHODE ISLAND & PROVIDENCE PLANTATIONS	0.2	1.8	Membership Benefit
DEANGELIS MANOR II C/O NHP	-0.3	1.5	Housing
CENTREVILLE SAVINGS BANK CHARITABLE FOUNDATION	0.0	1.1	Philanthropy
GALKIN PRIVATE FOUNDATION	0.2	0.9	Philanthropy
ISLAMIC SCHOOL OF RHODE ISLAND INC	0.7	0.9	Religion-Related
PROVIDENCE-HAITI OUTREACH CORP	0.2	0.5	Foreign Affairs
PHENIX SPORTSMENS CLUB	0.1	0.4	Sports
ORDER OF THE EASTERN STAR OF RHODE ISLAND GRAND CHAPTER	0.1	0.4	Membership Benefit
SAVE THE MONTAGNARD PEOPLE INC	0.0	0.4	Human Services
CLUB FRONTENAC INC	0.1	0.4	Sports
THE ARTIC MISSION	0.1	0.2	Religion-Related
VETERANS OF FOREIGN WARS DEPT OF RHODE ISLAND	0.0	0.2	Public Benefit
THE ZETTERBERGS FOUNDATION	0.2	0.2	Philanthropy
SONS OF ITALY IN AMERICA	0.1	0.1	Membership Benefit
AMERICAN LEGION	0.2	0.1	Public Benefit
JOYFUL NOISE INC	0.7	0.1	Human Services
BENEVOLENT & PROTECTIVE ORDER OF ELKS OF THE USA	0.1	0.1	Membership Benefit
WEST WARWICK SOCCER ASSOCIATION	0.1	0.0	Sports
WEST WARWICK ASSISTANCE AGENCY INC	0.1	0.0	Human Services
WHODUNNIT MASSACHUSETTS INC	0.0	0.0	Arts&Culture
RHODE ISLAND CONSTABLES INC		0.0	Crime & Law
RHODE ISLAND STATEWIDE COALITIONINC	0.1	0.0	Public Benefit