The Great Lakes Entomologist

Volume 15 Number 3 - Fall 1982 *Number 3 - Fall 1982*

Article 8

October 1982

Adult Female Spruce Bedworm, *Choristoneura Fumiferana* (Lepidoptera: Tortricidae), Dry Weight in Relationship to Pupal Fresh Weight and Case Diameter

W. J. Mattson USDA Forest Service

C. N. Koller USDA Forest Service

S. S. Slocum USDA Forest Service

Follow this and additional works at: https://scholar.valpo.edu/tgle

Part of the Entomology Commons

Recommended Citation

Mattson, W. J.; Koller, C. N.; and Slocum, S. S. 1982. "Adult Female Spruce Bedworm, *Choristoneura Fumiferana* (Lepidoptera: Tortricidae), Dry Weight in Relationship to Pupal Fresh Weight and Case Diameter," *The Great Lakes Entomologist*, vol 15 (3) Available at: https://scholar.valpo.edu/tgle/vol15/iss3/8

This Peer-Review Article is brought to you for free and open access by the Department of Biology at ValpoScholar. It has been accepted for inclusion in The Great Lakes Entomologist by an authorized administrator of ValpoScholar. For more information, please contact a ValpoScholar staff member at scholar@valpo.edu.

ADULT FEMALE SPRUCE BUDWORM, CHORISTONEURA FUMIFERANA (LEPIDOPTERA: TORTRICIDAE), DRY WEIGHT IN RELATIONSHIP TO PUPAL FRESH WEIGHT AND CASE DIAMETER

W. J. Mattson, C. N. Koller, and S. S. Slocum¹

The weights of adult insects are often measured in production and population studies in order to estimate such variables as growth rates, food conversion efficiencies, fecundity, and others. For the eastern spruce budworm, *Choristoneura fumiferana* (Clemens), both pupal fresh weights and pupal case diameters have been measured as indicators of adult fecundity and adult dry weights (Miller 1957). However, there are no reports explicitly showing the relationship between these metric pupal variables and adult dry weights. This is the goal of this note.

METHODS

Budworm pupae and adults for this study were derived from two sources: (1) second instar, lab stock larvae from the Great Lakes Forest Research Centre in Slt. Ste. Marie, Ontario, which were reared on a variety of natural hosts in Minnesota (eg. *Picea glauca* (Moench) Voss, *Picea mariana* (Mill.) B.S.P., and *Abies balsamea* (L.) Mill.) and artificial diet, and (2) wild, late stage larvae collected from *A. balsamea*, and *P. glauca* in New Hampshire and then reared to pupation on artificial diet. Pupae were weighed fresh within 24 h after pupation. Adults, likewise, were collected within 24 h after emergence and then frozen in preparation for freeze drying to constant weight. Diameter (D₁) and height (H) of the first abdominal segment immediately below the wing pads were measured on the dorsal side of the empty pupal case. We also measured the diameter (D₂) of this segment from the lateral perspective as did Miller (1957).

RESULTS

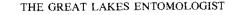
Adult female dry weight (FWT) was clearly a linear function of fresh pupal weight (PPWT) (Fig. 1):

Lab stock: $FWT_{mg} = -0.915 + 0.244 PPWT_{mg} r^2 = .99$, n = 129, Sx.y = 1.234Eastern wild: $FWT_{mg} = -7.009 + 0.293 PPWT_{mg} r^2 = .88$, n = 101, Sx.y = 2.423

However, the two regressions have significantly different intercepts as well as slopes. Examination of Figure 1 shows that this difference results from the fact that the small (< 75 mg) eastern wild pupae produced smaller adults than similarly small lab stock pupae. However, at higher pupal weights (> 75 mg) both groups yielded adults of about the same size. Without more data it is impossible to explain the source of the apparent differences. It is possible, however, that different budworm populations may differ in their adult-pupal weight ratios, and that a universal equation relating these two variables may not exist.

Adult female dry weight (FWT) was clearly a nonlinear function of pupal case diameter (D_1) (Fig. 2). This is not unexpected because dimensional analysis suggests that weight or volume of an object ought to be proportional to the cube of one of its linear dimensions.

¹USDA Forest Service, North Central Forest Experiment Station, 1992 Folwell Ave., St. Paul, MN 55108.



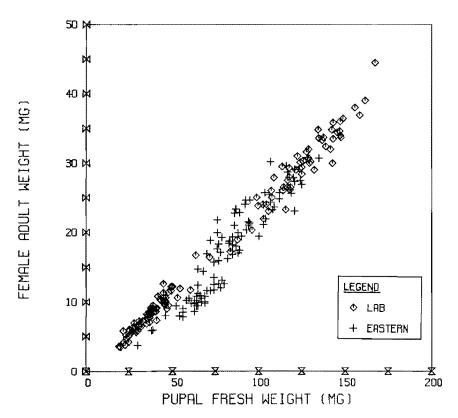


Fig. 1. Adult female spruce budworm dry weight (mg) plotted against fresh pupal weight (mg).

Lab Stock: $Ln(FWT) = -0.9275 + 2.6747 Ln (D_1)_{mm} r^2 = .95, n = 316, Sx.y = 0.099$

The regression coefficient (2.67) for the transformed variables (natural logs) is remarkably close to the coefficient (2.62) of the nonspecific or generalized weight (W)-length (L) regression for insects that was developed by Rogers et al. (1976): $W = k L^{2.62}$. Neither D_2 nor H, either singly or in combination with one another or with D_1 were significantly better in explaining variation in FWT than D_1 alone. We did not save the pupal cases from the eastern wild stock collection.

We offer the results from this study for use in converting existing measures of pupal fresh weight and case diameters to adult dry weights. Since there may not be a single equation applicable to all populations of the eastern spruce budworm for converting pupal metric variables into adult weights, we offer our results as a benchmark and a stimulus for wider testing of these relationships in different parts of the budworm range.

ACKNOWLEDGMENTS

The authors gratefully acknowledge the technical assistance provided by Ms. Anita Foss and Messrs G. W. Erickson, and T. J. Van't Hof. We also thank Dr. N. Lorimer and Ms. L.

THE GREAT LAKES ENTOMOLOGIST

187

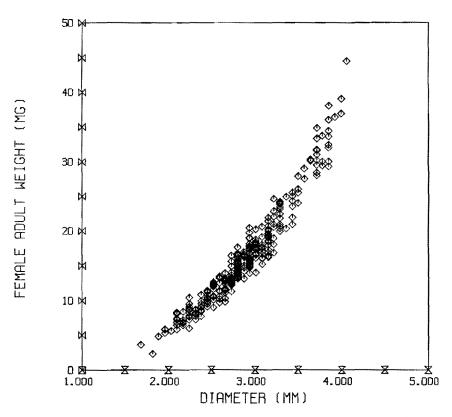


Fig. 2. Adult female spruce budworm dry weight (mg) plotted against dorsal diameter (mm) of the cast pupal case.

Bauer for the eastern wild budworm, and the Great Lakes Forest Research Centre for the lab stock budworm. This research was supported in part by the CANUSA-East Spruce Budworm Program, USDA Forest Service, 870 Reed Road, Broomall, PA.

LITERATURE CITED

Miller, C. A. 1957. A technique for estimating the fecundity of natural populations of the spruce budworm. Canadian J. Zool. 35:1-13. Rogers, L. E., W. T. Hinds, and R. L. Buschborn. 1976. A general weight vs. length

relationship for insects. Ann. Entomol. Soc. Amer. 69:387-389.

1982