Hindawi Journal of Environmental and Public Health Volume 2018, Article ID 5439079, 7 pages https://doi.org/10.1155/2018/5439079



# Research Article

# **Assessment of Self-Medication Practices and Its Associated Factors among Undergraduates of a Private University in Nigeria**

Deborah Tolulope Esan , Ayodeji Akinwande Fasoro , Opeoluwa Esther Odesanya, Theophilus Olaide Esan, Elizabeth Funmilayo Ojo, and Charles Oluwafemi Faeji

Correspondence should be addressed to Deborah Tolulope Esan; esandt@abuad.edu.ng

Received 15 August 2018; Revised 14 November 2018; Accepted 5 December 2018; Published 20 December 2018

Academic Editor: Giuseppe La Torre

Copyright © 2018 Deborah Tolulope Esan et al. This is an open access article distributed under the Creative Commons Attribution License, which permits unrestricted use, distribution, and reproduction in any medium, provided the original work is properly cited.

Background. Self-medication is the use of drugs to treat self-diagnosed disorders or symptoms or the intermittent or continued use of prescribed drug for chronic or recurrent disease or symptoms, and it is mostly common in developing countries. This study therefore assessed the practice of self-medication among undergraduate students of a private university in Nigeria. Methods. The study employed a descriptive cross-sectional design. A pretested questionnaire was self-administered to 384 undergraduate students of the university. Data were analysed and summarised using descriptive and inferential statistics such as chi-squared and Fisher's exact tests. Results. Overall, 297 (81.8%) undergraduate students practiced self-medication. About 71% of the students had used analgesic, antibiotics (10.5%), and antimalarial drugs (33%) without prescription within one month prior to the survey. The most commonly used drug for self-medication was paracetamol (75.1%). Furthermore, self-medication was found to be significantly associated with age (p = 0.021), gender (p < 0.001), college (p = 0.025), and year of study (p = 0.004). Some of the reasons why undergraduate students practiced self-medication were because of the unfriendly attitude of health care workers (27.7%), lack of time to go to school clinic (26.7%), school clinic is too far from hostel (15.3%), and drugs prescribed in the school clinic do not improve health condition (15.3%). Conclusion. Majority of the students attributed the practice of self-medication to unfriendly attitude of health care workers in the university clinic.

# 1. Introduction

Self-medication has been defined as the use of medication (modern and/or traditional) for self-treatment without consulting a physician either for diagnosis, prescription, or surveillance of treatment [1]. It involves obtaining medication without prescription and taking medicines on advice of and from friends and relatives. Self-medication is common in both developed and developing countries but higher in developing countries, due to wider increase of drug availability without prescription [2]. Self-medication increases the possibility of drug abuse [3] and

drug dependency. It also masks the signs and symptoms of underlying diseases, hence complicating the problem, creating drug resistance, and delaying diagnosis [4, 5]. Self-medication has been reported to be on the rise globally [6]. The World Health Organization (WHO) emphasized that self-medication must be correctly taught and controlled in other to avoid drug-related issues such as antimicrobial resistance which is now a current problem worldwide particularly in developing countries where antibiotics are often available without a prescription [6].

Many studies have revealed that young adults are more vulnerable to the practice of self-medication due to their

<sup>&</sup>lt;sup>1</sup>Department of Nursing, College of Medicine and Health Sciences, Afe Babalola University, Ado-Ekiti, Nigeria

<sup>&</sup>lt;sup>2</sup>Department of Public Health, College of Medicine and Health Sciences, Afe Babalola University, Ado-Ekiti, Nigeria

<sup>&</sup>lt;sup>3</sup>Depatment of E.N.T., Federal Teaching Hospital, Ido-Ekiti, Nigeria

<sup>&</sup>lt;sup>4</sup>Department of Medical Microbiology and Parasitology, College of Medicine and Health Sciences, Afe Babalola University, Ado-Ekiti, Nigeria

low perception of risk associated with the use of drugs, knowledge of drugs, easy access to Internet, wider media coverage on related health issues, ready access to drugs, level of education, and social status [7–9]. The practice of self-medication in general has been widely studied among populations of many countries in Africa, Asia, and Europe [7, 10, 11]. The sale of both over the counter (OTC) and prescription drugs by petty traders and roadside hawkers is very common in Nigeria [12]. In Nigeria, there are many unregistered patent medicine stores/pharmacies from which people purchase drugs from unknown sources [13]. Self-medication with both OTC and prescription drugs is very common in Nigeria. Previous studies have concentrated on general self-medication practices among the population [14] and health care workers [15]. This current study of self-medication practice among undergraduate students of a private university in Nigeria is very important as it seeks to provide insight into the health status of this educated group of individuals and with a clue to providing information regarding their state of health as well as OTC drug use. The understanding of selfmedication practice and the reasons for it will enable different interventional strategies. The aim of this study was to assess self-medication practices among undergraduate students of a private university in Nigeria. It also aimed at estimating the prevalence of self-medication in the study population.

#### 2. Methods

The study was conducted in all the five colleges of Afe Babalola University Ado-Ekiti (ABUAD), Ekiti State, Nigeria, from 13-30 June 2016. The university is a private university located in Ado-Ekiti, Ekiti State, Nigeria. This study employed a descriptive cross-sectional design, and undergraduate students were the study population. A sample size of 384 was calculated using Fisher's formula for a study using analytical study design with the level of confidence set at 95% and a precision of 0.05 [16]. The sample size was also adjusted for a 10% nonresponse. A multistage sampling procedure was employed to select respondents for this study. A cluster sampling was employed to select all the five colleges (Sciences, Law, Social and Management Sciences, Engineering, and Medicine and Health Sciences) in the first stage. A stratified random sampling was then used to select the departments to be sampled from a list of the departments in the five clusters (colleges). Nine departments were selected, and a proportionate allocation was done according to the size of each department. The multistage sampling method was employed to avoid selection bias. The course coordinators were approached to ascertain when the students will be in their respective lecture halls. The students were approached while in their lecture halls and recruited for the study. A total of 384 undergraduate students were sampled. The questionnaire was assessed for face and content validity by experts in the College of Medicine and Health Sciences of the University after it was pretested. The self-administered, semistructured, pretested questionnaires were printed on paper and were self-administered. The purpose of the study

was explained to the respondents and their verbal and written consent to participate in the study were sought and obtained before the questionnaires were administered. The confidentiality of the participants was guaranteed, and they were informed that the data will be analysed at a group level in order to de-identify participants. The questionnaire was in five sections: section A contained the sociodemographic characteristics of respondents; section B contained questions on self-medication with analgesics; section C contained questions on self-medication with antibiotics and/or antimalarial; section D contained questions on source of commonly used drugs for self-medication; and section E contained questions on factors that influence the practice of self-medication. The questions assessed the self-medication practices in the past one month in order to minimise recall bias. Self-medication was assessed by asking if the respondent ever used analgesics, antimalarial drugs, and/or antibiotics in the past one month without prescription. Any drug from other sources except from a doctor or the school clinic was classified as self-medication. Data were analysed using Statistical Package for Social Sciences (SPSS) version 20. Data were presented in frequencies, percentages, means, and standard deviation with the aid of charts and tables. Bivariate analysis was done using chi-squared and Fisher's exact tests. The level of significance was set at p value < 0.05. To carry out the study, ethical clearance was obtained from the Ethics and Research Committee of Afe Babalola University, Ado-Ekiti.

### 3. Results

The sociodemographic characteristics of the respondents show that majority (62.8%) were females, between ages 19–23 years (63.3%), Christians (90.6%), and Yoruba (45.2%) as shown in Table 1. Approximately, 82% of the respondents admitted to self-medication practice. About 11% and 71.1% have used antibiotics and analgesics, respectively, in the past one month. Cough was the most common condition (3.6%) needing antibiotic use in the study population (Table 2); others were sore throat (1.9%) and gastroenteritis (1.9%). Paracetamol (75.1%) and ibuprofen (12.6%) were the mostly used analgesics for self-medication (Figure 1) while tetracycline (34.2%), amoxicillin (28.9%), and metronidazole (18.4%) were the mostly used antibiotics by the respondents for self-medication (Figure 2).

Out of 120 undergraduate students that practice self-medication with antimalarial, 37% of the undergraduate students recently used artemether/lumefantrine, artesunate (21%) and sulfadoxine + pyrimethamine (16%) for malaria treatment without the doctor's prescription (Figure 3). Some of the reasons why undergraduate students practiced self-medication were because of the unfriendly attitude of health care workers (27.7%), lack of time to go to school clinic (26.7%), school clinic is too far from hostel (15.3%), and drugs prescribed in the school clinic do not improve health condition (15.3%) (Figure 4). Self-medication practices was found to be significantly associated with age (p = 0.021), gender (p < 0.001), college (p = 0.025), and year of study (p = 0.004) as seen in Table 3.

TABLE 1: Sociodemographic characteristics of respondents.

Gender       Male       135       37.2         Female       228       62.8         Age (years)       123       33.9         Less than 19       123       33.9         19-23       230       63.3         24-28       10       2.8         College       Engineering       63       17.4         Law       45       12.4         Medicine and health sciences       61       16.8         Sciences       51       14.0         Social and management sciences       143       39.4         Year of study       First       68       18.7         Second       103       28.4         Third       73       20.1         Fourth       103       28.4         Fifth       16       4.4         Religion       Christian       329       90.6         Muslim       31       8.6         Others       3       0.8         Ethnicity       Hausa       17       4.7         Igbo       82       22.6         Others       100       27.5         Yoruba       164       45.2	Characteristics	Frequency	Percentage	
Female       228       62.8         Age (years)       123       33.9         Less than 19       123       33.9         19-23       230       63.3         24-28       10       2.8         College       Engineering       63       17.4         Law       45       12.4         Medicine and health sciences       61       16.8         Sciences       51       14.0         Social and management sciences       143       39.4         Year of study       First       68       18.7         Second       103       28.4         Third       73       20.1         Fourth       103       28.4         Fifth       16       4.4         Religion       Christian       329       90.6         Muslim       31       8.6         Others       3       0.8         Ethnicity       Hausa       17       4.7         Igbo       82       22.6         Others       100       27.5	Gender			
Age (years)       123       33.9         19-23       230       63.3         24-28       10       2.8         College         Engineering       63       17.4         Law       45       12.4         Medicine and health sciences       61       16.8         Sciences       51       14.0         Social and management sciences       143       39.4         Year of study       First       68       18.7         Second       103       28.4         Third       73       20.1         Fourth       103       28.4         Fifth       16       4.4         Religion       Christian       329       90.6         Muslim       31       8.6         Others       3       0.8         Ethnicity       Hausa       17       4.7         Igbo       82       22.6         Others       100       27.5	Male	135	37.2	
Less than 19       123       33.9         19-23       230       63.3         24-28       10       2.8         College         Engineering       63       17.4         Law       45       12.4         Medicine and health sciences       61       16.8         Sciences       51       14.0         Social and management sciences       143       39.4         Year of study       First       68       18.7         Second       103       28.4         Third       73       20.1         Fourth       103       28.4         Fifth       16       4.4         Religion       Christian       329       90.6         Muslim       31       8.6         Others       3       0.8         Ethnicity       Hausa       17       4.7         Igbo       82       22.6         Others       100       27.5	Female	228	62.8	
19-23     230     63.3       24-28     10     2.8       College       Engineering     63     17.4       Law     45     12.4       Medicine and health sciences     61     16.8       Sciences     51     14.0       Social and management sciences     143     39.4       Year of study       First     68     18.7       Second     103     28.4       Third     73     20.1       Fourth     103     28.4       Fifth     16     4.4       Religion       Christian     329     90.6       Muslim     31     8.6       Others     3     0.8       Ethnicity       Hausa     17     4.7       Igbo     82     22.6       Others     100     27.5	Age (years)			
24-28       College       Engineering     63     17.4       Law     45     12.4       Medicine and health sciences     61     16.8       Sciences     51     14.0       Social and management sciences     143     39.4       Year of study       First     68     18.7       Second     103     28.4       Third     73     20.1       Fourth     103     28.4       Fifth     16     4.4       Religion     Christian     329     90.6       Muslim     31     8.6       Others     3     0.8       Ethnicity     Hausa     17     4.7       Igbo     82     22.6       Others     100     27.5	Less than 19	123	33.9	
College         Engineering         63         17.4           Law         45         12.4           Medicine and health sciences         61         16.8           Sciences         51         14.0           Social and management sciences         143         39.4           Year of study         First         68         18.7           Second         103         28.4           Third         73         20.1           Fourth         103         28.4           Fifth         16         4.4           Religion         Christian         329         90.6           Muslim         31         8.6           Others         3         0.8           Ethnicity         Hausa         17         4.7           Igbo         82         22.6           Others         100         27.5	19–23	230	63.3	
Engineering       63       17.4         Law       45       12.4         Medicine and health sciences       61       16.8         Sciences       51       14.0         Social and management sciences       143       39.4         Year of study       First       68       18.7         Second       103       28.4         Third       73       20.1         Fourth       103       28.4         Fifth       16       4.4         Religion       329       90.6         Muslim       31       8.6         Others       3       0.8         Ethnicity       Hausa       17       4.7         Igbo       82       22.6         Others       100       27.5	24–28	10	2.8	
Law       45       12.4         Medicine and health sciences       61       16.8         Sciences       51       14.0         Social and management sciences       143       39.4         Year of study       First       68       18.7         Second       103       28.4         Third       73       20.1         Fourth       103       28.4         Fifth       16       4.4         Religion       Christian       329       90.6         Muslim       31       8.6         Others       3       0.8         Ethnicity       Hausa       17       4.7         Igbo       82       22.6         Others       100       27.5	College			
Medicine and health sciences       61       16.8         Sciences       51       14.0         Social and management sciences       143       39.4         Year of study       First       68       18.7         Second       103       28.4         Third       73       20.1         Fourth       103       28.4         Fifth       16       4.4         Religion       Christian       329       90.6         Muslim       31       8.6         Others       3       0.8         Ethnicity       Hausa       17       4.7         Igbo       82       22.6         Others       100       27.5	Engineering	63	17.4	
Sciences       51       14.0         Social and management sciences       143       39.4         Year of study       First       68       18.7         Second       103       28.4         Third       73       20.1         Fourth       103       28.4         Fifth       16       4.4         Religion       Christian       329       90.6         Muslim       31       8.6         Others       3       0.8         Ethnicity         Hausa       17       4.7         Igbo       82       22.6         Others       100       27.5	Law	45	12.4	
Social and management sciences         143         39.4           Year of study         68         18.7           First         68         18.7           Second         103         28.4           Third         73         20.1           Fourth         103         28.4           Fifth         16         4.4           Religion         329         90.6           Muslim         31         8.6           Others         3         0.8           Ethnicity         Hausa         17         4.7           Igbo         82         22.6           Others         100         27.5	Medicine and health sciences	61	16.8	
Year of study       68       18.7         First       68       18.7         Second       103       28.4         Third       73       20.1         Fourth       103       28.4         Fifth       16       4.4         Religion       329       90.6         Muslim       31       8.6         Others       3       0.8         Ethnicity       Hausa       17       4.7         Igbo       82       22.6         Others       100       27.5	Sciences	51	14.0	
First       68       18.7         Second       103       28.4         Third       73       20.1         Fourth       103       28.4         Fifth       16       4.4         Religion       329       90.6         Muslim       31       8.6         Others       3       0.8         Ethnicity       Hausa       17       4.7         Igbo       82       22.6         Others       100       27.5	Social and management sciences	143	39.4	
Second         103         28.4           Third         73         20.1           Fourth         103         28.4           Fifth         16         4.4           Religion         329         90.6           Muslim         31         8.6           Others         3         0.8           Ethnicity         Hausa         17         4.7           Igbo         82         22.6           Others         100         27.5	Year of study			
Third 73 20.1 Fourth 103 28.4 Fifth 16 4.4  Religion Christian 329 90.6 Muslim 31 8.6 Others 3 0.8  Ethnicity Hausa 17 4.7 Igbo 82 22.6 Others 100 27.5	First	68	18.7	
Fourth         103         28.4           Fifth         16         4.4           Religion         329         90.6           Muslim         31         8.6           Others         3         0.8           Ethnicity         4.7         4.7           Igbo         82         22.6           Others         100         27.5	Second	103	28.4	
Fifth         16         4.4           Religion         329         90.6           Christian         31         8.6           Others         3         0.8           Ethnicity         4.7           Hausa         17         4.7           Igbo         82         22.6           Others         100         27.5	Third	73	20.1	
Religion       Christian     329     90.6       Muslim     31     8.6       Others     3     0.8       Ethnicity     31     4.7       Hausa     17     4.7       Igbo     82     22.6       Others     100     27.5	Fourth	103	28.4	
Christian     329     90.6       Muslim     31     8.6       Others     3     0.8       Ethnicity       Hausa     17     4.7       Igbo     82     22.6       Others     100     27.5	Fifth	16	4.4	
Muslim Others     31 8.6       Others     3 0.8       Ethnicity Hausa 17 4.7       Igbo 82 22.6       Others 100 27.5	Religion			
Others     3     0.8       Ethnicity     17     4.7       Hausa     17     4.7       Igbo     82     22.6       Others     100     27.5	Christian	329	90.6	
Ethnicity       Hausa     17     4.7       Igbo     82     22.6       Others     100     27.5	Muslim	31	8.6	
Hausa     17     4.7       Igbo     82     22.6       Others     100     27.5	Others	3	0.8	
Igbo 82 22.6 Others 100 27.5	Ethnicity			
Others 100 27.5	Hausa	17	4.7	
	Igbo	82	22.6	
Yoruba 164 45.2	Others	100	27.5	
	Yoruba	164	45.2	

#### 4. Discussion

A total of 363 valid responses were obtained, giving a response rate of 94.5%. This response rate was achieved probably due to the fact that the school being a private university disallows students from leaving the school premises until the end of the semester and occasionally when there is a religious holiday.

4.1. Prevalence of Self-Medication. The findings of this study showed that the prevalence of self-medication was 81.8% among the undergraduate students of this university. This prevalence is considerably high, however similar to 88% reported among students in Gujarat [17]; 87% and 88.2% among students in North India [18, 19] and 92% among students in South India [20]; 100% among students in Bangladesh [21]; 98% among students in Palestine [22]; 86.4% among students in Brazil [23]; and 91.4% in south-west Nigeria [24]. The prevalence reported in this study is higher than those reported in some other studies [25–28]. The differences could be as a result of the discipline of the students surveyed, country's drug laws, or the effectiveness of the drug regulating agencies of the countries where the studies were conducted. It is believed that students in medicine and other health sciences tend to self-medicate themselves than other students from other disciplines. This study also revealed that the prevalence of self-medication increased as the year of study increased. Similar result was reported among university students

TABLE 2: Use of antibiotics and analgesics among respondents.

	Frequency $(N = 363)$	Percentage
Use of antibiotics in the past one		_
month		
Yes	38	10.5
No	325	89.5
Source of supply of antibiotics		
Doctor	9	2.5
School clinic	12	3.3
Hostel	3	0.8
From home	9	2.5
Others	5	1.4
Missing data/not applicable	325	89.5
Conditions which antibiotics		
were used		
Sore throat	7	1.9
Bronchitis	5	1.4
Gastroenteritis	7	1.9
Urinary tract infection	4	1.1
Cough	13	3.6
Others	2	0.6
Missing data/not applicable	325	89.5
Use of analgesics in the past		
one month		
Yes	258	71.1
No	105	28.9
Conditions analgesic was used		
for (multiple answers allowed)		
Headache	167	46.0
Stomachache	26	7.2
Body pain	54	14.9
Muscle pain	15	4.1
Dysmenorrhoea	43	11.8
Fever	11	3.0
Cough/cold	11	3.0
Arthritis pain	4	1.1
Others	15	4.1
Missing data/not applicable	105	28.9

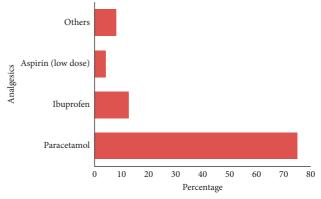


FIGURE 1: Commonly used analgesics for self-medication (n = 258).

in south-west Nigeria [24]. The College of Law reported the highest prevalence (91.1%) of self-medication, followed by College of Medicine and Health Sciences (85.2%). One would

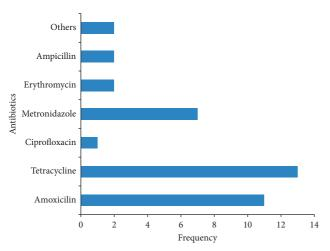


FIGURE 2: Antibiotic use for self-medication among respondents (n = 38).

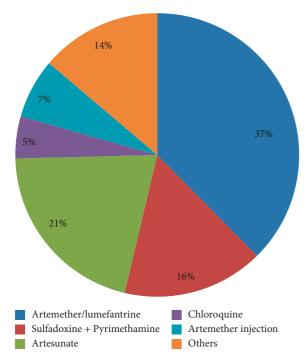


FIGURE 3: Commonly used antimalarial drugs for self-medication (n = 120).

have expected that students from the College of Medicine and Health Sciences would have taken the lead. This may be expected due to the fact that they are more knowledgeable about different ailments and drugs used in their treatments.

The practice of self-medication was higher among females (88.2%) than males (70.5%). This was found to be statistically significant (p < 0.001). This is similar to some other studies [17, 22, 24, 28], which identified female students as fundamental elements in the use of OTC drugs. In this study, as shown in Table 2, self-medication was found to be significantly associated with age (p = 0.021), gender (p < 0.001), college (p = 0.025), and year of study (p = 0.004).

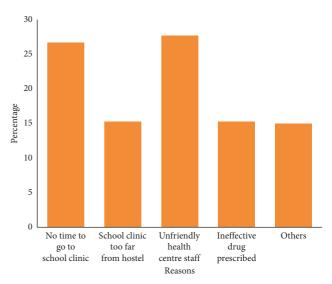


Figure 4: Reasons for practicing self-medication (n = 297).

4.2. Major Drugs Used for Self-Medication. Prior to the conduct of the study, more than half (71.1%) of the respondents had used analgesic without the doctor's prescription in the last one month. Paracetamol (75.1%) was the mostly used drug among the students. Similar reports were found out in other studies [22, 28]. This could be because many believed paracetamol to be a nontoxic drug that can be used at any time, irrespective of the dosage without having any side effect.

Tetracycline (34.2%), amoxicillin (28.9%), and metronidazole (18.4%) were the mostly used antibiotics. Other studies found out that ampicillin and amoxicillin were the mostly self-medicated drugs among students [17, 26, 27]. Seventeen (44.7%) out of the 38 users of antibiotics got the antibiotics from their hostels, home, and other sources. This is in contrast with many studies that reported the major sources to be from pharmacies, patent medicine stores, friends, and families [24, 25]. The findings of this study may simply be because there are no pharmacy stores in the university campus where students can purchase OTC drugs. The most common conditions for which antibiotics were used among the 38 respondents were cough (34.2%), sore throat (18.4%), and gastroenteritis (18.4%). Self-medication practices with antibiotics in some studies were mostly reported to be for urinary tract infection [24], sore throat [23, 24, 27], gastrointestinal ailments [20], and cough [17, 23, 28].

One third (33%) of the students reported using antimalarial drugs without prescription. Artemether/lumefantrine (37%), artesunate (21%), and sulfadoxine + pyrimethamine (16%) were the mostly used antimalarial drugs. Self-medicated antimalarial use was also reported to be prevalent in some studies among tertiary institution students [24, 25].

4.3. Factors Promoting Practice of Self-Medication. We found out that the most common factors that led to self-medication among students were attributed to unfriendly attitude

Table 3: Association between sociodemographic characteristics and self-medication practice.

		<u> </u>				
Sociodemographic characteristics	Self-medication		No self-medication		$\chi^2$ /Fisher's exact	p value
	n	%	n	%	, ,	_
Overall	297	81.8	66	18.2		
Gender						
Male	96	71.1	39	28.9	16.564	.0.001*
Female	201	88.2	27	11.8	16.564	<0.001*
Age (years)						
Less than 19	92	74.8	31	25.2	9.007	0.01.5*
19–23	198	86.1	32	13.9	8.007	0.015*
24–28	7	70.0	3	30.0		
Ethnicity						
Hausa	13	76.5	4	23.5	0.546	
Igbo	66	80.5	16	19.5		0.010
Others	83	83.0	17	17.0		0.910
Yoruba	135	82.3	29	17.7		
Religion						
Christianity	267	81.2	62	18.8		
Islam	28	90.3	3	9.7	2.386	0.283
Others	2	66.7	1	33.3		
Academic year						
First	53	77.9	15	22.1		
Second	74	71.8	29	28.2		
Third	62	84.9	11	15.1	15.503	0.004*
Fourth	92	89.3	11	10.7		
Fifth	16	100.0	0	0.0		
College						
Engineering	48	76.2	15	23.8		
Law	41	91.1	4	8.9		
Medicine and health sciences	52	85.2	9	14.8	11.153	0.025*
Sciences	0.35	68.6	16	31.4		
Social and management sciences	121	84.6	22	15.4		

<sup>\*</sup>Significant at p value <0.05.

of health care workers at the school clinic (27.7%), busy schedule of students that resulted into lack of time to visit the clinic (26.8%), distance of the school clinic to the hostel (15.3%), and perceived inefficacy of prescribed drug (15.3%). Various studies reported different reasons for engaging self-medication. These include knowledge about the disease/treatment [25], previous experience [25], availability of medications [19], mild diseases [18, 25], affordability [18, 19, 26], and to save time [18, 19, 26, 29]. These reasons however are subject to the environment and study populations where the studies were carried out.

#### 5. Conclusions

This study concluded that majority of the respondents practiced self-medication and this was majorly attributed to unfriendly attitude of health care workers in the university clinic. Commonly used drugs were paracetamol, artemether/lumefantrine, and tetracycline. Self-medication may not be harmful on its own, but it poses a great threat when OTC and prescription drugs become abused. Health education on self-medication should be introduced into the undergraduate curriculum so as to enlighten the students on the risks and benefits of self-medication. The

university should also create a friendly atmosphere in the university clinic so as to encourage the students to visit the clinic anytime they feel symptoms of any disease.

#### 6. Limitations

One of the limitations of this study was that the study employed a cross-sectional study design and as such causal relationships between variables cannot be established. Also, the analyses were based on self-report with the possibility of over and under reporting. The results of this study cannot be generalised to a larger population of university students in the state or the country.

#### **Abbreviations**

WHO: World Health Organization

OTC: Over the counter

ABUAD: Afe Babalola University, Ado-Ekiti SPSS: Statistical Package for Social Sciences.

# **Data Availability**

The data used to support the findings of this study are available from the corresponding author upon request.

# **Ethical Approval**

Ethical clearance was obtained from the Ethics and Research Committee of Afe Babalola University, Ado-Ekiti. Informed consent was obtained from all individual participants included in the study.

#### **Conflicts of Interest**

The authors hereby declare there are no conflicts of interest associated with this study or any of the procedures and materials used for the purpose of the study.

## **Authors' Contributions**

DTE, OEO, TOE, and EFO designed the study. DTE and OEO implemented the research. DTE, AAF, and COF analysed and interpreted the data. DTE, AAF, TOE, and EFO wrote the manuscript and arranged journal specification.

# Acknowledgments

We would like to appreciate all the students that participated in the research.

#### References

- [1] C. M. Hughes, J. C. McElnay, and G. F. Fleming, "Benefits and risks of self medication," *Drug Safety*, vol. 24, no. 14, pp. 1027–1037, 2001.
- [2] Z. Klemenc-Ketis, Z. Hladnik, and J. Kersnik, "Self-medication among healthcare and non-healthcare students at university of Ljubljana, Slovenia," *Medical Principles and Practice*, vol. 19, no. 5, pp. 395–401, 2010.
- [3] S. E. McCabe, C. J. Teter, and C. J. Boyd, "Illicit use of prescription pain medication among college students," *Drug and Alcohol Dependence*, vol. 77, no. 1, pp. 37–47, 2005.
- [4] H. Bauchner and P. H. Wise, "Antibiotics without prescription: "bacterial or medical resistance"?," *The Lancet*, vol. 355, no. 9214, pp. 1480–1484, 2000.
- [5] P. Calabresi and L. M. Cupini, "Medication-overuse headache: similarities with drug addiction," *Trends in Pharmacological Sciences*, vol. 26, no. 2, pp. 62–68, 2005.
- [6] World Health Organization, "The role of the pharmacist in self-care and self-medication," Report of the 4th WHO consultative group on the role of the pharmacist, World Health Organization, Hague, Netherlands, 1998, http://www.who.int/medicines/library/dap/whodap-98-13/who-dap-98-13.pdf.
- [7] M. A. Flaiti, K. A. Badi, W. O. Hakami, and S. A. Khan, "Evaluation of self-medication practices in acute diseases among university students in Oman," *Journal of Acute Disease*, vol. 3, no. 3, pp. 249–252, 2014.
- [8] M. Di Muzio, C. De Vito, D. Tartaglini, and P. Villari, "Knowledge, behaviours, training and attitudes of nurses during preparation and administration of intravenous medications in intensive care units (ICU). A multicenter Italian study," Applied Nursing Research, vol. 38, pp. 129–133, 2017.
- [9] E. D. Simone, D. Tartaglini, S. Fiorini, S. Petriglieri, C. Plocco, and M. D. Muzio, "Medication errors in intensive care units: nurses' training needs," *Emergency Nurse*, vol. 24, no. 4, pp. 24–29, 2016.

- [10] A. M. Yousef, A. G. Al-Bakri, Y. Bustanji, and M. Wazaify, "Self-medication patterns in Amman, Jordan," *Pharmacy World and Science*, vol. 30, no. 1, pp. 24–30, 2007.
- [11] A. I. Awad, I. B. Eltayeb, and P. A. Capps, "Self-medication practices in Khartoum state, Sudan," *European Journal of Clinical Pharmacology*, vol. 62, no. 4, pp. 317–324, 2006.
- [12] J. Adelusi-Adeluyi, "Drug distribution: challenges and effects on the Nigerian society," in *Proceedings of 73*" *Annual National Conference of the Pharmaceutical Society of Nigeria*, Abuja, Nigeria, November 2000.
- [13] W. O. Erhun and M. A. Adeola, "A study of the distribution of fake drugs in Ogun State Nigeria," *Nigerian Journal of Pharmaceutical Research*, vol. 26, no. 3/4, pp. 41–45, 1995.
- [14] A. Afolabi, "Factors influencing the pattern of self-medication in an adult Nigerian population," *Annals of African Medicine*, vol. 7, no. 3, pp. 120–127, 2008.
- [15] E. A. Bamgboye, O. E. Amoran, and O. B. Yusuf, "Self medication practices among workers in a tertiary hospital in Nigeria," *African Journal of Medicine and Medical Sciences*, vol. 35, no. 4, pp. 411–5, 2006.
- [16] L. A. Aday and L. J. Cornelius, Designing and Conducting Health Surveys: A Comprehensive Guide, Jossey-Bass, San Francisco, CA, USA, 3rd edition, 2006.
- [17] M. M. Pateh, U. Singh, C. Sapre, K. Salvi, A. Shah, and B. Vasoya, "Self-medication practices among college students: a cross sectional study in Gujarat," *National Journal of Medical Research*, vol. 3, no. 3, pp. 257–260, 2013.
- [18] R. K. Verma, L. Mohan, and M. Pandey, "Evaluation of self-medication among professional students in North India: proper statutory drug control must be implemented," *Asian Journal of Pharmaceutical and Clinical Research*, vol. 3, no. 1, pp. 60–64, 2010.
- [19] D. D. Goel, "Self-medication patterns among nursing students in North India," *IOSR Journal of Dental and Medical Sciences*, vol. 11, no. 4, pp. 14–17, 2013.
- [20] S. Badiger, R. Kundapur, A. Jain et al., "Self-medication patterns among medical students in South India," *Austral-asian Medical Journal*, vol. 5, no. 4, pp. 217–220, 2012.
- [21] N. Alam, N. Saffoon, and R. Uddin, "Self-medication among medical and pharmacy students in Bangladesh," BMC Research Notes, vol. 8, no. 1, p. 763, 2015.
- [22] A. F. Sawalha, "Assessment of self-medication practice among university students in Palestine: therapeutic and toxicity implications," *IUG Journal of Natural Studies*, vol. 15, no. 2, pp. 67–82, 2007.
- [23] M. G. Corrêa da Silva, M. C. F. Soares, and A. L. Muccillo-Baisch, "Self-medication in university students from the city of Rio Grande, Brazil," *BMC Public Health*, vol. 12, no. 1, p. 339, 2012.
- [24] K. P. Osemene and A. Lamikanra, "A study of the prevalence of self-medication practice among university students in southwestern Nigeria," *Tropical Journal of Pharmaceutical Research*, vol. 11, no. 4, pp. 683–689, 2012.
- [25] A. Auta, D. Shalkur, S. Omale, and A. H. Abiodun, "Medicine knowledge and self-medication practice among students," *African Journal of Pharmaceutical Research and Development*, vol. 4, no. 1, pp. 6–11, 2012.
- [26] E. Donkor, P. Tetteh-Quarcoo, P. Nartey, and I. Agyeman, "Self-medication practices with antibiotics among tertiary level students in Accra, Ghana: a cross-sectional study," *International Journal of Environmental Research and Public Health*, vol. 9, no. 10, pp. 3519–3529, 2012.
- [27] J. O. Fadare and I. Tamuno, "Antibiotic self-medication among university medical undergraduates in Northern

- Nigeria," Journal of Public Health and Epidemiology, vol. 3, no. 5, pp. 217–220, 2011.
- [28] G. B. Gutema, D. A. Gadisa, Z. A. Kidanemariam et al., "Self-medication practices among health sciences students: the case of Mekelle university," *Journal of Applied Pharmaceutical Science*, vol. 1, no. 10, pp. 183–189, 2011.
- [29] A. Pirzadeh and F. Mostafavi, "Self-medication among students in isfahan university of medical sciences based on health belief model," *Journal of Education and Health Promotion*, vol. 3, no. 1, p. 112, 2014.

















Submit your manuscripts at www.hindawi.com























