

Hotez, PJ; Diemert, D; Bacon, KM; Beaumier, C; Bethony, JM; Bottazzi, ME; Brooker, S; Couto, AR; Freire, MD; Homma, A; Lee, BY; Loukas, A; Loblack, M; Morel, CM; Oliveira, RC; Russell, PK (2013) The Human Hookworm Vaccine. Vaccine, 31. B227-B232. ISSN 0264-410X DOI: https://doi.org/10.1016/j.vaccine.2012.11.034

Downloaded from: http://researchonline.lshtm.ac.uk/989723/

DOI: 10.1016/j.vaccine.2012.11.034

Usage Guidelines

Please refer to usage guidelines at http://researchonline.lshtm.ac.uk/policies.html or alterna $tively\ contact\ research on line@lshtm.ac.uk.$

Available under license: http://creativecommons.org/licenses/by/2.5/



Contents lists available at SciVerse ScienceDirect

Vaccine

journal homepage: www.elsevier.com/locate/vaccine



Review

The Human Hookworm Vaccine

Peter J. Hotez^{a,b,c,d,*,1}, David Diemert^{a,b,e,1}, Kristina M. Bacon^f, Coreen Beaumier^{a,b,c,d}, Jeffrey M. Bethony^{a,b,e}, Maria Elena Bottazzi^{a,b,c,d}, Simon Brooker^g, Artur Roberto Couto^h, Marcos da Silva Freire^h, Akira Homma^h, Bruce Y. Lee^f, Alex Loukasⁱ, Marva Loblack^{a,b}, Carlos Medicis Morel^h, Rodrigo Correa Oliveira^j, Philip K. Russell^{a,b}

- ^a Sabin Vaccine Institute Product Development Partnership, Houston, TX, United States
- ^b Sabin Vaccine Institute Product Development Partnership, Washington, DC, United States
- Sabin Vaccine Institute and Texas Children's Hospital Center for Vaccine Development, National School of Tropical Medicine, Baylor College of Medicine, Houston, TX, United States
- ^d Department of Pediatrics and Molecular Virology and Microbiology, National School of Tropical Medicine, Baylor College of Medicine, Houston, TX, United States
- e Department of Microbiology, Immunology, and Tropical Medicine, George Washington University School of Medicine and Health Sciences, Washington, DC, United States
- Public Health Computational and Operations Research (PHICOR), University of Pittsburgh School of Medicine, Pittsburgh, PA, United States
- g Faculty of Infectious and Tropical Disease, London School of Hygiene and Tropical Medicine, UK
- ^h Oswaldo Cruz Foundation (FIOCRUZ), Rio de Janeiro, Brazil
- ⁱ Queensland Tropical Health Alliance, James Cook University, Cairns, Australia
- ^j Oswaldo Cruz Foundation (FIOCRUZ) René Rachou Research Centre, Belo Horizonte, Brazil

ARTICLE INFO

Article history:

Received 27 August 2012 Received in revised form 17 October 2012 Accepted 9 November 2012

Keywords: Hookworm Helminth Na-GST-1 Na-APR-1

Anemia

ABSTRACT

Hookworm infection is one of the world's most common neglected tropical diseases and a leading cause of iron deficiency anemia in low- and middle-income countries. A Human Hookworm Vaccine is currently being developed by the Sabin Vaccine Institute and is in phase 1 clinical testing. The candidate vaccine is comprised of two recombinant antigens known as Na-GST-1 and Na-APR-1, each of which is an important parasite enzyme required for hookworms to successfully utilize host blood as a source of energy. The recombinant proteins are formulated on Alhydrogel® and are being tested in combination with a synthetic Toll-like receptor 4 agonist. The aim of the vaccine is to induce anti-enzyme antibodies that will reduce both host blood loss and the number of hookworms attached to the gut. Transfer of the manufacturing technology to the Oswaldo Cruz Foundation (FIOCRUZ)/Bio-Manguinhos (a Brazilian public sector developing country vaccine manufacturer) is planned, with a clinical development plan that could lead to registration of the vaccine in Brazil. The vaccine would also need to be introduced in the poorest regions of Africa and Asia, where hookworm infection is highly endemic. Ultimately, the vaccine could become an essential tool for achieving hookworm control and elimination, a key target in the 2012 London Declaration on Neglected Tropical Diseases.

© 2012 Elsevier Ltd. Open access under CC BY license.

Contents

1.	Background	B228
2.	Main barriers and challenges	B228
	2.1. Scientific challenges	
	2.2. Programmatic challenges	. B229
	2.3. Commercial challenges	
3.	Future perspectives and concrete actions	B231
4.	Conclusions and lessons learned	B231
	Acknowledgements	B232
	Conflict of interest statement	B232
	References	

^{*} Corresponding author at: Tel.: +1 7137981199. E-mail address: hotez@bcm.edu (P.I. Hotez).

¹ These authors contributed equally to the manuscript.

1. Background

Hookworm infection is a leading cause of iron-deficiency anemia in rural areas of the world's poorest countries [1]. An estimated 700 million people chronically harbor hookworms in their intestines—most of these people survive on less than \$1–2 per day, a benchmark threshold for defining global poverty [1,2]. Indeed, hookworm infection is considered to be among the two most common chronic infections of the "bottom billion" and based on disability-adjusted life years (DALYs) lost, it is the most important neglected tropical disease (NTD) and the second most important parasitic infection (after malaria) [2,3].

Hookworms can live for years in the human intestine where they feed on host blood. Most of the morbidity is due to chronic blood loss that results in iron-deficiency anemia and hypoalbuminemia [1]. Recent evidence points to hookworm infection emerging as an important global threat to maternal-child health. Both children and pregnant women are especially vulnerable because of their higher iron demands and lower baseline iron reserves [4,5]. Children with moderate and heavy hookworm infections develop growth stunting and intellectual, cognitive, and educational deficits [4]. As they become adults entering the workforce, individuals with chronic hookworm infection experience substantial reductions in wage-earning potential [6]. Moreover between one-quarter and one-third of pregnant women in Africa are infected with hookworms, which can result in severe anemia, increased maternal morbidity and mortality, and fetal loss or prematurity [5]. Thus, hookworm infection is a major impediment to achieving Millennium Development Goals (MDGs) and targets for ameliorating poverty and improving maternal and child health [4].

Adding to the disease burden resulting from hookworm infection is the observation made in sub-Saharan Africa that there is extensive geographic overlap with malaria, and hookworm-malaria co-infections are widespread [7]. The effect of concurrent hookworm and malaria infections on the severity of anemia has been shown to be additive or synergistic, and malaria infections on the incidence of anemia have been shown to be synergistic and increase the risk of severe and profound anemia [8].

A Human Hookworm Vaccine is being developed by the product development partnership (PDP) of the Sabin Vaccine Institute [9,10]. The vaccine is being designed to target *Necator americanus*, the hookworm species responsible for approximately three-quarters or more of all human hookworm infections [11]. The eventual goal is to license a vaccine that contains two recombinant hookworm antigens, *Na*-GST-1 and *Na*-APR-1, which are formulated on an aluminum hydroxide adjuvant (Alhydrogel®). Clinical testing will evaluate whether an additional adjuvant, an aqueous formulation of a synthetic Toll-like receptor 4 (TLR 4) agonist (glucopyranosyl lipid A [GLA-AF]), will be required to achieve acceptable immunogenicity [9].

Na-GST-1 is a 24 kDa recombinant N. americanus glutathione-S-transferase expressed in yeast (Pichia pastoris) [12,13], while Na-APR-1 is a 45 kDa recombinant N. americanus aspartic protease expressed in tobacco plants. For safety and stability reasons, Na-APR-1 was modified through site-directed mutagenesis to produce a recombinant protein devoid of proteolytic activity [14,15]. Preclinical proof-of-concept that both recombinant Na-GST-1 and Na-APR-1 can induce protective efficacy has been demonstrated though challenge studies conducted in laboratory animals (reviewed in [9]).

Na-GST-1 has been manufactured at pilot scale according to current Good Manufacturing Practices (cGMP). Following regulatory submissions in the United States and Brazil, Na-GST-1 is currently

- in phase 1 clinical trials in healthy adult volunteers in the United States and Brazil.
- Na-APR-1 has also undergone cGMP manufacture at pilot scale.
 An investigational new drug (IND) filing for this antigen formulated on Alhydrogel[®] will be submitted to the United States Food and Drug Administration and the Brazilian regulatory agency (the Agencia Nacional de Vigilância em Saúde) in late 2012 or 2013.

Following phase 1 testing of each hookworm vaccine candidate antigen in adults and children, they will be combined into a single product, assuming that both have been shown to be safe and immunogenic. This co-formulated product will be tested in phase 2b and 3 studies in hookworm-endemic regions of Brazil and likely sub-Saharan Africa to evaluate its efficacy in preventing moderate and heavy infections and the resulting intestinal blood loss and anemia. In addition, early in clinical development a proof-of-concept challenge trial is being considered in hookworm-naïve adult volunteers who are vaccinated and then challenged with infective N. americanus larvae. Previous studies of experimental hookworm infection have demonstrated that it is feasible, safe, and reasonably well tolerated (depending on the dose of infectious larvae) [16–18]. This vaccination-challenge trial would be conducted after the initial phase 1 trials of each recombinant antigen in adults to provide an early indication of their potential efficacy.

The target product profile of the Human Hookworm Vaccine includes the following important features [9]:

- 1. The vaccine is intended for children under the age of 10 years who are at risk for acquiring moderate and heavy hookworm infections in endemic areas of developing countries.
- 2. The vaccine will be administered by intramuscular injection up to two doses and will require storage between 2 °C and 8 °C.
- 3. The vaccine can be administered concurrently with other child-hood vaccines such as the measles vaccine.
- 4. Vaccine efficacy of at least 80% in preventing moderate and heavy hookworm infections caused by *N. americanus*.

Widespread use of an effective Human Hookworm Vaccine would significantly improve global public health and as outlined below could also become a critical technology for the eventual elimination of hookworm infection in low- and middle-income countries. Such a vaccine has been described as an 'antipoverty vaccine' because of its potential to improve the economic development of affected populations in addition to its positive impact on health [10]. In addition, due to the synergistic effect of concurrent infection with malaria and hookworm on incidence of anemia, using the vaccine in sub-Saharan Africa could potentially also reduce the burden of disease due to *Plasmodium falciparum*.

2. Main barriers and challenges

Licensure and global access to the Human Hookworm Vaccine will face significant scientific, programmatic, and commercial challenges, as described below.

2.1. Scientific challenges

Currently there are no licensed anthelminthic vaccines for humans. Two experimental schistosomiasis vaccines are undergoing early stage clinical testing in Brazil and sub-Saharan Africa [19,20], while the Human Hookworm Vaccine is the only vaccine in clinical development for hookworm infection. Hookworms are complex multicellular parasites, so that producing an efficacious vaccine against this helminth is in some respects an even more formidable challenge than producing vaccines against

unicellular parasites such as those that cause malaria and other protozoan infections. The feasibility of producing an efficacious vaccine against hookworm has been reviewed previously and is based on past successes in developing an effective irradiated larval canine hookworm vaccine and in demonstrating the efficacy of recombinant protein vaccines in laboratory animal-challenge studies [9,21].

The major scientific hurdles in developing a hookworm vaccine for humans can be summarized as follows, and have been reviewed previously in Refs. [9,21]:

- 1. Achieving the target product profile for the Human Hookworm Vaccine will require that the vaccine induces high levels of antigen-specific antibodies. These antibodies will target two key parasite enzymes involved in both hemoglobin digestion and maturation of hookworm larvae into adult worms that are attached to the host intestine. Na-GST-1 is a heme-binding protein that is thought to be involved in detoxification of free heme by the parasite, whereas Na-APR-1 is a hemoglobinase required for hemoglobin digestion (reviewed in [9]). In laboratory animals, antibodies induced against these two enzymes result in diminished host intestinal blood loss and prevention of anemia following challenge infection (reviewed in [9]). However, the level of anti-enzyme antibodies required to achieve sufficient neutralization that will prevent establishment of infection has not yet been determined (i.e., an antibody-based correlate of protection has not been derived). Additionally, it is not yet known whether Alhydrogel® and GLA-AF will be adequate as adjuvants for promoting the production of the desired amounts of antienzyme antibodies
- 2. *N. americanus* induces robust but mostly ineffective immune responses in the human host. Moreover, *N. americanus* hookworms have evolved to strongly immunomodulate and down-regulate the host immune response to enable parasite survival in the host for months or even years [22]. In the absence of protective immunity during natural infection, we have few clear leads to best direct the human immune system to reduce the number of hookworms in the gut and thereby reduce host blood loss.
- 3. To compound the problem outlined above, hookworm infection steers the immune response to parasites antigens (and possibly bystander antigens) toward strong Th2 responses, associated with increased levels of total and specific IgE antibodies [22–25]. This tendency to induce IgE to hookworm antigens has been shown to be especially true for those expressed by infective larvae after they penetrate the host skin, such as *Na*-ASP-2 [23]. Such antigens have been found to be unsuitable for clinical development, since when used as vaccine components they can induce immediate-type allergic reactions in previously exposed individuals [23]. As a result of this safety concern with larval antigens, PDP efforts are instead now focused on developing adult hookworm antigens, as described above [9].
- 4. Neither recombinant hookworm antigen induces sterilizing immunity in laboratory animals, nor is it expected that a hookworm vaccine will induce sterilizing immunity in humans. Instead it is anticipated that the Human Hookworm Vaccine will result in substantial reductions both in the number of hookworms and in the amount of hookworm-induced intestinal blood loss. Thus, the vaccine will prevent anemia and disease-producing moderate and heavy hookworm infections, but not necessarily subclinical light hookworm infections (as determined on the basis of quantitative fecal egg counts).
- 5. The minimally acceptable duration of protection for the Human Hookworm Vaccine has not been established. A recent analysis indicates that the vaccine must sustain protective immunity for at least 5 years to be cost-effective (see below).

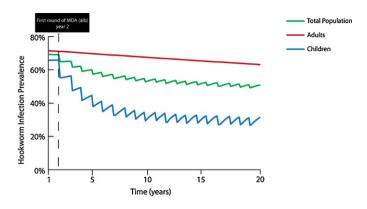
2.2. Programmatic challenges

A key programmatic challenge to operationalizing an eventual licensed Human Hookworm Vaccine is to successfully incorporate it into existing control programs. Currently there are two products already in use, namely two anthelminthic drugs of the benzimidazole class (i.e., albendazole and mebendazole). In hookworm-endemic regions, each drug is currently being deployed in programs of regular 'deworming' or mass drug administration (MDA) in order to reduce the burden of hookworm and other soiltransmitted helminth infections such as ascariasis and trichuriasis. A 2001 World Health Assembly resolution called for the expansion of these deworming programs in order to reach annually (or twice or three-times annually in areas of high transmission) most or all of the world's school-aged children at risk for acquiring soiltransmitted helminth infections [26]. Today, these two drugs are largely being donated by GlaxoSmithKline and Johnson & Johnson for albendazole and mebendazole, respectively [26].

In sub-Saharan Africa and elsewhere in developing countries, hookworm infection is co-endemic not only with other soil-transmitted helminth infections, but also with several other NTDs, including schistosomiasis, lymphatic filariasis, onchocerciasis, and trachoma [4,27]. The January 2012 London Declaration on the NTDs emphasized the importance of targeting hookworm through increased control efforts, integrated with the control or elimination of several other NTDs [28]. The major emphasis of such efforts is based on MDA using a so-called "rapid impact package" of medicines donated by the pharmaceutical companies, which includes either albendazole or mebendazole, but also ivermectin, praziquantel, and azithromycin [4,26,27].

Whereas MDA for NTDs such as lymphatic filariasis, onchocerciasis, and trachoma has been shown to result in the elimination of these diseases in more than two dozen countries, to date it has not resulted in the elimination of hookworm or the other soil-transmitted helminths [29]. The reasons for this failure are several:

- 1. According to a recent systematic review, mebendazole cures on average only 15% of hookworm infections, although reported egg count reduction rates (a surrogate measure of reduction in worm burden) are quite variable, ranging from 0% to as high as 68% for *N. americanus* infection, and 98% reduction for mixed *N. americanus* and *Ancylostoma duodenale* hookworm infections [30]. Similarly, mebendazole has not been shown to improve anemia prevalence when used as part of MDA [5]. The reasons for such drug failures are unclear, but the observation that repeated use of mebendazole in the same geographic area is associated with diminishing efficacy [31] has led some investigators to suggest the possibility of emerging drug resistance, although whether resistance has actually occurred is considered controversial and is as yet unproven [9].
- 2. Albendazole currently has a higher reported rate of cure for hookworm [30], but drug failure has also been reported [32] and in some areas of Africa post-treatment reinfection can occur in less than a year [33]. Rapid post-treatment reinfection in areas of high transmission should prompt twice or thrice annual treatment as recommended by the WHO [34]. However, such frequent deworming is often considered impractical or not feasible for logistical and cost reasons.
- 3. Deworming is carried out primarily in school-aged or preschool children. Whereas for ascariasis and trichuriasis the highest intensity (worm burden) infections occur in children, for hookworm infection it is typically the adults (including pregnant women) who have the highest worm burdens [35]. Therefore, whereas frequent and periodic deworming has been shown to interrupt transmission of *Ascaris lumbricoides* in endemic



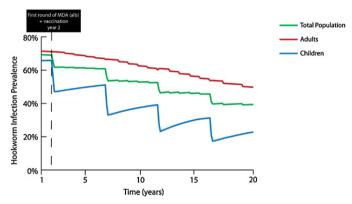


Fig. 1. Benefit of adding an effective Human Hookworm Vaccine to Mass Drug Administration (MDA) in order to achieve hookworm elimination, using an economic dynamic transmission compartment model with compartments representing human and free-living hookworm populations. In this scenario, albendazole is administered annually to 75% of children ages 1–14 and the MDA+vaccination (2 doses) is administered to the same group once every 5 years (assuming a 5-year duration of vaccine protection). Albendazole cure rate = 78.4%; vaccine efficacy = 70%; mean baseline worm burden = 30 (adults), 15 (children). Top: MDA alone. Bottom: MDA+vaccination.

communities [36], hookworm transmission would be expected to continue unabated if only children are targeted with MDA. Such observations point to the need for universal coverage, i.e., deworming of children and adults, if hookworm elimination was to be targeted through use of MDA alone.

Global concerns about the effectiveness and/or sustainability of MDA for control of hookworm have prompted international efforts to develop and test technologies, which could complement deworming and possibly lead to the eventual elimination of hookworm infection as a cost-effective public health control measure.

An independent modeling exercise has concluded that compared with regular MDA, an effective hookworm vaccine would be cost-effective (in many cases, highly cost-effective or even costsaving, that is 'economically dominant') across a large number of scenarios of vaccine cost and prevalence of infection [37 and unpublished results]. In this analysis, when combined with MDA a hookworm vaccine led to cost savings and improved health compared to MDA alone for both school-aged children and nonpregnant women of reproductive age as long as the vaccine was at least 30% effective in preventing infection, 40% effective in reducing egg production, and cost less than \$100 per fully vaccinated individual [37]. Additional analyses have indicated that a vaccine that induces protection of at least 5 years' duration could lead to the interruption of hookworm transmission and reduce the burden of disease among both children and adults [unpublished results] (Fig. 1), which is a necessary requirement for the

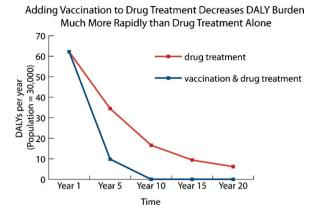


Fig. 2. Benefit of an effective Human Hookworm Vaccine in reducing disease burden, as measured by disability adjusted life years (DALYs), relative to MDA alone. Only disability resulting from anemia is included in this analysis. Albendazole cure rate = 78.4%; vaccine efficacy = 70%; mean baseline worm burden = 30 (adults), 15 (children).

elimination of hookworm in endemic areas [29]. These scenarios include the possibility of vaccinating children following administration of an anthelminthic ('vaccine-linked chemotherapy'), which would result in a significantly enhanced and more rapid reduction in disease burden (as measured by DALYs) relative to MDA alone [unpublished results] (Fig. 2).

Since it is impossible to predict if pre-vaccination administration of an anthelminthic or continued exposure following vaccination will have an effect (either positive or negative) on vaccine-induced immunity, the effect of these two potential modifiers was assumed to be neutral in the modeling exercises mentioned above. Questions such as these will be investigated during clinical trials of the vaccine. In addition, since the number of vaccine doses that will be needed to induce protective immunity in a vaccinated individual is currently unknown, it has been assumed to be two for the purposes of planning and modeling.

Despite the assumed economic dominance of the Human Hookworm Vaccine, its comparative cost effectiveness relative to deworming, and the vaccine's potential for interrupting transmission and effecting elimination, the idea of a vaccine-centered approach to hookworm control has not been widely discussed or debated by the global public health community. There are several possible reasons for this, including:

- The public health community committed to the control and elimination of the NTDs is comprised predominantly of experts in MDA. Because no NTD vaccines have yet been licensed there is little or no familiarity with how such products might be incorporated into existing control programs.
- 2. Current public health efforts have focused on the concept of *control* of soil-transmitted helminths rather than their elimination [28,29]. As outlined above a full consideration of helminth transmission dynamics strongly suggests that MDA is not sufficient and that a vaccine will be required to eliminate hookworm [29], although MDA may be sufficient to eliminate ascariasis and trichuriasis [36].
- 3. Anthelminthic vaccines are still in early stages of clinical development and are several years from being licensed.

These perceptions and attitudes represent barriers to the widespread introduction and uptake of a newly licensed vaccine for hookworm. To counter these barriers, a demand forecast for the Human Hookworm Vaccine is now being conducted under the auspices of the Bill & Melinda Gates Foundation, which will assess the potential end-users of the vaccine and help the Sabin

Vaccine Institute to develop a roadmap to eventual global use of the vaccine in endemic regions.

2.3. Commercial challenges

Similar to other major NTDs, hookworm infection occurs almost exclusively among the poorest people living in low- and middleincome countries [3]. Given that almost three-quarters of a billion people are currently infected with hookworm, the potential market for a Human Hookworm Vaccine is vast. However, there is little if any commercial potential for such a product given that it would be used exclusively for the benefit of the world's poorest. This lack of financial incentive contrasts with that of vaccines for HIV/AIDS or tuberculosis, which is endemic not only in developing countries but also in North America, Europe, and in some of the wealthier Asian nations. To overcome this commercial barrier to development and eventual use of a licensed hookworm vaccine, the Sabin Vaccine Institute is partnering with public sector vaccine manufacturers in so-called innovative developing countries (IDCs) such as Brazil and Mexico [38]. These organizations belong to the Developing Country Vaccine Manufacturers Network (DCVMN), which shares information about best practices for manufacture, regulatory affairs, and vaccine introduction [39].

For the Human Hookworm Vaccine, the Sabin Vaccine Institute is collaborating with the Oswaldo Cruz Foundation (FIOCRUZ) for both clinical testing and industrial-scale manufacture [10]. To improve and scale up the processes for producing vaccine supplies suitable for phase 2 and phase 3 clinical trials, and ultimately for the industrial-scale manufacture of the vaccine, efforts have been initiated to transfer the manufacturing technology for both Na-GST-1 and Na-APR-1 to FIOCRUZ, specifically with its vaccine production division known as Bio-Manguinhos. Ultimately, FIOCRUZ/Bio-Manguinhos will be a major global producer of the Human Hookworm Vaccine, using an unrestricted license from the Sabin Vaccine Institute. Preliminary estimates indicate that a vaccine consisting of the two recombinant proteins (manufactured using the current methodologies) and adjuvanted with Alhydrogel® could be produced for less than \$1 per dose. The current regulatory strategy is to pursue registration in Brazil in parallel with an application to the WHO for pregualification of the Brazilian-produced product, with distribution of vaccine to endemic countries worldwide through international procurement agencies such as UNICEF and the Pan-American Health Organization's Revolving Fund.

3. Future perspectives and concrete actions

Several concrete actions will be taken in the coming years to advance the development of the Human Hookworm Vaccine, which if successful will ultimately lead to the vaccine's licensure by 2020:

- 1. Clinical development. Following phase 1 studies of each of the recombinant antigens that will be included in the bivalent vaccine, they will be tested in combination for their ability to prevent infection and intestinal blood loss. Such studies will be conducted in children through a "proof-of-concept" phase 2b study in Brazil in collaboration with the Rene Rachou Research Center in Minas Gerais State (a member institute of the FIOCRUZ network). In addition, the Sabin Vaccine Institute is developing plans to provide an early assessment of efficacy by vaccinating adult volunteers in the United States and challenging them with N. americanus infectious larvae.
- 2. *Product development.* In parallel, the Sabin Vaccine Institute has initiated technology transfer to FIOCRUZ/Bio-Manguinhos in order to produce vaccine supplies for phase 2 and phase 3

- testing. Goals of the manufacturing technology transfer include improvement of protein expression yields for both *Na*-GST-1 and *Na*-APR-1, and to manufacture a co-formulated product containing both antigens.
- Regulatory strategy. The Sabin Vaccine Institute, in partnership with FIOCRUZ, intends to first register the vaccine in Brazil while in parallel applying to the WHO for prequalification. However, other options for regulatory approval are also under consideration.
- 4. Demand forecasting. This exercise will be extremely important in providing justification for continued vaccine development and will be essential to developing a roadmap to vaccine introduction and uptake in Brazil and elsewhere in Latin America, as well as in areas of high hookworm transmission in Africa and Asia. A critical component of demand forecasting will require detailed estimates of the costs for manufacturing and distributing the vaccine.

4. Conclusions and lessons learned

Hookworm infection is one of the most common infections of the world's poorest people. The Human Hookworm Vaccine is a key technology for the Global Vaccine Action Plan and the Decade of Vaccines and an essential tool for achieving the MDGs, especially those linked to maternal and child health. Product and clinical development plans, as well as regulatory and global access strategies, are in place for this vaccine, with the recognition that development and vaccine introduction face important scientific, programmatic, and commercial challenges as outlined above.

Among the lessons learned over the last decade of international cooperation between the Sabin Vaccine Institute and FIOCRUZ are:

- The importance of a strong evidence base to guide and justify vaccine development. The scientists associated with the Sabin Vaccine Institute have published more than 100 papers on hookworm vaccine development in the peer-reviewed biomedical literature.
- 2. Frequent scientific exchanges and tight project and program management are important to ensure success in technology transfer from the Sabin Vaccine Institute product development laboratories to cGMP manufacturers (especially in IDC nations), as are regular program reviews to assess the feasibility, integrity and reproducibility of the manufacturing processes.
- 3. Developing a regulatory strategy and clinical development plans in collaboration with regulatory agencies in the United States and Brazil is critical to maintaining timelines and ultimately licensing a vaccine.
- 4. The importance of advocacy to make the public health and scientific community aware of the enormous threat of hookworm infection to the health of at-risk children and pregnant women living in low- and middle-income countries, together with a program of education to inform the global public health community about the limitations of MDA as a single-dimension strategy for the control and eventual elimination of hookworm infection.

In summary, the Human Hookworm Vaccine is an important new technology and one that has the potential to significantly reduce the prevalence and burden of iron-deficiency anemia in low- and middle-income countries, to help achieve MDG targets related to maternal and child health, and to help reduce poverty in the poorest regions of Africa, Asia, and Latin America. The Human Hookworm Vaccine Initiative will also prove instructive for existing and new potential vaccine development initiatives targeting neglected tropical diseases.

Acknowledgements

We acknowledge the financial support of the Bill & Melinda Gates Foundation, the Dutch Ministry of Foreign Affairs, and the Brazilian Ministry of Health.

Conflict of interest statement

All authors serve in various roles in the product development partnership described in the manuscript and are involved in different aspects of the development of a vaccine against hookworm as described. Several of the authors are inventors on patents related to the different hookworm vaccine antigens.

References

- Hotez PJ, Brooker S, Bethony JM, Bottazzi ME, Loukas A, Xiao S. Hookworm infection. N Engl J Med 2004;351:799–807.
- [2] Hotez PJ, Fenwick A, Savioli L, Molyneux DH. Rescuing the bottom billion through control of neglected tropical diseases. Lancet 2009;373:1570–5.
- [3] Hotez PJ, Molyneux DH, Fenwick A, Ottesen E, Ehrlich Sachs S, Sachs JD. Incorporating a rapid-impact package for neglected tropical diseases with programs for HIV/AIDS. Tuberculosis, and malaria. PLoS Med 2006:4:e277.
- [4] Smith JL, Brooker S. Impact of hookworm infection and deworming on anaemia in non-pregnant populations: a systematic review. Trop Med Int Health 2010:15:776–95.
- [5] Brooker S, Hotez PJ, Bundy DA. Hookworm-related anaemia among pregnant women: a systematic analysis. PLoS Negl Trop Dis 2008;2:e291.
- [6] Bleakley H. Disease and development: evidence from hookworm eradication in the American South. QJ Econ 2007;122:73–117.
- [7] Brooker S, Clements AC, Hotez PJ, Hay SI, Tatem AJ, Bundy DA, et al. The co-distribution of *Plasmodium falciparum* and hookworm among African schoolchildren. Malaria J 2006;5:99.
- [8] Brooker S, Akhwale W, Pullan R, Estambale B, Clarke SE, Snow RW, et al. Epidemiology of plasmodium-helminth co-infection in Africa: population at risk, potential impact on anemia, and prospects for combining control. Am J Trop Med Hyg 2007;77(6 Suppl.):88–98.
- [9] Hotez PJ, Bethony JM, Diemert DJ, Pearson M, Loukas A. Developing vaccines to combat hookworm infection and intestinal schistosomiasis. Nat Rev Microbiol 2010;8:814–26.
- [10] Hotez P. A handful of 'antipoverty' vaccines exist for neglected diseases, but the world's poorest billion people need more. Health Aff (Millwood) 2011;30:1080-7.
- [11] Stoll NR. This wormy world. J Parasitol 1947;33:1-18.
- [12] Goud GN, Deumic V, Gupta R, Brelsford J, Zhan B, Gillespie P, et al. Expression, purification, and molecular analysis of the *Necator americanus* glutathione S-transferase 1 (*Na*-GST-1): a production process developed for a lead candidate recombinant hookworm vaccine antigen. Protein Exp Purif 2012;83:145–51.
- [13] Plieskatt J, Rezende W, Olsen C, Trefethen J, Joshi SB, Middaugh CR, et al. Advances in vaccines against neglected tropical diseases: enhancing physical stability of a recombinant hookworm vaccine through biophysical and formulation studies. Hum Vaccine Immunother 2012;8 [Epub ahead of print].
- [14] Pearson MS, Pickering DA, Tribolet L, Cooper L, Mulvenna J, Oliveira LM, et al. Neutralizing antibodies to the hookworm hemoglobinase Na-APR-1: implications for a multivalent vaccine against hookworm infection and schistosomiasis. J Infect Dis 2010;201:1561–9.
- [15] Pearson MS, Bethony JM, Pickering DA, de Oliveria LM, Jariwala A, Santiago H, et al. An enzymatically inactivated hemoglobinase from *Necator americanus* induces neutralizing antibodies against multiple hookworm species and protects dogs against heterologous hookworm infection. FASEB J 2009;23:3007–19.
- [16] Blount D, Hooi D, Feary J, Venn A, Telford G, Brown A, et al. Immunologic profiles of persons recruited for a randomized, placebo-controlled clinical trial of hookworm infection. Am J Trop Med Hyg 2009;81:911–6.

- [17] Feary JR, Venn AJ, Mortimer K, Brown AP, Hooi D, Falcone FH, et al. Experimental hookworm infection: a randomized placebo-controlled trial in asthma. Clin Exp Allergy 2010;40:299–306.
- [18] Gaze S, McSorley HJ, Daveson J, Jones D, Bethony JM, Oliveira LM, et al. Characterising the mucosal and systemic immune responses to experimental human hookworm infection. PLoS Pathog 2012;8:e1002520.
- [19] Tendler M, Simpson AJ. The biotechnology-value chain: development of Sm14 as a schistosomiasis vaccine. Acta Trop 2008;108:263–6.
- [20] Riveau G, Deplanque D, Remoue F, Schacht AM, Vodougnon H, Capron M, et al. Safety and immunogenicity of rSh28GST antigen in humans: phase 1 randomized clinical study of a vaccine candidate against urinary schistosomiasis. PLoS Negl Trop Dis 2012;6:e1704.
- [21] Loukas A, Bethony J, Brooker S, Hotez P. Hookworm vaccines: past, present, and future. Lancet Infect Dis 2006;6:733–41.
- [22] McSorley HJ, Loukas A. The immunobiology of human hookworm infections. Parasite Immunol 2010;32:549–59.
- [23] Diemert DJ, Pinto AG, Freire J, Jariwala A, Santiago H, Hamilton RG, et al. Generalized urticaria induced by the Na-ASP-2 hookworm vaccine: implications for the development of vaccines against helminths. J Allergy Clin Immunol 2012;130:169076.e6.
- [24] Geiger SM, Alexander ND, Fujiwara RT, Brooker S, Cundill B, Diemert DJ, et al. Necator americanus and helminth co-infections: further down-modulation of hookworm-specific type 1 immune responses. PLoS Negl Trop Dis 2011;5:e1280.
- [25] McSorley HJ, Gaze S, Daveson J, Jones D, Anderson RP, Clouston A, et al. Suppression of inflammatory immune responses in celiac disease by experimental hookworm infection. PLoS ONE 2011;6:e24092.
- [26] Hotez PJ. Mass drug administration and integrated control for the world's high prevalence neglected tropical diseases. Clin Pharmacol Ther 2009;85: 659-64.
- [27] Molyneux DH, Hotez PJ, Fenwick A. "Rapid-impact interventions": how a policy of integrated control for Africa's neglected tropical diseases could benefit the poor. PLoS Med 2005;2:e336.
- [28] http://www.unitingtocombatntds.org/downloads/press/ntd_event_london_declaration_on_ntds.pdf [accessed 09.06.12].
- [29] Hotez P. Enlarging the "audacious goal": elimination of the world's high prevalence neglected tropical diseases. Vaccine 2011;29(Suppl. 4): D104–10.
- [30] Keiser J, Utzinger J. Efficacy of current drugs against soil-transmitted helminth infections: systematic review and meta-analysis. JAMA 2008;299: 1937–48.
- [31] Albonico M, Bickle Q, Ramsan M, Montresor A, Savioli L, Taylor M. Efficacy of mebendazole and levamisole alone or in combination against intestinal nematode infections after repeated targeted mebendazole treatment in Zanzibar. Bull World Health Organ 2003;81:343–52.
- [32] Soukhathammavong PA, Sayasone S, Phongluxa K, Xayaseng V, Utzinger J, Vounatsou P, et al. Low efficacy of single dose albendazole and mebendazole against hookworm and effect on concomitant helminth infection in Lao PDR. PLoS Negl Trop Dis 2012;6:e1417.
- [33] Albonico M, Smith PG, Ercole E, Hall A, Chwaya HM, Alawi KS, et al. Rate of reinfection with intestinal nematodes after treatment of children with mebendazole or albendazole in a highly endemic area. Trans R Soc Trop Med Hyg 1995:89:538–41.
- [34] World Health Organization. Prevention and control of schistosomiasis and soiltransmitted helminthiasis: report of a WHO Expert Committee 2002; WHO Technical Report Series 912.
- [35] Brooker S, Bethony J, Hotez PJ. Human hookworm infection in the 21st century. Adv Parasitol 2004;58:197–288.
- [36] Thein-Hlaing, Than-Saw, Myat-Lay-Kyin. The impact of three-monthly agetargeted chemotherapy on Ascaris lumbricoides infection. Trans R Soc Trop Med Hyg 1991;85:519–22.
- [37] Lee BY, Bacon KM, Bailey R, Wiringa AE, Smith KJ. The potential economic value of a hookworm vaccine. Vaccine 2011;29:1201–10.
- [38] Morel CM, Acharya T, Bround D, Dangl A, Elias C, Ganguly NK, et al. Health innovation networks to help developing countries address neglected diseases. Science 2005;309:401-4.
- [39] http://www.dcvmn.com [accessed 17.06.12].