University of Rhode Island **DigitalCommons@URI**

Technical Services Faculty Presentations

Technical Services

2017

Web of Science v. Scopus: Presentation for the URI Deans' Council

Peter Larsen *University of Rhode Island*, plarsen@uri.edu

Andrée Rathemacher
University of Rhode Island, andree@uri.edu

Follow this and additional works at: http://digitalcommons.uri.edu/lib_ts_presentations

Part of the Collection Development and Management Commons, Higher Education Commons, and the Scholarly Publishing Commons

Recommended Citation

Larsen, Peter and Rathemacher, Andrée, "Web of Science v. Scopus: Presentation for the URI Deans' Council" (2017). *Technical Services Faculty Presentations*. Paper 49.

http://digitalcommons.uri.edu/lib_ts_presentations/49http://digitalcommons.uri.edu/lib_ts_presentations/49

This Article is brought to you for free and open access by the Technical Services at DigitalCommons@URI. It has been accepted for inclusion in Technical Services Faculty Presentations by an authorized administrator of DigitalCommons@URI. For more information, please contact digitalcommons@etal.uri.edu.

Web of Science v. Scopus

Presentation for the URI Deans' Council April 19, 2017 Peter Larsen • Andrée Rathemacher

UConn Study 2014

- Used 200+ hours of staff time
- Scopus had more journal records (183%), fewer book (72%) and proceedings records (89%)
- Use of Scopus increased, while Web of Science decreased (~3%/year each)
- Scopus is preferred by Undergraduates and Graduate Students
- Cost of Scopus is roughly half the cost of Web of Science
- UConn cancelled Web of Science after their survey

Scopus



Pros

- Growing rapidly and filling in gaps in its coverage.
- Stronger in international literature than Web of Science
- A wide range of analysis metrics in tune with developments in scholarly communication
- Less expensive
- A more intuitive and user-friendly interface (at least for new users)

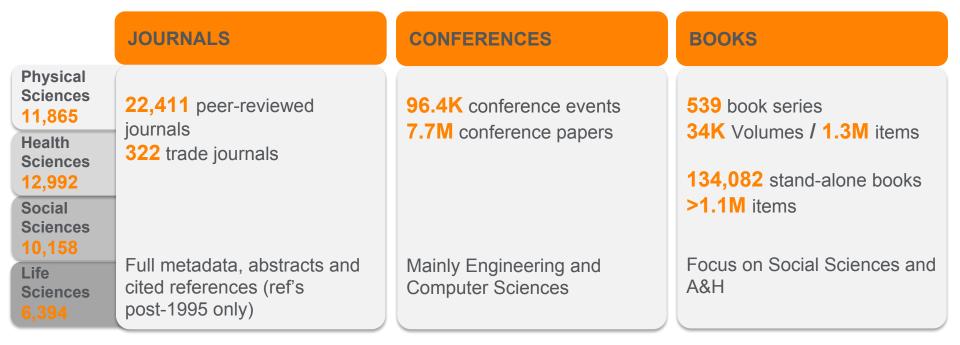
Cons

- Chronological depth
- Fewer records
- Potential for future price inflation

Scopus includes content from more than 5,000 publishers and 105 different countries

65M records from 22K serials, 96K conferences and 134K books

- Updated daily
- More accurate and complete citation data pre-1996
- 40 different languages covered
- 3,487 Active Gold Open Access journals indexed



Examples of Scopus Article Metrics

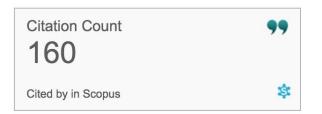
Metrics Page

Metric details @

Synergistic effects of climate-related variables suggest future physiological impairment in a top oceanic predator Back to article (2008) Proceedings of the National Academy of Sciences of the United States of America, 105(52), pp. 20776-20780

Overview Citations Scholarly Activity Scholarly Commentary Blogs, Reviews, Wikipedia, etc. Social Activity Twitter, Facebook, etc.

Overview







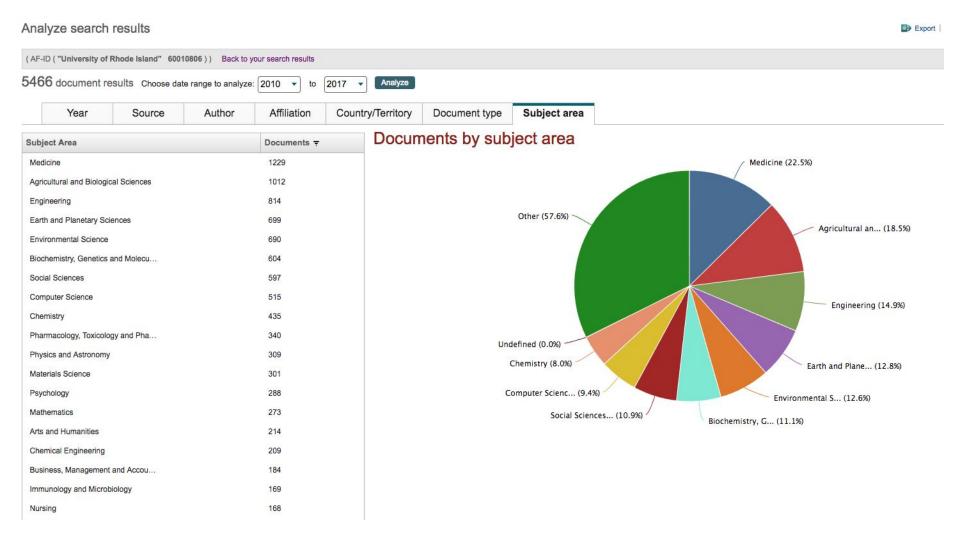




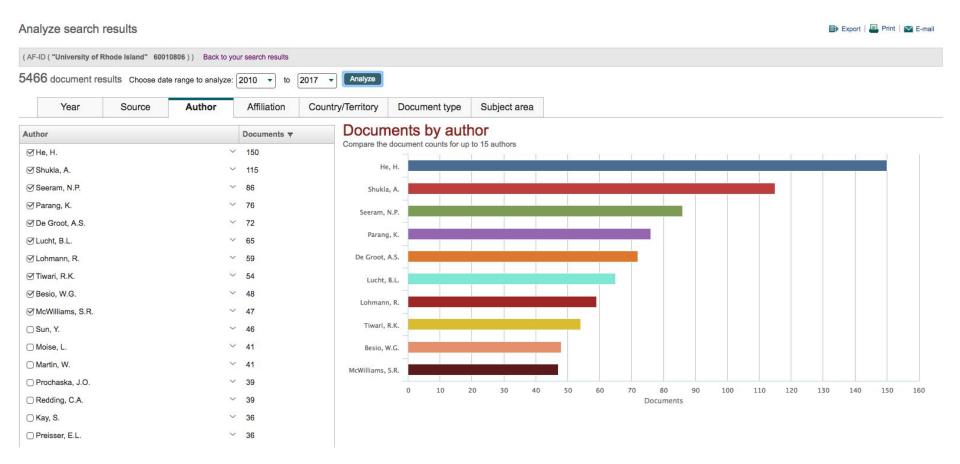




Scopus Analysis of URI Research Output



Scopus Analysis of URI Research Output



Web of Science

Pros

- Deep chronological coverage
- The Impact Factor is widely used
- URI has invested money in backfiles (sunk cost)
- Familiarity among the Faculty
- Stronger in Humanities than Scopus

Cons

- Confusing product structure; administration difficulties
- Slow response to changing research environment
- Corporate instability
- More expensive (Web of Science is currently the most expensive Indexing and Abstracting resource at URI by a wide margin)



Who Uses Scopus?

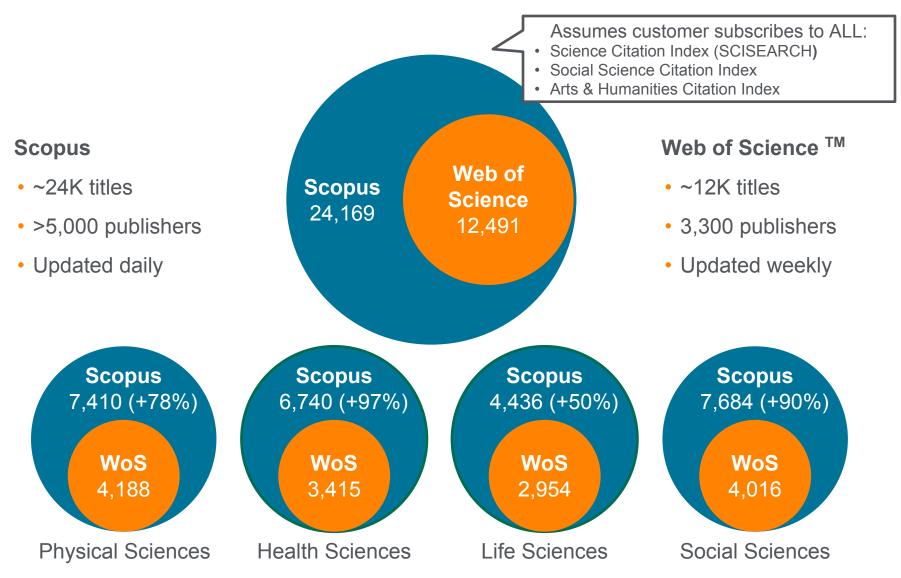
Scopus and Web of Science

- Ohio State University
- Perdue
- Rutgers
- University of Iowa
- University of Minnesota
- University of Missouri
- University of Wisconsin Madison

Scopus only

- University of Connecticut
- UMass Medical School
- James Madison University
- University of Alabama at Birmingham
- University of North Carolina at Greensboro
- Louisiana State University Health Sciences Center
- University of Nebraska Medical Center
- Saint Louis University Medical Center
- University of Utah Health
 Sciences Library

Overall Content Comparison with Web of Science



Source: Web of Science Real Facts, Web of Science Core Collection title list and Scopus' own data (April 2015)

Summary of Features

	Scopus	Web of Science	
Journal Analyzer	Yes	Separate subscription to JCR is needed	
Citation Overview	Yes	Yes	
Exporting Document Metadata	20,000 documents – basic citation metadata 2,000 documents – all available metadata	10,000 documents – only to Endnote Web 500 documents - everything else	
Results Analyzer	Yes, One Step, Includes visualization tools	Yes, Two Step, Summary table only	
ORCID Integration	Yes	Yes	
Update Frequency	Daily	Weekly	
Cited Reference Search	Yes (two step process)	Yes (one step process)	
Profiles	Algorithmic + user refinement; comprehensive	User created; only available in select instances	
Author search	Searches algorithmic profiles clusters	Searches documents based on name, affiliation and discipline	
Article Level Metrics	Citation, Social, Mass Media, Scholarly Commentary; Includes Percentile Scores	Usage data	

Source: Funding Information: http://wokinfo.com/products_tools/multidisciplinary/webofscience/fundingsearch/

Source: Journal Analyzer: http://thomsonreuters.com/en/products-services/scholarly-scientific-research/research-management-and-evaluation/journal-citation-reports.html

Source: Citation Overview: https://www.researchgate.net/publication/239314956 Citation Analysis Comparison of Web of ScienceR Scopus SciFinderR and Google Scholar

Source: Exporting Document Metadata: http://wokinfo.com/media/pdf/qrc/wosqrc.pdf

Cost history

Subscription period	Web of Science	Scopus	Total URI spend
9/2013 - 8/2014	\$	\$0	\$
9/2014 - 8/2015	\$	\$	\$126,816
9/2015 - 8/2016	\$	\$	\$130,340
9/2016 - 8/2017	\$	\$	\$133,961
9/2017 - 8/2018	\$	\$ or less	\$ or less