## Grand Valley State University ScholarWorks@GVSU

#### **Technical Library**

School of Computing and Information Systems

2013

# Recommender System Using Collaborative Filtering Algorithm

Ala Alluhaidan Grand Valley State University

Follow this and additional works at: http://scholarworks.gvsu.edu/cistechlib

#### **Recommended** Citation

Alluhaidan, Ala, "Recommender System Using Collaborative Filtering Algorithm" (2013). *Technical Library*. Paper 155. http://scholarworks.gvsu.edu/cistechlib/155

This Project is brought to you for free and open access by the School of Computing and Information Systems at ScholarWorks@GVSU. It has been accepted for inclusion in Technical Library by an authorized administrator of ScholarWorks@GVSU. For more information, please contact scholarworks@gvsu.edu.

Recommender System Using Collaborative Filtering Algorithm

By

Ala S. Alluhaidan April, 2013

## Recommender System Using Collaborative Filtering Algorithm

By

Ala S. Alluhaidan

A project submitted in partial fulfillment of the requirements for the degree of Master of Science in Computer Information Systems

> at Grand Valley State University April, 2013

**Jerry Scripps** 

Date

## CONTENTS

Abstract5
Introduction6
The vehicle (the website)
Motivation6
Why is it important?
goals and objectives8
Background and Related Work9
Traditional Collaborative Filtering9
User-based Collaborative Filtering:10
Item-based Collaborative Filtering:11
Model-based Collaborative Filtering12
Search based Methods13
Amazon's item-to-item collaborative filtering
Program Requirements15
web architecture
Flow chart of System Structure
Home17
My account17
Post17
Database Structure:
ER Diagram
Relational diagram
User Interface24
Implementation27
How it Works
Technologies/Tools were used
Challenges
Item Features
Image Storage29

New User and New Item Problem	
Results, Evaluation, and Reflection	
Conclusions and Future Work	31
Bibliography	
Glossary	
01055 <b>u</b> 1y	

## ABSTRACT

"More Data Beats Better Algorithms"

Omar Tawakol, CEO, BlueKai, 2012

With the vast amount of data that the world has nowadays, institutions are looking for more and more accurate ways of using this data. Companies like Amazon use their huge amounts of data to give recommendations for users. Based on similarities among items, systems can give predictions for a new item's rating. Recommender systems use the user, item, and ratings information to predict how other users will like a particular item.

Recommender systems are now pervasive and seek to make profit out of customers or successfully meet their needs. However, to reach this goal, systems need to parse a lot of data and collect information, sometimes from different resources, and predict how the user will like the product or item. The computation power needed is considerable. Also, companies try to avoid flooding customer mailboxes with hundreds of products each morning, thus they are looking for one email or text that will make the customer look and act.

The motivation to do the project comes from my eagerness to learn website design and get a deep understanding of recommender systems. Applying machine learning dynamically is one of the goals that I set for myself and I wanted to go beyond that and verify my result. Thus, I had to use a large dataset to test the algorithm and compare each technique in terms of error rate. My experience with applying collaborative filtering helps me to understand that finding a solution is not enough, but to strive for a fast and ultimate one. In my case, testing my algorithm in a large data set required me to refine the coding strategy of the algorithm many times to speed the process.

In this project, I have designed a website that uses different techniques for recommendations. User-based, Item-based, and Model-based approaches of collaborative filtering are what I have used. Every technique has its way of predicting the user rating for a new item based on existing users' data. To evaluate each method, I used Movie Lens, an external data set of users, items, and ratings, and calculated the error rate using Mean Absolute Error Rate (MAE) and Root Mean Squared Error (RMSE). Finally, each method has its strengths and weaknesses that relate to the domain in which I am applying these methods.

## INTRODUCTION

Recommender systems are now pervasive in consumers' lives. They aim to help users in finding items that they would like to buy or consider based on huge amounts of data collected. Amazon, Facebook, LinkedIn, and other commercial and social networking websites use these systems. Parsing a huge amount of data to predict a user's preference or his or her similarity with other group of users is the core of a recommender system. Collaborative Filtering, Content-based Filtering, and Hybrid filtering are all approaches to apply a recommender system. My goal is to apply a collaborative filtering algorithm in a rating website that collects users' information, such as location and gender, item's information, such as category and description, as well as ratings for items by users.

There are many algorithms that could be applied on data to predict a user preference. User-based, Item-based, and Model-based methods are ways of predicting a user preference. The number of users, items, or clusters in each one respectively will determine the function performance. However, the most well-known and common one is User-based Collaborative Filtering. In this algorithm, we predict an item's rate for a user by collecting information about this user and similar users (Candillier et al., 2007).

#### THE VEHICLE (THE WEBSITE)

A simple website, Rating.Com, was designed that contains a registration form, login form, search bar, and post form. Users can register to the system and then browse items and rate them. Also, they are able to post new items that do not exist in the system, rate them, and let other users rate them as well. When the user logs into the system, the collaborative filtering is activated to look for items that are predicted to be highly rated by the user. Then, the user can go and rate those items.

#### MOTIVATION

The motivation behind the project is to gain a deeper understanding of how a recommender system can be applied. Also, I want to build a website that is able to collect data and be able to parse that data dynamically using a machine learning algorithm such as collaborative filtering. Designing forms and analyzing the type of information needed to apply such a system are challenges that I could not resist. Knowing the details of the collaborative filtering algorithm and how it works is another interesting goal that I want to master. Figures 1, 2, and 3 show some of the screens that make up Rating.com.

Figures 1 and 2 show the user login and user registration forms. The post product form is displayed in Figure 3.

Sign in or register         Rating.Com       Home       My account       Post         Rating.Com       A specialized site to post products and rate them         Login
Rating.Com A specialized site to post products and rate them
A specialized site to post products and rate them
A specialized site to post products and rate them
A specialized site to post products and rate them
Login
Login
Username
Password
Forgot your password?
Login

## Figure 1: user login form

gn in <b>or</b> register	
Rating.Com	Iome My.account Post
Rating.Co	m
_	
specialized site to rate	variaty of products
egister	
Username	
	Username can contain any letters or
	numbers, without spaces
Password	
	Password should be at least 4 characters
Password (Confirm)	
Password (Commin)	
	Please confirm password
E-mail	
	Please provide your E-mail
Gender	🔘 Male 🔘 Female
Country	Select One
Zip Code	For example 11511
	5 digits zip code
	Register

Figure 2: user registration form

My account Post		
oks		
chnology 🗨		
ur Subcategory is not there, type it in		
nazon		
ur Subcategory is not there, type it in		
Browse_		
should not exceed 200 KB		
ibmit		
	chnology  ur Subcategory is not there, type it in nazon ur Subcategory is not there, type it in	chnology  ur Subcategory is not there, type it in  nazon ur Subcategory is not there, type it in  Browse should not exceed 200 KB ween 1 and 5)

#### Figure 3: post product form

#### WHY IS IT IMPORTANT?

In the course CIS 656 Distributed Systems, we learned how to use the Hadoop framework to parse large amounts of data. However, we had to be off-line on a cluster to parse all the data. After getting the results we could inject it back into the system. Therefore, I wanted to build a system that can parse data in real-time in a more dynamic way. Also, the amount of data that systems store is huge, and recommender systems can give users a narrow scope of items that they might like or rate highly. Of course, this will save users time and make more profit for system owners if it succeeds in predicting what users want and motivates them to buy it.

#### GOALS AND OBJECTIVES

- Web Programming:
  - Learning CSS.
  - Designing an Interface using HTML5 and bootstrap 2.2.2.

#### • Machine Learning

- Applying machine learning in real-time using Collaborative Filtering.
- Parsing data retrieved from a database and predicting user preference.
- o Evaluating different approaches of recommender systems.

What I was trying to do was to build a system that collects information and then uses the stored data in a machine learning algorithm. Predicting users' preferences using data may give more accurate results than any algorithm that does not use previous data. Most systems like Amazon, eBay, and others suggest things to users based on similarities among users, items, or both. This will make those systems more personalized and efficient from a user's perspective. Commercial and trading systems gain trust and profits using such systems if they successfully predict what users want at what time and where.

## BACKGROUND AND RELATED WORK

In the collaborative filtering algorithm, the system has a recorded set of items and users and how the users rated those items. Then algorithm is used to predict the rating for a user who has not rated the item yet. A rating for an item can be predicted from the ratings given to the item by users who are similar in taste to the given user. The available frameworks for recommender systems were made in Java like Mahout. Mahout is a well-known framework that is flexible and scalable. Also, Mahout has been integrated as a web service (What is Apache Mahout?, 2011). However, a lot of attempts were made to solve the dependency of Mahout on Maven and make the integration into web applications easy. Still, the real implementation is in Java. In this project we wanted a more flexible independent PHP library to apply the recommender system.

#### TRADITIONAL COLLABORATIVE FILTERING

The traditional collaborative filtering algorithms include User-based, Item-based, and Modelbased methods. To explain how these methods works we are going to use the following notations. "Let U be a set of N users and I a set of M items. Vui denotes the rating of user  $u \in U$  on item  $i \in I$ , and  $S \subseteq I$ stands for the set of items that user u has rated" (Candillier et al., 2007).

#### USER-BASED COLLABORATIVE FILTERING:

In this method, we predict the user behavior against a certain item using the weighted sum of deviations from mean ratings of users that previously rated this item and the user mean rate. First, we calculate the user mean rate using the following formula:

$$\overline{v_u} = \frac{\sum_{i \in S_u} v_{ui}}{|S_u|}$$

(Candillier et al., 2007)

The weight that we previously mentioned can be calculated using Pearson correlation according to the following formula:

$$w(a,u) = \frac{\sum_{i \in S_a \cap S_u} (v_{ai} - \overline{v_a})(v_{ui} - \overline{v_u})}{\sqrt{\sum_{i \in S_a \cap S_u} (v_{ai} - \overline{v_a})^2 \sum_{i \in S_a \cap S_u} (v_{ui} - \overline{v_u})^2}}$$

(Candillier et al., 2007)

The prediction formula is stated as below:

$$p_{ai} = \overline{v_a} + \frac{\sum_{\{u \in U \mid i \in S_u\}} w(a, u) \times (v_{ui} - \overline{v_u})}{\sum_{\{u \in U \mid i \in S_u\}} |w(a, u)|}$$

(Candillier et al., 2007)

#### ITEM-BASED COLLABORATIVE FILTERING:

In reviewing the recommendation system that Amazon used, we found that they did not use the traditional collaborative filtering algorithm that was previously mentioned. To explain, User-based and Cluster models are not used in Amazon recommender system due to many reasons. Due to expensive computation O (MN), where M is the number of similar users and N is the number of common items among those users, Amazon decided not to use these methods (Linden et al., 2003).

Using clusters to reduce the number of items and users was suggested to solve the large computation problem; however, this will reduce the quality of recommendations. In other words, if the method will compare the user to a small sample, the similarity will not be accurate. Also, partitioning items to item-space will limit the recommendations to specific types of products. Additionally, if the cluster does not include the popular or unpopular items, they will never be recommended to users. Consequently, if the user already bought these items, then they will never be recommended to him or her (Linden et al., 2003).

However, in my website I decided to apply Item-based Collaborative Filtering to display similar items for the user once he or she selected a particular item using the adjusted cosine formula:

$$sim(i,j) = \frac{\sum_{\{u \in U | i \in S_u \& j \in S_u\}} (v_{ui} - \overline{v_u})(v_{uj} - \overline{v_u})}{\sqrt{\sum_{\{u \in U | i \in S_u \& j \in S_u\}} (v_{ui} - \overline{v_u})^2 \sum_{\{u \in U | i \in S_u \& j \in S_u\}} (v_{uj} - \overline{v_u})^2}}$$

(Candillier et al., 2007)

Additionally, we predicted how the user will rate this item using the previous similarity:

$$p_{ai} = \frac{\sum_{\{j \in S_a | j \neq i\}} sim(i, j) \times v_{aj}}{\sum_{\{j \in S_a | j \neq i\}} |sim(i, j)|}$$

(Candillier et al., 2007)

#### MODEL-BASED COLLABORATIVE FILTERING

In this method, the system will use an unsupervised learning method to partition the space and then classify the users using a similarity metric to a segment or a cluster. To avoid having large clusters, systems use different methods to generate more small practical clusters. This process starts with an initial set of clusters that contains only one user, and then repeatedly assigns users to these clusters based on a similarity metric. Limiting features may become necessary to reduce clustering complexity. The system will create vectors for each segment and match the user to the vector. Nonetheless, the user may be classified as belonging to more than one cluster with a measure of similarity strength (Linden et al., 2003).

In the website I built I used the Euclidean distance metric to calculate the distance between users. For the clustering process I used K-means with 2 clusters due to the limited products and users I have. However, with Movie Lens dataset I have clustered the users in six groups. Where a, u are users, i is a common item and Vai is the rate given by the user a to the item i, the Euclidean distance can be calculated using the formula:

$$dist(a, u) = \sqrt{\frac{\sum_{\{i \in S_a \cap S_u\}} (v_{ai} - v_{ui})^2}{|\{i \in S_a \cap S_u\}|}}$$

(Candillier et al., 2007)

In the K-means clustering approach, the centroids will be represented in our case as a vector of items with their ratings. Thus, the rating will be the summation of ratings of the item by the users in the cluster divided by the number of users in the cluster:

$$\mu_{ki} = \frac{\sum_{\{u \in C_k | i \in S_u\}} v_{ui}}{|\{u \in C_k | i \in S_u\}|}$$

(Candillier et al., 2007)

Although clusters are more scalable and are favored for online use, the clustering process has to be done offline. Thus, we lose the advantage of dynamic clustering in real-time which affects the quality of recommendations. Also, since users are assigned to groups and are not compared to most similar users, the recommendations quality is reduced. The solution for this is to generate more refined clusters which will become computationally expensive, similar to the other traditional collaborative filtering approaches such as User-based and Item-based (Linden et al., 2003).

#### SEARCH BASED METHODS

The search based method relies on finding similar popular items to the one that the user has bought or rated highly. This method works by constructing a search query that looks for products with the same characteristics that the user has rated highly. For example, if the user rated high all Comedy movies by Tyler Perry, the system will recommend any popular movie by Taylor Berry. The performance of this approach depends on how many purchases that users made. If there are few transactions, the performance will be good. However, if the users have many purchases, the performance decreases.

The suggested solution is to use a subset of transactions for recommendations which will definitely affect the recommendation quality. Finding popular items that share one or more characteristics is not a customized system. Although, the core of recommender systems is to customize the web for every user, this will not be covered by this method (Linden et al., 2003).

#### AMAZON'S ITEM-TO-ITEM COLLABORATIVE FILTERING

Instead, Amazon uses Item-to-item Collaborative Filtering. This method, according to Linden (2003) is scalable and produces high quality recommendations. Also, they provide a feature where you can see what is recommended to you and edit your filter of recommendations by product line and subject. In addition they can access those products as well as their previous purchases to rate them.

Linden describes Amazon's method Item-to-item by taking the item that a user has rated highly then finding similar items. Then, the system will construct a matrix of similar items that users tend to rate highly. After that, the system will use this matrix to recommend new items for users. This process is done offline and the matrix is built by iterating through items and building a similarity table. The pseudo code is given as follows: (Linden et al., 2003)

```
For each item in product catalog, I<sub>1</sub>
For each customer C who purchased I<sub>1</sub>
For each item I<sub>2</sub> purchased by
    customer C
    Record that a customer purchased I<sub>1</sub>
    and I<sub>2</sub>
For each item I<sub>2</sub>
Compute the similarity between I<sub>1</sub> and I<sub>2</sub>
```

(Linden et al., 2003)

The cosine method is used to calculate the similarity between items and it is given as follow:

$$sim(i,j) = \frac{\sum_{\{u \in U \mid i \in S_u \& j \in S_u\}} (v_{ui} - \overline{v_u})(v_{uj} - \overline{v_u})}{\sqrt{\sum_{\{u \in U \mid i \in S_u \& j \in S_u\}} (v_{ui} - \overline{v_u})^2 \sum_{\{u \in U \mid i \in S_u \& j \in S_u\}} (v_{uj} - \overline{v_u})^2}}$$

(Candillier et al., 2007)

In this case, we will end up with a vector of each item and a list of similar items. The process of constructing this table, as mentioned earlier, is done offline and is computation intensive. The cost is estimated by O (NM), where N represents the number of items and M is the number of customers. When the user logs into the system, the algorithm works by examining this table, aggregating similar items, and then finds the popular one to recommend. However, this process depends on how many items that the user has rated or purchased (Linden et al., 2003).

Amazon justifies doing the matrix of similar items offline with the following reasons. First, the Amazon dataset is large; around 29 million users and a few million items, which makes all traditional Collaborative Filtering techniques, fall short of accommodating such scalability. The online processing of these methods makes them impractical to be used on large datasets. Again, the suggested solution of sampling or partitioning will lower the recommender quality which Amazon avoids (Linden et al., 2003).

Since the clustering is done offline and only a subset of features are compared, the quality of the resulting data is poor, making the clustering method unattractive. The suggested solution of increasing clusters makes the process computation intensive, and that is what Amazon avoids. Additionally, search based methods can build an offline index with targeting subjects. However, it lacks scalability for users with many purchases or ratings (Linden et al., 2003).

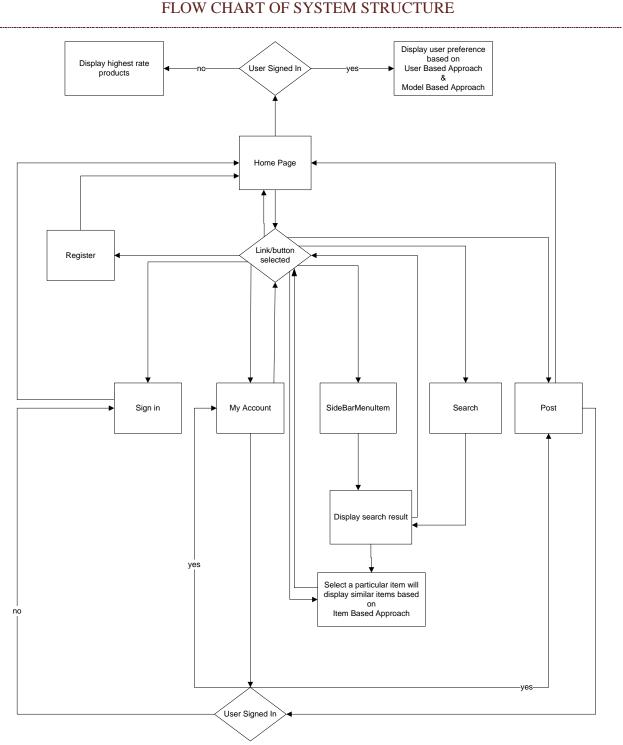
The scalability and good performance of this Item-to-item method comes from the fact that it creates a highly similar item table offline. Thus, the algorithm performance will not be affected by the number of customers. According to the Linden, Smith, and York, the quality of recommended items were high with limited user ratings or purchases in the Item-to-item method as opposed to traditional collaborative filtering methods (Linden et al., 2003). However, the number of items that have been purchased or rated by the user will affect the performance.

Amazon and other e-commerce businesses like to customize the shopping experience for every customer. A successful targeting of users' preferences is highly demanded and will potentially increase a profit. Having a dynamic response to generate new recommendations based on users' data and changing data is one goal that Amazon achieves by this method. Additionally, the scalability of this method, its ability to cover huge amounts of customers and items, and the accurate prediction of new products with even limited data are other goals that are accomplished by Item-to-item Collaborative Filtering (Linden et al., 2003).

## PROGRAM REQUIREMENTS

The project consists of a website that makes the user able to browse products. Users can register to the website, post products and rate them. In addition, other products posted by other users can be rated by the user if the user is registered. Also, once the user logs into the system, the moving boxes will show the product ordered by highly predicted rating for this user.

## WEB ARCHITECTURE



## FLOW CHART OF SYSTEM STRUCTURE

16

#### HOME

The main page of the website has login and registration links. The login will redirect the user to a login form with formal username and password inputs. The registration form includes username, password, password confirmation, email, country, region, city, zip code, and gender. The user information is critical to build the clusters. The ability to cluster users based on country, region, city, zip code, or gender will give more accurate desired results.

The navigation bar below includes: Home, My Account, and Post. Home will redirect the user to the home page, where main categories are listed on the side bar to the left, along with a search bar in the middle. Additionally, if the user is registered, products that are predicted to be highly rated by this user will be listed below. The main categories will include subcategories, which are further broken down to brands. Users are able to click on any of these and review products that are listed under each. Further, the user can click on any product description to rate that item, if he or she is registered.

#### MY ACCOUNT

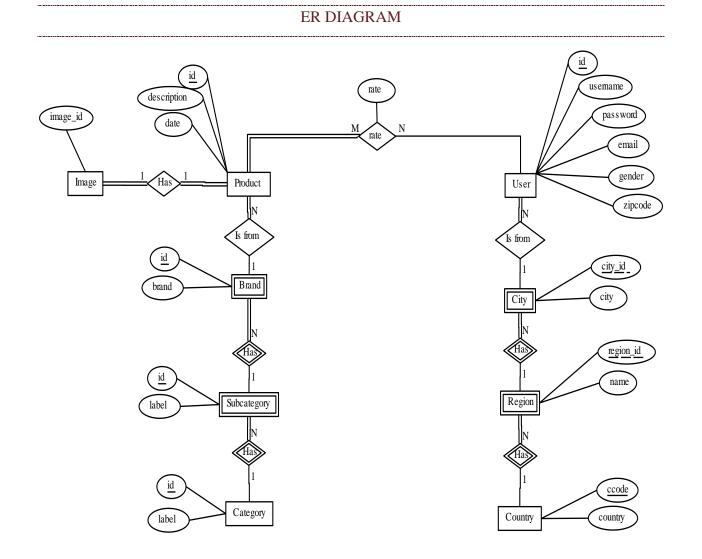
In my account form, the user profile will be displayed for editing. This only happens if the user has logged into the system. If the user clicked on my account before signing in, the user will be redirected to the login form. The form will include the old password as well as a new password field with a conformation if the user wants to change the password. In addition, email, country, region, city, and zip code can be edited and saved to the database.

#### POST

The post link will redirect the user to the post form if he or she logged into the system. If he or she did not log in, the user will be directed to the login form. The post form includes the category of the product, subcategory, brand, and description, which are required. Also, an upload input to upload an image for the item is included. Additionally, a final required field is included to rate the item from 1-5. The category, subcategory, and brand are required to be able to classify items. Description is a way of giving a title or uniquely identifying the item. Rate is how the user liked the item.

## DATABASE STRUCTURE:

The database was designed and implemented in MySQL. The database in the website contains 10 tables.



18

#### RELATIONAL DIAGRAM

User (id, username, password, email, gender, zipcode, ccode, region\_id, city\_id)

Product (id, description, date, category id, subcategory id, brand id)

Country (<u>ccode</u>, country)

Region (<u>id, ccode</u>,name)

City (<u>id, ccode, region\_id, city</u>)

Category (<u>id</u>, label)

Subcategory (<u>id, category\_id</u>,label)

Brand (<u>id, category\_id</u>, subcategory\_id, brand)

Image (product\_id, image\_id)

Rate (<u>user\_id</u>, product\_id, rate)

#### USER

	E Browse	Structure	SQL	194	Search	Him	isert.	- Export	in let	port	P Operatio	ins.
A G G C C	# Column	Type	Collation		Attributes	Null	Default	Extra		Action		and the second se
project2	1 1	int(11)				No	None	AUTO_INCR	EMENT	J Char	nge 😅 Drop	More 🕶
- · · · · · · · · · · · · · · · · · · ·	2 username	varohar(255)	latin1_seed	ish_oi		No	None			2 Char	nge 🤤 Drop	More 🕶
brand category	3 password	char(32)	latin1_swed	ish_ci		No	None			/ Char	nge 😅 Drop	More 🛩
city	4 email	varchar(255)	latin1_seed	ish_ci		No	None			2 Char	nge 🥥 Drop	More 👻
oountry image	5 country	varchar(2)	latin1_swed	ish_ci		No	None			/ Char	nge 🥥 Drop	More 🕶
product	e region	varchar(255)	latin1_swed	ish_ci		No	None			2 Char	nge 🤤 Drop	More 👻
region	7 city	int(11)				No	None			2 Char	nge 🥥 Drop	More 👻
subcategory user	E zipcode	int(11)				No	None			2 Char	ige 🤤 Drop	More 🕶
	9 gender	$\operatorname{enum}(M, \mathcal{F})$	latin1_aved	ish_oi		No	None			2 Char	nge 😄 Drop	More 👻
Create table	A Print view 40 P	Uncheck All V Relation view 🌡 solumn(s) 🍥 J	Propose ta	ible str	ucture a		Change Table @	Orop		imary	Unique	E Inde
	Indexes:	leyname Type	Unique	Packe	d Column	Car	dinality	Collation N	ull Co	mment		
	🥜 Edit 😂 Drop P	RIMARY BTR	EE Yes	No	id	4		A				
	🚽 Edit 😅 Drop 🗄	SO BTR	EE No	No	country	2		A				
	ZEdit O Drop n	egion BTR	EE No	No	region	2		A				

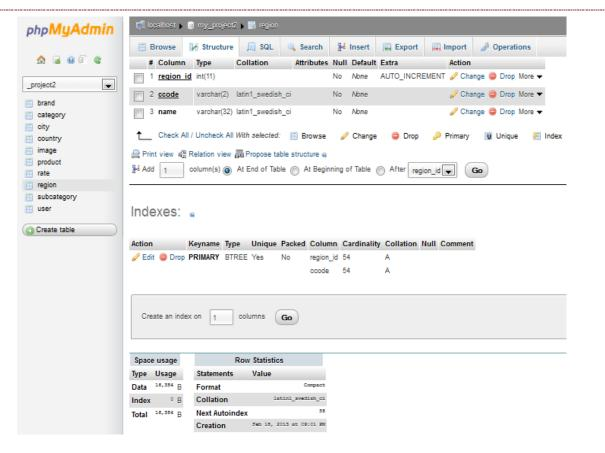
z

STREE No No region

#### COUNTRY

	Browse 14	Structure	🗐 SQL	🔍 Search	H Insert	Export	🗐 Import	P Operations		
<u>∆</u> @ <u>@</u> © @	# Column Type		ollation	Attributes I	Null Default E	xtra Action				
roject2	1 coode varo	char(2) u	tf8_general_ci		No	2 Change	Drop More	•		
t total	2 country varia	shar(200) u	tf8_general_ci		No	🖌 Change	Drop More	•		
brand	Construction of the second second							104		
100	Check All / Un			Browse	🥖 Charge	Drop	🔑 Pemary	Unique	E Index	Y Fulted
category city country image	R Print view R Prop	ose table s	tructure 😛					Unique	E Index	Y Fulboo
sity sountry mage product		ose table s	tructure 😛					W Unique	E Index	Y Fulter
city	R Print view R Prop	ose table s	tructure 😛					U Unique	E Index	T Fultest

#### REGION



CITY

php <mark>MyAdmin</mark>		-		et2 🖡 🔝 eity							<b>A a a</b>	_
		Browse	🖌 Structu	re 📃 SQL	Search	3-	Insert	Export	-	Import	Øperation	ns
⚠ 🔒 😣 🗊 📽	1	# Column	Туре	Collation	Attributes	Null	Default			Action		
_project2		1 <u>city id</u>	int(11)			No	None	AUTO_INCRE	MENT	🖉 Chang	ge 🤤 Drop Mo	vre 🔻
_project2		2 ccode	varchar(2)	latin1_swedish_ci	i	No	None			🥜 Chang	je 🤤 Drop Mo	ne 🔻
📰 brand		3 req id	int(11)			No	None			Chang	ie 👄 Drop Mo	
E category												
E city		4 city	varchar(255	<li>i) latin1_swedish_ci</li>		No	None			🥜 Chang	ge 🤤 Drop Mo	vre 🔻
m image	+	Check A	II / Unchack	All With selected:	-							-
i product					_	6	Change	e 🤤 Drop	9	Primary	Unique	🕗 Index
📰 rate	🔒 Pri	nt view 🍕	Relation vie	w 🛺 Propose table	structure @							
📰 region	3 <b>⊷i</b> Ad	d 1	column(s) 🌘	At End of Table	At Begin	ning (	of Table	After city	id 🚽	Go		
subcategory					<u> </u>						/	
O Create table		exes:	-									
Create table	Action		-	fype Unique Pa	icked Colu	nn C	ardinalit	ty Collation	Null (	Comment		
Create table	Action	1	-		o city_i	d 9		A	Null C	Comment		
Create table	Action	1	Keyname 1		city_i	9 b		A	Null (	Comment		
Create table	Action	1	Keyname 1		o city_i	9 b		A	Null (	Comment		
Create table	Action Cre Spac Type Data Index	it Orop eate an inde usage Usage 10,354 B	Keyname 1 PRIMARY E	columns G Row Statistics ts Value	o city_i ccode reg_id	9 b		A	Null (	Comment		

#### PRODUCT

	🔟 Browse 🛛 🦻	Structure	🔲 SQL	🔍 Search	_≩€ In	sert 📑 I	Export 🛛 🛄 I	mport	Ø Operations	
🛕 🔒 😣 🗊 📽 👘	# Column	Туре	Collation	Attributes	Null D	efault Extra		Action		
	1 <u>id</u>	int(11)			No N	bne AUTO	_INCREMENT	🥜 Change	e 🤤 Drop More 🔻	
oject2	2 category_ic	d int(11)			No N	bne		🥜 Change	e 🤤 Drop More 🔻	
brand	3 subcateg i	d int(11)			No N	bne		/ Change	e 🖨 Drop More 🔻	
category									· ·	
city country	4 brand	int(11)			No N	bne		🥖 Change	e 🤤 Drop More 🔻	1
image	5 description	text	latin1_swedish	_ci	No N	bne		🥜 Change	e 🤤 Drop More 🔻	
product	6 date	datetime			No N	bne		🥜 Change	e 🤤 Drop More 🔻	
rate										
region subcategory	Check All /	Uncheck All	With selected:	🔟 Browse	🥒 C	Change 🧯	Drop 🧼 🔑 I	Primary	🔃 Unique 🛛 🍝	Inde
user	Print view 💰 Re	elation view	Propose tab	ole structure @						
	Add 1 co			-	nning of T	Table 🦱 Af	iter ia		Go	
				0		0	10			
Create table										
Create table										
Create table										
Create table	Indexes: 。									
Create table	Indexes: .	eyname Ty	rpe Unique	Packed Colu	imn (	Cardinality	Collation Nul	I Commen	ıt	
Create table	Indexes: .	eyname Ty		Packed Colu		Cardinality 2	Collation Nul	I Commen	it	
Create table	Indexes: .	eyname Ty RIMARY B	TREE Yes	No id		2		I Commen	ıt	

#### CATEGORY

php <mark>MyAdmin</mark>	🛱 localhost 🕨 🗻 my_project2 🕨 🔜 category
	🗄 Browse 🕅 Structure 🔲 SQL 🔍 Search 👫 Insert 🚔 Export 🚔 Import 🥜 Operations
≙ 🔒 😣 🗊 @	# Column Type Collation Attributes Null Default Extra Action
aminat2	I id int(11) No None AUTO_INCREMENT 🖉 Change 🤤 Drop More 🔻
_project2	□ 2 label varchar(255) latin1_swedish_ci No None 🖉 Change 🤤 Drop More 🔻
📻 brand	
category	📩 Check All / Uncheck All With selected: 🔢 Browse 🥜 Change 🤤 Drop 🔑 Primary 🔟 Unique 🐖 Index
🗄 city	
E country	A Print view 🧟 Relation view 😝 Propose table structure 🔬
📻 image	👫 Add 1 column(s) 💿 At End of Table 🦳 At Beginning of Table 🦳 After id 😱 😡
E product	
📻 rate	
📰 region	
subcategory	Indexes: "
🖽 user	
O Create table	Action Keyname Type Unique Packed Column Cardinality Collation Null Comment
	Sedit Drop PRIMARY BTREE Yes No id 5 A

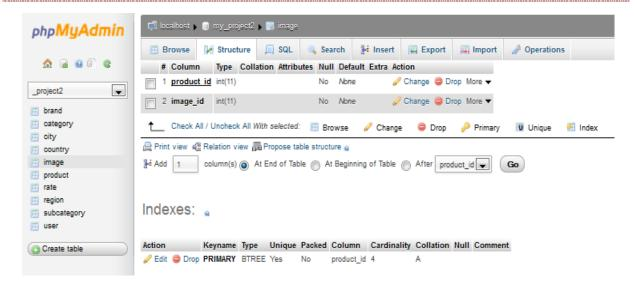
#### SUBCATEGORY

php <mark>MyAdmin</mark>	🛒 localhoat 🕨 🗊 m	iy_project2 🕨	🐻 subcategory			
	🖽 Browse 🚺	Structure [	🔄 SQL 🛛 🔍 Se	arch 📑 Ins	sert 🔜 Export 📖	Import 🥜 Operations
🛕 🗟 😟 🗊 🎯	# Column Typ	e Coll	ation Attr	ibutes Null De	fault Extra	Action
_project2	1 <u>id</u> int(	11)		No No	AUTO_INCREMEN	T 🥜 Change 🤤 Drop More 🔫
brand	2 label var	char(255) latin	1_swedish_ci	No No	ne	🥜 Change 🤤 Drop More 🔻
E category	3 cateq id int(	11)		No No	ne	🥜 Change 😂 Drop More 🔻
E city	Check All / Ur	ncheck All With	selected: 📰 B	rowse 🥜 Ch	hange 🤤 Drop 🔑	Primary 🔟 Unique 🐖 Index
image product	🚔 Print view 🤹 Rela	tion view 👼 P	ropose table struc	ture 🔬		
E rate	≟ei Add 1 colu	mn(s) 💿 At E	ind of Table 🔘 🖊	At Beginning of Ta	able 🔘 After id	Go
📻 region						
subcategory user C Create table	Indexes: "					
	Action Key	name Type	Unique Packed	Column Cardi	inality Collation Null	Comment
	🥖 Edit 🤤 Drop PRI	MARY BTREE	Yes No	id 11	A	
				categ_id 11	A	
	🥜 Edit 🤤 Drop cate	g_id BTREE	No No	categ_id 11	A	

D	D	Λ	NI	D
D	Г	A	11	$\nu$

	🖽 Browse 🗿	Structure	SQL	R 50	earch Si	Insert i	Export	Import	t 🦨 Operati	ons	
A 3 9 7 C	# Column	Туре	Collation		Attributes	Vull Default	Extra	A	ction		
	1 1	int(11)				No None	AUTO_INC	REMENT 🤞	/ Change 🥥 D	op More -	
project2	2 brand	varchar(25	5) latin1_sw	edish_ci		No None		6	/ Change 😂 D	top More •	
brand category	3 categ id	int(11)				No None			/ Change 😅 D	op More •	
oity country	4 subcated	id int(11)			1	No None		4	Change 🖨 D	rop More •	
image		Henhank All I	Vith selected	me	mwse d	Change	Crop	Primar	v Unique	E Ind	
Contraction of the second s	Check All /	WINDOW CON S			the state of the	Print view 4 Relation view Repropose table structure a					
product rate											
product rate region subcategory	R Print view		Propose ta	sble struc	sture a			Ţ	Go		
product rate region	R Print view	elation view 🛛 olumn(s) 💽 /	Propose ta	sble struc	sture a						
product rate region subcategory user	Print view 4% R §rë Add 1 0	elation view 🛛 olumn(s) 💽 /	Propose to	ble struc	sture a	of Table 🔘		Ţ	60		
product rate region subcategory user	Print view 4% R §rë Add 1 0	lelation view ( olumn(s) ) /	Propose to At End of Tal	ble struc	otore 🤬 At Beginning	of Table 🔘	After	Ţ	60		
product rate region subcategory user	Reint view 4 R Brit Add 1 0	lelation view ( olumn(s) ) /	Propose to At End of Tal	ole O A	tore e At Beginning Column	of Table 🔘	After id	Ţ	60		

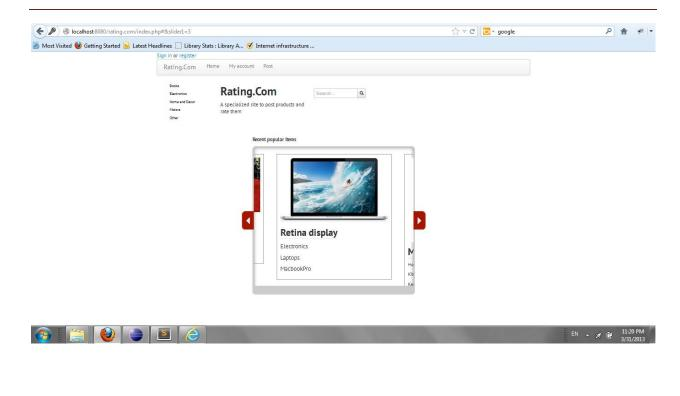
#### IMAGE

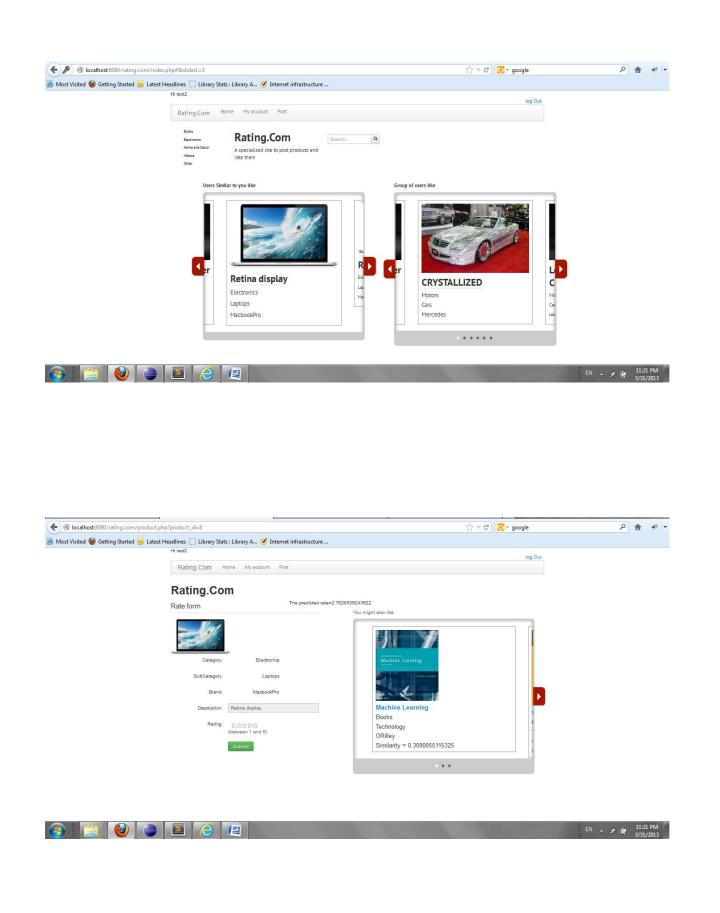


RATE

php <mark>MyAdmin</mark>						1			_
	🔟 Browse	📝 Structure	📄 SQL	🔍 🔍 Search	👫 Insert	Export	🖳 Import	Operations	
≙ 🔒 😣 🗊 😋	# Column	Type Co	Ilation Attrib	utes Null Def	ault Extra Ac	tion			
project2	1 product	id int(11)		No Non	e 🥖	' Change 🤤 Dr	op More 🔻		
projectz	2 user id	int(11)		No Non	e 🧳	Change 🤤 Dr	op More 🔻		
brand brand		1-4/43		No. No.					
category	3 rate	int(1)		No Non	e 🥜	' Change 🤤 Dr	op more 🔻		
city									
	A						·		
country	Check Al	I / Uncheck All	With selected	: 🔟 Browse	🥜 Change	e 🤤 Drop	🔎 Primary	🔟 Unique	🐖 Ind
country					🥜 Change	e 🤤 Drop	🔑 Primary	Unique	🕗 Ind
country image	🔒 Print view 🤹	Relation view	Propose ta	able structure @					🐖 Ind
country image product		Relation view	Propose ta	able structure @				Unique Go	ा Ind
country image product rate	🔒 Print view 🤹	Relation view	Propose ta	able structure @					🕗 Ind
country image product rate	🔒 Print view 🤹	Relation view	Propose ta	able structure @					🔄 Ind
country image product rate region subcategory	🔒 Print view 🤹	Relation view column(s)	Propose ta	able structure @					E Ind
country image product rate region subcategory user	Add 1	Relation view column(s)	Propose ta	able structure @					ind
country image product rate subcategory user	Print view 48	Relation view column(s) ()	At End of Tal	able structure @	ning of Table	After prod	uct_id	Go	Ind
country image product rate region	Print view 48	Relation view column(s) (a) 8 Keyname Tyj	At End of Tal	Able Structure ble At Begin	ning of Table	After prod	uct_id	Go	E Inc

## USER INTERFACE





Ocalhost:8080/rating.com/content/	/myAccount.php			☆ マ C 💽 - google	P 🎓 🧚
Most Visited 😻 Getting Started 脑 Late:		ary A 🧭 Internet infrastructure			
	HI test2			log Out	
	Rating.Com	Home My account Post			
	Rating.Co				
	Update test2 Info				
	Old Password				
		Leave empty If you do NOT want to change			
	New Password (Confirm)	Disease other the new mercured			
	New Password (Confirm)	Please enter the new password			
		Please confirm new password			
	E-mail				
	Canton	Please provide your E-mail Male  Female			
	Country	US			
	Region/State				
		If your region is not there, type it in?			
	City				
	Zip Code	If your city is not there, type it in?			
		5 digits zip code			
		Sale			
localhost.8080/rating.com/content/	/searchResult.php?categ_id=1			습 ▼ C ) google	》 · · · · · · · · · · · · · · · · · · ·
	/searchResult.php?categ_id=1				》 · · · · · · · · · · · · · · · · · · ·
localhost:8080/rating.com/content/	/searchResult.php?categ_id=1 Ist Headlines () Library Stats : Library H 1952			☆ 로 C by Ca	》 · · · · · · · · · · · · · · · · · · ·
	/searchResult.php?categ_id=1 st HeadlinesLibrary Stats : Libra H tead Rating Com	nry A 🧭 Internet infrastructure			·····································
	/searchResult.php?categ_id=1 sst Headlines [] Library Stats : Libra H test Rating.Com	ary A., of Internet infrastructure Home My account Post Rating.Com			》 · × 町 3/31/2013
	/searchResult.php?categ_id=1 Library Stats : Libra Filesd Rating.Com	ny A., of Internet infrastructure Home My account Post Rating.Com			》 · × 町 3/31/2013
	/searchResult.php?categ_id=1 ist Headlines Library Stats : Library Hitest Rating.Com	ary A., of Internet infrastructure Home My account Post Rating.Com	Lacron Larray		·····································
	/searchResult.php?categ_id=1 ist Headlines Library Stats : Library Hitest Rating.Com	Any A Internet infrastructure Here My account Post Rating.Com Appealation is to par postude and Appealation is to par postude and	Category Books		》 · × 町 3/31/2013
	/searchResult.php?categ_id=1 ist Headlines Library Stats : Library Hitest Rating.Com	ary A., of Internet infrastructure Home My account Post Rating.Com	Category		》 · × 町 3/31/2013
	/searchResult.php?categ_id=1 ist Headlines Library Stats : Library Hitest Rating.Com	Any A Internet infrastructure Here My account Post Rating.Com Appealation is to par postude and Appealation is to par postude and	Category Books SubCategory		》 · × 町 3/31/2013
	/searchResult.php?categ_id=1 ist Headlines Library Stats : Library Hitest Rating.Com	Any A Internet infrastructure Here My account Post Rating.Com Appealation is to par postude and Appealation is to par postude and	Category Boos SubCategory Technology Brand		·····································
	/searchResult.php?categ_id=1 ist Headlines Library Stats : Library Hitest Rating.Com	Any A Internet infrastructure Here My account Post Rating.Com Appealation is to par postude and Appealation is to par postude and	Category Boos SubCategory Technology Brand		·····································
	/searchResult.php?categ_id=1 ist Headlines Library Stats : Library Hitest Rating.Com	Any A Internet infrastructure Here My account Post Rating.Com Appealation is to par postude and Appealation is to par postude and	Category Boos SubCategory Technology Brand		·····································
	/searchResult.php?categ_id=1 ist Headlines Library Stats : Library Hitest Rating.Com	ny A.,  Content infrastructure	Category Boos Indicategory Technology Brand ORliny		·····································
	/searchResult.php?categ_id=1 ist Headlines Library Stats : Library Hitest Rating.Com	ny A., O Internet infrastructure Nor V gaccour Pot Rating Com Appendixed sets to pot protocol and and then	Celligory Boos Helocatajory Technology Band Orkiny Celligory Boos Buocatajory		》 · × 町 3/31/2013
	/searchResult.php?categ_id=1 ist Headlines Library Stats : Library Hitest Rating.Com	ny A.,  Internet infrastructure  Noral My account Post  Reacting C. Com  Appendixed set to post protocol and  and the more  Appendixed set to post protocol and  and the more  Appendixed set to post protocol and  and  Appendixed set to post protocol and  Appendixed set to post protoc	Category Boos IneoCategory Technology Brand Onliny Category Boos Boos Boostegory Technology Brand		EN - 🖈 🖭 11.21 PM 3/31/2013
	/searchResult.php?categ_id=1 ist Headlines Library Stats : Library Hitest Rating.Com	ny A Image: Internet infrastructure  Note: Internet  Note: Internet  No	Category Boos Inducategory Technogy Estand ontimey Category Estangeory Endectagory Technogy		》 · × 町 3/31/2013
	/searchResult.php?categ_id=1 ist Headlines Library Stats : Library Hitest Rating.Com	ny A.,  Internet infrastructure  Noral My account Post  Reacting C. Com  Appendixed set to post protocol and  and the more  Appendixed set to post protocol and  and the more  Appendixed set to post protocol and  and  Appendixed set to post protocol and  Appendixed set to post protoc	Category Boos IneoCategory Technology Brand Onliny Category Boos Boos Boostegory Technology Brand		》 · × 町 3/31/2013
	/searchResult.php?categ_id=1 ist Headlines Library Stats : Library Hitest Rating.Com	ny A., O Internet infrastructure Nor 0 Joacour Per Ratting Com Appealands the top of produce at The ner Person Person Person Person Person Person Person Person Person Person Person Person P	Category Boos IneoCategory Technology Brand Onliny Category Boos Boos Boostegory Technology Brand		》 · × 町 3/31/2013
	/searchResult.php?categ_id=1 ist Headlines Library Stats : Library Hitest Rating.Com	ny A Image: Internet infrastructure  Note: Internet  Note: Internet  No	Category Boos IneoCategory Technology Brand Onliny Category Boos Boos Boostegory Technology Brand		》 · × 町 3/31/2013
	/searchResult.php?categ_id=1 st Headlines [] Library Stats : Library Filted Rating Com Earl Town end bank Town end bank		Category Boos IneoCategory Technology Brand Onliny Category Boos Boos Boostegory Technology Brand		》 · × 町 3/31/2013

Iocalhost:8080/rating.com/post.	php	☆ ▼ C	🔁 - google	P	A	ne :		
Most Visited 🥹 Getting Started 遍 Latest Headlines 🗌 Library Stats : Library A 🧭 Internet infrastructure								
	20815				tog Out			
	Rating.Com	Horse My account P	Post					
	Rating.Con	m						
	Category	Books						
	Subcategory	Technology						
		if your Subcategory is not t						
	Brand	ORJINY						
	Description							
	mage	JPG should not enseed 200	Browss.					
	Ruting	かかかかか (Selfween 1 and 5)						
		Signit						

📋 🕹 🌢 🖺 🍐 🖳

## **IMPLEMENTATION**

#### HOW IT WORKS

The website provides a simple interface that collects ratings for certain products. Then, using Collaborative filtering algorithms, we suggest other products based on those ratings and allow the user to rate them. The Home page will display moving boxes with products that have been added recently and highly rated. If the user has logged into the system, the home page will display two moving boxes, one with products that are predicted to be highly rated using User-based Collaborative Filtering, another box will show products that are predicted to be highly rated based on Model-based Collaborative filtering.

Also, the website has search functionality where users can search for products. If a particular product is selected, the system will display a box with similar products based on Item-based Collaborative Filtering. If the user has signed in, then the system will display a predicted rating using the Item-based Collaborative Filtering next to the item that has been selected.

#### TECHNOLOGIES/TOOLS WERE USED

Bootstrap framework for CSS and JavaScript was used for designing the front end. Also, the interface was written in HTML. PHP was the language used for coding the server side. The database was implemented in MySQL. For local design and implementation I used WAMP. I had basic knowledge of web development like HTML and PHP that I have used in class CIS 658: Web Architectures. For evaluation and testing I used Java and eclipse.

As I was working with the project I have learned CSS with a great help from Bootstrap framework. Since the website has limited data we used an external dataset "Movie Lens" to test and evaluate the different Collaborative Filtering algorithms. Movie Lens data set with 100K (<u>http://www.grouplens.org/node/73</u>) was used for testing and evaluating the three algorithms that I have used in the website. User-based, Item-based, and Model-based Collaborative Filtering have been evaluated regarding error rate and execution time.

Also, I have learned how to apply the Machine learning algorithm and how to use some alternatives to speed up the processing time. For example, to calculate the error rate in the previous Collaborative Filtering algorithms I had to process the files in stages using Java due to the amount of data. In User-based Collaborative Filtering, first I calculated the average for each user and wrote that to a file. The next stage I calculated the weight for each user and again wrote it to a file. The last stage I was reading the information from both files to calculate the predicted rate and error rate.

## CHALLENGES

#### ITEM FEATURES

We had to limit the features of items due to two reasons. One, there is a tradeoff between performance and quality of collaborative filtering. If we are going to use large amounts of information to predict a new preference, we will have to search large groups of neighbors, which will slow down system performance. However, with criteria that matches users (long user row information), quality increases. Two, we wanted to focus on the algorithm more than designing the interface. The project aims to apply machine learning on a problem and prove a concept.

As a consequence of limited features, we faced duplicate entry problems. Since we needed few features to apply the algorithm, the ability to detect duplicates was limited. In this project, we look for similar items regarding category, subcategory, brand, and similar phrase of description. For instance, I used the 'LIKE' in MySQL to detect similar descriptions. Adding more features, like every product's details, e.g., details about books, will drift the system from its main goal.

#### IMAGE STORAGE

When we decided to offer the option of adding images to the product, we had two options: store the image in the database or just its identification, and let the server handle the fetching and storing of images. Both have advantages and disadvantages. The first option has the advantage of the ease of packing the whole system in the database while reducing database performance. The second option, which is the one that we followed, provides better performance while the server should handle retrieving and storing images.

#### NEW USER AND NEW ITEM PROBLEM

The Item-to-item approach in Amazon uses the same algorithm that we used in Item-based Collaborative Filtering except that it executes the process offline and stores the result to be compared online. One of the challenges that commercial websites face is the new user or new item problem. I didn't face that problem with an existing item that has no rating in my website because every item posted has to be rated. Yet, for a new user I just suggest the list of highest rated items since I have no profile for this user to compare with others. In the same line, Candillier explains how they used the mean or majority of ratings for user or item to overcome this problem (Candillier et al., 2007).

The problem with traditional collaborative filtering was to find accurate recommendations with limited user data. Amazon states that their item-to-item approach proves superior in this issue, where recommendations were accurate with limited or amounts of data. However, the trend today is to base recommendation not only on website resource but to use social media to refine user preference. Thus, companies now try to use the API of Facebook, Twitter, and LinkedIn to create user profiles.

## RESULTS, EVALUATION, AND REFLECTION

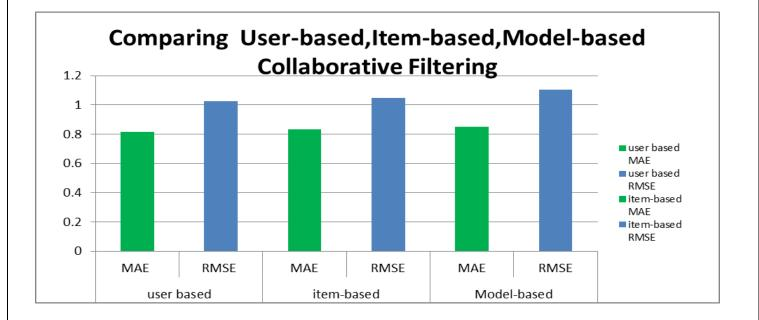
To evaluate the algorithms, I used the Movie Lens data set and wrote the algorithms using Java and Eclipse IDE. In particular, I applied User-based, Item-based, and Model-based Collaborative Filtering and calculated the error rate for each one using Mean Absolute Error Rate (MAE) and Root Mean Squared Error using the following formulas:

$$MAE = \frac{1}{|T|} \sum_{(u,i,r)\in T} |p_{ui} - r|$$
$$RMSE = \sqrt{\frac{1}{|T|} \sum_{(u,i,r)\in T} (p_{ui} - r)^2}$$

(Candillier et al., 2007)

Where T represent the number of test cases, pui the predicted rate by the algorithm, and r is the actual rate.

U	ser-based		Item-based	Model-based		
MAE	RMSE	MAE	RMSE	MAE	RMSE	
0.816429099	1.022968896	0.834149128	1.04480249	0.85019701	1.10512221	



30

It's obvious that the accuracy of the User-based approach is the greatest. Additionally, the complexity in computation and processing time for Item-based and Model-based are higher than User-based.

## CONCLUSIONS AND FUTURE WORK

The huge amount of data and the computational power needed to bring accurate results should be considered in applying an online or even offline recommender system. The algorithms I used were popular once, however, there are other recommender engines like Hunch which is used in eBay, one of the biggest leaders in online commerce. eBay was looking to compete with Amazon by acquiring Hunch engine due to its house built Item-based recommender system that does not compete very well. Chis Dixon, the co-founders of Hunch and entrepreneur in the field of data mining and machine learning, refers to the value of using a history of data that can be linked to social commerce (Kim, 2013).

For example, Hunch uses Facebook accounts and twitter to refine what users like and build a graph that links people to objects. My6sense, a newsreader app, uses the same idea of Hunch where different API's like Twitter and other social media are integrated for recommendation purposes. These types of engines monitor the links you clicked, time spent reading, and whether the link was passed or shared. In addition, Forage is a Hunch API that recommends YouTube videos based on user's tweets (Let's get personal, 2013).

Another example of how Hunch might be used in predicting gifts is to see what your friends' like and interests and then predict the ultimate gift. In fact, Gifts.com, one of the popular websites that suggest gifts by a series of questions and answers, has partnered with Hunch to combine expertise with technology (Cafferty, 2010). Cafferty describes the new mechanisms in the following lines:

• Instant gift recommendations for the shopper's Facebook friends based on their likes, interests and profile information.

• Dynamic updates to the list of gift recommendations as the shopper fine tunes the suggestions by answering "yes" or "no" to each gift.

• The ability to increase the "confidence level" of Hunch's taste profile algorithm by answering conventional or more entertaining questions about the recipient like, "Alien Abductions: Does your recipient think they are real or fake?"

(Cafferty, 2010)

31

The limitation considered for Amazon and other customized recommender systems is that they are not evolving. In other words, the web is rich with information that can be used to build more personalized profiles. Amazon's method relies on its history and does not exploit other resources like Twitter where users may share information or video about certain products. In addition, recommender engines now try not to rely on current matches and look for older products that may match user's preference. To explain, My6sense app looks for articles from weeks ago and suggests them to the user (Let's get personal, 2013).

The details of Hunch implementation were not discussed in detail. The taste graph is built as a user clicks or linked to people or objects. However, how the system builds the graph or parses the collected information to predict a new preference is not explained. The overview of how the system works mainly uses AI and some of machine learning to create a taste graph or taste profile.

The different characteristics of domains may also restrict the type of recommender system viability. A recommender system for the music industry differs in how neighbors are compared and clustered than other domains like books or movies. Other Collaborative Filtering approaches that we did not expand on here include Content-based filtering, Behavioral targeting technique, and Matchbox, which is a Bayesian recommender engine that uses collaborative and feature-based methods for predictions.

People change and their habits also change. This is the biggest challenge that recommender systems face. Another issue arises if the user refuses to connect his or her account to any of social media. Would Hunch will be useful in this situation? Another concern is whether a reliable stand-alone method, which can be scaled to use social media, exists. If this tool exists, security issues will be incurred and need to be dealt with.

## BIBLIOGRAPHY

- Cafferty, L. (2010, November 22). Gifts.com & Hunch Partner to Build the Ultimate Gift Recommendation Engine; New Feature Provides Personalized Recommendations for Facebook Friends . In *PR Newswire*. Retrieved March 23, 2013, from <u>http://www.prnewswire.com/news-</u> <u>releases/giftscom--hunch-partner-to-build-the-ultimate-gift-recommendation-engine-new-feature-</u> <u>provides-personalized-recommendations-for-facebook-friends-109929159.html</u>
- Candillier, L., Meyer, F., & Boull'e Marc. (2007). Comparing state-of-the-art collaborative filtering systems. Proceedings of the 5th International Conference on Machine Learning and Data Mining in Pattern Recognition, Leipzig, Germany. 548-562. doi: 10.1007/978-3-540-73499-4\_41
- Kim, Ryan. Why eBay is buying recommendation engine Hunch . Retrieved March 21, 2013, from http://gigaom.com/2011/11/21/why-ebay-is-buying-recommendation-engine-hunch/
- Linden, G.; Smith, B.; York, J.; , "Amazon.com recommendations: item-to-item collaborative filtering," Internet Computing, IEEE , vol.7, no.1, pp. 76- 80, Jan/Feb 2003 doi: 10.1109/MIC.2003.1167344 URL: http://ieeexplore.ieee.org/stamp/stamp.jsp?tp=&arnumber=1167344&isnumber=26323
- *Let's get personal: How recommendation engines are making consumption more dynamic.* Retrieved March 21, 2013, from <a href="http://agiledudes.com/author/ron/">http://agiledudes.com/author/ron/</a>
- Tawakol, O. (2012, September 7). More data beats better algorithms Or does it?. In All Things D. Retrieved January 15, 2013, from <u>http://allthingsd.com/20120907/more-data-beats-better-algorithms-or-does-it/</u>

Mahout (2011). What is Apache Mahout. Retrieved April 6, 2013, from http://mahout.apache.org/

Dataset:

mludwig /Rightsholder. (2011). MovieLens Data Sets .Location GroupLens Research Project at the University of Minnesota. URL: <u>http://www.grouplens.org/node/73</u>

## GLOSSARY

#### **Terms:**

## **Item-based Collaborative Filtering**

An algorithm to predict an item based on similarity between items.

#### **User-based Collaborative Filtering**

An algorithm to predict an item based on similarity between users.

#### Hybrid Collaborative Filtering

An algorithm to predict an item based on similarity between users and items.

#### Cluster

Unsupervised method to classify objects.

#### **K-means**

An algorithm for clustering which uses Euclidean distance or another distance measurement to group objects.

#### WAMP (Windows Apache MySQL PHP)

Software that contains Apache, MySQL, and PHP.

#### **API (Application Programming Interface)**

An interface that allows software components to communicate with each other.

#### MAE (Mean Absolute Error Rate)

A measurement to determine the accuracy of estimation compared to the actual value.

#### **RMSE (Root Mean Squared Error)**

A measurement to determine the accuracy of estimation compared to the actual value..