Grand Valley State University ScholarWorks@GVSU

Presentations University Libraries

10-1-2006

Solving the Puzzle of U.S. Government Statistics

Doug Way
Grand Valley State University, wayd@gvsu.edu

Follow this and additional works at: http://scholarworks.gvsu.edu/library_presentations

Part of the <u>Library and Information Science Commons</u>

Recommended Citation

Way, Doug, "Solving the Puzzle of U.S. Government Statistics" (2006). *Presentations*. Paper 27. http://scholarworks.gvsu.edu/library_presentations/27

This Article is brought to you for free and open access by the University Libraries at ScholarWorks@GVSU. It has been accepted for inclusion in Presentations by an authorized administrator of ScholarWorks@GVSU. For more information, please contact scholarworks@gvsu.edu.



Solving the Puzzle of U.S. Government Statistics
Doug Way
Grand Valley State University Libraries



- Federal Government is one of the largest producers and compilers of statistics in the world
- The Federal Government is also often the *only* source of statistics on a topic
- The Federal Government makes its statistics freely available to the public (most of the time...)

- Three things to think about before you begin looking for governmentproduced statistics
 - 1. What kind of information am I looking for?
 - economic, demographic, education, health, etc.
 - When using government information you want to think agency, not subject
 - Often multiple agencies produce statistics on a topic

Before You Dump out the Pieces Poverty in the United States

Poverty in the United States

U.S. Census Bureau								
Poverty					powered by Google			Search This Site
<u>Poverty Main</u>	<u>Overview</u>	<u>Publications</u>	<u>Definitions</u>	<u>Thresholds</u>	<u>Microdata Access</u>	<u>Related Sites</u>	FAQ	

Overview

Basic facts about poverty and how it is measured

What's New

View the most recent reports, briefs, and data on poverty for the past 12 months

Publications

View reports and briefs (short reports) on poverty

Definitions

Find definitions to poverty-related terms

Poverty Thresholds

Dollar amounts the Census Bureau uses to determine poverty status

Poverty Data Sources

Description of poverty estimates from different

Current Poverty Data

- Income, Poverty, and Health Insurance Coverage in the United States: 2005
- Detailed Poverty Tables: 2005
- <u>Historical Tables</u> (poverty over time)
- Income, Earnings, and Poverty from the 2005 American Community Survey (ACS-02)
- <u>Detailed Tables</u> from the American Community Survey
- Areas with Concentrated Poverty: 1999 [PDF]

Find Poverty Data by:

Microdata Access

Obtain data files to create your own tabulations

Small Area Income and Poverty Estimates

Annual Estimates for State, Counties and School Districts

History of the Poverty Measure

Documentation about how the official poverty measure was developed

Poverty Measurement Studies and Alternative Measures

Research about how alternative methods of measuring poverty affect poverty data

Links to Related Sites

Find other agencies or organizations that provide poverty data and information

Frequently Asked Questions

Answers from the Census Bureau's Question and

Poverty in the United States

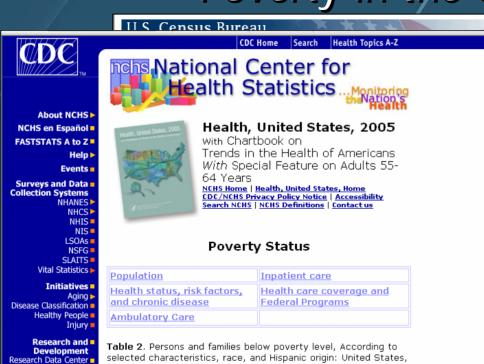


Figure 4. Poverty by age: United States, 1966-2003

selected years 1973-2003

View/download PDF

View/download PDF

Press Room

News Releases

Information

Products

Publications and

e your own tabulations

I Poverty Estimates
Ite, Counties and School

Measure
w the official poverty

Studies and
Impaire methods of
I poverty data

rganizations that provide Ition

stions

s Bureau's Question and

Search This Site

FAO

Poverty in the United States

U.S. Census Bureau

NCE

About NCHS NCHS en Español FASTSTATS A to Z Help |

Surveys and Data Collection Systems NHCS NHIS

LSOAs I NSFG SLAITS Vital Statistics

Events

Initiatives |

Population

Health status, risk fa

and chronic disease

Table 2. Persons and fa

selected characteristics

selected years 1973-20

Figure 4. Poverty by ad

View/download PDF

View/download PDF

Ambulatory Care

Aging : Healthy People Injury

Research and Development Research Data Center

> Press Room News Releases

Information **Products**

CDC Home Search Health Topics A-Z

U.S. Department of Labor

Bureau of Labor Statistics

Local Area Unemployment Statistics



BLS Home | Programs & Surveys | Get Detailed Statistics | Glossary | What's New | Find It! In DOL

The Local Area Unemployment Statistics (LAUS) program produces monthly and annual employment, unemployment, and labor force data for Census regions and divisions. States, counties, metropolitan areas, and many cities, by place of residence.

- General Overview
- Economic News Releases
- Special Notices
- Get Detailed LAUS Statistics
- Tables and Maps Created by BLS
- Publications and Other Documentation
- Related Links
- Frequently Asked Questions
- Contact Us

ECONOMIC NEWS RELEASES:

- Regional and State Employment and Unemployment (HTML)(PDF)
- Metropolitan Area Employment and Unemployment (HTML)(PDF)
- Subscribe to the BLS News Service -- receive BLS economic news releases by e-mail.

People Are Asking...

Search This Site

Advanced Search | A-Z Index

- 1. Where can I get more information on the impact of Hurricanes Katrina and Rita on Local Area Unemployment
- 2. What changes were made to State and local area labor force estimates?
- 3. Where can I find information on metropolitan areas, including recent
- 4. What areas have the highest or lowest unemployment rates?

Back to Top

Back to Top

- 5. How can I apply for unemployment insurance?
- 6. Where can I find out if my unemployment insurance benefits will
- 7. Since you do not have the data I need, where can I get them?

ÆE Send us your question

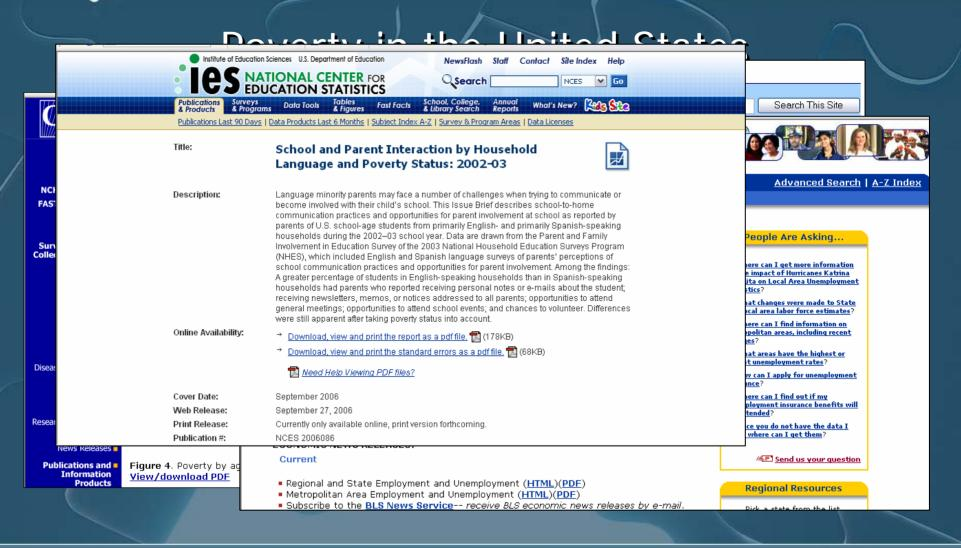
Regional Resources

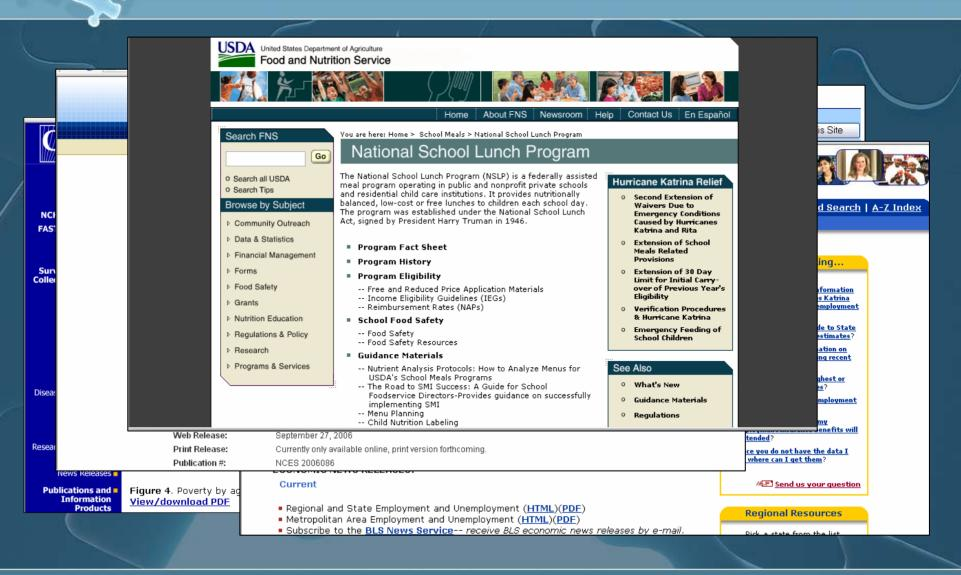


GENERAL OVERVIEW:

Overview

Current





- Three things to think about...
 - 2. What format might I find this information in?
 - Will it be online? Often pre-1990s information cannot be found online.
 - Not always the case
 - http://www.census.gov/prod/www/abs/de
 cennial/1790.htm

- Three things to think about...
 - 3. What level of geography am I looking for information on?
 - State, metropolitan area, city, place, etc.

Looking for Corner Pieces

- Top Statistical Resources
 - Statistical Abstract of the United States
 - THE first place go for statistical information
 - Statistics from government and private sources
 - Almost every edition is available online
 - http://purl.access.cpo.gov/GPO/LPS2878
 - Paper is easier to use
 - Related Publications
 - State and Metropolitan Area Data Book
 - County and City Data Book

Looking for Corner Pieces

- Top Statistical Resources
 - FedStats.gov www.fedstats.gov
 - Inter-agency portal for statistical information
 - Browse by topic
 - Browse by state
 - Search across agencies



Filling in the Edges

- Major Statistical Reference Sources
 - Historical Statistics of the United States,
 Colonial Times to 1970
 - http://purl.access.goo.gov/GPO/LPS55561 (part 1)
 - http://purl.access.gpo.gov/GPO/LPS55811 (part 2)
 - Digest of Education Statistics
 - http://purl.access.cipo.ciov/GPO/LPS6878
 - Health, United States
 - http://purl.access.gpo.gov/GPO/LPS2649



Filling in the Edges

- Major Statistical Reference Sources
 - Uniform Crime Reports
 - http://purl.access.gpo.gov/GPO/LPS3082
 - Yearbook of Immigration Statistics
 - http://purl.access.cipo.ciov/GPO/LPS40400
 - Agricultural Statistics
 - http://purl.access.cipo.ciov/GPO/LPS1063



- Major Online Resources for Demographic Information
 - American FactFinder
 - http://factfinder.census.gov
 - State and County Quick Facts
 - http://quickfacts.census.cov

Looking Under the Table

